TWENTY-FIRST CENTURY FOX, INC. Form 10-Q	
February 07, 2014	
UNITED STATES	
SECURITIES AND EXCHANGE COMMISSION	
WASHINGTON, DC 20549	
FORM 10-Q	
(Mark One)	
x Quarterly report pursuant to Section 13 or 15(d) of the Securi ended December 31, 2013 or	ties Exchange Act of 1934 for the quarterly period
Transition report pursuant to Section 13 or 15(d) of the Section 14 or 15(d) of the Section 15(d) o	Securities Exchange Act of 1934 for the transition
TWENTY-FIRST CENTURY FOX, INC.	
(Exact Name of Registrant as Specified in its Charter)	
Delaware (State or Other Jurisdiction	26-0075658 (LR.S. Employer

Delaware 26-0075658 (State or Other Jurisdiction (I.R.S. Employer of Incorporation or Organization) Identification No.)

1211 Avenue of the Americas, New York, New York (Address of Principal Executive Offices) (Zip Code)

Registrant's telephone number, including area code (212) 852-7000

Indicate by check mark whether the registrant: (1) has filed all reports required to be filed by Section 13 or 15 (d) of the Securities Exchange Act of 1934 during the preceding 12 months (or for such shorter period that the registrant was required to file such reports), and (2) has been subject to such filing requirements for the past 90 days. Yes x No "

Indicate by check mark whether the registrant has submitted electronically and posted on its corporate Web site, if any, every Interactive Data File required to be submitted and posted pursuant to Rule 405 of Regulation S-T during the preceding 12 months (or for such shorter period that the registrant was required to submit and post such files). Yes x No "

Indicate by check mark whether the registrant is a large accelerated filer, an accelerated filer, a non-accelerated filer or a smaller reporting company. See the definitions of "large accelerated filer," "accelerated filer" and "smaller reporting company" in Rule 12b-2 of the Exchange Act.

Large accelerated filer "Non-accelerated filer "Smaller reporting company" Indicate by check mark whether the registrant is a shell company (as defined in Rule 12b-2 of the Exchange Act). Yes "No x

As of January 31, 2014, 1,458,236,173 shares of Class A Common Stock, par value \$0.01 per share, and 798,520,953 shares of Class B Common Stock, par value \$0.01 per share, were outstanding.

TWENTY-FIRST CENTURY FOX, INC.

FORM 10-Q

TABLE OF CONTENTS

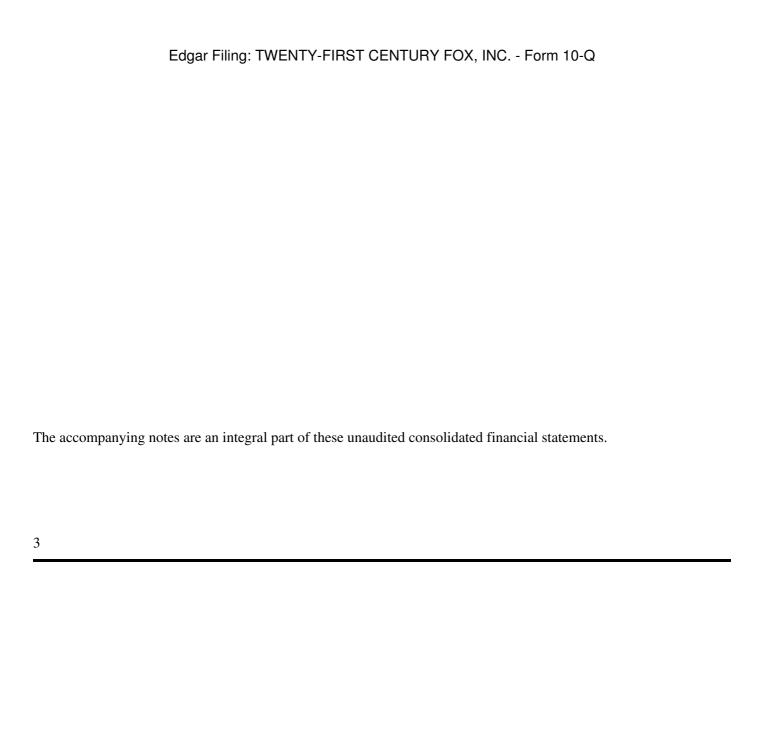
		Pag
Part I. Fina	ncial Information	_
Item 1.	Financial Statements	
	Unaudited Consolidated Statements of Operations for the three and six months ended December 31,	
	2013 and 2012	3
	<u>Unaudited Consolidated Statements of Comprehensive Income for the three and six months ended</u>	
	<u>December 31, 2013 and 2012</u>	4
	Consolidated Balance Sheets at December 31, 2013 (unaudited) and June 30, 2013 (audited)	5
	Unaudited Consolidated Statements of Cash Flows for the six months ended December 31, 2013 and	1
	<u>2012</u>	6
	Notes to the Unaudited Consolidated Financial Statements	7
Item 2.	Management's Discussion and Analysis of Financial Condition and Results of Operations	40
Item 3.	Quantitative and Qualitative Disclosures About Market Risk	54
Item 4.	Controls and Procedures	56
Part II. Oth	er Information	
Item 1.	<u>Legal Proceedings</u>	57
Item 1A.	Risk Factors	58
Item 2.	Unregistered Sales of Equity Securities and Use of Proceeds	64
Item 3.	<u>Defaults Upon Senior Securities</u>	64
Item 4.	Mine Safety Disclosures	64
Item 5.	Other Information	64
Item 6.	<u>Exhibits</u>	65
Signature	,	66

UNAUDITED CONSOLIDATED STATEMENTS OF OPERATIONS

(IN MILLIONS, EXCEPT PER SHARE AMOUNTS)

For the three	months	ended l	For the	civ	months	ended
TOT THE THEE	monus	cnaca	LOL LIIC	SIX	HIOHUIS	CHUCU

				5 1 11				
	December 31,			December 31,				
_	2013		2012		2013		2012	
Revenues	\$ 8,163		\$ 7,107		\$ 15,224		\$ 13,110	
Operating expenses	(5,551)	(4,518)	(9,998)	(8,033)
Selling, general and administrative	(1,086)	(998)	(2,104))	(1,918)
Depreciation and amortization	(260)	(181)	(573)	(355)
Impairment charges	-		-		-		(35)
Equity earnings of affiliates	168		171		260		300	
Interest expense, net	(274)	(264)	(546)	(525)
Interest income	7		16		15		31	
Other, net	191		194		156		1,563	
Income from continuing operations before income tax expense	1,358		1,527		2,434		4,138	
Income tax expense	(360)	(405)	(660)	(709)
Income from continuing operations	998		1,122		1,774		3,429	
Income from discontinued operations, net of tax	225		1,324		712		1,304	
Net income	1,223		2,446		2,486		4,733	
Less: Net income attributable to noncontrolling interests	(16)	(65)	(24)	(119)
Net income attributable to Twenty-First Century Fox, Inc.			(,		,
stockholders	\$ 1,207		\$ 2,381	9	\$ 2,462		\$ 4,614	
	, ,		, ,		, , -		, ,-	
Earnings Per Share Data								
Income from continuing operations attributable to Twenty-First								
Century Fox, Inc. stockholders	\$ 982		\$ 1,057	•	\$ 1,750		\$ 3,310	
Contain 1 on, met stockholders	Ψ >02		Ψ 1,057		, 1,,,,,		φ 2,210	
Weighted average shares:								
Basic	2,279		2,341		2,293		2,353	
Diluted	2,283		2,346		2,296		2,358	
Income from continuing operations attributable to Twenty-First	2,203		2,540		2,270		2,330	
Century Fox, Inc. stockholders per share:								
Basic	\$ 0.43		\$ 0.45	(\$ 0.76		\$ 1.41	
Diluted	\$ 0.43		\$ 0.45		\$ 0.76		\$ 1.40	
Net income attributable to Twenty-First Century Fox, Inc.	φ 0.43		φ 0.43		9 0.70		ψ 1. 4 0	
stockholders per share:								
Basic	\$ 0.53		\$ 1.02	(\$ 1.07		\$ 1.96	
Diluted	\$ 0.53		\$ 1.02		\$ 1.07		\$ 1.96 \$ 1.96	
Diluted	\$ 0.33		φ 1.UI		p 1.U/		р 1.90	



UNAUDITED CONSOLIDATED STATEMENTS OF COMPREHENSIVE INCOME

(IN MILLIONS)

For the three months endedFor the six months ended

	Decembe	r 31,	Decembe	er 31,
	2013	2012	2013	2012
Net income	\$ 1,223	\$ 2,446	\$ 2,486	\$ 4,733
Other comprehensive income, net of tax:				
Foreign currency translation adjustments	177	2	567	281
Unrealized holding (losses) gains on securities	(127) 3	(139) 2
Benefit plan adjustments	7	14	13	28
Other comprehensive income, net of tax	57	19	441	311
Comprehensive income	1,280	2,465	2,927	5,044
Less: Net income attributable to noncontrolling interests ^(a)	(16) (65) (24) (119)
Less: Other comprehensive income attributable to noncontrolling				
interests	(37) (1) (130) (2)
Comprehensive income attributable to Twenty-First Century Fox				
Inc. stockholders	\$ 1,227	\$ 2,399	\$ 2,773	\$ 4,923

⁽a) Net income attributable to noncontrolling interests includes \$25 million and \$26 million for the three months ended December 31, 2013 and 2012, respectively, and \$48 million for the six months ended December 31, 2013 and 2012 relating to redeemable noncontrolling interests.

Edgar Filling: TWENTY-FIRST CENTURY FOX, INC Form 10-Q
The accompanying notes are an integral part of these unaudited consolidated financial statements.
4
<u>·</u>

CONSOLIDATED BALANCE SHEETS

(IN MILLIONS, EXCEPT SHARE AND PER SHARE AMOUNTS)

	As	s of December 31,	As	s of June 30,
	20	13	20	013
		naudited)		udited)
Assets:		<i>'</i>		,
Current assets:				
Cash and cash equivalents	\$	6,345	\$	6,659
Receivables, net		6,424		5,459
Inventories, net		3,316		2,784
Other		636		665
Total current assets		16,721		15,567
Non-current assets:				
Receivables		418		437
Investments		3,590		3,704
Inventories, net		5,964		5,371
Property, plant and equipment, net		2,866		2,829
Intangible assets, net		6,566		5,064
Goodwill		16,554		17,255
Other non-current assets		607		717
Total assets	\$	53,286	\$	50,944
Liabilities and Equity:				
Current liabilities:				
Borrowings	\$	884	\$	137
Accounts payable, accrued expenses and other current liabilities		4,454		4,434
Participations, residuals and royalties payable		1,792		1,663
Program rights payable		1,622		1,524
Deferred revenue		732		677
Total current liabilities		9,484		8,435
Non-current liabilities:				
Borrowings		16,588		16,321
Other liabilities		3,288		3,264
Deferred income taxes		2,605		2,280
Redeemable noncontrolling interests		521		519
Commitments and contingencies				
Equity:				
Class A common stock ^(a)		15		15
Class B common stock ^(b)		8		8
Additional paid-in capital		15,386		15,840
Retained earnings and accumulated other comprehensive income		2,240		1,135
Total Twenty-First Century Fox, Inc. stockholders' equity		17,649		16,998
Noncontrolling interests		3,151		3,127

Total equity	20,800	20,125
Total liabilities and equity	\$ 53,286	\$ 50,944

⁽a) Class A common stock, \$0.01 par value per share, 6,000,000,000 shares authorized, 1,469,571,330 shares and 1,517,670,765 shares issued and outstanding, net of 123,687,371 treasury shares at par, at December 31, 2013 and June 30, 2013, respectively.

The accompanying notes are an integral part of these unaudited consolidated financial statements.

⁽b) Class B common stock, \$0.01 par value per share, 3,000,000,000 shares authorized, 798,520,953 shares issued and outstanding, net of 356,993,807 treasury shares at par, at December 31, 2013 and June 30, 2013.

UNAUDITED CONSOLIDATED STATEMENTS OF CASH FLOWS

(IN MILLIONS)

	For the six months ende			ed
	December	r 31.		
	2013		2012	
Operating activities:				
Net income	\$ 2,486	:	\$ 4,733	
Less: Income from discontinued operations, net of tax	712		1,304	
Income from continuing operations	1,774		3,429	
Adjustments to reconcile income from continuing operations to cash provided by operating				
activities:				
Depreciation and amortization	573		355	
Amortization of cable distribution investments	40		44	
Equity earnings of affiliates	(260)	(300)
Cash distributions received from affiliates	221		188	
Impairment charges	-		35	
Other, net	(156)	(1,563)
Change in operating assets and liabilities, net of acquisitions:				
Receivables and other assets	(819)	(798)
Inventories, net	(1,074)	(931)
Accounts payable and other liabilities	249		533	
Net cash provided by operating activities from continuing operations	548		992	
Investing activities:				
Property, plant and equipment	(329)	(229)
Acquisitions, net of cash acquired	(12)	(676)
Investments in equity affiliates	(101)	(608)
Other investments	(26)	(46)
Proceeds from dispositions	223		1,833	
Net cash (used in) provided by investing activities from continuing operations	(245)	274	
Financing activities:				
Borrowings	987		987	
Issuance of shares	66		139	
Repurchase of shares	(1,735)	(1,434)
Dividends paid	(397)	(286)
Purchase of subsidiary shares from noncontrolling interests	(75)	-	
Sale of subsidiary shares to noncontrolling interests	-		8	
Distribution to News Corporation	(10)	-	
Net cash used in financing activities from continuing operations	(1,164)	(586)
Net increase (decrease) in cash and cash equivalents from discontinued operations	495		(2,545)
Net decrease in cash and cash equivalents	(366)	(1,865)
Cash and cash equivalents, beginning of year	6,659		9,626	
Exchange movement on opening cash balance	52		45	

Cash and cash equivalents, end of period	\$ 6,345	\$ 7,806

The accompanying notes are an integral part of these unaudited consolidated financial statements.

TWENTY-FIRST CENTURY FOX, INC. NOTES TO THE UNAUDITED CONSOLIDATED FINANCIAL STATEMENTS

NOTE 1. BASIS OF PRESENTATION

Twenty-First Century Fox, Inc. (formerly known as News Corporation) and its subsidiaries (together, "Twenty-First Century Fox" or the "Company") is a Delaware corporation. Twenty-First Century Fox is a diversified global media and entertainment company, which manages and reports its businesses in five segments: Cable Network Programming, Television, Filmed Entertainment, Direct Broadcast Satellite Television and Other, Corporate and Eliminations.

The accompanying unaudited consolidated financial statements of the Company have been prepared in accordance with U.S. generally accepted accounting principles ("GAAP") for interim financial information and with the instructions to Form 10-Q and Article 10 of Regulation S-X. In the opinion of management, all adjustments consisting only of normal recurring adjustments necessary for a fair presentation have been reflected in these unaudited consolidated financial statements. Operating results for the interim periods presented are not necessarily indicative of the results that may be expected for the fiscal year ending June 30, 2014.

These interim unaudited consolidated financial statements and notes thereto should be read in conjunction with the audited consolidated financial statements and notes thereto included in the Company's Annual Report on Form 10-K for the fiscal year ended June 30, 2013 as filed with the Securities and Exchange Commission ("SEC") on August 19, 2013 (the "2013 Form 10-K").

The consolidated financial statements include the accounts of Twenty-First Century Fox. Intercompany transactions and balances have been eliminated. Investments in which the Company exercises significant influence but does not exercise control and is not the primary beneficiary are accounted for using the equity method. Investments in which the Company is not able to exercise significant influence over the investee are designated as available-for-sale if readily determinable fair values are available. If an investment's fair value is not readily determinable, the Company accounts for its investment under the cost method.

The preparation of the Company's consolidated financial statements in conformity with GAAP requires management to make estimates and assumptions that affect the amounts that are reported in the consolidated financial statements and accompanying disclosures. Actual results could differ from those estimates.

On September 19, 2013, the Company changed its fiscal year from a 52-53 week fiscal year ending on the Sunday closest to June 30 to a fiscal year ending on June 30 of each year. The Company's 2013 fiscal year ended on June 30, 2013. The Company made this change to better align its financial reporting with the media and entertainment assets retained following the separation of its business into two independent publicly traded companies (the "Separation") by distributing to its stockholders all of the outstanding shares of the new News Corporation ("News Corp") on June 28, 2013. (See Note 4 – Discontinued Operations)

Certain fiscal 2013 amounts have been reclassified to conform to the fiscal 2014 presentation. As a result of the Separation, News Corp has been classified as discontinued operations for all periods presented (See Note 4 – Discontinued Operations). Unless indicated otherwise, the information in the notes to the unaudited consolidated financial statements relate to the Company's continuing operations.

Recently Adopted and Recently Issued Accounting Guidance

Adopted

In February 2013, the Financial Accounting Standards Board ("FASB") issued Accounting Standards Update ("ASU") 2013-02, "Comprehensive Income (Topic 220): Reporting of Amounts Reclassified Out of Accumulated Other

Comprehensive Income" ("ASU 2013-02"), which requires the Company to provide information about the amounts reclassified out of accumulated other comprehensive income by component. In addition, it requires the Company to present, either on the face of the statement where net income is presented or in the notes, significant amounts reclassified out of accumulated other comprehensive income by the respective line items of net income but only if the amount reclassified is required under GAAP to be reclassified to net income in its entirety in the same reporting period. For other amounts that are not required under GAAP to be reclassified in their entirety to net income, the Company is required to cross-reference to other disclosures required under GAAP that provide additional detail about those amounts. ASU 2013-02 became effective for the Company for interim reporting periods beginning July 1, 2013. The adoption of ASU 2013-02 resulted in the disclosure of additional information within the notes to the consolidated financial statements. (See Note 12 – Stockholders' Equity)

TWENTY-FIRST CENTURY FOX, INC.
NOTES TO THE UNAUDITED CONSOLIDATED FINANCIAL STATEMENTS

Issued

In February 2013, the FASB issued ASU 2013-04, "Liabilities (Topic 405): Obligations Resulting from Joint and Several Liability Arrangements for Which the Total Amount of the Obligation Is Fixed at the Reporting Date" ("ASU 2013-04"). The objective of ASU 2013-04 is to provide guidance for the recognition, measurement, and disclosure of obligations resulting from joint and several liability arrangements for which the total amount of the obligation (within the scope of this guidance) is fixed at the reporting date. Examples of obligations within the scope of ASU 2013-04 include debt arrangements, other contractual obligations, and settled litigation and judicial rulings. ASU 2013-04 is effective for the Company for interim reporting periods beginning July 1, 2014, however, early adoption is permitted. The Company does not expect the adoption of this standard to have any significant impact on the consolidated financial statements.

In March 2013, the FASB issued ASU 2013-05, "Foreign Currency Matters (Topic 830): Parent's Accounting for the Cumulative Translation Adjustment upon Derecognition of Certain Subsidiaries or Groups of Assets within a Foreign Entity or of an Investment in a Foreign Entity," ("ASU 2013-05"). The objective of ASU 2013-05 is to resolve the diversity in practice regarding the release of the cumulative translation adjustment into net income when a parent either sells a part or all of its investment in a foreign entity or no longer holds a controlling financial interest in a subsidiary or group of assets or a business within a foreign entity. ASU 2013-05 is effective for the Company for interim reporting periods beginning July 1, 2014, however, early adoption is permitted. The Company is currently evaluating the impact ASU 2013-05 will have on its consolidated financial statements.

NOTE 2. VARIABLE INTEREST ENTITIES

The Company evaluates whether a Twenty-First Century Fox entity or interest is a variable interest entity ("VIE") and whether the Company is the primary beneficiary. Consolidation is required if both of these criteria are met.

The Company owns an approximate 33% interest in Hulu LLC ("Hulu"). In October 2012, Hulu redeemed Providence Equity Partners' equity interest for \$200 million. In connection with the transaction, Hulu incurred a charge primarily related to employee equity-based compensation. Accordingly, the Company recorded approximately \$60 million to reflect its share of the charge in the second quarter of fiscal 2013. The Company has guaranteed \$115 million of Hulu's \$338 million five-year term loan which was used by Hulu, in part, to finance the transaction. The fair value of this guarantee was calculated using Level 3 inputs and was included in the consolidated balance sheets in Other liabilities. In July 2013, the Company invested an additional \$125 million in Hulu and has committed to invest an additional \$125 million in Hulu to maintain its ownership percentage of approximately 33%.

Hulu is considered a VIE. However, the Company is not the primary beneficiary. The Company's risk of loss related to this investment is \$115 million, the portion of Hulu's debt that it guarantees. The Company will continue to account for its interest in Hulu as an equity method investment.

NOTE 3. ACQUISITIONS, DISPOSALS AND OTHER TRANSACTIONS

During the six months ended December 31, 2013 and fiscal year ended June 30, 2013, the Company completed a number of acquisitions as more fully described below. All of the Company's acquisitions were accounted for under Accounting Standards Codification ("ASC") 805, "Business Combinations" ("ASC 805"), which requires, among other

things, that an acquirer (i) remeasure any previously held equity interest in an acquiree at its acquisition date fair value and recognize any resulting gains or losses in earnings and (ii) record any non-controlling interests in an acquiree at their acquisition date fair values. Accordingly, several of the transactions described below resulted in the recognition of remeasurement gains since the Company acquired control of an acquiree in stages. Further, other transactions described below involved the Company acquiring control with an ownership stake of less than 100%. In those instances, the allocation of the excess purchase price reflects 100% of the fair value of the acquiree with the non-controlling interests recorded at fair value.

The below acquisitions all support the Company's strategic priority of increasing its brand presence and reach in key international and domestic markets, acquiring greater control of investments that complement its portfolio of businesses and creating new pay-TV sports franchises. For those acquisitions where the allocation of the excess purchase price is not final, the amounts allocated to intangibles and goodwill, the estimates of useful lives and the related amortization expense are subject to change pending the completion of final valuations of certain assets and liabilities. A change in the purchase price allocations and any estimates of useful lives could result in a change in the value allocated to the intangible assets that could impact amortization expense.

TWENTY-FIRST CENTURY FOX, INC.
NOTES TO THE UNAUDITED CONSOLIDATED FINANCIAL STATEMENTS

Fiscal 2014

Acquisitions

Plazamedia

In December 2013, Sky Deutschland AG ("Sky Deutschland"), a majority-owned consolidated subsidiary of the Company, agreed to acquire from Constantin Medien AG, a 100% interest in the production company PLAZAMEDIA TV and Film Produktion GmbH ("Plazamedia") as well as a 25.1% equity stake in Sport1 GmbH and Constantin Sport Marketing GmbH for €57.5 million (approximately \$80 million), net of cash acquired. Plazamedia is an established full-service provider for television and new media as well as one of the leading producers of sports television in the German-speaking markets. The transaction, which is expected to close before June 30, 2014, is subject to certain conditions including regulatory approvals.

Latin America Pay Television

In September 2013, the Company acquired the 22% interest it did not already own in Latin America Pay Television ("LAPTV"), an entity that distributes premium and basic television channels in Latin America, for approximately \$75 million in cash. As a result of this transaction, the Company now owns 100% of LAPTV. The transaction is accounted for as the purchase of subsidiary shares from noncontrolling interests.

Fiscal 2013

Acquisitions

Eredivisie Media & Marketing

In November 2012, the Company acquired a controlling 51% ownership stake in Eredivisie Media & Marketing CV ("EMM") for approximately \$350 million, of which \$325 million was cash and \$25 million was contingent consideration. EMM is a media company that holds the collective media and sponsorship rights of the Dutch Premier League. The remaining 49% of EMM, which is owned by the Dutch Premier League and the global TV production company Endemol, has been recorded at its acquisition date fair value. The excess purchase price, based on a valuation of 100% of EMM, of approximately \$670 million has been allocated as follows: \$325 million to amortizable intangible assets, primarily customer relationships, with useful lives ranging from 6 to 20 years, and approximately \$345 million representing the goodwill on the transaction. The goodwill reflects the synergies and increased market penetration expected from combining the operations of EMM and the Company.

Fox Sports Asia (formerly ESPN Star Sports)

In November 2012, the Company acquired the remaining 50% interest in ESPN Star Sports, now operating as Fox Sports Asia, that it did not already own for approximately \$220 million, net of cash acquired. Fox Sports Asia is a leading sports broadcaster in Asia and the Company now, through its wholly owned subsidiaries, owns 100% of Fox Sports Asia. The carrying amount of the Company's previously held equity interest in Fox Sports Asia was revalued to fair value as of the acquisition date, resulting in a non-taxable gain of \$174 million which was included in Other, net in the unaudited consolidated statements of operations for the three and six months ended December 31, 2012. The aggregate excess purchase price of \$1,030 million, including the revalued previously held investment of \$280 million and contract-related liabilities of approximately \$450 million, has been allocated as follows: \$190 million to amortizable intangible assets, primarily Multiple-System Operator ("MSO") agreements, with useful lives ranging from

8 to 15 years, and approximately \$840 million representing the goodwill on the transaction. The goodwill reflects the synergies and increased market penetration expected from combining the operations of Fox Sports Asia and the Company.

SportsTime Ohio

In December 2012, the Company acquired SportsTime Ohio, a Regional Sports Network ("RSN") serving the Cleveland, Ohio market, for an estimated total purchase price, including post-closing costs, of approximately \$285 million, of which \$135 million was in cash. The balance of the purchase price represents the fair value of deferred payments and payments that are contingent upon achievement of certain performance objectives. The excess purchase price of approximately \$275 million has been allocated as follows: \$135 million to amortizable intangible assets, primarily MSO agreements, with useful lives ranging from 8 to 20 years, and approximately \$140 million representing the goodwill on the transaction. The goodwill reflects the synergies and increased market penetration expected from combining the operations of the RSN and the Company.

Sky Deutschland

During the third quarter of fiscal 2013, the Company acquired, through a combination of a private placement and a rights offering, approximately 92 million additional shares of Sky Deutschland increasing the Company's ownership interest to 55%. The remaining 45% of Sky Deutschland not owned by the Company has been recorded at fair value of approximately \$2.4 billion, based on the

TWENTY-FIRST CENTURY FOX, INC. NOTES TO THE UNAUDITED CONSOLIDATED FINANCIAL STATEMENTS

closing price of its shares on the Frankfurt Stock Exchange on the date control was acquired (a Level 1 measurement as defined in Note 8 − Fair Value). The aggregate cost of shares acquired by the Company was approximately €410 million (approximately \$550 million). The carrying amount of the Company's previously held equity interest in Sky Deutschland was revalued to fair value as of the acquisition date, resulting in a gain of approximately \$2.1 billion which was included in Other, net in the consolidated statements of operations for the fiscal year ended June 30, 2013. The aggregate excess purchase price has been preliminarily allocated as follows: approximately \$1.7 billion to intangible assets, consisting of subscriber relationships, with a useful life of 11 years, and the indefinite-lived Sky trade name, approximately \$4.4 billion representing the goodwill on the transaction and the related deferred tax liabilities. As of result of these transactions, the Company has the power to control Sky Deutschland and the results of Sky Deutschland were included in the Company's consolidated results of operations beginning in January 2013. Prior to the acquisition of the additional 5% ownership interest, the Company accounted for its investment in Sky Deutschland under the equity method of accounting and the Company's investment consisted of common stock, convertible bonds and loans.

The Company has guaranteed Sky Deutschland's €300 million (approximately \$410 million) five-year bank credit facility, of which approximately €225 million (approximately \$310 million) has been utilized and is included in borrowings. In connection with the consolidation of Sky Deutschland, the Company assumed \$480 million in bank debt, which Sky Deutschland repaid in full during the third quarter of fiscal 2013. Additionally, the Company is the guarantor to the German Football League for Sky Deutschland's Bundesliga broadcasting license for the 2013-2014 to 2016-2017 seasons in an amount up to 50% of the license fee per season and the Company has also agreed to extend the maturity of existing shareholder loans that were issued before it became a consolidated subsidiary.

In January 2011, the Company purchased a convertible bond from Sky Deutschland for approximately \$225 million. The Company currently has the right to convert the bonds into 53.9 million underlying Sky Deutschland shares, subject to certain black-out periods. If not converted, the Company will have the option to redeem the bonds for cash upon their maturity in January 2015. The convertible bonds were separated into their host and derivative financial instrument components. Prior to Sky Deutschland becoming a consolidated subsidiary, both the host and derivative financial instrument components were recorded at their estimated fair value in Investments in the consolidated balance sheets. The change in estimated fair value of the derivative instrument resulted in a gain of approximately \$51 million and \$58 million which was recorded in Other, net in the Company's unaudited consolidated statements of operations for the three and six months ended December 31, 2012, respectively. Subsequent to becoming a consolidated subsidiary, the convertible loan was effectively settled as a pre-existing relationship under the provisions of ASC 805-10-25-21 with the carrying amount of the asset for the derivative component written off as a settlement loss which was included in Other, net in the audited consolidated statements of operations for the fiscal year ended June 30, 2013.

Other

In May 2012, the Company renewed its existing FOX affiliation agreement with a major FOX affiliate group ("Network Affiliate"). As part of the transaction, the Company received cash consideration of \$50 million and the Network Affiliate had an option to buy the Company's Baltimore station. Network Affiliate exercised its option to purchase the Baltimore television station and the Company recognized a loss on the transaction of which \$25 million and \$92 million was included in Other, net in the unaudited consolidated statements of operations for the three and six months ended December 31, 2012, respectively. The Company is amortizing the \$50 million received from the Network Affiliate over the term of the affiliation agreement.

NOTE 4. DISCONTINUED OPERATIONS

Separation of News Corp

On June 28, 2013, the Company completed the Separation of its business into two independent publicly traded companies by distributing to its stockholders all of the outstanding shares of News Corp. The Company retained its interests in a global portfolio of media and entertainment assets spanning six continents. News Corp holds the Company's former businesses including newspapers, information services and integrated marketing services, digital real estate services, book publishing, digital education and sports programming and pay-TV distribution in Australia. The Company completed the Separation by distributing to its stockholders one share of News Corp Class A common stock for every four shares of the Company's Class A common stock held on June 21, 2013, and one share of News Corp Class B common stock for every four shares of the Company's Class B common stock held on June 21, 2013. The Company's stockholders received cash in lieu of fractional shares. Following the Separation, the Company does not beneficially own any shares of News Corp Class A common stock or News Corp Class B common stock.

Effective June 28, 2013, the Separation qualified for discontinued operations treatment in accordance with ASC 205-20, "Discontinued Operations" ("ASC 205-20"), and accordingly the Company deconsolidated News Corp's balance sheet as of June 30, 2013, and presented its results for the three and six months ended December 31, 2012 as discontinued operations on the unaudited consolidated statements of operations and as discontinued operations on the unaudited consolidated statements of cash flows for the six months ended December 31, 2012. The footnotes to the financial statements have also been revised accordingly.

TWENTY-FIRST CENTURY FOX, INC. NOTES TO THE UNAUDITED CONSOLIDATED FINANCIAL STATEMENTS

The Company entered into a separation and distribution agreement with News Corp ("Separation and Distribution Agreement") pursuant to which the Company agreed to provide a cash contribution to News Corp immediately prior to the Separation, so that as of the Separation, News Corp would have approximately \$2.6 billion of cash on hand. Accordingly, immediately prior to the Separation, the Company distributed approximately \$2.4 billion to News Corp, which was comprised of \$1.6 billion in cash funding and approximately \$800 million that was held by News Corp's subsidiaries immediately prior to the Separation. The Company made a final cash distribution of \$217 million in September 2013, pursuant to the Separation and Distribution Agreement.

Separation and Distribution Agreement

The Separation and Distribution Agreement sets forth, among other things, the parties' agreements regarding the principal transactions necessary to effect the Separation.

The Separation and Distribution Agreement provides for the transfers of entities and their related assets and liabilities so that as of the Separation the Company and News Corp each consists of the entities associated with the businesses described above. The Separation and Distribution Agreement also provides that the Company will indemnify News Corp, on an after-tax basis, for payments made after the Separation arising out of civil claims and investigations relating to the U.K. Newspaper Matters (as defined below), as well as legal and professional fees and expenses paid in connection with the related criminal matters, other than fees, expenses and costs relating to employees who are not (i) directors, officers or certain designated employees or (ii) with respect to civil matters, co-defendants with News Corp. U.K. Newspaper Matters refers to ongoing investigations by U.K. and U.S. regulators and governmental authorities relating to phone hacking, illegal data access and inappropriate payments to public officials at The News of the World and The Sun and related matters. In addition, the Separation and Distribution Agreement governs the Company's and News Corp's agreements with regard to each party's ability to comply with certain statutes or rules and regulations promulgated by the Federal Communications Commission. (See Note 14 – Commitments and Contingencies)

Tax Sharing and Indemnification Agreement

The Company entered into a tax sharing and indemnification agreement with News Corp that governs the Company's and News Corp's respective rights, responsibilities and obligations with respect to tax liabilities and benefits, tax attributes, tax contests and other matters regarding income taxes, non-income taxes and related tax returns. Under the tax sharing and indemnification agreement, News Corp will generally indemnify the Company against taxes attributable to News Corp's assets or operations for all tax periods or portions thereof after the Separation. For taxable periods or portions thereof prior to the Separation, the Company will generally indemnify News Corp against U.S. consolidated and combined taxes attributable to such periods, and News Corp will indemnify the Company against News Corp's separately filed U.S. state and foreign taxes and foreign consolidated and combined taxes for such periods. The tax sharing and indemnification agreement also provides that the proceeds, if any, from the refunds of certain foreign taxes (plus interest) of a subsidiary of News Corp that were claimed prior to the Separation are to be paid to the Company, net of certain taxes.

A subsidiary of News Corp, prior to the Separation, had filed refunds to claim certain losses in a foreign jurisdiction. At June 30, 2013, News Corp did not recognize an asset for the claims since such amounts were being disputed by the foreign tax authority and the resolution was not determinable at that time. During the six months ended December 31, 2013, the foreign jurisdiction notified News Corp that it had accepted its claims and would refund the taxes plus interest to News Corp. As of December 31, 2013, pursuant to the tax sharing and indemnification agreement with News Corp, the net amount that the Company is entitled to receive is approximately \$720 million, which has been included in Income from discontinued operations, net of tax, in the unaudited consolidated statement of operations. As

of December 31, 2013, the Company has received approximately \$575 million of the total net refund and has recorded a receivable from News Corp for the balance which was received in January 2014.

Employee Matters Agreement

The Company entered into an employee matters agreement that governs the Company's and News Corp's obligations with respect to employment, compensation, benefits and other related matters for employees of certain of News Corp's U.S.-based businesses (the "Employee Matters Agreement"). In general, the Employee Matters Agreement addresses matters relating to employees transferring to News Corp's U.S. businesses and former News Corp employees of those businesses that participated in the Company's retirement plans (including postretirement benefits) and welfare programs, which were retained by the Company following the distribution. The Employee Matters Agreement also addresses equity compensation matters relating to employees of both companies.

TWENTY-FIRST CENTURY FOX, INC. NOTES TO THE UNAUDITED CONSOLIDATED FINANCIAL STATEMENTS

Summarized Financial Information

Revenues and income from discontinued operations related to News Corp were as follows:

	For the three months that the ckied months ended					
	Decem	iber 31,	December 3	1,		
	2013	2012	2013	2012		
	(in mil	lions)				
Revenues	\$-	\$2,318	\$ -	\$ 4,451		
Income before income tax benefit ^(a)	\$225	\$1,355	\$ 712	\$ 1,305		
Income tax benefit	\$-	\$3	\$ -	\$ 48		
Income from discontinued operations, net of tax	\$225	\$1,324	\$ 712	\$ 1,304		
Basic EPS from discontinued operations	\$0.10	\$0.57	\$ 0.31	\$ 0.55		
Diluted EPS from discontinued operations	\$0.10	\$0.56	\$ 0.31	\$ 0.55		

Cash flows from discontinued operations related to News Corp were as follows:

	For the s	ix months end	led
	Decembe	er 31,	
	2013	2012	
	(in millio	ons)	
Net cash provided by (used in) operating activities from discontinued operations	\$ 495	\$ (19)
Net cash used in investing activities from discontinued operations	-	(2,272)
Net cash used in financing activities from discontinued operations	-	(254)
Net increase (decrease) in cash and cash equivalents from discontinued operations	\$ 495	\$ (2,545)

NOTE 5. RECEIVABLES, NET

Receivables are presented net of an allowance for returns and doubtful accounts, which is an estimate of amounts that may not be collectible. In determining the allowance for returns, management analyzes historical returns, current economic trends and changes in customer demand and acceptance of the Company's products. Based on this information, management reserves a percentage of each dollar of product sales that provide the customer with the right of return. The allowance for doubtful accounts is estimated based on historical experience, receivable aging, current economic trends and specific identification of certain receivables that are at risk of not being paid.

⁽a) Includes the net tax refund from News Corp, as stated above, for the three and six months ended December 31, 2013 of approximately \$220 million and \$720 million, respectively.

The Company has receivables with original maturities greater than one year in duration principally related to the Company's sale of program rights in the television syndication markets within the Filmed Entertainment segment. Allowances for credit losses are established against these non-current receivables as necessary. As of December 31, 2013 and June 30, 2013, these allowances were not material.

Receivables, net consisted of:

	As of	As of
		June
	Decembe	r3301,
	2013	2013
	(in millio	ns)
Total receivables	\$7,997	\$6,795
Allowances for returns and doubtful accounts	(1,155)	(899)
Total receivables, net	6,842	5,896
Less: current receivables, net	(6,424)	(5,459)
Non-current receivables, net	\$418	\$437

TWENTY-FIRST CENTURY FOX, INC. NOTES TO THE UNAUDITED CONSOLIDATED FINANCIAL STATEMENTS

NOTE 6. INVENTORIES

The Company's inventories were comprised of the following:

	As of December 2013 (in million	erJahe 30, 2013
Programming rights	\$5,542	\$4,996
DVDs, Blu-rays, and other merchandise	78	69
Filmed entertainment costs:		
Films:		
Released	963	806
Completed, not released	52	10
In production	1,059	958
In development or preproduction	202	193
	2,276	1,967
Television productions:		
Released	774	696
In production	609	425
In development or preproduction	1	2
	1,384	1,123
Total filmed entertainment costs, less accumulated amortization ^(a)	3,660	3,090
Total inventories, net	9,280	8,155
Less: current portion of inventories, net ^(b)	(3,316)	(2,784)
Total non-current inventories, net	\$5,964	\$5,371

⁽a) Does not include \$350 million and \$366 million of net intangible film library costs as of December 31, 2013 and June 30, 2013, respectively, which are included in intangible assets subject to amortization in the consolidated balance sheets.

NOTE 7. INVESTMENTS

The Company's investments were comprised of the following:

Ownership		
percentage		
As of	As of	As of
December 31,	Decemb	behunt, 30,
2013	2013	2013

⁽b) Current portion of inventories as of December 31, 2013 and June 30, 2013 was comprised of programming rights (\$3,238 million and \$2,715 million, respectively), DVDs, Blu-rays, and other merchandise.

Edgar Filing: TWENTY-FIRST CENTURY FOX, INC. - Form 10-Q

			(in milli	ons)
Equity method investments:				
British Sky Broadcasting Group plc ^(a)	U.K. DBS operator	39%	\$2,156	\$ 1,978
Yankees Entertainment and Sports Network	Regional sports network	49%	832	825
Other equity method investments		various	387	386
Fair value of available-for-sale investments		various	38	268
Other investments		various	177	247
Total investments			\$3,590	\$3,704

⁽a) The Company's investment in British Sky Broadcasting Group plc ("BSkyB") had a market value of \$8,600 million at December 31, 2013 and was valued using the quoted market price on the London Stock Exchange (a Level 1 measurement as described in Note 8 – Fair Value).

BSkyB

BSkyB's shareholders and board of directors have authorized a share repurchase program. The Company entered into an agreement with BSkyB under which, following any market purchases of shares by BSkyB, the Company will sell to BSkyB sufficient shares to

TWENTY-FIRST CENTURY FOX, INC. NOTES TO THE UNAUDITED CONSOLIDATED FINANCIAL STATEMENTS

maintain its approximate 39% interest subsequent to those market purchases, for a price equal to the price paid by BSkyB in respect of the relevant market purchases. BSkyB began repurchasing shares as part of this share repurchase program during the second quarter of fiscal 2012. As a result, during the three and six months ended December 31, 2013, the Company received cash considerations of approximately \$62 million and \$72 million and recognized gains of \$48 million and \$56 million which were included in Equity earnings of affiliates in the Company's unaudited consolidated statements of operations for the three and six months ended December 31, 2013, respectively.

Yankees Entertainment and Sports Network

In December 2012, the Company acquired a 49% equity interest in the Yankees Entertainment and Sports Network ("YES Network"), a RSN, for approximately \$584 million and simultaneous with the closing of this transaction, the Company paid approximately \$250 million of upfront costs on behalf of YES Network. The Company's investment of \$834 million has been allocated between tangible and intangible assets in accordance with ASC 323, "Investments – Equity Investments."

In January 2014, the Company entered into an agreement to acquire an additional 31% interest in the YES Network for approximately \$680 million and to fund approximately \$160 million of additional upfront costs on behalf of YES Network. The acquisition is expected to close by the end of March 2014, subject to regulatory and other requisite approvals. As a result of the acquisition, the Company will consolidate the balance sheet and the operating results of the YES Network from the closing date, including \$1.7 billion in debt, as it will have an 80% controlling interest.

NDS

In July 2012, the Company sold its 49% investment in NDS Group Limited ("NDS") to Cisco Systems Inc. for approximately \$1.9 billion, of which approximately \$60 million has been set aside in escrow to satisfy any indemnification obligations. The Company recorded a gain of approximately \$1.4 billion on this transaction which was included in Other, net in the unaudited consolidated statements of operations for the six months ended December 31, 2012.

Other

In January 2014, the Company agreed to sell its 47% interest in CMC-News Asia Holdings Limited, which has a carrying value of approximately \$80 million. The Company expects to record a gain on this transaction.

In March 2013, the Company sold a portion of its interest in Phoenix Satellite Television Holdings Ltd. ("Phoenix"), for approximately \$90 million in cash, decreasing its ownership interest to 12% from 18% at June 30, 2012. The Company recorded a gain of approximately \$81 million on this transaction which was included in Other, net in the consolidated statements of operations for the fiscal year ended June 30, 2013. In November 2013, the Company sold its remaining 12% interest in Phoenix for approximately \$210 million. The Company recorded a gain of \$199 million on this transaction which was included in Other, net in the unaudited consolidated statements of operations for the three and six months ended December 31, 2013.

Fair value of available-for-sale investments

The cost basis, unrealized gains, unrealized losses and fair market value of available-for-sale investments are set forth below:

	As of	As of
	Decen	n Ban 8 13,0,
	2013	2013
	(in mil	llions)
Cost basis of available-for-sale investments	\$ 20	\$ 36
Accumulated gross unrealized gain ^(a)	18	232
Fair value of available-for-sale investments	\$ 38	\$ 268
Net deferred tax liability	\$ 6	\$ 81

(a) Approximately \$200 million of the unrealized gain as of June 30, 2013 relates to the Company's investment in Phoenix which was sold in November 2013 and recognized in Other, net in the unaudited consolidated statements of operations for the three and six months ended December 31, 2013.

TWENTY-FIRST CENTURY FOX, INC. NOTES TO THE UNAUDITED CONSOLIDATED FINANCIAL STATEMENTS

NOTE 8. FAIR VALUE

In accordance with ASC 820, "Fair Value Measurement," fair value measurements are required to be disclosed using a three-tiered fair value hierarchy which distinguishes market participant assumptions into the following categories: (i) inputs that are quoted prices in active markets ("Level 1"); (ii) inputs other than quoted prices included within Level 1 that are observable, including quoted prices for similar assets or liabilities ("Level 2"); and (iii) inputs that require the entity to use its own assumptions about market participant assumptions ("Level 3"). Additionally, in accordance with ASC 815, "Derivatives and Hedging," the Company has included additional disclosures about the Company's derivatives and hedging activities (Level 2).

The tables below present information about financial assets and liabilities carried at fair value on a recurring basis:

		ecemb Quote	asurements per 31, 2013 and prices in a markets for	Significant other S			Significant																									
				ob	servable	•	un	unobservable																								
Description	Total (in mill	(Leve	cal instruments	-	outs evel 2)		_	puts evel 3)																								
Assets																																
Available-for-sale securities ^(a)	\$38	\$	38	\$	-		\$	-																								
Liabilities	(10.)				(10	,																										
Derivatives ^(b)	(19)		-		(19)		- (501	\																							
Redeemable noncontrolling interests ^(c) Total	(521) \$(502)	¢	38	\$	- (19)	\$	(521 (521)																							
	As of J	une 30	, 2013	Significant																												
			ed prices in		i		۵.																									
		active	markets for	otl	her		Sig	gnificant																								
				observable			observable unobse																									
Description	Total (in mill	(Leve	cal instruments 1 1)	•		•		•		•		•		•		•		•						•		•		•		-	outs evel 3)	
Assets																																
Available-for-sale securities ^(a)	\$268	\$	268	\$	-		\$	-																								
Derivatives ^(b)	3		-		3			-																								
Redeemable noncontrolling interests ^(c)	(519)		-		-			(519)																							
Total	\$(248)	\$	268	\$	3		\$	(519)																							

- (a) See Note 7 Investments.
- (b) Primarily represents derivatives associated with the Company's foreign currency forward and interest rate swap contracts designated as cash flow hedges.
- (c) The Company accounts for redeemable noncontrolling interests in accordance with ASC 480-10-S99-3A because their exercise is outside the control of the Company and, accordingly, as of December 31, 2013 and June 30, 2013, has included the fair value of the redeemable noncontrolling interests in the consolidated balance sheets. The redeemable noncontrolling interests recorded at fair value are put arrangements held by the noncontrolling interests in the Company's majority-owned sports networks.

The Company utilizes the market, income or cost approaches or a combination of these valuation techniques for its Level 3 fair value measures. Inputs to such measures could include observable market data obtained from independent sources such as broker quotes and recent market transactions for similar assets. It is the Company's policy to maximize the use of observable inputs in the measurement of its Level 3 fair value measurements. To the extent observable inputs are not available, the Company utilizes unobservable inputs based upon the assumptions market participants would use in valuing the asset. Examples of utilized unobservable inputs are future cash flows, long term growth rates and applicable discount rates.

TWENTY-FIRST CENTURY FOX, INC. NOTES TO THE UNAUDITED CONSOLIDATED FINANCIAL STATEMENTS

Significant unobservable inputs used in the fair value measurement of the Company's redeemable noncontrolling interests are earnings before interest, taxes, depreciation and amortization ("OIBDA") growth rates (3%-7% range) and discount rates (8%). Significant increases (decreases) in growth rates and multiples, assuming no change in discount rates, would result in a significantly higher (lower) fair value measurement. Significantly higher (lower) fair value measurement. In a significantly higher (lower) fair value measurement.

The fair value of the redeemable noncontrolling interests in two of the sports networks were primarily determined by (i) applying a multiples-based formula that is intended to approximate fair value for one of the sports networks and (ii) using a discounted OIBDA valuation model, assuming a 8% discount rate for another sports network. As of December 31, 2013, the minority shareholder's put right in one of the sports networks is currently exercisable.

The remaining redeemable noncontrolling interest is currently not exercisable and is not material.

The changes in redeemable noncontrolling interests classified as Level 3 measurements were as follows:

	For the six months ended				
	December 31,				
	2013 2				
	(in millio	ns)			
Beginning of period	\$ (519)	\$ (641)	
Net income attributable to redeemable noncontrolling interests	(48)	(48)	
Distributions and other	46		40		
End of period	\$ (521)	\$ (649)	

Financial Instruments

The carrying value of the Company's financial instruments, including cash and cash equivalents, receivables, payables and cost method investments, approximates fair value.

The aggregate fair value of the Company's borrowings at December 31, 2013 was \$19,937 million compared with a carrying value of \$17,472 million and, at June 30, 2013, was \$18,756 million compared with a carrying value of \$16,458 million. Fair value is generally determined by reference to market values resulting from trading on a national securities exchange or in an over-the-counter market (a Level 1 measurement).

Foreign Currency Forward Contracts

The Company uses financial instruments designated as cash flow hedges primarily to hedge certain exposures to foreign currency exchange risks associated with the cost of producing or acquiring films and television programming. The notional amount of foreign currency forward contracts designated as cash flow hedges with foreign currency risk outstanding at December 31, 2013 and June 30, 2013 were \$508 million and \$578 million, respectively. As of December 31, 2013, the fair value of the foreign currency forward contracts of \$(13) million were recorded along with the underlying hedged balances. The Company's foreign currency forward contracts are valued using an income approach based on the present value of the forward rate less the contract rate multiplied by the notional amount.

Interest Rate Swaps

The Company uses financial instruments designated as cash flow hedges primarily to hedge certain exposures to interest rate risks associated with certain borrowings. During July 2013, the Company entered into interest rate swap contracts to hedge the variability of interest rate payments on Sky Deutschland's variable rate debt. The notional amount of the interest rate swap contracts designated as cash flow hedges with interest rate risk outstanding at December 31, 2013 and June 30, 2013 were €225 million and nil, respectively. As of December 31, 2013, the fair value and effective changes in the fair values of the interest rate swaps for the three and six months ended December 31, 2013 were not material and were recorded along with the underlying hedged balances. The Company's interest rate swaps are valued using an income approach.

TWENTY-FIRST CENTURY FOX, INC. NOTES TO THE UNAUDITED CONSOLIDATED FINANCIAL STATEMENTS

The following table shows the changes in fair value of derivatives designated as cash flow hedges and other derivatives:

	For the three months e					ed
	20	ecembe	ŕ	20	12	
	(iı	n millio	ns)			
Beginning of period	\$	(11)	\$	8	
Changes in fair value recorded in accumulated other comprehensive income		(12)		(7)
Reclassified losses (gains) from accumulated other comprehensive income to net income	;	6			(4)
Other		(2)		-	
End of period	\$	(19)	\$	(3)

For the six months ended

	20	ecemb)13 n milli	ŕ	20	12	
Beginning of period	\$	3		\$	17	
Changes in fair value recorded in accumulated other comprehensive income		(21)		(6)
Reclassified losses (gains) from accumulated other comprehensive income to net income	4				(14)
Other		(5)		-	
End of period	\$	(19)	\$	(3)

The ineffective changes in fair values of derivatives designated as cash flow hedges were immaterial. The effective changes in the fair values of derivative contracts designated as cash flow hedges are reclassified from accumulated other comprehensive income to net income when the underlying hedged item is recognized in earnings. Regarding foreign currency forward contracts, the Company expects to reclassify the cumulative changes in fair values included in accumulated other comprehensive income within the next 24 months. Regarding interest rate swaps, the Company expects to reclassify changes in fair values included in accumulated other comprehensive income to earnings during the relevant period as interest payments are made until the expiration of the swap contracts occurs in fiscal 2017. Cash flows from the settlement of these derivative contracts offset cash flows from the underlying hedged item and are included in operating activities in the unaudited consolidated statement of cash flows.

Changes in the fair values of derivatives that are not designated as hedges are recorded in earnings each period. The Company uses these financial instruments as economic hedges for certain exposures to foreign currency forward exchange risks. The notional amount of foreign currency forward contracts used as economic hedges with foreign currency risk outstanding at December 31, 2013 and June 30, 2013 were \$313 million and \$128 million, respectively. As of and for the three and six months ended December 31, 2013 and 2012, the fair values and changes in the fair values of those foreign currency forward contracts were immaterial, and are presented net within Other in the table above.

Concentrations of Credit Risk

Cash and cash equivalents are maintained with several financial institutions. The Company has deposits held with banks that exceed the amount of insurance provided on such deposits. Generally, these deposits may be redeemed upon demand and are maintained with financial institutions of reputable credit and, therefore, bear minimal credit risk.

The Company's receivables did not represent significant concentrations of credit risk as of December 31, 2013 or June 30, 2013 due to the wide variety of customers, markets and geographic areas to which the Company's products and services are sold.

The Company monitors its positions with, and the credit quality of, the financial institutions which are counterparties to its financial instruments. The Company is exposed to credit loss in the event of nonperformance by the counterparties to the agreements. At December 31, 2013, the Company did not anticipate nonperformance by any of the counterparties.

TWENTY-FIRST CENTURY FOX, INC. NOTES TO THE UNAUDITED CONSOLIDATED FINANCIAL STATEMENTS

NOTE 9. GOODWILL

The changes in the carrying value of goodwill, by segment, are as follows:

	Cable Network Program (in mill	nfi chg vision	Filmed Entertainment	Direct Broadcast Satellite Television	Coanc	ner, rporate I minations	Total Goodwill
Balance, June 30, 2013	\$7,753	\$ 1,882	\$ 1,537	\$ 6,052	\$	31	\$ 17,255
Acquisitions	6	-	-	-		-	6
Foreign exchange movements	s -	-	41	321		-	362
Adjustments	159	-	-	(1,228)	-	(1,069)
Balance, December 31, 2013	\$7,918	\$ 1,882	\$ 1,578	\$ 5,145	\$	31	\$ 16,554

The decrease in the carrying value of Direct Broadcast Satellite Television segment goodwill during the six months ended December 31, 2013 was primarily due to the preliminary allocation of excess purchase price from goodwill to acquired identifiable intangible assets of approximately \$1.7 billion partially offset by deferred tax liabilities recorded for the intangible assets of approximately \$0.5 billion in connection with the consolidation of Sky Deutschland. The increase in the carrying value of the Cable Network Programming segment goodwill during the six months ended December 31, 2013 was attributable to the finalization of the allocation of the purchase price related to Fox Sports Asia.

NOTE 10. BORROWINGS

Senior Notes Issued

In September 2013, 21st Century Fox America, Inc. (formerly known as News America Incorporated) ("21CFA"), a wholly-owned subsidiary of the Company, issued \$300 million of 4.00% Senior Notes due 2023 and \$700 million of 5.40% Senior Notes due 2043. The net proceeds of approximately \$987 million were used for general corporate purposes.

In September 2012, 21CFA issued \$1.0 billion of 3.00% Senior Notes due 2022. The net proceeds of approximately \$987 million were used for general corporate purposes.

Senior Notes Due 2014

Included in Borrowings within Current liabilities as of December 31, 2013, were 8.625% Senior Notes of A\$150 million (approximately \$134 million) that is due in February 2014 and 5.3% Senior Notes of \$750 million that are due in December 2014.

Other

In January 2013, Sky Deutschland, a majority owned subsidiary of the Company, entered into a credit agreement, with major financial institutions, that 21CFA and the Company have both guaranteed. The credit agreement provides a €300 million unsecured credit facility with a sub-limit of €75 million revolving credit facility available for cash drawdowns or the issuance of letters of credit and a maturity date of January 2018. Sky Deutschland may request that the maturity date be extended for one year. The significant terms of the agreement include limitations on liens and indebtedness. Fees under the credit agreement are based on the Company's long-term senior unsecured non-credit enhanced debt ratings. Given the current debt ratings of the Company, Sky Deutschland pays a facility fee of 0.125% and interest of Eurocurrency Rate plus 1.125%. As of December 31, 2013, €225 million (approximately \$310 million) was outstanding under this credit agreement and only €73 million was available for either additional financing or letters of credit. The proceeds were used to repay existing Sky Deutschland debt.

TWENTY-FIRST CENTURY FOX, INC.
NOTES TO THE UNAUDITED CONSOLIDATED FINANCIAL STATEMENTS

NOTE 11. FILM PRODUCTION FINANCING

The Company enters into arrangements with third parties to co-produce certain of its theatrical productions. These arrangements, which are referred to as co-financing arrangements, take various forms. The parties to these arrangements include studio and non-studio entities both domestic and international. In several of these agreements, other parties control certain distribution rights. The Filmed Entertainment segment records the amounts received for the sale of an economic interest as a reduction of the cost of the film, as the investor assumes full risk for that portion of the film asset acquired in these transactions. The substance of these arrangements is that the third-party investors own an interest in the film and, therefore, receive a participation based on the third-party investor's contractual interest in the profits or losses incurred on the film. Consistent with the requirements of ASC 926, the estimate of the third-party investor's interest in profits or losses on the film is based on total estimated ultimate revenues.

TWENTY-FIRST CENTURY FOX, INC. NOTES TO THE UNAUDITED CONSOLIDATED FINANCIAL STATEMENTS

NOTE 12. STOCKHOLDERS' EQUITY

The following table summarizes changes in equity:

	For the three	or the three months ended December 31,								
	2013			2012						
	Twenty-First	t		Twenty-Fi	irst					
	Century Fox	oncontrolling	Total	Century F	M oncontrolling	g Total				
	stockholdeins (in millions)	terests	equity	stockholde	einsterests	equity				
Balance, beginning of period	\$17,224 \$	3,153	\$20,377	\$26,264	\$ 513	\$26,777				
Net income	1,207	(9) _(a) 1,198	2,381	51	(a) 2,432				
Other comprehensive income	20	37	57	18	1	19				
Cancellation of shares, net	(822)	-	(822)	(525)	-	(525)				
Other	20	(30) _(b) (10)	14	288	(b) 302				
Balance, end of period	\$17,649 \$	3,151	\$20,800	\$28,152	\$ 853	\$29,005				

For the six months ended December 31,

2013 2012

Twenty-First Twenty-First

	Century Fox	oncontrolling	g Total	Century Fo	M oncontrolling	g Total
	stockholdeins (in millions)		equity	stockholde	insterests	equity
Balance, beginning of period	\$16,998 \$	3,127	\$20,125	\$24,684	\$ 501	\$25,185
Net income	2,462	(24) _(a) 2,438	4,614	92	(a) 4,706
Other comprehensive income	311	130	441	309	2	311
Cancellation of shares, net	(1,564)	-	(1,564)	(1,212)	-	(1,212)
Dividends declared	(287)	-	(287)	(201)	-	(201)
Other	(271)	(82) _(b) (353)	(42)	258	(b) 216
Balance, end of period	\$17,649 \$	3.151	\$20,800	\$28,152	\$ 853	\$29,005

⁽a) Net income attributable to noncontrolling interests excludes \$25 million and \$26 million for the three months ended December 31, 2013 and 2012, respectively, and \$48 million for the six months ended December 31, 2013 and 2012, relating to redeemable noncontrolling interests which are reflected in temporary equity. For the three and six months ended December 31, 2012, Net income attributable to noncontrolling interests included \$12 million and \$21 million, respectively, relating to Discontinued Operations.

⁽b) Other activity attributable to noncontrolling interests excludes \$(22) million and \$(25) million for the three months ended December 31, 2013 and 2012, respectively, and \$(46) million and \$(40) million for the six months ended December 31, 2013 and 2012, respectively, relating to redeemable noncontrolling interests.

TWENTY-FIRST CENTURY FOX, INC. NOTES TO THE UNAUDITED CONSOLIDATED FINANCIAL STATEMENTS

Other Comprehensive Income

Unrealized gains

Other comprehensive income

Benefit plan adjustments

Comprehensive income is reported in the unaudited consolidated statement of comprehensive income and consists of Net income and other gains and losses, including foreign currency translation adjustments, unrealized holding gains and losses on securities, and benefit plan adjustments, which affect shareholders' equity, and under GAAP, are excluded from Net income.

For the three months ended

For the six months ended

\$ 3

\$ 3

The following table summarizes the activity within Other comprehensive income (loss):

	December 31, 2013				December 31, 2013							
	Tax				Tax							
		(p	rovisio	n)				(p	rovisio	n)		
	Before t	tbæ	nefit		N	et of tax	Before	taxbe	enefit		N	et of tax
	(in milli	ion	s)									
Foreign currency translation adjustments												
Unrealized gains	\$198	\$	(25)	\$	173	\$ 646	\$	(82)	\$	564
Amount reclassified on hedging activity(a)	6		(2)		4	4		(1)		3
Other comprehensive income	\$204	\$	(27)	\$	177	\$650	\$	(83)	\$	567
Gains and losses on securities												
Unrealized gains (losses)	\$4	\$	(1)	\$	3	\$ (14) \$	5		\$	(9)
Amount reclassified on sale of Phoenix ^(b)	(200)		70			(130) (200)	70			(130)
Other comprehensive loss	\$(196)	\$	69		\$	(127) \$ (214) \$	75		\$	(139)
Benefit plan adjustments												
Reclassification adjustments realized in net												
income ^(c)	\$12	\$	(5)	\$	7	\$ 22	\$	(9)	\$	13
Other comprehensive income	\$12	\$	(5)	\$	7	\$ 22	\$	(9)	\$	13
	For the	e th	ree mo	onth	ıs e	ended	For the six months ended					
	Decem	ıbe	r 31, 2	012	,		December 31, 2012					
	7	Гах	ζ.					Ta	X			
	((pr	ovision	1)				(pı	rovision	1)		
	Before	bear	refit		Νe	et of tax	Before to	axbe	nefit		N	et of tax
	(in mil	lio	ns)									
Foreign currency translation adjustments												
Unrealized gains	\$5 \$	\$	-		\$	5	\$ 280	\$	-		\$	280
Amount reclassified on hedging activity ^(a)	(4)		1			(3	(14)		5			(9)
Amount reclassified on the sale of NDS ^(b)	-		-			-	10		-			10
Other comprehensive income	\$1 \$	\$	1		\$	2	\$ 276	\$	5		\$	281
Gains and losses on securities												
TT 1' 1 '	Φ.Ε	ф	(0	\	ф	2	Φ 2	ф	(1	\	φ	2

\$5

(2

) \$ 3

\$

) \$ 2

) \$ 2

(1

Reclassification adjustments realized in net							
income ^(c)	\$22	\$ (8) \$ 14	\$ 35	\$ (7) \$ 28	
Other comprehensive income	\$22	\$ (8) \$ 14	\$ 35	\$ (7) \$ 28	

- (a) Reclassifications of amounts related to hedging activity are included in Operating expenses or Selling, general and administrative expenses, as appropriate, in the unaudited consolidated statements of operations for the three and six months ended December 31, 2013 and 2012. See Note 8 Fair Value for additional information regarding hedging activity.
- (b) Reclassifications of amounts related to the sale of Phoenix are included in Other, net in the unaudited consolidated statements of operations for the three and six months ended December 31, 2013. Reclassifications of amounts related to the sale of NDS are included in Other, net in the unaudited consolidated statements of operations for the six months ended December 31, 2012.
- (c) Reclassifications of amounts related to benefit plan adjustments are included in Selling, general and administrative expenses in the unaudited consolidated statements of operations for the three and six months ended December 31, 2013 and 2012. See Note 15 Pension And Other Postretirement Benefits for additional information.

TWENTY-FIRST CENTURY FOX, INC.
NOTES TO THE UNAUDITED CONSOLIDATED FINANCIAL STATEMENTS

Dividends

The following table summarizes the dividends declared per share on both the Company's Class A common stock, par value \$0.01 per share ("Class A Common Stock") and the Class B common stock, par value \$0.01 per share ("Class B Common Stock"):

For the six months ended

December 31, 2013 2012 Cash dividend per share \$ 0.125 \$ 0.085

On February 6, 2014, the Company declared a dividend of \$0.125 per share on both the Class A and Class B Common Stock, which is payable on April 16, 2014. The record date for determining dividend entitlements is March 12, 2014.

Earnings Per Share Data

The following table sets forth the Company's computation of Income from continuing operations attributable to Twenty-First Century Fox, Inc. stockholders:

For the three molithsthaded months ended

	December 31, 2013 2012 (in millions)	December 3 2013	31, 2012
Income from continuing operations	\$998 \$1,122	\$ 1,774	\$ 3,429
Less: Net income attributable to noncontrolling interests	(16) (65)	(24)	(119)
Income from continuing operations attributable to Twenty-First Century			
Fox, Inc. stockholders	\$982 \$1,057	\$ 1,750	\$ 3,310

Stock Repurchase Program

The Board has authorized a stock repurchase program, under which the Company is currently authorized to acquire Class A Common Stock. In August 2013, the Board authorized the repurchase of \$4 billion of Class A Common Stock, excluding commissions, which replaced the remaining authorized amount under the stock repurchase program. The Company intends to complete this stock repurchase program by August 2014.

The remaining authorized amount under the Company's stock repurchase program as of December 31, 2013, excluding commissions, was approximately \$2.6 billion.

The program may be modified, extended, suspended or discontinued at any time.

Temporary Suspension of Voting Rights Affecting Non-U.S. Stockholders

On April 18, 2012, the Company announced that it suspended 50% of the voting rights of the Class B Common Stock held by stockholders who are not U.S. citizens ("Non-U.S. Stockholders") in order to maintain compliance with U.S. law which states that no broadcast station licensee may be owned by a corporation if more than 25% of that corporation's stock was owned or voted by Non-U.S. Stockholders, their representatives, or by any other corporation organized under the laws of a foreign country. The Company owns broadcast station licensees in connection with its ownership and operation of U.S. television stations. As of October 2013, the suspension of voting rights of shares of Class B Common Stock held by Non-U.S. Stockholders was 35%. This suspension of voting rights will remain in place for as long as the Company deems it necessary to maintain compliance with applicable U.S. law, and may be adjusted by the Audit Committee as it deems appropriate.

Voting Agreement with the Murdoch Family Interests

On April 18, 2012, the Murdoch Family Trust and K. Rupert Murdoch (together the "Murdoch Family Interests") entered into an agreement with the Company, whereby the Murdoch Family Interests agreed to limit their voting rights during the voting rights suspension period. Under this agreement, the Murdoch Family Interests will not vote or provide voting instructions with respect to a portion of their shares of Class B Common Stock to the extent that doing so would increase their percentage of voting power from what it was prior to the suspension of voting rights. Currently, as a result of the suspension of voting rights, the aggregate percentage

TWENTY-FIRST CENTURY FOX, INC.
NOTES TO THE UNAUDITED CONSOLIDATED FINANCIAL STATEMENTS

vote of the Murdoch Family Interests is at 39.4% of the outstanding shares of Class B Common Stock not subject to the suspension of voting rights, and the percentage vote may be adjusted as provided in the agreement with the Company.

Proposed Delisting from the Australian Securities Exchange

On February 5, 2014, the Company filed with the SEC a definitive proxy statement for a special meeting of the Company's stockholders to approve the Company making a request for removal of its full foreign listing from the Australian Securities Exchange (the "ASX"). The special meeting of stockholders will be held on March 21, 2014, and if approved by stockholders and subsequently by the ASX, delisting from the ASX is expected to occur on or about May 8, 2014. Following the removal of the Company's listing from the ASX, all of Twenty-First Century Fox's Class A and Class B Common Stock would be listed solely on the NASDAQ Global Select Market. There can be no assurances given that the delisting from the ASX as described will occur.

NOTE 13. EQUITY BASED COMPENSATION

Separation-Related Adjustments

In connection with the Separation, the Company entered into an Employee Matters Agreement with News Corp, which generally provides that employees of News Corp no longer participate in benefit plans sponsored or maintained by the Company. Pursuant to the Employee Matters Agreement, the Company made certain adjustments to the exercise price and number of our share-based compensation awards, using the closing price of the Company's Class A Common Stock on the final day of trading prior to the effective date of the Separation and the volumetric weighted-average prices for the first day of trading for the Company immediately following the Separation, with the intention of preserving the intrinsic value of the awards immediately prior to the Separation. These adjustments are summarized as follows:

All equity based awards that had a vesting, payment or expiration date, as applicable, on or prior to December 31, 2013 continued under the Company's 2005 Plan and have been settled in, or by reference to, the Company's Class A Common Stock, as adjusted to reflect the Separation. The total number of shares issued under equity based awards in the six months ended December 31, 2013 was 7.6 million and of this amount, approximately 1 million shares were issued to News Corp employees.

All other equity based awards that have a vesting, payment or expiration date, as applicable, after December 31, 2013 were converted to awards over equity of the post-Separation employer, as adjusted to reflect the Separation. All equity based awards were adjusted in terms of exercise price and number of shares to preserve the intrinsic value of the awards immediately prior to the Separation.

The Separation-related adjustments did not have a material impact on either compensation expense or the potentially dilutive securities to be considered in the calculation of diluted earnings per share of common stock.

The following table summarizes the Company's equity-based compensation transactions:

For the three national flower standard on the ended December 31, December 31, 2013 2012 2013 2012

	(in mi	llions)			
Equity-based compensation	\$ 29	\$ 55	\$ 96	\$ 137	
Cash received from exercise of equity-based compensation	\$ -	\$ 26	\$ 35	\$ 119	

As of December 31, 2013, the Company's total compensation cost related to restricted stock units ("RSUs") and performance stock units ("PSUs"), not yet recognized, was approximately \$190 million, and is expected to be recognized over a weighted average period between one and two years. Compensation expense on all equity-based awards is generally recognized on a straight-line basis over the vesting period of the entire award. However, certain performance based awards are recognized on an accelerated basis.

The intrinsic value of stock options exercised during the six months ended December 31, 2013 and 2012 was \$32 million and \$27 million, respectively. The intrinsic value of the stock options outstanding as of December 31, 2013 and June 30, 2013 was nil and \$29 million, respectively. The Company's stock option program has no stock options outstanding as of December 31, 2013.

As of December 31, 2013 and June 30, 2013, the liability for cash-settled awards was approximately \$145 million and \$185 million, respectively. Cash settled awards are marked-to-market at each reporting period.

The Company recognized a tax benefit on vested PSUs, RSUs and stock options exercised of approximately \$35 million and \$27 million for the six months ended December 31, 2013 and 2012, respectively.

TWENTY-FIRST CENTURY FOX, INC. NOTES TO THE UNAUDITED CONSOLIDATED FINANCIAL STATEMENTS

Performance Stock Units

During the six months ended December 31, 2013 and 2012, approximately 4.9 million and 7.1 million PSUs were granted, respectively, of which 3.9 million and 5.6 million, respectively, will be settled in shares of Class A Common Stock. PSUs granted to executive directors and certain awards granted to employees in certain foreign locations are settled in cash.

During the six months ended December 31, 2013, approximately 2.8 million PSUs vested, of which approximately 0.7 million were settled in shares of Class A Common Stock, before statutory tax withholdings. The fair value of PSUs settled in shares of Class A Common Stock was approximately \$21 million for the six months ended December 31, 2013. The remaining 2.1 million PSUs settled during the six months ended December 31, 2013 were settled in cash of approximately \$67 million before statutory tax withholdings. No PSUs vested during the six months ended December 31, 2012.

Restricted Stock Units

During the six months ended December 31, 2013 and 2012, approximately 0.7 million and 1.2 million RSUs were granted, respectively, and will be settled in shares of Class A Common Stock.

During the six months ended December 31, 2013 and 2012, approximately 5.4 million and 6.9 million RSUs vested, respectively, of which approximately 4.8 million and 6.0 million, respectively, were settled in shares of Class A Common Stock, before statutory tax withholdings. The fair value of RSUs settled in shares of Class A Common Stock was approximately \$152 million and \$139 million for the six months ended December 31, 2013 and 2012, respectively. The remaining 0.6 million and 0.9 million RSUs settled during the six months ended December 31, 2013 and 2012, respectively, were settled in cash of approximately \$18 million and \$21 million, respectively, before statutory tax withholdings.

NOTE 14. COMMITMENTS AND CONTINGENCIES

Commitments

The Company has commitments under certain firm contractual arrangements ("firm commitments") to make future payments. These firm commitments secure the future rights to various assets and services to be used in the normal course of operations. Except for the issuance of 4.00% and 5.40% Senior Notes due 2023 and 2043, respectively (See Note 10 – Borrowings), the Company's commitments as of December 31, 2013 have not changed significantly from disclosures included in the 2013 Form 10-K.

Guarantees

The Company's guarantees as of December 31, 2013 have not changed significantly from disclosures included in the 2013 Form 10-K.

Contingencies

Shareholder Litigation

The following discussion is limited to certain recent developments concerning the Company's legal proceedings and should be read in conjunction with the disclosure set forth in Part I, Item 3 of the 2013 Form 10-K.

Delaware

Reference is made to the Amalgamated Bank Litigation, the New Orleans Employees' Retirement Litigation, the Mass. Laborers Litigation and the Cohen Litigation which were purported stockholder derivative actions consolidated in the Delaware Court of Chancery (the "Consolidated Action") and previously described by the Company in the 2013 Form 10-K. The plaintiffs' Third Amended Complaint in the Consolidated Action alleged claims against director defendants for breach of fiduciary duty arising from the Company's purchase of Shine and from their purported failure to investigate alleged acts of voicemail interception at The News of the World (the "NoW Matter") and allegedly permitting the Company to engage in a cover up related to the NoW Matter. The Third Amended Complaint sought a declaration that the defendants violated their fiduciary duties, damages, pre- and post-judgment interest, fees and costs.

On June 26, 2013, the Court approved the settlement in principle that the parties reached on April 17, 2013, and entered a final judgment dismissing the Consolidated Action. Pursuant to the terms of that settlement, the parties agreed that the director defendants in the Consolidated Action would cause to be paid on their behalf the amount of \$139 million to the Company, minus \$28 million in attorneys' fees and expenses awarded by the Court to the plaintiffs' counsel. No stockholder objected to either the settlement or the proposed fee award. The settlement became effective on August 16, 2013, because as of that date, the dismissal of the Consolidated Action as well as the dismissals of each of the Shields Litigation, the Iron Workers Litigation and the Stricklin Litigation (each as

TWENTY-FIRST CENTURY FOX, INC. NOTES TO THE UNAUDITED CONSOLIDATED FINANCIAL STATEMENTS

described in the 2013 Form 10-K under the heading "Shareholder Litigation—Southern District of New York") were no longer subject to appeal. The above amount was paid from an escrow account created for the benefit of the director defendants pursuant to an agreement reached between the defendants and their directors' and officers' liability insurers for the payment of insurance proceeds, subject to a claims release, and accordingly the Company recorded the net settlement of \$111 million in Other, net in the unaudited consolidated statements of operations for the six months ended December 31, 2013. In addition to the payment to the Company, the settlement contemplates that the Company will build on corporate governance and compliance enhancements which the Company has implemented. These shall remain in effect at least through December 31, 2016, and will be applicable to both the Company and News Corp.

Southern District of New York

On July 19, 2011, a purported class action lawsuit captioned Wilder v. News Corp., et al. ("Wilder Litigation"), was filed on behalf of all purchasers of the Company's common stock between March 3, 2011 and July 11, 2011, in the United States District Court for the Southern District of New York. The plaintiff brought claims under Section 10(b) and Section 20(a) of the Securities Exchange Act, alleging that false and misleading statements were issued regarding the NoW Matter. The suit names as defendants the Company, Rupert Murdoch, James Murdoch and Rebekah Brooks, and seeks compensatory damages, rescission for damages sustained, and costs. On June 5, 2012, the court issued an order appointing the Avon Pension Fund ("Avon") as lead plaintiff and Robbins Geller Rudman & Dowd as lead counsel. Thereafter, on July 3, 2012, the court issued an order providing that an amended consolidated complaint shall be filed by July 31, 2012. Avon filed an amended consolidated complaint on July 31, 2012, which among other things, added as defendants NI Group Limited (now known as News Corp UK & Ireland Limited) and Les Hinton, and expanded the class period to include February 15, 2011 to July 18, 2011. The defendants have filed motions to dismiss the complaint which are pending. The Company's management believes the claims in the Wilder Litigation are entirely without merit, and intends to vigorously defend those claims.

U.K. Newspaper Matters and Related Investigations and Litigation

U.S. regulators and governmental authorities continue to conduct investigations initiated in 2011 with respect to the U.K. Newspaper Matters. The Company is cooperating with these investigations. It is not possible at this time to estimate the liability, if any, of the Company relating to these investigations.

In connection with the Separation, the Company and News Corp agreed in the Separation and Distribution Agreement that the Company will indemnify News Corp, on an after-tax basis, for payments made after the Separation arising out of civil claims and investigations relating to the U.K. Newspaper Matters, as well as legal and professional fees and expenses paid in connection with the related criminal matters, other than fees, expenses and costs relating to employees who are not (i) directors, officers or certain designated employees or (ii) with respect to civil matters, co-defendants with News Corp (the "Indemnity"). As of December 31, 2013 and June 30, 2013, the Company recorded approximately \$55 million and \$40 million, respectively, related to the amounts accrued by News Corp which are expected to be covered by the Indemnity. As of June 30, 2013 the Company provided an additional \$110 million for the fair value of expected future payments under the Indemnity. Pursuant to ASC 460, this amount is being amortized in a systematic pattern that reflects the release from the underlying risks and is included in Income from discontinued operations, net of tax, in the consolidated statement of operations. The unamortized portion of the Indemnity, as of December 31, 2013, was approximately \$65 million. Pursuant to the Indemnity, the Company made payments of \$36 million to News Corp during the six months ended December 31, 2013. If additional information becomes available and as payments are made, the Company will update the liability provision for the Indemnity. Any changes to the liability provision for the Indemnity in the future will impact the results of operations for that period. The liability provision for the Indemnity was estimated by probability weighting expected payments to be made to News Corp under such Agreement and discounting probability-weighted expected payments to the valuation date, using a

discount rate based on the Company's cost of debt.

It is possible that these proceedings and any adverse resolution thereof, including any fines or other penalties associated with any plea, judgment or similar result could damage the Company's reputation, impair its ability to conduct its business and adversely affect its results of operations and financial condition.

Other

The Company's operations are subject to tax in various domestic and international jurisdictions and as a matter of course, the Company is regularly audited by federal, state and foreign tax authorities. The Company believes it has appropriately accrued for the expected outcome of all pending tax matters and does not currently anticipate that the ultimate resolution of pending tax matters will have a material adverse effect on its consolidated financial condition, future results of operations or liquidity.

The Company establishes an accrued liability for legal claims when the Company determines that a loss is both probable and the amount of the loss can be reasonably estimated. Once established, accruals are adjusted from time to time, as appropriate, in light of additional information. The amount of any loss ultimately incurred in relation to matters for which an accrual has been established

TWENTY-FIRST CENTURY FOX, INC. NOTES TO THE UNAUDITED CONSOLIDATED FINANCIAL STATEMENTS

may be higher or lower than the amounts accrued for such matters. Any fees, expenses, fines, penalties, judgments or settlements which might be incurred by the Company in connection with the various proceedings could affect the Company's results of operations and financial condition. For the contingencies disclosed above for which there is at least a reasonable possibility that a loss may be incurred, other than the accrual provided, the Company was unable to estimate the amount of loss or range of loss.

NOTE 15. PENSION AND OTHER POSTRETIREMENT BENEFITS

The Company participates in and/or sponsors various pension, savings and postretirement benefit plans. The major pension plans and postretirement benefit plans are closed to new participants (with the exception of groups covered by collective bargaining agreements). The Company has a legally enforceable obligation to contribute to some plans and is not required to contribute to others. The Company makes contributions in accordance with applicable laws or contract terms in each jurisdiction in which the Company operates. The Company's benefit obligation is calculated using several assumptions which the Company reviews on a regular basis. The net periodic benefits costs for pension and postretirement benefits were approximately \$30 million and \$45 million for the three months ended December 31, 2013 and 2012, respectively, and approximately \$60 million and \$90 million for the six months ended December 31, 2013 and 2012, respectively.

NOTE 16. SEGMENT INFORMATION

The Company has realigned its reporting segments following the Separation and the Other segment has been renamed Other, Corporate and Eliminations. This segment includes costs not directly associated with an operating segment, such as corporate overhead and eliminations.

The Company is a diversified global media and entertainment company, which manages and reports its businesses in the following five segments:

Cable Network Programming, which principally consists of the production and licensing of programming distributed through cable television systems, direct broadcast satellite operators and telecommunication companies primarily in the U.S., Latin America, Europe and Asia.

Television, which principally consists of the broadcasting of network programming in the U.S. and the operation of 28 full power broadcast television stations, including 10 duopolies, in the U.S. (of these stations, 18 are affiliated with the FOX Broadcasting Company ("FOX") and 10 are affiliated with Master Distribution Service, Inc. ("MyNetworkTV")).

Filmed Entertainment, which principally consists of the production and acquisition of live-action and animated motion pictures for distribution and licensing in all formats in all entertainment media worldwide, and the production and licensing of television programming worldwide.

Direct Broadcast Satellite Television, which consists of the distribution of programming services via satellite, cable, and broadband directly to subscribers in Italy, Germany and Austria.

Other, Corporate and Eliminations, which principally consists of corporate overhead and eliminations and other businesses.

The Company's operating segments have been determined in accordance with the Company's internal management structure, which is organized based on operating activities. The Company evaluates performance based upon several factors, of which the primary financial measure is Segment OIBDA.

Segment OIBDA is defined as revenues less operating expenses and selling, general and administrative expenses. Segment OIBDA does not include: depreciation and amortization, amortization of cable distribution investments, impairment charges, equity earnings of affiliates, interest expense, interest income, other, net, income tax expense and net income attributable to noncontrolling interests. Management believes that Segment OIBDA is an appropriate measure for evaluating the operating performance of the Company's business segments because it is the primary measure used by the Company's chief operating decision maker to evaluate the performance and allocate resources within the Company's businesses.

Management believes that information about Total Segment OIBDA assists all users of the Company's consolidated financial statements by allowing them to evaluate changes in the operating results of the Company's portfolio of businesses separate from non-operational factors that affect net income, thus providing insight into both operations and the other factors that affect reported results.

Total Segment OIBDA provides management, investors and equity analysts a measure to analyze the operating performance of the Company's business and its enterprise value against historical data and competitors' data, although historical results, including Segment OIBDA and Total Segment OIBDA, may not be indicative of future results (as operating performance is highly contingent on many factors, including customer tastes and preferences).

TWENTY-FIRST CENTURY FOX, INC. NOTES TO THE UNAUDITED CONSOLIDATED FINANCIAL STATEMENTS

Total Segment OIBDA is a non-GAAP measure and should be considered in addition to, not as a substitute for, net income (loss), cash flow and other measures of financial performance reported in accordance with GAAP. In addition, this measure does not reflect cash available to fund requirements and excludes items, such as depreciation and amortization and impairment charges, which are significant components in assessing the Company's financial performance.

	For the three mor December 31,	December	31,
	2013 2012 (in millions)	2013	2012
Revenues:			
Cable Network Programming	\$2,964 \$2,598	\$ 5,774	\$ 5,101
Television	1,630 1,543	2,678	2,515
Filmed Entertainment	2,477 2,324	4,597	4,261
Direct Broadcast Satellite Television	1,517 912	2,907	1,740
Other, Corporate and Eliminations	(425) (270)	(732) (507)
Total revenues	\$8,163 \$7,107	\$ 15,224	\$ 13,110
Segment OIBDA:			
Cable Network Programming	\$1,038 \$1,014	\$ 2,029	\$ 2,029
Television	218 245	449	423
Filmed Entertainment	337 424	665	857
Direct Broadcast Satellite Television	30 55	220	150
Other, Corporate and Eliminations	(79) (124)	(201) (256)
Total Segment OIBDA	\$1,544 \$1,614	\$ 3,162	\$ 3,203
Amortization of cable distribution investments	(18) (23)	(40) (44)
Depreciation and amortization	(260) (181)	(573) (355)
Impairment charges		-	(35)
Equity earnings of affiliates	168 171	260	300
Interest expense, net	(274) (264)	(546) (525)
Interest income	7 16	15	31
Other, net	191 194	156	1,563
Income from continuing operations before income tax expense	1,358 1,527	2,434	4,138
Income tax expense	(360) (405)	(660) (709)
Income from continuing operations	998 1,122	1,774	3,429
Income from discontinued operations, net of tax	225 1,324	712	1,304
Net income	1,223 2,446	2,486	4,733
Less: Net income attributable to noncontrolling interests	(16) (65)	(24) (119)
Net income attributable to Twenty-First Century Fox, Inc. stockholders	\$1,207 \$2,381	\$ 2,462	\$ 4,614

Intersegment revenues, generated by the Filmed Entertainment segment, of approximately \$362 million and \$257 million for the three months ended December 31, 2013 and 2012, respectively, and of approximately \$611 million and \$449 million for the six months ended December 31, 2013 and 2012, respectively, have been eliminated within the Other, Corporate and Eliminations segment. Segment OIBDA, generated by the Filmed Entertainment segment, of approximately \$8 million for the three months ended December 31, 2013 and 2012, and of approximately \$34 million and \$8 million for the six months ended December 31, 2013 and 2012, respectively, have been eliminated within the

Other, Corporate and Eliminations segment.

TWENTY-FIRST CENTURY FOX, INC. NOTES TO THE UNAUDITED CONSOLIDATED FINANCIAL STATEMENTS

For the three months ended

		2012	December 2013	31, 2012
Depreciation and Amortization:				
Cable Network Programming	\$49	\$46	\$ 99	\$ 87
Television	25	21	49	43
Filmed Entertainment	33	33	65	66
Direct Broadcast Satellite Television	149	75	352	147
Other, Corporate and Eliminations	4	6	8	12
Total depreciation and amortization	\$260	\$181	\$ 573	\$ 355

	As of	As of
	Decembe	erBahe 30,
	2013	2013
	(in millio	ns)
Total assets:		
Cable Network Programming	\$18,260	\$17,830
Television	7,163	6,415
Filmed Entertainment	10,667	9,411
Direct Broadcast Satellite Television	9,487	8,636
Other, Corporate and Eliminations	4,119	4,948
Investments	3,590	3,704
Total assets	\$53,286	\$50,944

Goodwill and Intangible assets, net:

Cable Network Programming	\$9,555	\$9,444
Television	4,282	4,283
Filmed Entertainment	2,456	2,439
Direct Broadcast Satellite Television	6,731	6,057
Other, Corporate and Eliminations	96	96
Total goodwill and intangible assets, net	\$23,120	\$22,319

Revenues by Component

For the three months ended months ended

	December 31,		December	31,
	2013	2012	2013	2012
	(in milli	ons)		
Revenues:				
Affiliate Fees	\$2,119	\$1,779	\$ 4,221	\$ 3,527
Subscription	1,366	818	2,671	1,598
Advertising	2,385	2,314	4,050	3,897
Content	2,156	2,104	4,068	3,880
Other	137	92	214	208
Total revenues	\$8,163	\$7,107	\$ 15,224	\$ 13,110

TWENTY-FIRST CENTURY FOX, INC. NOTES TO THE UNAUDITED CONSOLIDATED FINANCIAL STATEMENTS

NOTE 17. ADDITIONAL FINANCIAL INFORMATION

Supplemental Cash Flows Information

	For the s December 2013 (in million	er 3	2012	ed
Supplemental cash flows information:				
Cash paid for income taxes	\$ (697)	\$ (642)
Cash paid for interest	(538)	(525)
Sale of other investments	-		1	
Purchase of other investments	(26)	(47)
Supplemental information on businesses acquired:				
Fair value of assets acquired	7		1,619	
Cash acquired	1		120	
Liabilities assumed	(2)	(625)
Decrease in deferred consideration	7		-	
Noncontrolling interest increase	-		(318)
Cash paid	(13)	(796)
Fair value of equity instruments issued to third parties	-		-	
Issuance of subsidiary common units	-		-	
Fair value of equity instruments consideration	\$ -		\$ -	

Other, net

The following table sets forth the components of Other, net included in the unaudited consolidated statements of operations:

For the three months ended

	Decen	nber 31.	, Decemb	er 31,
	2013	2012	2013	2012
	(in mi	llions)		
Gain on sale of investments in NDS ^(a)	\$-	\$-	\$ -	\$ 1,446
Gain on sale of investment in Phoenix ^(a)	199	-	199	-
Gain on Fox Sports Asia transaction(b)	-	174	-	174
Change in fair value of Sky Deutschland convertible securities(b)	-	51	-	58
Shareholder litigation settlement ^(c)	-	-	111	-

Restructuring ^(d)	(2)	(2)	(84)	(5)
Investment impairment losses ^(e)	(13)	-	(67)	-	
Loss on sale of Baltimore station ^(b)	-	(25)	-		(92)
Other	7	(4)	(3)	(18)
Other, net	\$191	\$194 \$	156	\$	1,563	

- (a) See Note 7 Investments.
- (b) See Note 3 Acquisitions, Disposals and Other Transactions.
- (c) See Note 14 Commitments and Contingencies.
- (d) The Company recorded \$84 million of restructuring charges in the six months ended December 31, 2013 for contract termination costs primarily related to cost structure efficiency enhancement initiatives at the DBS segment.
- (e) The write-downs of investments were taken as a result of either the deteriorating financial position of the investee or due to a permanent impairment resulting from sustained losses and limited prospects for recovery.

TWENTY-FIRST CENTURY FOX, INC. NOTES TO THE UNAUDITED CONSOLIDATED FINANCIAL STATEMENTS

Income Taxes

The Company's unrecognized tax benefits, excluding interest and penalties, as of December 31, 2013 and June 30, 2013 was \$147 million and \$200 million, respectively. The decrease of \$53 million from June 30, 2013 was primarily due to the settlement of a foreign tax matter. Interest related to the settled foreign tax matter was \$24 million as of June 30, 2013.

NOTE 18. SUPPLEMENTAL GUARANTOR INFORMATION

In May 2012, 21CFA entered into a credit agreement (the "Credit Agreement"), among 21CFA as Borrower, the Company as Parent Guarantor, the lenders named therein, the initial issuing banks named therein, JPMorgan Chase Bank, N.A. ("JPMorgan Chase") and Citibank, N.A. as Co-Administrative Agents, JPMorgan Chase as Designated Agent and Bank of America, N.A. as Syndication Agent. The Credit Agreement provides a \$2 billion unsecured revolving credit facility with a sub-limit of \$400 million (or its equivalent in Euros) available for the issuance of letters of credit and a maturity date of May 2017. Under the Credit Agreement, the Company may request an increase in the amount of the credit facility up to a maximum amount of \$2.5 billion and the Company may request that the maturity date be extended for up to two additional one-year periods. Borrowings are issuable in U.S. dollars only, while letters of credit are issuable in U.S. dollars or Euros. The significant terms of the agreement include the requirement that the Company maintain specific leverage ratios and limitations on secured indebtedness. Fees under the Credit Agreement will be based on the Company's long-term senior unsecured non-credit enhanced debt ratings. Given the current debt ratings, 21CFA pays a facility fee of 0.125% and an initial drawn cost of LIBOR plus 1.125%.

The Parent Guarantor presently guarantees the senior public indebtedness of 21CFA and the guarantee is full and unconditional. The supplemental condensed consolidating financial information of the Parent Guarantor should be read in conjunction with these consolidated financial statements.

In accordance with rules and regulations of the SEC, the Company uses the equity method to account for the results of all of the non-guarantor subsidiaries, representing substantially all of the Company's consolidated results of operations, excluding certain intercompany eliminations.

The following condensed consolidating financial statements present the results of operations, financial position and cash flows of 21CFA, the Company and the subsidiaries of the Company and the eliminations and reclassifications necessary to arrive at the information for the Company on a consolidated basis.

TWENTY-FIRST CENTURY FOX, INC. NOTES TO THE UNAUDITED CONSOLIDATED FINANCIAL STATEMENTS

Supplemental Condensed Consolidating Statement of Operations

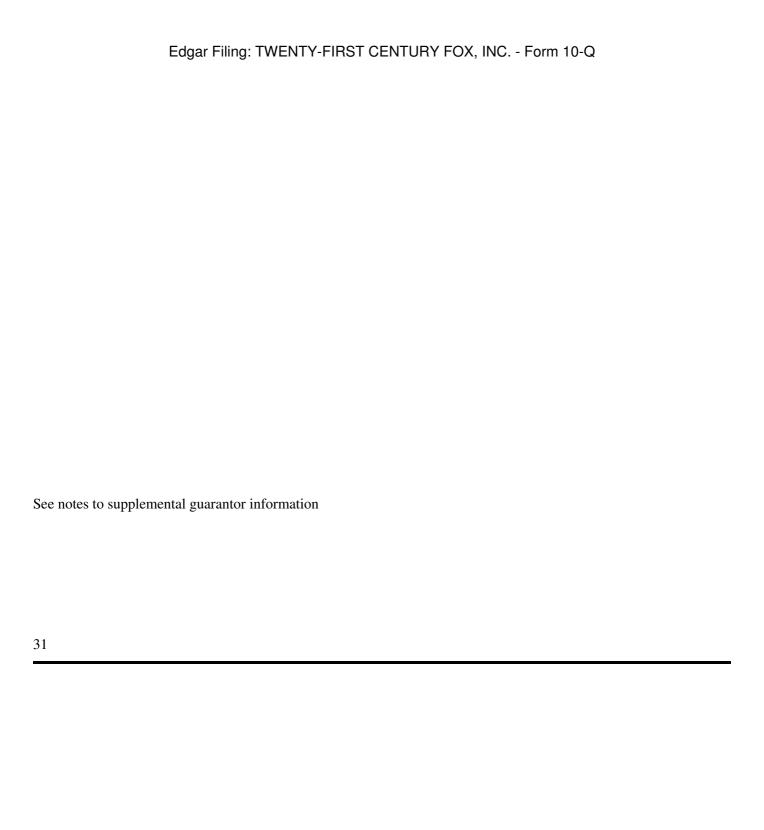
For the three months ended December 31, 2013

(in millions)

Twenty-First

Reclassification Sentury Fox

	21st Centur	ry Twenty	y-First	and	and
	Fox Americ	ca, If æntur	y Fox Non-Gua	aranto e liminatio	ns Subsidiaries
Revenues	\$ -	\$ -	\$ 8,163	\$ -	\$ 8,163
Expenses	(73) -	(6,824	.) -	(6,897)
Equity earnings of affiliates	-	-	168	-	168
Interest expense, net	(393) (140) (8) 267	(274)
Interest income	-	-	274	(267) 7
Earnings (losses) from subsidiary entities	307	1,12	2 -	(1,429) -
Other, net	(3) -	194	-	191
(Loss) income from continuing operations					
before income tax expense	(162) 982	1,967	(1,429) 1,358
Income tax benefit (expense)	44	-	(524) 120	(360)
(Loss) income from continuing operations	(118) 982	1,443	(1,309) 998
Income from discontinued operations, net of tax	х -	225	-	-	225
Net (loss) income	(118) 1,20	7 1,443	(1,309) 1,223
Less: Net income attributable to					
noncontrolling interests	-	-	(16) -	(16)
Net (loss) income attributable to Twenty-First					
Century Fox, Inc. stockholders	\$ (118) \$ 1,20	7 \$ 1,427	\$ (1,309) \$ 1,207
Comprehensive (loss) income attributable to					
Twenty-First Century Fox, Inc. stockholders	\$ (10) \$ 1,22	7 \$ 1,630	\$ (1,620) \$ 1,227

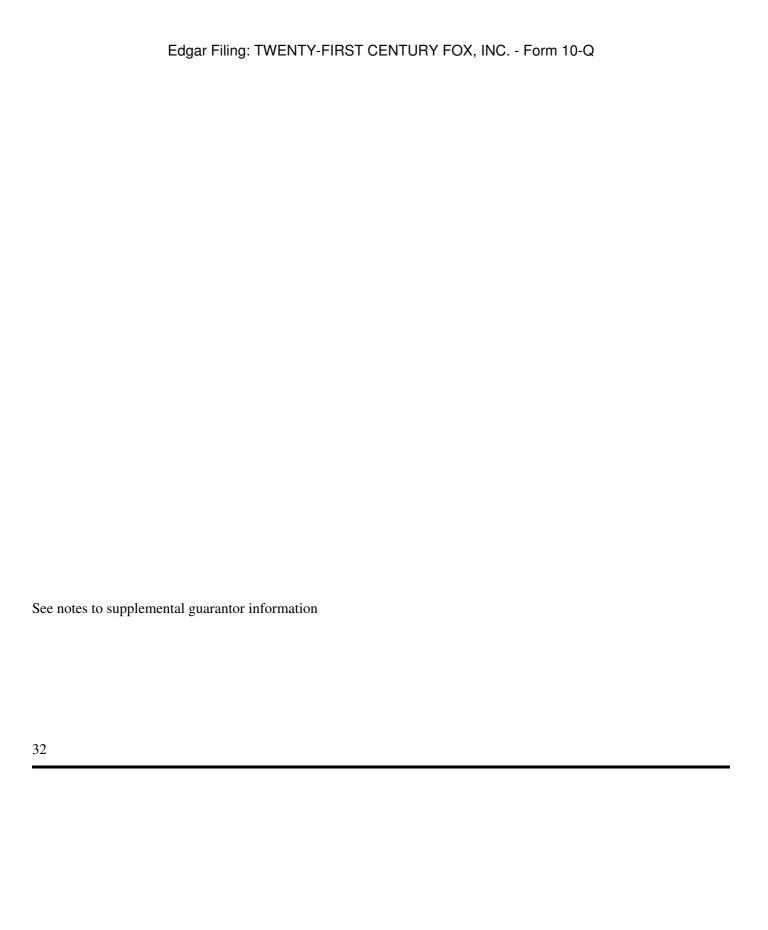


TWENTY-FIRST CENTURY FOX, INC. NOTES TO THE UNAUDITED CONSOLIDATED FINANCIAL STATEMENTS

Supplemental Condensed Consolidating Statement of Operations

For the three months ended December 31, 2012

				D 1 'C' ('	Twenty-First		
	21	TD 4 1	F: 4	Reclassificati	•		
	21st Cent	•		and	and		
		· ·		rantoe liminations	Subsidiaries		
Revenues	\$ -	\$ -	\$ 7,107	\$ -	\$ 7,107		
Expenses	(133) -	(5,564) -	(5,697)		
Equity (losses) earnings of affiliates	(1) -	172	-	171		
Interest expense, net	(383) (118) (1) 238	(264)		
Interest income	1	2	251	(238) 16		
Earnings (losses) from subsidiary entities	391	2,498	-	(2,889) -		
Other, net	5	-	189	-	194		
(Loss) income from continuing operations							
before income tax expense	(120) 2,382	2,154	(2,889) 1,527		
Income tax (expense) benefit	(75) -	(548) 218	(405)		
(Loss) income from continuing operations	(195) 2,382	1,606	(2,671) 1,122		
Income (loss) from discontinued operations, ne	et						
of tax	8	(1) 1,317	-	1,324		
Net (loss) income	(187) 2,381	2,923	(2,671) 2,446		
Less: Net income attributable to							
noncontrolling interests	-	-	(65) -	(65)		
Net (loss) income attributable to Twenty-First							
Century Fox, Inc. stockholders	\$ (187) \$ 2,381	\$ 2,858	\$ (2,671) \$ 2,381		
Comprehensive (loss) income attributable to							
Twenty-First Century Fox, Inc. stockholders	\$ (182) \$ 2,399	\$ 2,698	\$ (2,516) \$ 2,399		

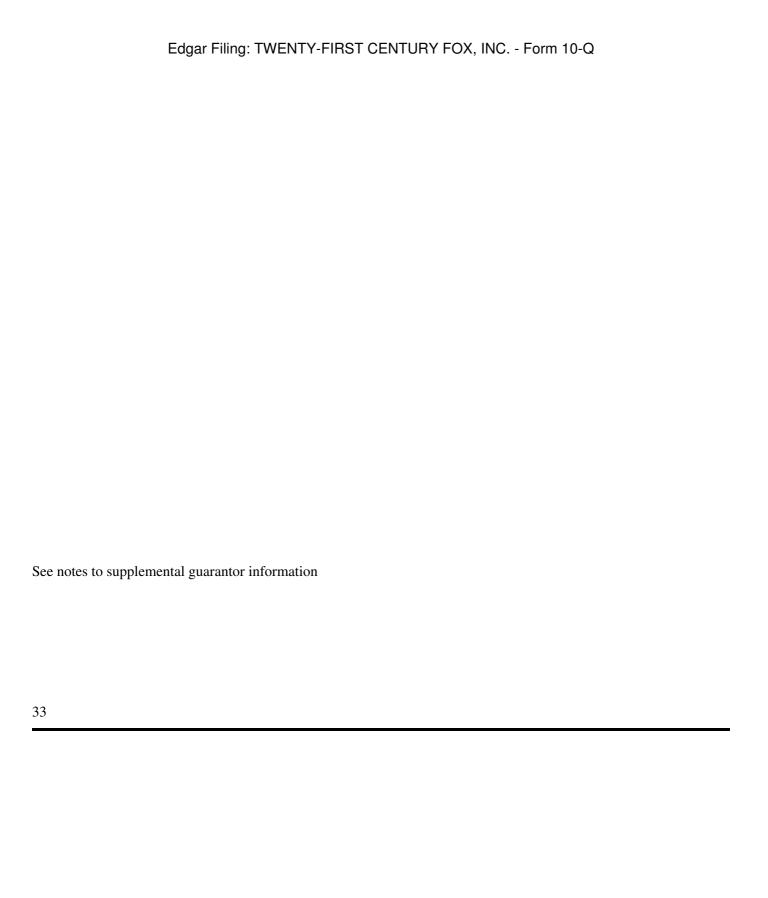


TWENTY-FIRST CENTURY FOX, INC. NOTES TO THE UNAUDITED CONSOLIDATED FINANCIAL STATEMENTS

Supplemental Condensed Consolidating Statement of Operations

For the six months ended December 31, 2013

							D.	Reclassifica		Twenty-Fi		
	21	st Century	т	wenty-I	First			nd		and		
	Fox America, Incentury Fox Non-Gua								Subsidiaries			
Revenues	\$	-		-		5 15,224		-		\$ 15,224		
Expenses	7	(165)	-		(12,510)	-)	
Equity earnings of affiliates		-		-		260		-		260		
Interest expense, net		(778)	(276)	(13)	521		(546)	
Interest income		1		1		534		(521)	15		
Earnings (losses) from subsidiary entities		534		2,025		-		(2,559)	-		
Other, net		275		-		(119)	-		156		
(Loss) income from continuing operations												
before income tax expense		(133)	1,750		3,376		(2,559)	2,434		
Income tax benefit (expense)		36		-		(916)	220		(660)	
(Loss) income from continuing operations		(97)	1,750		2,460		(2,339)	1,774		
Income from discontinued operations, net of												
tax		-		712		-		-		712		
Net (loss) income		(97)	2,462		2,460		(2,339)	2,486		
Less: Net income attributable to												
noncontrolling interests		-		-		(24)	-		(24)	
Net (loss) income attributable to Twenty-First												
Century Fox, Inc. stockholders	\$	(97) \$	2,462	9	5 2,436	\$	(2,339) (\$ 2,462		
Comprehensive income (loss) attributable to												
Twenty-First Century Fox, Inc. stockholders	\$	143	\$	2,773	5	3,017	\$	(3,160) (\$ 2,773		

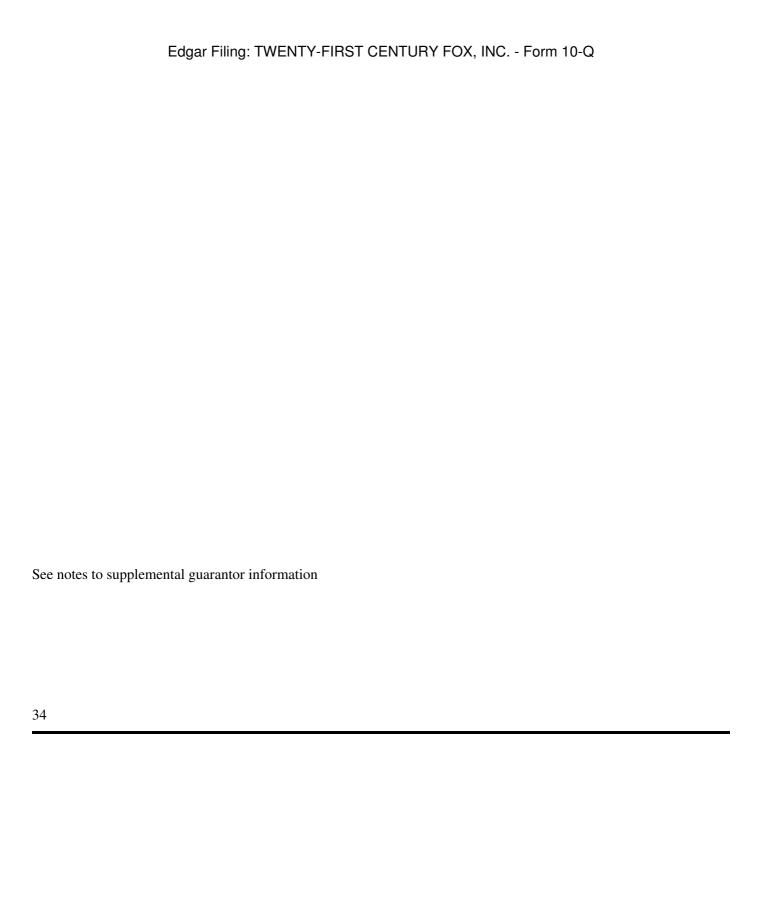


TWENTY-FIRST CENTURY FOX, INC. NOTES TO THE UNAUDITED CONSOLIDATED FINANCIAL STATEMENTS

Supplemental Condensed Consolidating Statement of Operations

For the six months ended December 31, 2012

						Reclassifica		Twenty-F		
	21st Centur	v	Γwenty-I	First		and		and		
		•	•	Fox Non-Guara	ntor	eliminations		Subsidiari	es	
Revenues	\$ -		\$ -	\$ 13,110				\$ 13,110		
Expenses	(256)	-	(10,085)	-		(10,341)	
Equity (losses) earnings of affiliates	(2)	-	302		-		300		
Interest expense, net	(762)	(236) (4)	477		(525)	
Interest income	1		4	503		(477)	31		
Earnings (losses) from subsidiary entities	2,642		4,840	-		(7,482)	-		
Other, net	(7)	4	1,566		-		1,563		
Income (loss) from continuing operations										
before income tax expense	1,616		4,612	5,392		(7,482)	4,138		
Income tax (expense) benefit	(277)	-	(924)	492		(709)	
Income (loss) from continuing operations	1,339		4,612	4,468		(6,990)	3,429		
Income from discontinued operations, net of										
tax	15		2	1,287		-		1,304		
Net income (loss)	1,354		4,614	5,755		(6,990)	4,733		
Less: Net income attributable to										
noncontrolling interests	-		-	(119)	-		(119)	
Net income (loss) attributable to Twenty-Firs	t									
Century Fox, Inc. stockholders	\$ 1,354	9	4,614	\$ 5,636		\$ (6,990)	\$ 4,614		
Comprehensive income (loss) attributable to										
Twenty-First Century Fox, Inc. stockholders	\$ 1,335	5	4,923	\$ 5,555		\$ (6,890)	\$ 4,923		



TWENTY-FIRST CENTURY FOX, INC. NOTES TO THE UNAUDITED CONSOLIDATED FINANCIAL STATEMENTS

Supplemental Condensed Consolidating Balance Sheet

At December 31, 2013

A CODETTO	21st Century Fox America,		rst ox Non-Guaranto	Reclassificat and r eliminations	Twenty ions Centur and Subsid	y Fox
ASSETS:						
Current assets:	¢ (07	¢ 2.602	¢ 2 126	ф	¢ (2.44	_
Cash and cash equivalents	\$ 607	\$ 3,602	\$ 2,136	\$ -	\$ 6,345	
Receivables, net	21	1	6,416	(14) 6,424	
Inventories, net	-	140	3,316	-	3,316)
Other	27	148	461	- (1.4	636	21
Total current assets	655	3,751	12,329	(14) 16,72	21
Non-current assets:	1.5		402		410	
Receivables	15	-	403	-	418	4
Inventories, net	100	-	5,964	-	5,964	
Property, plant and equipment, net	128	-	2,738	-	2,866	
Intangible assets, net	-	-	6,566	-	6,566	
Goodwill	- 270	-	16,554	-	16,55	54
Other	378	-	229	-	607	
Investments:						
Investments in associated companies and	0.4	<i>5.5</i>	2.451		2.500	0
other investments	84	55	3,451	(100.072	3,590	J
Intragroup investments	64,739	44,233	-	(108,972) -	0
Total investments	64,823	44,288	3,451	(108,972) 3,590	
TOTAL ASSETS	\$ 65,999	\$ 48,039	\$ 48,234	\$ (108,986) \$ 53,28	36
LIABILITIES AND EQUITY						
Current liabilities:	.		Φ.	Φ.		
Borrowings	\$ 884	\$ -	\$ -	\$ -	\$ 884	0
Other current liabilities	465	133	8,016	(14) 8,600	
Total current liabilities	1,349	133	8,016	(14) 9,484	4
Non-current liabilities:						
Borrowings	16,279	-	309	-	16,58	
Other non-current liabilities	624	4	5,265	-	5,893	3
Intercompany	31,819	30,253	(62,072)	-	-	
Redeemable noncontrolling interests	-	-	521	-	521	
Total equity	15,928	17,649	96,195	(108,972) 20,80	
TOTAL LIABILITIES AND EQUITY	\$ 65,999	\$ 48,039	\$ 48,234	\$ (108,986) \$ 53,28	36

Edgar Filing: 7	TWENTY-FIRS	T CENTURY FOX.	. INC	Form	10-Q
-----------------	-------------	----------------	-------	------	------

See notes to supplemental guarantor information

TWENTY-FIRST CENTURY FOX, INC. NOTES TO THE UNAUDITED CONSOLIDATED FINANCIAL STATEMENTS

Supplemental Condensed Consolidating Balance Sheet

At June 30, 2013

	21st Century	Twenty-Fi	rst	Reclassificati	Twenty-First ionsCentury Fox and
	•	•		ntoreliminations	Subsidiaries
ASSETS					
Current Assets:					
Cash and cash equivalents	\$ 524	\$ 3,956	\$ 2,179	-	\$ 6,659
Receivables, net	17	-	5,442	-	5,459
Inventories, net	-	-	2,784	-	2,784
Other	28	209	428	-	665
Total current assets	569	4,165	10,833	-	15,567
Non-current assets:					
Receivables	15	-	422	-	437
Inventories, net	-	-	5,371	-	5,371
Property, plant and equipment, net	132	-	2,697	-	2,829
Intangible assets, net	-	-	5,064	-	5,064
Goodwill	-	-	17,255	-	17,255
Other	361	-	356	-	717
Investments:					
Investments in associated companies and					
other investments	86	58	3,560	-	3,704
Intragroup investments	64,062	41,775	-	(105,837) -
Total investments	64,148	41,833	3,560	(105,837) 3,704
TOTAL ASSETS	\$ 65,225	\$ 45,998	\$ 45,558	\$ (105,837) \$ 50,944
LIABILITIES AND EQUITY					
Current liabilities:					
Borrowings	\$ 137	\$ -	\$ -	\$ -	\$ 137
Other current liabilities	551	134	7,613	-	8,298
Total current liabilities	688	134	7,613	-	8,435
Non-current liabilities:					
Borrowings	16,029	-	292	-	16,321
Other non-current liabilities	307	16	5,221	-	5,544
Intercompany	31,495	28,850	(60,345) -	-
Redeemable noncontrolling interests	-	-	519	-	519
Total equity	16,706	16,998	92,258	(105,837) 20,125
TOTAL LIABILITIES AND EQUITY	\$ 65,225	\$ 45,998	\$ 45,558	\$ (105,837) \$ 50,944



See notes to supplemental guarantor information

TWENTY-FIRST CENTURY FOX, INC. NOTES TO THE UNAUDITED CONSOLIDATED FINANCIAL STATEMENTS

Supplemental Condensed Consolidating Statement of Cash Flows

For the six months ended December 31, 2013

							F	Recla	ssific	Twenty-F at ©ers tury I	
	21:	st Century	, 7	Γwenty-F	irst			ınd		and	
		•				lon-Guai			nation	s Subsidiar	ies
Operating activities:				J							
Net cash (used in) provided by operating activities											
from continuing operations	\$	(844) \$	5 1,060	\$	332	\$	5	-	\$ 548	
Investing activities:											
Property, plant and equipment		(2)	-		(327)		-	(329)
Investments		(1)	-		(138)		-	(139)
Proceeds from dispositions		-		-		223			-	223	
Net cash used in investing activities from											
continuing operations		(3)	-		(242)		-	(245)
Financing activities:											
Borrowings		987		-		-			-	987	
Issuance of shares		-		66		-			-	66	
Repurchase of shares		-		(1,735)	-			-	(1,735)
Purchase of subsidiary shares from noncontrolling											
interests		-		-		(75)		-	(75)
Dividends paid		-		(287)	(110)		-	(397)
Distribution to News Corporation		-		(10)	-			-	(10)
Net cash provided by (used in) financing activities											
from continuing operations		987		(1,966)	(185)		-	(1,164)
Net (decrease) increase in cash and cash											
equivalents from discontinued operations		(57)	552		-			-	495	
Net increase (decrease) in cash and cash											
equivalents		83		(354)	(95)		-	(366)
Cash and cash equivalents, beginning of year		524		3,956		2,179			-	6,659	
Exchange movement on opening cash balance		-		-		52			-	52	
Cash and cash equivalents, end of period	\$	607	\$	3,602	\$	2,136	\$	5	-	\$ 6,345	



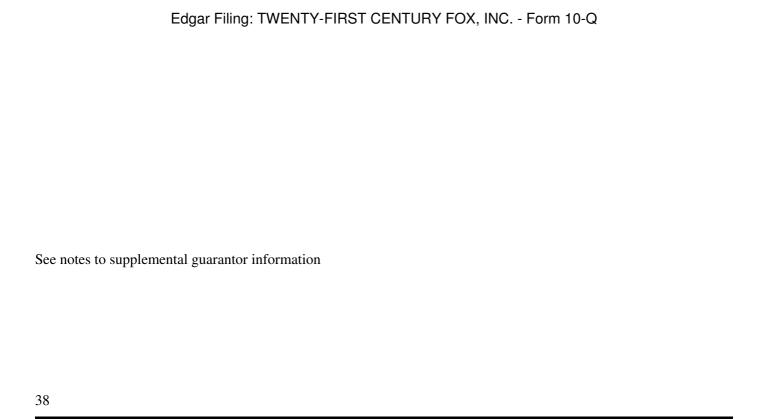
See notes to supplemental guarantor information

TWENTY-FIRST CENTURY FOX, INC. NOTES TO THE UNAUDITED CONSOLIDATED FINANCIAL STATEMENTS

Supplemental Condensed Consolidating Statement of Cash Flows

For the six months ended December 31, 2012

			•	Twenty-F Century F		Von-Guai	and		Twenty-Feat ©ers tury F and ans Subsidiar	Fox
Operating activities:										
Net cash (used in) provided by operating activities		(0.40	,	ф. (272	\ d	2 206	ф		φ.002	
from continuing operations	\$	(942)	\$ (372) \$	2,306	\$	-	\$ 992	
Investing activities:										
Property, plant and equipment		(5)	-		(224)	-	(229)
Investments		(4)	(15)	(1,311)	-	(1,330)
Proceeds from dispositions		-		-		1,833		-	1,833	
Net cash (used in) provided by investing activities										
from continuing operations		(9)	(15)	298		-	274	
Financing activities:										
Borrowings		987		-		-		-	987	
Issuance of shares		-		139		-		-	139	
Repurchase of shares		-		(1,434)	-		-	(1,434)
Dividends paid		-		(201)	(85)	-	(286)
Sale of subsidiary shares to noncontrolling interes	t	-		-	Í	8	ĺ	-	8	
Net cash provided by (used in) financing activities										
from continuing operations		987		(1,496)	(77)	_	(586)
Net decrease in cash and cash equivalents from				,		·	ĺ		Ì	
discontinued operations		(24)	-		(2,521)	-	(2,545)
Net increase (decrease) in cash and cash										
equivalents		12		(1,883)	6		-	(1,865)
Cash and cash equivalents, beginning of year		561		6,005		3,060		-	9,626	
Exchange movement on opening cash balance		_		_		45		-	45	
Cash and cash equivalents, end of period	\$	573		\$ 4,122	\$	3,111	\$	-	\$ 7,806	



TWENTY-FIRST CENTURY FOX, INC.

NOTES TO THE UNAUDITED CONSOLIDATED FINANCIAL STATEMENTS

Notes to Supplemental Guarantor Information

- (1) Investments in the Company's subsidiaries, for purposes of the supplemental consolidating presentation, are accounted for by their parent companies under the equity method of accounting whereby earnings of subsidiaries are reflected in the respective parent company's investment account and earnings.
- (2) The guarantees of 21CFA's senior public indebtedness constitute senior indebtedness of the Company, and rank pari passu with all present and future senior indebtedness of the Company. Because the factual basis underlying the obligations created pursuant to the various facilities and other obligations constituting senior indebtedness of the Company differ, it is not possible to predict how a court in bankruptcy would accord priorities among the obligations of the Company.

ITEM 2. MANAGEMENT'S DISCUSSION AND ANALYSIS OF FINANCIAL CONDITION AND RESULTS OF OPERATIONS

This document contains statements that constitute "forward-looking statements" within the meaning of Section 21E of the Securities Exchange Act of 1934, as amended (the "Exchange Act"), and Section 27A of the Securities Act of 1933, as amended. The words "expect," "estimate," "anticipate," "predict," "believe" and similar expressions and variations thereof a intended to identify forward-looking statements. These statements appear in a number of places in this document and include statements regarding the intent, belief or current expectations of Twenty-First Century Fox, Inc., its directors or its officers with respect to, among other things, trends affecting Twenty-First Century Fox, Inc.'s financial condition or results of operations. The readers of this document are cautioned that any forward-looking statements are not guarantees of future performance and involve risks and uncertainties. More information regarding these risks, uncertainties and other factors is set forth under the heading Part II "Other Information," Item 1A "Risk Factors" in this report. Twenty-First Century Fox, Inc. does not ordinarily make projections of its future operating results and undertakes no obligation (and expressly disclaims any obligation) to publicly update or revise any forward-looking statements, whether as a result of new information, future events or otherwise, except as required by law. Readers should carefully review this document and the other documents filed by Twenty-First Century Fox, Inc. with the Securities and Exchange Commission (the "SEC"). This section should be read together with the unaudited consolidated financial statements of Twenty-First Century Fox, Inc. and related notes set forth elsewhere herein and Twenty-First Century Fox, Inc.'s Annual Report on Form 10-K for the fiscal year ended June 30, 2013 as filed with the SEC on August 19, 2013 (the "2013 Form 10-K").

INTRODUCTION

On June 28, 2013 Twenty-First Century Fox, Inc. and its subsidiaries (formerly known as News Corporation) (together, "Twenty-First Century Fox" or the "Company") completed the separation of its business into two independent publicly traded companies (the "Separation") by distributing to its stockholders all of the outstanding shares of the new News Corporation ("News Corp"). The Company retained its interests in a global portfolio of media and entertainment assets spanning six continents. News Corp holds the Company's former businesses including newspapers, information services and integrated marketing services, digital real estate services, book publishing, digital education and sports programming and pay-TV distribution in Australia. The Company completed the Separation by distributing to its stockholders one share of News Corp Class A common stock for every four shares of the Company's Class A common stock held on June 21, 2013, and one share of News Corp Class B common stock for every four shares of the Company's Class B common stock held on June 21, 2013. The Company's stockholders received cash in lieu of fractional shares. Following the Separation, the Company does not beneficially own any shares of News Corp Class A common stock or News Corp Class B common stock.

Effective June 28, 2013, the Separation qualified for discontinued operations treatment in accordance with ASC 205-20, "Discontinued Operations" ("ASC 205-20"), and accordingly the Company deconsolidated News Corp's balance sheet as of June 30, 2013, and presented its results for the three and six months ended December 31, 2012 as discontinued operations on the unaudited statements of operations and as discontinued operations on the unaudited statements of cash flows. The footnotes to the financial statements have also been revised accordingly for the three and six months ended December 31, 2012. Management's discussion and analysis of financial condition and results of operations describes the Company giving effect to the Separation, except where stated otherwise.

Management's discussion and analysis of financial condition and results of operations is intended to help provide an understanding of the Company's financial condition, changes in financial condition and results of operations. This discussion is organized as follows:

Overview of the Company's Business - This section provides a general description of the Company's businesses, as well as developments that have occurred to date during fiscal 2014 that the Company believes are important in

understanding its results of operations and financial condition or to disclose known trends.

Results of Operations - This section provides an analysis of the Company's results of operations for the three and six months ended December 31, 2013 and 2012. This analysis is presented on both a consolidated and a segment basis. In addition, a brief description is provided of significant transactions and events that impact the comparability of the results being analyzed.

Liquidity and Capital Resources - This section provides an analysis of the Company's cash flows for the six months ended December 31, 2013 and 2012. Included in the discussion of outstanding debt is a discussion of the amount of financial capacity available to fund the Company's future commitments and obligations, as well as a discussion of other financing arrangements.

OVERVIEW OF THE COMPANY'S BUSINESS

The Company has realigned its reporting segments following the Separation and the Other segment has been renamed; Other, Corporate and Eliminations. This segment includes costs not directly associated with an operating segment, such as corporate overhead and eliminations.

The Company is a diversified global media and entertainment company, which manages and reports its businesses in the following five segments:

Cable Network Programming, which principally consists of the production and licensing of programming distributed through cable television systems, direct broadcast satellite operators and telecommunication companies primarily in the U.S., Latin America, Europe and Asia.

Television, which principally consists of the broadcasting of network programming in the U.S. and the operation of 28 full power broadcast television stations, including 10 duopolies, in the U.S. (of these stations, 18 are affiliated with the FOX Broadcasting Company ("FOX") and 10 are affiliated with Master Distribution Service, Inc. ("MyNetworkTV")).

Filmed Entertainment, which principally consists of the production and acquisition of live-action and animated motion pictures for distribution and licensing in all formats in all entertainment media worldwide, and the production and licensing of television programming worldwide.

Direct Broadcast Satellite Television, which consists of the distribution of programming services via satellite, cable and broadband directly to subscribers in Italy, Germany and Austria.

Other, Corporate and Eliminations, which principally consists of corporate overhead and eliminations and other businesses.

Television and Cable Network Programming

The Company's television operations primarily consist of FOX, MyNetworkTV and the 28 television stations owned by the Company.

The television operations derive revenues primarily from the sale of advertising and to a lesser extent retransmission consent revenue. Adverse changes in general market conditions for advertising may affect revenues. The U.S. television broadcast environment is highly competitive and the primary methods of competition are the development and acquisition of popular programming. Program success is measured by ratings, which are an indication of market acceptance, with the top rated programs commanding the highest advertising prices. FOX is a broadcast network that airs original programming and MyNetworkTV is a programming distribution service that airs original and off-network programming. FOX and MyNetworkTV compete with broadcast networks, such as ABC, CBS, NBC and The CW Television Network, independent television stations, cable and Direct Broadcast Satellite Television program services, as well as other media, including over-the-top services, DVDs, Blu-rays, video games and print for audiences, programming and advertising revenues. In addition, FOX and MyNetworkTV compete with the other broadcast networks and other programming distribution services to secure affiliations with independently owned television stations in markets across the U.S. ABC, NBC and CBS each broadcasts a greater number of hours of programming than FOX and, accordingly, may be able to designate or change time periods in which programming is to be broadcast with greater flexibility than FOX. In addition, future technological developments may affect competition within the television marketplace.

U.S. law governing retransmission consent revenue provides a mechanism for the television stations owned by the Company to seek and obtain payment from multi-channel video programming distributors who carry the Company's broadcast signals. Retransmission consent revenue consists of per subscriber-based compensatory fees paid to the Company by cable and satellite distribution systems that distribute the Company's television stations affiliated with FOX and MyNetworkTV. The Company also receives compensation from independently-owned television stations

that are affiliated with FOX and MyNetworkTV.

The television stations owned and operated by the Company compete for programming, audiences and advertising revenues with other television stations and cable systems in their respective coverage areas and, in some cases, with respect to programming, with other station groups, and in the case of advertising revenues, with other local and national media. The competitive position of the television stations owned by the Company is largely influenced by the quality and strength of FOX and MyNetworkTV programming, and, in particular, their respective prime-time viewership.

The Company's U.S. cable network programming operations primarily consist of the Fox News Channel ("FOX News"), Fox Sports 1, FX Networks, LLC ("FX"), FXX, Regional Sports Networks ("RSNs"), the National Geographic Channels and the Big Ten Network. The Company's international cable networks consist of the Fox International Channels ("FIC") and STAR. FIC produces and distributes entertainment, lifestyle, factual, sports, and movie channels through distribution channels in Europe, Africa, Asia and Latin America using several brands, including Fox, Fox Crime, Fox Life, FX, Fox Sports and National Geographic Channel. STAR's

owned and affiliated channels are distributed in the following countries and regions: India; Greater China; Indonesia; the rest of South East Asia; Pakistan; the Middle East and Africa; the United Kingdom and Europe; and North America.

Generally, the Company's cable networks, which target various demographics, derive a majority of their revenues from monthly affiliate fees received from cable television systems and direct broadcast satellite operators based on the number of their subscribers. Affiliate fee revenues are net of the amortization of cable distribution investments (capitalized fees paid to U.S. multi-channel video programming distributors to typically facilitate the carriage of a domestic cable network). The Company defers the cable distribution investments and amortizes the amounts on a straight-line basis over the contract period. Cable television and direct broadcast satellite are currently the predominant means of distribution of the Company's program services in the U.S. Internationally, distribution technology varies region by region.

The Company's cable networks compete for carriage on cable television systems, direct broadcast satellite systems and other distribution systems with other program services. A primary focus of competition is for distribution of the Company's cable network channels that are not already distributed by particular cable television or direct broadcast satellite systems. For such program services, distributors make decisions on the use of bandwidth based on various considerations, including amounts paid by programmers for launches, subscription fees payable by distributors and appeal to the distributors' subscribers.

The most significant operating expenses of the Television segment and the Cable Network Programming segment are the acquisition and production expenses related to programming and the expenses related to operating the technical facilities of the broadcaster or cable network. Other expenses include promotional expenses related to improving the market visibility and awareness of the broadcaster or cable network and its programming. Additional expenses include sales commissions paid to the in-house advertising sales force, as well as salaries, employee benefits, rent and other routine overhead expenses.

National sports programming is obtained through license agreements with professional or collegiate sports leagues or organizations. The Company's current licenses with the National Football League ("NFL"), Major League Baseball ("MLB"), college football conferences, National Association of Stock Car Auto Racing ("NASCAR"), International Federation of Football Association ("FIFA"), United States Golf Association ("USGA"), and Ultimate Fighting Championship ("UFC") are secured by long-term agreements.

While the Company seeks to ensure compliance with federal indecency laws and related Federal Communications Commission ("FCC") regulations, the definition of "indecency" is subject to interpretation and there can be no assurance that the Company will not broadcast programming that is ultimately determined by the FCC to violate the prohibition against indecency. Such programming could subject the Company to regulatory review or investigation, fines, adverse publicity or other sanctions, including the loss of station licenses.

Filmed Entertainment

The Filmed Entertainment segment derives revenue from the production and distribution of live-action and animated motion pictures and television series. In general, motion pictures produced or acquired for distribution by the Company are exhibited in U.S. and foreign theaters, followed by home entertainment, including sale and rental of DVDs and Blu-rays, video-on-demand and pay-per-view television, on-line and mobile distribution, premium subscription television, network television and basic cable and syndicated television exploitation. Television series initially produced for the networks and first-run syndication are generally licensed to domestic and international markets concurrently and subsequently released in seasonal DVD and Blu-ray box sets and made available via digital distribution platforms. More successful series are later syndicated in domestic markets. The length of the revenue

cycle for television series will vary depending on the number of seasons a series remains in active production and, therefore, may cause fluctuations in operating results. License fees received for television exhibition (including international and U.S. premium television and basic cable television) are recorded as revenue in the period that licensed films or programs are available for such exhibition, which may cause substantial fluctuations in operating results.

The revenues and operating results of the Filmed Entertainment segment are significantly affected by the timing of the Company's theatrical and home entertainment releases, the number of its original and returning television series that are aired by television networks and cable channels and the number of its television series in off-network syndication. Theatrical and home entertainment release dates are determined by several factors, including timing of vacation and holiday periods and competition in the marketplace. The distribution windows for the release of motion pictures theatrically and in various home entertainment products and services (including subscription rentals, rental kiosks and Internet streaming services), have been compressing and may continue to change in the future. A further reduction in timing between theatrical and home entertainment releases could adversely affect the revenues and operating results of this segment.

The Company enters into arrangements with third parties to co-produce many of its theatrical productions. These arrangements, which are referred to as co-financing arrangements, take various forms. The parties to these arrangements include studio and non-studio

entities, both domestic and foreign. In several of these agreements, other parties control certain distribution rights. The Filmed Entertainment segment records the amounts received for the sale of an economic interest as a reduction of the cost of the film, as the investor assumes full risk for that portion of the film asset acquired in these transactions. The substance of these arrangements is that the third-party investors own an interest in the film and, therefore, receive a participation based on the respective third-party investor's interest in the profits or losses incurred on the film. Consistent with the requirements of Financial Accounting Standards Board ("FASB") Accounting Standards Codification ("ASC") 926 "Entertainment—Films" ("ASC 926"), the estimate of a third-party investor's interest in profits or losses on the film is based on total estimated ultimate revenues.

Operating costs incurred by the Filmed Entertainment segment include: exploitation costs, primarily theatrical prints and advertising and home entertainment marketing and manufacturing costs; amortization of capitalized production, overhead and interest costs; and participations and talent residuals. Selling, general and administrative expenses include salaries, employee benefits, rent and other routine overhead.

The Company competes with other film studios, such as Disney, CBS Television Studios, Sony, Universal, Warner Bros. and other independent film producers in the production and distribution of motion pictures, DVDs and Blu-rays. As a producer and distributor of television programming, the Company competes with studios, television production groups and independent producers and syndicators, such as Disney, Sony, NBC Universal, Warner Bros. and CBS Television Studios, to sell programming both domestically and internationally. The Company also competes to obtain creative talent and story properties, which are essential to the success of the Company's filmed entertainment businesses.

Direct Broadcast Satellite Television

The Direct Broadcast Satellite Television ("DBS") segment's operations consist of SKY Italia and the Company's majority-owned subsidiary Sky Deutschland AG ("Sky Deutschland"), which provide basic and premium services via satellite, cable and broadband directly to subscribers in Italy (in the case of SKY Italia) and Germany and Austria (in the case of Sky Deutschland). The DBS segment derives revenues principally from subscriber fees. The Company believes that the quality and variety of programming, audio and interactive programming including personal video recorders, quality of picture including high definition channels, access to service, customer service and price are the key elements for gaining and maintaining market share. The DBS segment's competition includes companies that offer video, audio, interactive programming, telephony, data and other information and entertainment services, including broadcasters of free-to-air television channels, broadband Internet providers, digital terrestrial transmission services, wireless companies and companies that are developing new media technologies.

The DBS segment's most significant operating expenses are those related to the acquisition of entertainment, movie and sports programming and subscribers and the expenses related to operating the technical facilities. Operating expenses related to sports programming are generally recognized over the course of the related sport season, which may cause fluctuations in the operating results of this segment.

The continued challenging economic environment in Europe has contributed to a reduction in consumer spending and has posed challenges for subscriber retention and growth. If this trend continues, it could have a material effect on the operating results of the DBS segment.

Other, Corporate and Eliminations

The Other, Corporate and Eliminations segment consists primarily of corporate overhead and eliminations and other businesses.

Other Business Developments

In September 2013, the Company acquired the 22% interest it did not already own in Latin America Pay Television ("LAPTV"), an entity that distributes premium and basic television channels in Latin America, for approximately \$75 million in cash. As a result of this transaction, the Company now owns 100% of LAPTV.

In November 2013, the Company sold its remaining 12% interest in Phoenix Satellite Television Holdings Ltd. ("Phoenix") for approximately \$210 million. The Company recorded a gain of \$199 million on this transaction which was included in Other, net in the unaudited consolidated statements of operations for the three and six months ended December 31, 2013.

In December 2013, Sky Deutschland, a majority-owned consolidated subsidiary of the Company, agreed to acquire from Constantin Medien AG, a 100% interest in the production company PLAZAMEDIA TV and Film Produktion GmbH ("Plazamedia") as well as a 25.1% equity stake in Sport1 GmbH and Constantin Sport Marketing GmbH for €57.5 million (approximately \$80 million), net of cash acquired. Plazamedia is an established full-service provider for television and new media as well as one of the leading producers of sports television in the German-speaking markets. The transaction, which is expected to close before June 30, 2014, is subject to certain conditions including regulatory approvals.

In January 2014, the Company agreed to sell its 47% interest in CMC-News Asia Holdings Limited, which has a carrying value of approximately \$80 million. The Company expects to record a gain on this transaction.

In January 2014, the Company entered into an agreement to acquire an additional 31% interest in the Yankees Entertainment and Sports Network ("YES Network") for approximately \$680 million and to fund approximately \$160 million of additional upfront costs on behalf of YES Network. The acquisition is expected to close by the end of March 2014, subject to regulatory and other requisite approvals. As a result of the acquisition, the Company will consolidate the balance sheet and the operating results of the YES Network from the closing date, including \$1.7 billion in debt, as it will have an 80% controlling interest.

RESULTS OF OPERATIONS

Results of Operations—For the three and six months ended December 31, 2013 versus the three and six months ended December 31, 2012

The following table sets forth the Company's operating results for the three and six months ended December 31, 2013 as compared to the three and six months ended December 31, 2012.

	For the th	ree month	For the six months ended				
	Decembe	r 31,	December 31,				
	2013	2012	% Change	2013	2012	% Ch	ange
	(in millions, except %)						
Revenues:							
Affiliate Fees	\$2,119	\$1,779	19 %	\$4,221	\$3,527	20	%
Subscription	1,366	818	67 %	2,671	1,598	67	%
Advertising	2,385	2,314	3 %	4,050	3,897	4	%
Content	2,156	2,104	2 %	4,068	3,880	5	%
Other	137	92	49 %	214	208	3	%
Total Revenues	8,163	7,107	15 %	15,224	13,110	16	%
Operating expenses	(5,551)	(4,518)	23 %	(9,998)	(8,033)	24	%
Selling, general and administrative	(1,086)	(998)	9 %	(2,104)	(1,918)	10	%
Depreciation and amortization	(260)	(181)	44 %	(573)	(355)	61	%
Impairment charges	-	-	- %	-	(35)	**	
Equity earnings of affiliates	168	171	(2)%	260	300	(13) %
Interest expense, net	(274)	(264)	4 %	(546)	(525)	4	%
Interest income	7	16	(56)%	15	31	(52) %

Edgar Filing: TWENTY-FIRST CENTURY FOX, INC. - Form 10-Q

Other, net	191	194	(2)%	156	1,563	(90)%
Income from continuing operations before income tax						
expense	1,358	1,527	(11)%	2,434	4,138	(41)%
Income tax expense	(360)	(405)	(11)%	(660)	(709)	(7)%
Income from continuing operations	998	1,122	(11)%	1,774	3,429	(48)%
Income from discontinued operations, net of tax	225	1,324	(83)%	712	1,304	(45)%
Net income	1,223	2,446	(50)%	2,486	4,733	(47)%
Less: Net income attributable to noncontrolling						
interests	(16)	(65)	(75)%	(24)	(119)	(80)%
Net income attributable to Twenty-First Century Fox,						
Inc. stockholders	\$1,207	\$2,381	(49)%	\$2,462	\$4,614	(47)%

**not meaningful

Overview – The Company's revenues increased 15% and 16% for the three and six months ended December 31, 2013, respectively, as compared to the corresponding periods of fiscal 2013, primarily due to increases in subscription and affiliate fees. The increases in subscription revenues were primarily due to the effect of the consolidation of Sky Deutschland of approximately \$520 million and \$1

billion for the three and six months ended December 31, 2013, respectively. The increases in affiliate fees were principally attributable to higher average rates per subscriber across most cable channels, higher retransmission consent revenues, the effect of higher distributor allowances in the prior year as a result of the 2012-2013 National Hockey League ("NHL") lockout, and the acquisition of Eredivisie Media & Marketing CV ("EMM") and SportsTime Ohio and the consolidation of Fox Sports Asia (formerly ESPN Star Sports) (collectively the "Acquisitions"). The strengthening of the U.S. dollar against local currencies (non-Euro) resulted in a revenue decrease of approximately \$60 million and \$140 million partially offset by the effect of the weakening of the U.S. dollar against the Euro of approximately \$45 million and \$95 million for the three and six months ended December 31, 2013, respectively, as compared to the corresponding periods of fiscal 2013.

Operating expenses increased 23% and 24% for the three and six months ended December 31, 2013, respectively, as compared to the corresponding periods of fiscal 2013, primarily due to increased operating expenses at the DBS, Cable Network Programming and Filmed Entertainment segments of approximately \$595 million, \$265 million and \$235 million, respectively, for the three months ended December 31, 2013 and approximately \$1,025 million, \$535 million and \$500 million, respectively, for the six months ended December 31, 2013. The increase at the DBS segment was primarily the result of the consolidation of Sky Deutschland. The Acquisitions and investments in the new channels, FXX, Fox Sports 1 and STAR Sports, drove the increases in operating expenses for the Cable Network Programming segment as well as higher programming costs related to additional NHL games in the current period. The increases at the Filmed Entertainment segment were primarily driven by higher production amortization and participation and releasing costs.

Selling, general and administrative expenses increased 9% and 10% for the three and six months ended December 31, 2013, respectively, as compared to the corresponding periods of fiscal 2013. The selling, general and administrative expenses at the Cable Network Programming and DBS segments increased approximately \$75 million and \$35 million, respectively, for the three months ended December 31, 2013 and approximately \$130 million and \$75 million, respectively, for the six months ended December 31, 2013. Partially offsetting these increases were decreases at the Other, Corporate and Eliminations segment of approximately \$40 million and \$75 million for the three and six months ended December 31, 2013, respectively. The increases at the Cable Network Programming segment were primarily due to the Acquisitions, higher personnel costs, and foreign exchange losses and the increases at the DBS segment were principally a result of the consolidation of Sky Deutschland. The decreases at the Other, Corporate and Eliminations segment were primarily due to lower compensation expenses and legal fees.

Depreciation and amortization increased 44% and 61% for the three and six months ended December 31, 2013, respectively, as compared to the corresponding periods of fiscal 2013, primarily due to the consolidation of Sky Deutschland, including the amortization of acquired identifiable intangible assets.

Equity earnings of affiliates – Equity earnings of affiliates decreased \$3 million and \$40 million for the three and six months ended December 31, 2013, respectively, as compared to the corresponding periods of fiscal 2013, primarily due to lower results at the DBS equity affiliates, partially offset by the improved results at the other equity affiliates. The decreases in DBS equity affiliates' results were driven by lower results and gains at British Sky Broadcasting Group plc ("BSkyB"). The Company's participation in BSkyB's share repurchase program resulted in lower gains which declined by approximately \$80 million and \$150 million for the three and six months ended December 31, 2013, respectively. The decreases were partially offset by the absence of equity losses due to the consolidation of Sky Deutschland in January 2013 and improved contributions from Hulu LLC ("Hulu"), due to the absence of charges associated with the redemption of Providence Equity Partners' equity interest in October 2012.

Edgar Filing: TWENTY-FIRST CENTURY FOX, INC. - Form 10-Q

	December 31,			Decem	ber 31,		
	2013	2012	% Change	2013	2012	% Ch	ange
(in millions, except %)							
DBS equity affiliates	\$181	\$239	(24)%	\$271	\$433	(37) %
Cable channel equity affiliates	(2)	(29)	93 %	3	(40)	**	
Other equity affiliates	(11)	(39)	72 %	(14)	(93)	85	%
Equity earnings of affiliates	\$168	\$171	(2)%	\$ 260	\$300	(13) %

^{**}not meaningful

Interest expense, net – Interest expense, net increased \$10 million and \$21 million for the three and six months ended December 31, 2013, respectively, as compared to the corresponding periods of fiscal 2013, primarily due to the issuance of \$300 million of 4.00% Senior Notes due 2023 and \$700 million of 5.40% Senior Notes due 2043 in September 2013 as well as increased net interest expense related to the consolidation of Sky Deutschland debt.

Other, net –

For the three months ended

	December 31, December 31,					
	2013 2012 2013 201 (in millions)			2012		
Gain on sale of investments in NDS ^(a)	\$-		\$ -	\$ 1,446		
Gain on sale of investment in Phoenix (a)	199	-	199	-		
Gain on Fox Sports Asia transaction(b)	-	174	-	174		
Change in fair value of Sky Deutschland convertible securities(b)	-	51	-	58		
Shareholder litigation settlement ^(c)	-	-	111	-		
Restructuring ^(d)	(2)	(2)	(84) (5)	
Investment impairment losses ^(e)	(13)	-	(67) -		
Loss on sale of Baltimore station ^(b)	-	(25)	-	(92)	
Other	7	(4)	(3) (18)	
Other, net	\$191	\$194	\$ 156	\$ 1,563		

- (a) See Note 7 Investments to the accompanying unaudited consolidated financial statements.
- (b) See Note 3 Acquisitions, Disposals and Other Transactions to the accompanying unaudited consolidated financial statements.
- (c) See Note 14 Commitments and Contingencies to the accompanying unaudited consolidated financial statements.
- (d) The Company recorded \$84 million of restructuring charges in the six months ended December 31, 2013 for contract termination costs primarily related to cost structure efficiency enhancement initiatives at the DBS segment.
- (e) The write-downs of investments were taken as a result of either the deteriorating financial position of the investee or due to a permanent impairment resulting from sustained losses and limited prospects for recovery. Income tax expense The Company's effective income tax rate for both the three and six months ended December 31, 2013 was 27%. For the three months ended December 31, 2013, the rate was lower than the statutory rate of 35% primarily due to a 4% rate reduction from the Company's foreign operations due to tax credits and deductions arising from a corporate restructuring and a 4% rate reduction primarily as a result of the Phoenix sale due to movements in related valuation allowances. These factors also reduced the rate to 27% for the six months ended December 31, 2013.

The Company's effective income tax rate for the three and six months ended December 31, 2012 was 27% and 17%, respectively. For the three months ended December 31, 2012, the rate was lower than the statutory rate of 35%, primarily due to a 4% rate reduction from the Company's foreign operations due to tax credits and deductions arising from a corporate restructuring and a 4% rate reduction as a result of non-taxable gains related to the consolidation of Fox Sports Asia. Also contributing to the difference for the six months ended December 31, 2012, was a 5% rate reduction as a result of the sale of the remaining investment in NDS Group Limited ("NDS") and a 5% rate reduction for the utilization of foreign tax credit carryforwards in connection with the NDS transaction.

Income from discontinued operations, net of tax — For the three and six months ended December 31, 2013, the Company recorded income from discontinued operations of \$225 million and \$712 million, respectively, as compared to income of \$1.3 billion in the corresponding periods of fiscal 2013. The changes were primarily due to the recognition of a net tax refund from News Corp in accordance with the tax sharing and indemnification agreement and

the absence of income from the discontinued operation as a result of the Separation in the prior year.

Net income – Net income decreased for the three and six months ended December 31, 2013 as compared to the corresponding periods of fiscal 2013, primarily due to the absence of the gain on the sale of NDS in July 2012 and income from discontinued operations, as noted above, partially offset by increased OIBDA growth.

Net income attributable to noncontrolling interests – Net income attributable to noncontrolling interests decreased for the three and six months ended December 31, 2013 as compared to the corresponding periods of fiscal 2013, primarily due to the inclusion of the noncontrolling interests' share of Sky Deutschland's net losses on its consolidation.

Segment Analysis

Segment OIBDA is defined as revenues less operating expenses and selling, general and administrative expenses. Segment OIBDA does not include: depreciation and amortization, amortization of cable distribution investments, impairment charges, equity earnings of affiliates, interest expense, interest income, other, net, income tax expense and net income attributable to noncontrolling interests. Management believes that Segment OIBDA is an appropriate measure for evaluating the operating performance of the Company's business segments because it is the primary measure used by the Company's chief operating decision maker to evaluate the performance and allocate resources within the Company's businesses.

Management believes that information about Total Segment OIBDA assists all users of the Company's consolidated financial statements by allowing them to evaluate changes in the operating results of the Company's portfolio of businesses separate from non-operational factors that affect net income, thus providing insight into both operations and the other factors that affect reported results. Total Segment OIBDA provides management, investors and equity analysts a measure to analyze the operating performance of the Company's business and its enterprise value against historical data and competitors' data, although historical results, including Segment OIBDA and Total Segment OIBDA, may not be indicative of future results (as operating performance is highly contingent on many factors, including customer tastes and preferences).

Total Segment OIBDA is a non-GAAP measure and should be considered in addition to, not as a substitute for, net income (loss), cash flow and other measures of financial performance reported in accordance with GAAP. In addition, this measure does not reflect cash available to fund requirements and excludes items, such as depreciation and amortization and impairment charges, which are significant components in assessing the Company's financial performance.

The following tables reconcile Total Segment OIBDA to Income from continuing operations before income tax expense for the three and six months ended December 31, 2013 as compared to the three and six months ended December 31, 2012.

For the three months ended December 31, 2013