ARES CAPITAL CORP Form 497 October 15, 2010

Filed pursuant to Rule 497 Registration No. 333-165585

PROSPECTUS SUPPLEMENT (To Prospectus dated October 8, 2010)

\$200,000,000

7.75% Senior Notes due 2040

We are offering \$200,000,000 in aggregate principal amount of 7.75% senior notes due 2040, which we refer to as the Notes. The Notes will mature on October 15, 2040. We will pay interest on the Notes on January 15, April 15, July 15, and October 15 of each year, beginning January 15, 2011. We may redeem the Notes in whole or in part at any time or from time to time on or after October 15, 2015, at the redemption price discussed under the caption "Specific Terms of the Notes and the Offering Optional redemption" in this prospectus supplement. The Notes will be issued in minimum denominations of \$25 and integral multiples of \$25 in excess thereof.

The Notes will be our direct senior unsecured obligations and rank *pari passu* with all outstanding and future unsecured unsubordinated indebtedness issued by Ares Capital Corporation.

We intend to list the Notes on The New York Stock Exchange and we expect trading in the Notes on The New York Stock Exchange to begin within 30 days of the original issue date. The Notes are expected to trade "flat." This means that purchasers will not pay, and sellers will not receive, any accrued and unpaid interest on the Notes that is not included in the trading price. Currently, there is no public market for the Notes.

Ares Capital Corporation is a specialty finance company that is a closed-end, non-diversified management investment company incorporated in Maryland. We have elected to be regulated as a business development company under the Investment Company Act of 1940. Our investment objective is to generate both current income and capital appreciation through debt and equity investments. We invest primarily in first and second lien senior loans and mezzanine debt, which in some cases includes an equity component. To a lesser extent, we also make equity investments.

We are externally managed by Ares Capital Management LLC, an affiliate of Ares Management LLC, a global alternative asset manager and SEC registered investment adviser that as of June 30, 2010 managed investment funds with approximately \$37 billion of committed capital. Ares Operations LLC, an affiliate of Ares Management LLC, provides the administrative services necessary for us to operate.

Investing in the Notes involves risks that are described in the "Risk Factors" sections beginning on page S-11 of this prospectus supplement and page 25 of the accompanying prospectus.

This prospectus supplement and the accompanying prospectus concisely provide important information you should know before investing in the Notes. Please read this prospectus supplement and the accompanying prospectus before you invest and keep it for future reference. Our Internet address is www.arescapitalcorp.com. We make available free of charge on our website our Annual Reports on Form 10-K, Quarterly Reports on Form 10-Q, Current Reports on Form 8-K and amendments to those reports as soon as reasonably practicable after we electronically file such material with, or furnish it to, the Securities and Exchange Commission or the "SEC." The SEC also maintains a website at www.sec.gov that contains such information. The information on the websites referred to herein is not incorporated by reference into this prospectus supplement and the accompanying prospectus.

	Per Note	Total
Public offering price	100.00%	\$ 200,000,000
Underwriting discount (sales load)	3.15%	\$ 6,300,000
Proceeds, before expenses, to Ares Capital Corporation(1)	96.85%	\$ 193,700,000

(1)

Before deducting expenses payable by us related to this offering, estimated at \$540,000.

The public offering price set forth above does not include accrued interest, if any. Interest on the Notes will accrue from October 21, 2010 and must be paid by the purchaser if the Notes are delivered after October 21, 2010.

The underwriters may also purchase up to an additional \$30,000,000 total aggregate principal amount of Notes offered hereby, to cover overallotments, if any, within 30 days of the date of this prospectus supplement. If the underwriters exercise this option in full, the total public offering price will be \$230,000,000, the total underwriting discount (sales load) paid by us will be \$7,245,000, and total proceeds, before expenses, will be \$222,755,000.

THE NOTES ARE NOT DEPOSITS OR OTHER OBLIGATIONS OF A BANK AND ARE NOT INSURED BY THE FEDERAL DEPOSIT INSURANCE CORPORATION OR ANY OTHER GOVERNMENT AGENCY.

Neither the Securities and Exchange Commission nor any state securities commission has approved or disapproved of these securities or determined if this prospectus supplement or the accompanying prospectus is truthful or complete. Any representation to the contrary is a criminal offense.

Delivery of the Notes in book-entry form only through The Depository Trust Company will be made on or about October 21, 2010.

BofA Merrill Lynch

Morgan Stanley

UBS Investment Bank

Wells Fargo Securities

The date of this prospectus supplement is October 14, 2010.

You should rely only on the information contained in this prospectus supplement and the accompanying prospectus. We have not, and the underwriters have not, authorized any other person to provide you with different information. If anyone provides you with different or inconsistent information, you should not rely on it. We are not, and the underwriters are not, making an offer to sell these securities in any jurisdiction where the offer or sale is not permitted. You should assume that the information appearing in this prospectus supplement and the accompanying prospectus is accurate only as of the date on the front cover of this prospectus supplement or such prospectus, as applicable. Our business, financial condition, results of operations and prospects may have changed since that date.

Prospectus Supplement TABLE OF CONTENTS

		Page
Specific Terms of the Notes and the Offering		<u>S-1</u>
Forward-Looking Statements		<u>S-5</u>
The Company		<u>S-6</u>
Risk Factors		<u>S-11</u>
<u>Use of Proceeds</u>		<u>S-14</u>
<u>United States Federal Income Tax Consequences</u>		<u>S-15</u>
<u>Capitalization</u>		<u>S-18</u>
Underwriting		<u>S-19</u>
<u>Legal Matters</u>		<u>S-23</u>
	-	

Prospectus TABLE OF CONTENTS

	Page
<u>Prospectus Summary</u>	<u>1</u>
The Company	<u>1</u>
<u>Offerings</u>	<u>13</u>
Fees and Expenses	<u>15</u>
Selected Condensed Consolidated Financial Data of Ares Capital	<u>19</u>
Unaudited Selected Pro Forma Condensed Consolidated Statements of Operations	<u>23</u>
<u>Unaudited Pro Forma Per Share Data</u>	<u>24</u>
Risk Factors	<u>25</u>
Forward-Looking Statements	<u>50</u>
<u>Unaudited Pro Forma Condensed Consolidated Statements of Operations</u>	<u>51</u>
<u>Use of Proceeds</u>	<u>56</u>
Price Range of Common Stock and Distributions	<u>57</u>
Ratios of Earnings to Fixed Charges	<u>59</u>
Management's Discussion and Analysis of Financial Condition and Results of Operations	<u>60</u>
Senior Securities	<u>94</u>
<u>Business</u>	<u>96</u>
Portfolio Companies	<u>112</u>
Management	<u>126</u>
Certain Relationships and Related Transactions	<u>151</u>
Control Persons and Principal Stockholders	<u>153</u>
Determination of Net Asset Value	<u>154</u>
Dividend Reinvestment Plan	<u>156</u>
Certain Material U.S. Federal Income Tax Considerations	<u>158</u>
Description of Securities	168
i	

	Page
<u>Description of Our Capital Stock</u>	<u>168</u>
Sales of Common Stock Below Net Asset Value	<u>176</u>
Issuance of Warrants or Securities to Subscribe For or Convertible Into Shares of Our Common Stock	<u>181</u>
Description of Our Preferred Stock	<u>182</u>
Description of Our Subscription Rights	<u>183</u>
<u>Description of Our Warrants</u>	<u>184</u>
<u>Description of Our Debt Securities</u>	<u>186</u>
Regulation	<u>198</u>
Custodian, Transfer and Dividend Paying Agent and Registrar	<u>204</u>
Brokerage Allocation and Other Practices	<u>204</u>
<u>Plan of Distribution</u>	<u>205</u>
<u>Legal Matters</u>	<u>207</u>
Independent Registered Public Accounting Firm	<u>207</u>
Available Information	<u>207</u>
<u>Financial Statements</u>	<u>F-1</u>
ii	

Table of Contents

SPECIFIC TERMS OF THE NOTES AND THE OFFERING

This prospectus supplement sets forth certain terms of the Notes that we are offering pursuant to this prospectus supplement and supplements the accompanying prospectus that is attached to the back of this prospectus supplement. This section outlines the specific legal and financial terms of the Notes. You should read this section together with the more general description of the Notes in the accompanying prospectus under the heading "Description of Our Debt Securities" before investing in the Notes. Capitalized terms used in this prospectus supplement and not otherwise defined shall have the meanings ascribed to them in the accompanying prospectus or in the indenture governing the Notes.

Issuer	Ares Capital Corporation
Title of the securities	7.75% Senior Notes due 2040
Initial aggregate principal amount being	
offered	\$200,000,000
Overallotment option	The underwriters may also purchase from us up to an additional \$30,000,000 aggregate principal amount of Notes to cover overallotments, if any, within 30 days of the date of this prospectus supplement.
Initial public offering price	100% of the aggregate principal amount
Principal payable at maturity	100% of the aggregate principal amount; the principal amount of each Note will be payable on its stated maturity date at the office of the Paying Agent, Registrar and Transfer Agent for the Notes or at such other office in The City of New York as we may designate.
Type of Note	Fixed rate note
Listing	We intend to list the Notes on The New York Stock Exchange within 30 days of the original issue date.
Interest rate	7.75% per year
Day count basis	360-day year of twelve 30-day months
Original issue date	October 21, 2010
Stated maturity date	October 15, 2040
Date interest starts accruing	October 21, 2010
Interest payment dates	Every January 15, April 15, July 15, and October 15, commencing January 15, 2011. If an interest payment date falls on a non-business day, the applicable interest payment will be made on the next business day and no additional interest will accrue as a result of such delayed payment.
Interest periods	The initial interest period will be the period from and including October 21, 2010, to, but excluding, the initial interest payment date, and the subsequent interest periods will be the periods from and including an interest payment date to, but excluding, the next interest payment date or the stated maturity date, as the case may be.
	S-1

Table of Contents

Regular record dates for interest	Every January 1, April 1, July 1, and October 1, commencing January 1, 2011
Specified currency	U.S. Dollars
Place of payment	New York City
Ranking of Notes	The Notes will be our direct unsecured obligations and will rank:
	pari passu with our other outstanding and future senior unsecured indebtedness, including without limitation, the \$691.8 million principal amount of senior unsecured notes outstanding as of September 30, 2010 that we assumed in the acquisition of Allied Capital Corporation on April 1, 2010;
	senior to any of our future indebtedness that expressly provides it is subordinated to the Notes;
	effectively subordinated to all of our existing and future secured indebtedness (including indebtedness that is initially unsecured to which we subsequently grant security), to the extent of the value of the assets securing such indebtedness, including without limitation, approximately \$431.0 million of borrowings under our \$810 million Revolving Credit Facility, to the extent of the value of the assets securing such facility as of September 30, 2010; and structurally subordinated to all existing and future indebtedness and other obligations of
	any of our subsidiaries, financing vehicles or similar facilities, including approximately \$283.4 million of borrowings under our \$400 million CP Funding Facility and \$177.2 million of CLO Notes outstanding under our debt securitization as of September 30, 2010.
Denominations	We will issue the Notes in denominations of \$25 and integral multiples of \$25 in excess thereof.
Business day	Each Monday, Tuesday, Wednesday, Thursday and Friday that is not a day on which banking institutions in New York City are authorized or required by law or executive order to close.
Optional redemption	The Notes may be redeemed in whole or in part at any time or from time to time at our option on or after October 15, 2015, upon not less than 30 days nor more than 60 days written notice by mail prior to the date fixed for redemption thereof, at a redemption price of \$25 per Note plus accrued and unpaid interest payments otherwise payable for the then-current quarterly interest period accrued to the date fixed for redemption.
	S-2

Table of Contents

	violate Section 18(a)(1)(A) as modified by Section 61(a)(1) of the Investment Company Act or any successor provisions. S-3
	the following covenants shall apply to the Notes: We agree that for the period of time during which the Notes are outstanding, we will not
Other covenants	In addition to the covenants described in the prospectus attached to this prospectus supplement,
Agent Agent, Registrar and Transfer	U.S. Bank National Association
Sinking fund Repayment at option of Holders Defeasance Covenant defeasance Form of Notes Trustee, Paying Agent, Registrar and Transfer	particular Notes to be redeemed, in accordance with the Investment Company Act and the rules and regulations promulgated thereunder, to the extent applicable. Unless we default in payment of the redemption price, on and after the date of redemption, interest will cease to accrue on the Notes called for redemption. The Notes will not be subject to any sinking fund. Holders will not have the option to have the Notes repaid prior to the stated maturity date. The Notes are subject to defeasance by us. The Notes will be represented by global securities that will be deposited and registered in the name of The Depository Trust Company ("DTC") or its nominee. This means that, except in limited circumstances, you will not receive certificates for the Notes. Beneficial interests in the Notes will be represented through book-entry accounts of financial institutions acting on behalf of beneficial owners as direct and indirect participants in DTC. Investors may elect to hold interests in the Notes through either DTC, if they are a participant, or indirectly through organizations which are participants in DTC.
	unredeemed Notes. Any exercise of our option to redeem the Notes will be done in compliance with the Investment Company Act of 1940, as amended, and the rules, regulations and interpretations promulgated thereunder (collectively, the "Investment Company Act"), to the extent applicable. If we redeem only some of the Notes, the Trustee will determine the method for selection of the
	You may be prevented from exchanging or transferring the Notes when they are subject to redemption. In case any Notes are to be redeemed in part only, the redemption notice will provide that, upon surrender of such Note, you will receive, without a charge, a new Note or Notes of authorized denominations representing the principal amount of your remaining

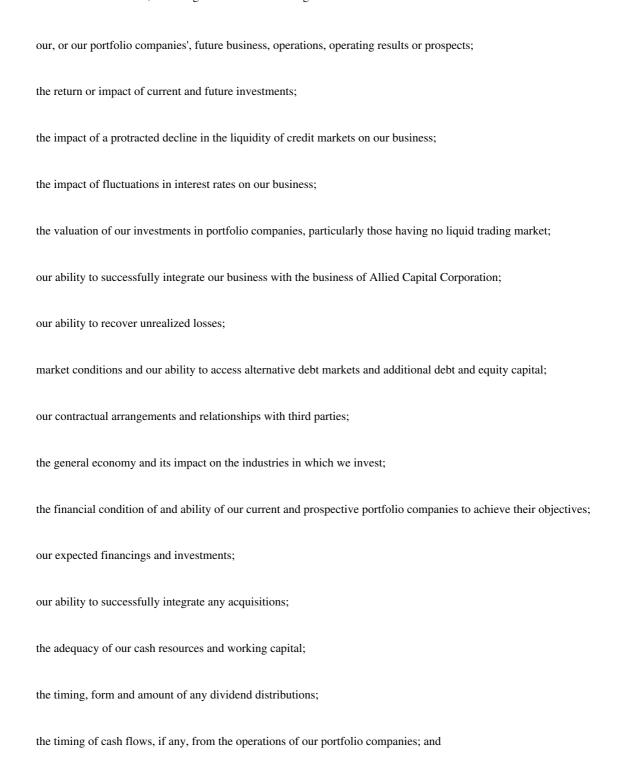
Table of Contents

	If, at any time, we are not subject to the reporting requirements of Sections 13 or 15(d) of the Securities Exchange Act to file any periodic reports with the SEC, we agree to furnish to holders of the Notes and the Trustee, for the period of time during which the Notes are outstanding, our audited annual consolidated financial statements, within 90 days of our fiscal year end, and unaudited interim consolidated financial statements, within 45 days of our fiscal quarter end. All such financial statements will be prepared, in all material respects, in accordance with applicable United States generally accepted accounting principles.
Modifications to events of default	The following event of default, as described in the prospectus attached to this prospectus supplement:
	We do not pay the principal of, or any premium on, a debt security of the series on its due
	date, and do not cure this default within 5 days.
	with respect to the Notes has been revised to read as follows:
	We do not pay the principal of, or any premium on, any Note on its due date.
Global Clearance and Settlement Procedures	Interests in the Notes will trade in DTC's Same Day Funds Settlement System, and any permitted secondary market trading activity in such Notes will, therefore, be required by DTC to be settled in immediately available funds. None of the issuer, the Trustee or the paying agent will have any responsibility for the performance by DTC or its participants or indirect participants of their respective obligations under the rules and procedures governing their operations. S-4

Table of Contents

FORWARD-LOOKING STATEMENTS

Some of the statements in this prospectus supplement and the accompanying prospectus constitute forward-looking statements, which relate to future events or our future performance or financial condition. The forward-looking statements contained in this prospectus supplement involve a number of risks and uncertainties, including statements concerning:



the ability of our investment adviser to locate suitable investments for us and to monitor and administer our investments.

We use words such as "anticipates," "believes," "expects," "intends," "will," "should," "may" and similar expressions to identify forward-looking statements, although not all forward-looking statements include these words. Our actual results and condition could differ materially from those implied or expressed in the forward-looking statements for any reason, including the factors set forth in "Risk Factors" elsewhere in this prospectus supplement or the accompanying prospectus.

The forward-looking statements included in this prospectus supplement have been based on information available to us on the date of this prospectus supplement, and we assume no obligation to update any such forward-looking statements. Although we undertake no obligation to revise or update any forward-looking statements, whether as a result of new information, future events or otherwise, you are advised to consult any additional disclosures that we may make directly to you or through reports that we have filed or in the future may file with the SEC, including annual reports on Form 10-K, quarterly reports on Form 10-Q and current reports on Form 8-K.

The forward-looking statements in this prospectus supplement and the accompanying prospectus are excluded from the safe harbor protection provided by Section 27A of the Securities Act of 1933 and Section 21E of the Securities Exchange Act of 1934.

Table of Contents

THE COMPANY

This summary highlights some of the information contained elsewhere in this prospectus supplement and the accompanying prospectus. It is not complete and may not contain all of the information that you may want to consider. You should read carefully the more detailed information set forth under "Risk Factors" in this prospectus supplement and in the accompanying prospectus and the other information included in this prospectus supplement and the accompanying prospectus. Except where the context suggests otherwise, the terms "we," "us," "our," "the Company" and "Ares Capital" refer to Ares Capital Corporation and its consolidated subsidiaries; "Ares Capital Management" or "the investment adviser" refers to Ares Capital Management LLC; "Ares Operations" refers to Ares Operations LLC; and "Ares" refers to Ares Partners Management Company LLC ("APMC") and its affiliated companies (other than portfolio companies of its affiliated funds), including Ares Management LLC, which we refer to separately as Ares Management.

As described in more detail below, we consummated the acquisition (the "Allied Acquisition") of Allied Capital Corporation ("Allied Capital") on April 1, 2010. Other than as set forth in the pro forma financial information or otherwise specifically set forth herein or the accompanying prospectus, financial information presented herein and in the accompanying prospectus for and as of periods ended on or prior to March 31, 2010 does not include any information in respect of Allied Capital. In addition, other than as set forth in the pro forma financial information or otherwise specifically set forth herein or the accompanying prospectus, financial information for the six months ended June 30, 2010, including, without limitation, with respect to the Company's consolidated statements of operations, stockholders' equity and cash flows, only includes results attributable to Allied Capital for the period beginning on April 1, 2010.

Ares Capital

Ares Capital, a Maryland corporation, is a specialty finance company that is a closed-end, non-diversified management investment company. We have elected to be regulated as a business development company, or a "BDC," under the Investment Company Act. We were founded on April 16, 2004, were initially funded on June 23, 2004 and completed our initial public offering on October 8, 2004. We are one of the largest BDCs with approximately \$12 billion of total committed capital under management as of June 30, 2010, including available debt capacity (subject to leverage restrictions), funds managed or co-managed by us or our wholly owned subsidiary and funds managed or sub-managed by our wholly owned portfolio company, Ivy Hill Asset Management, L.P. ("IHAM").

Ares Capital's investment objective is to generate both current income and capital appreciation through debt and equity investments. We invest primarily in U.S. middle-market companies, where we believe the supply of primary capital is limited and the investment opportunities are most attractive. However, we may from time to time invest in larger companies. In this prospectus supplement, we generally use the term "middle market" to refer to companies with annual EBITDA between \$10 million and \$250 million. As used herein, EBITDA represents net income before net interest expense, income tax expense, depreciation and amortization.

On April 1, 2010, we consummated the Allied Acquisition in an all stock merger whereby each existing share of common stock of Allied Capital was exchanged for 0.325 shares of our common stock. The Allied Acquisition was valued at approximately \$908 million as of April 1, 2010. In connection therewith, we issued approximately 58.5 million shares of our common stock to Allied Capital's then-existing stockholders, thereby resulting in our then-existing stockholders owning approximately 69% of the combined company and the then-existing Allied Capital stockholders owning approximately 31% of the combined company. For a description of the risks that the Company may face as a result of the Allied Acquisition, see in the accompanying prospectus "Risk Factors Risks Relating to Our Business We may be unable to realize the benefits anticipated by the Allied Acquisition, including estimated cost savings and synergies, or it may take longer than anticipated to achieve such benefits."

Table of Contents

We invest primarily in first and second lien senior loans and mezzanine debt, which in some cases includes an equity component. First and second lien senior loans generally are senior debt instruments that rank ahead of subordinated debt of a given portfolio company. These loans also have the benefit of security interests on the assets of the portfolio company, which may rank ahead of or be junior to other security interests. Mezzanine debt is subordinated to senior loans and is generally unsecured. Our investments have ranged between \$20 million and \$200 million each, although the investment sizes may be more or less than the targeted range. Our investment sizes are expected to grow with our capital availability.

To a lesser extent, we also make equity investments, which have generally been non-control equity investments of less than \$20 million (usually in conjunction with a concurrent loan investment). However, we may increase the size or nature of these investments. Also, as a result of the Allied Acquisition, Allied Capital's equity investments, including equity investments larger than those we have historically made and controlled portfolio company equity investments, became part of our portfolio. We intend to actively seek opportunities over time to dispose of certain of these investments and rotate them into higher-yielding first and second lien senior loans and mezzanine debt investments. However, there can be no assurance that this strategy will be successful. For risks relating to these investments, see in the accompanying prospectus "Risk Factors Risks Relating to Our Investments Investments in equity securities involve a substantial degree of risk."

The proportion of these investments will change over time given our views on, among other things, the economic and credit environment we are operating in. In connection with our investing activities, we may make commitments with respect to indebtedness or securities of a potential portfolio company substantially in excess of our final investment. In such situations, while we may initially agree to fund up to a certain dollar amount of an investment, we may syndicate a portion of such amount to third parties, such that we make a smaller investment than what was reflected in our original commitment.

The first and second lien senior loans generally have stated terms of three to 10 years and the mezzanine debt investments generally have stated terms of up to 10 years, but the expected average life of such first and second lien loans and mezzanine debt is generally between three and seven years. However, we may invest in securities with any maturity or duration. The debt that we invest in typically is not initially rated by any rating agency, but we believe that if such investments were rated, they would be below investment grade (rated lower than "Baa3" by Moody's Investors Service, lower than "BBB-" by Fitch Ratings or lower than "BBB-" by Standard & Poor's). We may invest without limit in debt of any rating, as well as debt that has not been rated by any nationally recognized statistical rating organization.

We believe that our investment adviser, Ares Capital Management, is able to leverage Ares' current investment platform, resources and existing relationships with financial sponsors, financial institutions, hedge funds and other investment firms to provide us with attractive investments. In addition to deal flow, the Ares investment platform assists our investment adviser in analyzing, structuring and monitoring investments. Ares has been in existence for more than 12 years and its senior principals have an average of over 20 years experience investing in senior loans, high yield bonds, mezzanine debt and private equity securities. The Company has access to the Ares staff of approximately 140 investment professionals and approximately 190 administrative professionals employed by Ares who provide assistance in accounting, legal, compliance, operations, technology and investor relations.

While our primary focus is to generate current income and capital appreciation through investments in first and second lien senior loans and mezzanine debt and, to a lesser extent, equity securities of eligible portfolio companies, we also may invest up to 30% of our portfolio in opportunistic investments of non-eligible portfolio companies. Specifically, as part of this 30% basket,

Table of Contents

we may invest in debt of middle-market companies located outside of the United States, in investment funds that are operating pursuant to certain exceptions to the Investment Company Act, in advisers to similar investment funds and in debt and equity of public companies that do not meet the definition of eligible portfolio companies because their market capitalization of publicly traded equity securities exceeds the levels provided for in the Investment Company Act. We expect that these public companies generally will have debt that may be non-investment grade. From time to time we may also invest in high yield bonds, which, depending on the issuer, may or may not be included in this 30% basket.

We and GE Commercial Finance Investment Advisory Services LLC also co-manage an unconsolidated senior debt fund: the Senior Secured Loan Fund LLC, or the "Senior Secured Loan Fund" or "Senior Secured Loan Program." The Senior Secured Loan Fund was initially formed in December 2007 and has approximately \$3.6 billion of committed capital, approximately \$915 million in aggregate principal amount of which was funded as of June 30, 2010. Of the \$2.7 billion of unfunded committed capital as of June 30, 2010, approximately \$340 million would be funded by Ares Capital.

We also manage an unconsolidated fund, AGILE Fund I, LLC (the "AGILE Fund"), and our wholly owned subsidiary A.C. Corporation manages three unconsolidated loan funds: Emporia Preferred Funding I, Ltd., Emporia Preferred Funding II, Ltd. and Emporia Preferred Funding III, Ltd. (collectively, the "Emporia Funds"). As of June 30, 2010, A.C. Corporation managed approximately \$1.2 billion of committed capital.

In addition, we have made investments in our portfolio company, IHAM, which manages five unconsolidated senior debt funds, Ivy Hill Middle Market Credit Fund, Ltd. ("Ivy Hill I"), Ivy Hill Middle Market Credit Fund II, Ltd. ("Ivy Hill II"), Ivy Hill Senior Debt Fund, L.P. and related vehicles ("Ivy Hill SDF" and, together with Ivy Hill I and Ivy Hill II, the "Ivy Hill Funds"), and Knightsbridge CLO 2007-1, Ltd. and Knightsbridge CLO 2008-1, Ltd. (the "Knightsbridge Funds"), and serves as the sub-adviser/sub-manager for four others: CoLTS 2005-1 Ltd., CoLTS 2005-2 Ltd. and CoLTS 2007-1 Ltd., or collectively, the "CoLTS Funds," and FirstLight Funding I, Ltd., or "FirstLight." As of June 30, 2010, IHAM had total committed capital under management of over \$2.9 billion, which includes approximately \$0.3 billion of capital committed by Ares Capital.

About Ares

Founded in 1997, Ares is a global alternative asset manager and SEC registered investment adviser with approximately \$37 billion of total committed capital under management and over 330 employees as of June 30, 2010.

Ares specializes in originating and managing assets in both the leveraged finance and private equity markets. Ares' leveraged finance activities include the origination, acquisition and management of senior loans, high yield bonds, mezzanine debt and special situation investments. Ares' private equity activities focus on providing flexible, junior capital to middle-market companies. Ares has the ability to invest across a capital structure, from senior floating rate debt to common equity. This flexibility, combined with Ares' "buy and hold" philosophy, enables Ares to structure an investment to meet the specific needs of a company rather than the less flexible demands of the public markets.

Ares is comprised of the following groups:

Private Debt Group. The Ares Private Debt Group manages the assets of Ares Capital, Ares Credit Strategies Fund II, L.P. and Ares' private debt middle market financing business in Europe, Ares Capital Europe ("ACE"), which together had approximately \$13 billion of committed capital under management as of June 30, 2010. The Private Debt Group focuses primarily on non-syndicated first and second lien senior loans and mezzanine debt, which in some cases may include an equity component. The Private Debt Group also makes equity investments in private middle-market companies, usually in conjunction with loans.

Table of Contents

Capital Markets Group. The Ares Capital Markets Group managed approximately \$18 billion of committed capital as of June 30, 2010 through a variety of funds and investment vehicles, focusing primarily on syndicated senior secured loans, high yield bonds, distressed debt, other liquid fixed income investments and other publicly traded debt securities.

Private Equity Group. The Ares Private Equity Group managed approximately \$6 billion of committed capital as of June 30, 2010, primarily through Ares Corporate Opportunities Fund L.P., Ares Corporate Opportunities Fund II, L.P. and Ares Corporate Opportunities Fund III, L.P. (collectively referred to as "ACOF"). ACOF generally makes private equity investments in amounts substantially larger than the private equity investments anticipated to be made by the Company. In particular, the Private Equity Group generally focuses on control-oriented equity investments in under-capitalized companies or companies with capital structure issues.

Ares senior principals have been working together as a group for many years and have an average of over 20 years of experience in leveraged finance, private equity, distressed debt, investment banking and capital markets. They are backed by a large team of highly disciplined professionals. Ares rigorous investment approach is based upon an intensive, independent financial analysis, with a focus on preservation of capital, diversification and active portfolio management. These fundamentals underlie Ares' investment strategy and have resulted in large pension funds, banks, insurance companies, endowments and high net worth individuals investing in Ares' funds.

Ares Capital Management

Ares Capital Management, our investment adviser, is served by a dedicated origination and transaction development team of approximately 65 investment professionals led by the senior partners of Ares Capital Management, Michael Arougheti, Eric Beckman, Kipp deVeer, Mitchell Goldstein and Michael Smith. Ares Capital Management leverages off of Ares' entire investment platform and benefits from the significant capital markets, trading and research expertise of all of Ares' investment professionals. Ares funds currently hold over 1,000 investments in over 30 different industries. Ares Capital Management's investment committee has eight members, including the senior partners of Ares' Private Debt Group and certain senior partners of Ares' Capital Markets and Private Equity Groups.

Recent Developments

As of September 30, 2010, we had made new investment commitments of \$512 million, \$494 million of which was funded, since June 30, 2010. Of these new investment commitments, 45% were in investments in first lien senior secured debt, 41% were in subordinated notes of the Senior Secured Loan Program, 8% were in senior subordinated debt, 4% were in equity securities and 2% were in second lien senior secured debt.

As of September 30, 2010, we had exited \$221 million of investments since June 30, 2010. Of these investments, 66% were in first lien senior secured debt, 28% were in senior subordinated debt and 6% were in second lien senior secured debt. Of the \$221 million of investments exited since June 30, 2010, \$95 million were investments acquired as part of the Allied Acquisition, including \$23 million that were on non-accrual status.

In addition, as of September 30, 2010, we had an investment backlog and pipeline of \$469 million and \$428 million, respectively. We may syndicate a portion of these investments and commitments to third parties. The consummation of any of the investments in this backlog and pipeline depends upon, among other things: satisfactory completion of our due diligence investigation of the prospective portfolio company, our acceptance of the terms and structure of such investment and the execution and delivery of satisfactory transaction documentation. We cannot assure you that we will

Table of Contents

make any of these investments or that we will syndicate any portion of such investments and commitments.

Our Corporate Information

Our administrative offices are located at 2000 Avenue of the Stars, 12th Floor, Los Angeles, California 90067, telephone number (310) 201-4200, and our executive offices are located at 280 Park Avenue, 22nd Floor, Building East, New York, New York 10017, telephone number (212) 750-7300.

S-10

Table of Contents

RISK FACTORS

The Notes will be unsecured and therefore will be effectively subordinated to any secured indebtedness we may incur.

The Notes will not be secured by any of our assets or any of the assets of our subsidiaries. As a result, the Notes are effectively subordinated to any secured indebtedness we or our subsidiaries have currently incurred and may incur in the future (or any indebtedness that is initially unsecured to which we subsequently grant security) to the extent of the value of the assets securing such indebtedness. In any liquidation, dissolution, bankruptcy or other similar proceeding, the holders of any of our existing or future secured indebtedness and the secured indebtedness of our subsidiaries may assert rights against the assets pledged to secure that indebtedness in order to receive full payment of their indebtedness before the assets may be used to pay other creditors, including the holders of the Notes. As of September 30, 2010, we had \$431.0 million outstanding under the Revolving Credit Facility. The Revolving Credit Facility is secured by certain of our assets and the indebtedness thereunder is therefore effectively senior to the Notes to the extent of the value of such assets.

The Notes will be structurally subordinated to the indebtedness and other liabilities of our subsidiaries.

The Notes are obligations exclusively of Ares Capital and not of any of our subsidiaries. None of our subsidiaries is a guaranter of the Notes and the Notes are not required to be guaranteed by any subsidiaries we may acquire or create in the future. A significant portion of our indebtedness is held through subsidiary financing vehicles and secured by certain assets of ours or our subsidiaries. For example, our secured indebtedness with respect to the CP Funding Facility and the Debt Securitization are each held through our wholly owned subsidiaries, Ares Capital CP Funding LLC and ARCC Commercial Loan Trust 2006, respectively. See "Management's Discussion and Analysis of Financial Condition and Results of Operations Financial Condition, Liquidity and Capital Resources Debt Capital Activities" in the accompanying prospectus for more detail on the CP Funding Facility and the Debt Securitization.

Except to the extent we are a creditor with recognized claims against our subsidiaries, all claims of creditors (including trade creditors) and holders of preferred stock, if any, of our subsidiaries will have priority over our claims (and therefore the claims of our creditors, including holders of the Notes) with respect to the assets of such subsidiaries. Even if we are recognized as a creditor of one or more of our subsidiaries, our claims would still be effectively subordinated to any security interests in the assets of any such subsidiary and to any indebtedness or other liabilities of any such subsidiary senior to our claims. Consequently, the Notes will be structurally subordinated to all indebtedness and other liabilities (including trade payables) of any of our subsidiaries and any subsidiaries that we may in the future acquire or establish as financing vehicles or otherwise. As of September 30, 2010, we had \$283.4 million outstanding under the CP Funding Facility. As of September 30, 2010, we also had outstanding \$177.2 million of CLO Notes that mature on December 20, 2019. All of such indebtedness would be structurally senior to the Notes. In addition, our subsidiaries may incur substantial additional indebtedness in the future, all of which would be structurally senior to the Notes.

The indenture under which the Notes will be issued will contain limited protection for holders of the Notes.

The indenture under which the Notes will be issued offers limited protection to holders of the Notes. The terms of the indenture and the Notes do not restrict our or any of our subsidiaries' ability to engage in, or otherwise be a party to, a variety of corporate transactions, circumstances or events that could have an adverse impact on your investment in the Notes. In particular, the terms of the indenture and the Notes will not place any restrictions on our or our subsidiaries' ability to:

issue securities or otherwise incur additional indebtedness or other obligations, including (1) any indebtedness or other obligations that would be equal in right of payment to the

S-11

Table of Contents

Notes, (2) any indebtedness or other obligations that would be secured and therefore rank effectively senior in right of payment to the Notes to the extent of the values of the assets securing such debt, (3) indebtedness of ours that is guaranteed by one or more of our subsidiaries and which therefore is structurally senior to the Notes and (4) securities, indebtedness or obligations issued or incurred by our subsidiaries that would be senior to our equity interests in our subsidiaries and therefore rank structurally senior to the Notes with respect to the assets of our subsidiaries, in each case other than an incurrence of indebtedness or other obligation that would cause a violation of Section 18(a)(1)(A) as modified by Section 61(a)(1) of the Investment Company Act or any successor provisions;

pay dividends on, or purchase or redeem or make any payments in respect of, capital stock or other securities ranking junior in right of payment to the Notes;

sell assets (other than certain limited restrictions on our ability to consolidate, merge or sell all or substantially all of our assets):

enter into transactions with affiliates;

create liens (including liens on the shares of our subsidiaries) or enter into sale and leaseback transactions;

make investments; or

create restrictions on the payment of dividends or other amounts to us from our subsidiaries.

In addition, the indenture will not require us to offer to purchase the Notes in connection with a change of control or any other event.

Furthermore, the terms of the indenture and the Notes do not protect holders of the Notes in the event that we experience changes (including significant adverse changes) in our financial condition, results of operations or credit ratings, as they do not require that we or our subsidiaries adhere to any financial tests or ratios or specified levels of net worth, revenues, income, cash flow, or liquidity.

Our ability to recapitalize, incur additional debt and take a number of other actions that are not limited by the terms of the Notes may have important consequences for you as a holder of the Notes, including making it more difficult for us to satisfy our obligations with respect to the Notes or negatively affecting the trading value of the Notes.

Certain of our current debt instruments include more protections for their holders than the indenture and the Notes. See in the accompanying prospectus "Risk Factors Risks Relating to Our Business In addition to regulatory requirements that restrict our ability to raise capital, the Facilities, the CLO Notes and the Unsecured Notes contain various covenants which, if not complied with, could accelerate repayment under the Facilities, the CLO Notes and the Unsecured Notes, thereby materially and adversely affecting our liquidity, financial condition and results of operations." In addition, other debt we issue or incur in the future could contain more protections for its holders than the indenture and the Notes, including additional covenants and events of default. The issuance or incurrence of any such debt with incremental protections could affect the market for and trading levels and prices of the Notes.

An active trading market for the Notes may not develop, which could limit the market price of the Notes or your ability to sell them. Because one rating agency has assigned the Notes a non-investment grade rating, the Notes may be subject to greater price volatility than similar securities without such a rating.

The Notes are a new issue of debt securities for which there currently is no trading market. Although we expect the Notes to be listed on The New York Stock Exchange, we cannot provide any

Table of Contents

assurances that an active trading market will develop for the Notes or that you will be able to sell your Notes. If the Notes are traded after their initial issuance, they may trade at a discount from their initial offering price depending on prevailing interest rates, the market for similar securities, our credit ratings, general economic conditions, our financial condition, performance and prospects and other factors. Moreover, because one rating agency has assigned the Notes a non-investment grade rating, the Notes may be subject to greater price volatility than securities of similar maturity without such a non-investment grade rating. The underwriters have advised us that they intend to make a market in the Notes, but they are not obligated to do so. The underwriters may discontinue any market-making in the Notes at any time at their sole discretion. Accordingly, we cannot assure you that a liquid trading market will develop for the Notes, that you will be able to sell your Notes at a particular time or that the price you receive when you sell will be favorable. To the extent an active trading market does not develop, the liquidity and trading price for the Notes may be harmed. Accordingly, you may be required to bear the financial risk of an investment in the Notes for an indefinite period of time.

S-13

Table of Contents

USE OF PROCEEDS

We estimate that the net proceeds we will receive from the sale of the \$200.0 million aggregate principal amount of Notes in this offering will be approximately \$193.2 million (or approximately \$222.2 million if the underwriters fully exercise their overallotment option), in each case at a public offering price of 100% of par, after deducting the underwriting discounts and commissions of \$6.3 million (or approximately \$7.2 million if the underwriters fully exercise their overallotment option) payable by us and estimated offering expenses of approximately \$0.5 million payable by us.

We expect to use the net proceeds of this offering to repay or repurchase certain outstanding indebtedness under the Revolving Credit Facility (\$431.0 million outstanding as of September 30, 2010). The interest charged on the indebtedness incurred under the Revolving Credit Facility is based on LIBOR (one, two, three or six month) plus an applicable spread of between 2.50% and 4.00%. As of September 30, 2010, the one, two, three and six month LIBOR were 0.26%, 0.27%, 0.29% and 0.46%, respectively, and the applicable spread was 3.00%. The Revolving Credit Facility matures on January 22, 2013.

We intend to use any net proceeds from this offering that are not applied as described above for general corporate purposes, which include investing in portfolio companies in accordance with our investment objective and strategies and market conditions. Investing in portfolio companies could include investments in our investment backlog and pipeline that as of September 30, 2010, were approximately \$469 million and \$428 million, respectively. The consummation of any of the investments in this backlog and pipeline depends upon, among other things: satisfactory completion of our due diligence investigation of the prospective portfolio company, our acceptance of the terms and structure of such investment and the execution and delivery of satisfactory transaction documentation, and there can be no guarantee that we will consummate any of these investments. Our primary focus is to generate current income and capital appreciation through investments in first and second lien senior loans and mezzanine debt, and, to a lesser extent, equity securities of eligible portfolio companies. In addition to such investments, we may invest up to 30% of our portfolio in opportunistic investments of non-eligible portfolio companies. As part of this 30%, we may invest in debt of middle-market companies located outside of the United States. Pending such investments, we will invest a portion of the net proceeds primarily in cash, cash equivalents, U.S. government securities and other high-quality short-term investments. These securities may earn yields substantially lower than the income that we anticipate receiving once we are fully invested in accordance with our investment objective. As a result, we may not be able to achieve our investment objective and/or pay any dividends during this period or, if we are able to do so, such dividends may be substantially lower than the dividends that we expect to pay when our portfolio is fully invested. If we do not realize yields in excess of our expenses, we may incur operating losses and the market price of our shares may decline. See "Regulation Temporary Investments" in the accompanying prospectus for additional information about temporary investments we may make while waiting to make longer-term investments in pursuit of our investment objective.

Table of Contents

UNITED STATES FEDERAL INCOME TAX CONSEQUENCES

The following discussion is a general summary of the material United States federal income tax considerations (and, in the case of a non-U.S. holder (as defined below), the material United States federal estate tax consequences) applicable to an investment in the Notes. This summary does not purport to be a complete description of the income tax considerations applicable to such an investment. The discussion is based upon the Internal Revenue Code of 1986, as amended (the "Code"), Treasury Regulations, and administrative and judicial interpretations, each as of the date of this prospectus supplement and all of which are subject to change, potentially with retroactive effect. You should consult your own tax advisor with respect to tax considerations that pertain to your purchase of our Notes.

This discussion deals only with Notes held as capital assets within the meaning of Section 1221 of the Code and does not purport to deal with persons in special tax situations, such as financial institutions, insurance companies, controlled foreign corporations, passive foreign investment companies and regulated investment companies (and shareholders of such corporations), dealers in securities or currencies, traders in securities, former citizens of the United States, persons holding the Notes as a hedge against currency risks or as a position in a "straddle," "hedge," "constructive sale transaction" or "conversion transaction" for tax purposes, entities that are tax-exempt for United States federal income tax purposes, retirement plans, individual retirement accounts, tax-deferred accounts, persons subject to the alternative minimum tax, pass-through entities (including partnerships and entities and arrangements classified as partnerships for United States federal income tax purposes) and beneficial owners of pass-through entities, or persons whose functional currency is not the U.S. dollar. It also does not deal with beneficial owners of the Notes other than original purchasers of the Notes who acquire the Notes in this offering for a price equal to their original issue price (as defined below). If you are considering purchasing the Notes, you should consult your own tax advisor concerning the application of the United States federal tax laws to you in light of your particular situation, as well as any consequences to you of purchasing, owning and disposing of the Notes under the laws of any other taxing jurisdiction.

For purposes of this discussion, the term "U.S. holder" means a beneficial owner of a Note that is, for United States federal income tax purposes, (i) an individual citizen or resident of the United States, (ii) a corporation or other entity treated as a corporation for United States federal income tax purposes, created or organized in or under the laws of the United States or of any political subdivision thereof, (iii) a trust (a) subject to the control of one or more United States persons and the primary supervision of a court in the United States, or (b) that has a valid election (under applicable Treasury Regulations) to be treated as a United States person, or (iv) an estate the income of which is subject to United States federal income taxation regardless of its source. The term "non-U.S. holder" means a beneficial owner of a Note that is neither a U.S. holder nor a partnership (including an entity or arrangement treated as a partnership for U.S. federal income tax purposes). An individual may, subject to exceptions, be deemed to be a resident alien, as opposed to a non-resident alien, by, among other ways, being present in the United States (i) on at least 31 days in the calendar year, and (ii) for an aggregate of at least 183 days during a three-year period ending in the current calendar year, counting for such purposes all of the days present in the current year, one-third of the days present in the immediately preceding year, and one-sixth of the days present in the second preceding year. Resident aliens are subject to United States federal income tax as if they were United States citizens.

If a partnership (including an entity or arrangement treated as a partnership for U.S. federal income tax purposes) holds any Notes, the United States federal income tax treatment of a partner of the partnership generally will depend upon the status of the partner, the activities of the partnership and certain determinations made at the partner level. Partners of partnerships holding Notes should consult their own tax advisors.

Table of Contents

Taxation of Note Holders

Under present law, we are of the opinion that the Notes will constitute indebtedness of us for United States federal income tax purposes, which the below discussion assumes. We intend to treat all payments made with respect to the Notes consistent with this characterization.

Payments or accruals of interest on a Note generally will be taxable to a U.S. holder as ordinary interest income at the time they are received (actually or constructively) or accrued, in accordance with the U.S. holder's regular method of tax accounting.

Upon the sale, exchange, redemption or retirement of a Note, a U.S. holder generally will recognize capital gain or loss equal to the difference between the amount realized on the sale, exchange, redemption or retirement (excluding amounts representing accrued and unpaid interest, which are treated as ordinary income) and the U.S. holder's adjusted tax basis in the Note. A U.S. holder's adjusted tax basis in a Note generally will equal the U.S. holder's initial investment in the Note. Capital gain or loss generally will be long-term capital gain or loss if the Note was held for more than one year. Long-term capital gains recognized by individuals and certain other non-corporate U.S. holders generally are eligible for reduced rates of taxation. The distinction between capital gain or loss and ordinary income or loss is also important in other contexts; for example, for purposes of the limitations on a U.S. holder's ability to offset capital losses against ordinary income.

Newly enacted legislation may require certain noncorporate U.S. holders to pay a 3.8% Medicare tax on, among other things, interest on and capital gains from the sale, exchange, redemption or retirement of the Notes. This legislation would apply for taxable years beginning after December 31, 2012. U.S. holders should consult their own tax advisors regarding the effect, if any, of this legislation on their ownership and disposition of the Notes.

Taxation of Non-U.S. Holders. A non-U.S. holder generally will not be subject to United States federal income or withholding taxes on payments of principal or interest on a Note provided that (i) income on the Note is not effectively connected with the conduct by the non-U.S. holder of a trade or business within the United States, (ii) the non-U.S. holder is not a controlled foreign corporation related to the Company through stock ownership, (iii) in the case of interest income, the recipient is not a bank receiving interest described in Section 881(c)(3)(A) of the Code, (iv) the non-U.S. holder does not own (actually or constructively) 10% or more of the total combined voting power of all classes of stock of the Company, and (v) the non-U.S. holder provides a statement on an Internal Revenue Service (IRS) Form W-8BEN (or other applicable form) signed under penalties of perjury that includes its name and address and certifies that it is not a United States person in compliance with applicable requirements, or satisfies documentary evidence requirements for establishing that it is a non-U.S. holder.

A non-U.S. holder that is not exempt from tax under these rules generally will be subject to United States federal income tax withholding on payments of interest on the Notes at a rate of 30% unless (i) the income is effectively connected with the conduct of a United States trade or business, in which case the interest will be subject to United States federal income tax on a net income basis as applicable to U.S. holders generally (unless an applicable income tax treaty provides otherwise), or (ii) an applicable income tax treaty provides for a lower rate of, or exemption from, withholding tax.

In the case of a non-U.S. holder that is a corporation and that receives income that is effectively connected with the conduct of a United States trade or business, such income may also be subject to a branch profits tax (which is generally imposed on a non-U.S. corporation on the actual or deemed repatriation from the United States of earnings and profits attributable to a United States trade or business) at a 30% rate. The branch profits tax may not apply (or may apply at a reduced rate) if the non-U.S. holder is a qualified resident of a country with which the United States has an income tax treaty.

Table of Contents

To claim the benefit of an income tax treaty or to claim exemption from withholding because income is effectively connected with a United States trade or business, the non-U.S. holder must timely provide the appropriate, properly executed IRS forms. These forms may be required to be periodically updated. Also, a non-U.S. holder who is claiming the benefits of a treaty may be required to obtain a United States taxpayer identification number and to provide certain documentary evidence issued by foreign governmental authorities to prove residence in the foreign country.

Generally, a non-U.S. holder will not be subject to United States federal income or withholding taxes on any amount that constitutes capital gain upon the sale, exchange, redemption or retirement of a Note, provided the gain is not effectively connected with the conduct of a trade or business in the United States by the non-U.S. holder (and, if required by an applicable income tax treaty, is not attributable to a United States "permanent establishment" maintained by the non-U.S. holder). Certain other exceptions may be applicable, and a non-U.S. holder should consult its tax advisor in this regard.

A Note that is held by an individual who, at the time of death, is not a citizen or resident of the United States (as specially defined for United States federal estate tax purposes) generally will not be subject to the United States federal estate tax, unless, at the time of death, (i) such individual directly or indirectly, actually or constructively, owns ten percent or more of the total combined voting power of all classes of our stock entitled to vote within the meaning of Section 871(h)(3) of the Code and the Treasury Regulations thereunder or (ii) such individual's interest in the Notes is effectively connected with the individual's conduct of a United States trade or business.

Information Reporting and Backup Withholding. A U.S. holder (other than an "exempt recipient," including a corporation and certain other persons who, when required, demonstrate their exempt status) may be subject to backup withholding at a rate of 28% (which rate currently is scheduled to increase to 31% for taxable years beginning on or after January 1, 2011) on, and to information reporting requirements with respect to, payments of principal or interest on, and proceeds from the sale, exchange, redemption or retirement of, the Notes. In general, if a non-corporate U.S. holder subject to information reporting fails to furnish a correct taxpayer identification number or otherwise fails to comply with applicable backup withholding requirements, backup withholding at the applicable rate may apply. Non-U.S. holders generally are exempt from information reporting and backup withholding, provided, if necessary, that they demonstrate their qualification for exemption.

You should consult your tax advisor regarding the qualification for an exemption from backup withholding and information reporting and the procedures for obtaining such an exemption, if applicable. Any amounts withheld under the backup withholding rules from a payment to a beneficial owner generally would be allowed as a refund or a credit against such beneficial owner's United States federal income tax provided the required information is timely furnished to the IRS.

You should consult your own tax advisor with respect to the particular tax consequences to you of an investment in our Notes, including the possible effect of any pending legislation or proposed regulations.

Table of Contents

CAPITALIZATION

The following table sets forth our capitalization at June 30, 2010. You should read this table together with "Use of Proceeds" and our balance sheet included elsewhere in the accompanying prospectus.

	As of June 30, 2010 (unaudited, dollar amounts in thousands)	
Cash and cash equivalents	\$	138,778
Debt (1)		
CP Funding Facility	\$	204,853
Revolving Credit Facility		153,000
CLO Notes under the Debt Securitization		214,400
2011 Notes		306,408
2012 Notes		185,572
2047 Notes		180,705
Total Debt		1,244,938
Stockholders' Equity		
Common stock, par value \$.001 per share, 300,000,000 common shares authorized, 192,167,337 common		
shares issued and outstanding as of June 30, 2010(2)		192
Capital in excess of par value		2,650,799
Accumulated overdistributed net investment income		(29,218)
Accumulated net realized gain on investments, foreign currency transactions, extinguishment of debt and		
acquisitions		171,804
Net unrealized loss on investments and foreign currency transactions		(82,304)
Total stockholders' equity		2,711,273
		_,, , _ , _ ,
Total capitalization	\$	3,956,211
Total Capitalization	Ψ	3,930,211

(1) The above table reflects indebtedness outstanding as of June 30, 2010. However, as of September 30, 2010, our total principal amount of outstanding indebtedness was approximately \$1.58 billion, including approximately \$431.0 million principal amount borrowed under our Revolving Credit Facility.

(2) Amounts do not include approximately 400,000 shares issued under our Dividend Reinvestment Plan on September 30, 2010.

S-18

Table of Contents

UNDERWRITING

Banc of America Securities LLC, Morgan Stanley & Co. Incorporated, UBS Securities LLC and Wells Fargo Securities, LLC are acting as representatives of each of the underwriters named below. Subject to the terms and conditions set forth in a purchase agreement among us and the underwriters, we have agreed to sell to the underwriters, and each of the underwriters has agreed, severally and not jointly, to purchase from us, the aggregate principal amount of Notes set forth opposite its name below.

TI-1 9	Principal
<u>Underwriter</u>	Amount
Banc of America Securities LLC	\$ 43,812,500
Morgan Stanley & Co. Incorporated	43,812,500
UBS Securities LLC	43,812,500
Wells Fargo Securities, LLC	43,812,500
HSBC Securities (USA) Inc.	2,250,000
Janney Montgomery Scott LLC	2,250,000
Morgan Keegan & Company, Inc.	2,250,000
Oppenheimer & Co. Inc.	2,250,000
Pershing LLC	2,250,000
RBC Dain Rauscher Inc.	2,250,000
Robert W. Baird & Co. Incorporated	2,250,000
Stifel, Nicolaus & Company, Incorporated	2,250,000
BB&T Capital Markets	750,000
D.A. Davidson & Co.	750,000
Davenport & Company LLC	750,000
Keefe, Bruyette & Woods, Inc.	750,000
KeyBanc Capital Markets	750,000
Mesirow Financial, Inc.	750,000
Wedbush Morgan Securities Inc.	750,000
William Blair & Company, L.L.C.	750,000
Ziegler Capital Markets Group	750,000

Total \$ 200,000,000

Subject to the terms and conditions set forth in the purchase agreement, the underwriters have agreed, severally and not jointly, to purchase all of the Notes sold under the purchase agreement if any of these Notes are purchased. If an underwriter defaults, the purchase agreement provides that the purchase commitments of the nondefaulting underwriters may be increased or the purchase agreement may be terminated.

We have agreed to indemnify the underwriters against certain liabilities, including liabilities under the Securities Act, or to contribute to payments the underwriters may be required to make in respect of those liabilities.

The underwriters are offering the Notes, subject to prior sale, when, as and if issued to and accepted by them, subject to approval of legal matters by counsel, including the validity of the shares, and other conditions contained in the purchase agreement, such as the receipt by the underwriters of officer's certificates and legal opinions. The underwriters reserve the right to withdraw, cancel or modify offers to the public and to reject orders in whole or in part.

We expect that delivery of the Notes will be made against payment therefor on or about October 21, 2010, which will be the fifth business day following the date of the pricing of the Notes (such settlement being herein referred to as "T+5"). Under Rule 15c6-1 under the Securities Exchange Act of 1934, as amended, trades in the secondary market generally are required to settle in three business days, unless the parties to any such trade expressly agree otherwise. Accordingly, purchasers

Table of Contents

who wish to trade the Notes prior to the date of delivery hereunder will be required, by virtue of the fact that the Notes initially will settle in T+5 business days, to specify an alternate settlement arrangement at the time of any such trade to prevent a failed settlement.

Commissions and Discounts

An underwriting discount of 3.15% per Note will be paid by us. This underwriting discount will also apply to any Notes purchased pursuant to the overallotment option.

The following table shows the total underwriting discounts and commissions that we are to pay to the underwriters in connection with this offering. The information assumes either no exercise or full exercise by the underwriters of their overallotment option.

	Per Note	Without Option	1	With Option
Public offering price	100.00% \$	200,000,000	\$	230,000,000
Underwriting discount	3.15% \$	6,300,000	\$	7,245,000
Proceeds, before expenses, to us	96.85% \$	193,700,00	\$	222,755,000

The underwriters propose to offer some of the Notes to the public at the public offering price set forth on the cover page of this prospectus supplement and some of the Notes to certain other Financial Industry Regulatory Authority (FINRA) members at the public offering price less a concession not in excess of 2.00% of the aggregate principal amount of the Notes. The underwriters may allow, and the dealers may reallow, a discount not in excess of 1.80% of the aggregate principal amount of the Notes. After the initial offering of the Notes to the public, the public offering price and such concessions may be changed. No such change shall change the amount of proceeds to be received by us as set forth on the cover page of this prospectus supplement.

The expenses of the offering, not including the underwriting discount, are estimated at \$540,000 and are payable by us.

Overallotment Option

We have granted an option to the underwriters to purchase up to an additional \$30,000,000 aggregate principal amount of the Notes offered hereby at the public offering price within 30 days from the date of this prospectus supplement solely to cover any overallotments. If the underwriters exercise this option, each will be obligated, subject to conditions contained in the purchase agreement, to purchase a number of additional Notes proportionate to that underwriter's initial principal amount reflected in the above table.

No Sales of Similar Securities

Subject to certain exceptions, we have agreed not to directly or indirectly, offer, pledge, sell, contract to sell, grant any option for the sale of, or otherwise transfer or dispose of any debt securities issued or guaranteed by the Company or any securities convertible into or exercisable or exchangeable for debt securities issued or guaranteed by the Company or file any registration statement under the 1933 Act with respect to any of the foregoing for a period of 90 days after the date of this prospectus supplement without first obtaining the written consent of the Representatives, other than certain private sales of debt securities to a limited number of institutional investors. This consent may be given at any time without public notice.

Listing

The Notes are a new issue of securities with no established trading market. We intend to list the Notes on The New York Stock Exchange. We expect trading in the Notes on The New York Stock

Table of Contents

Exchange to begin within 30 days after the original issue date. Currently there is no public market for the Notes.

We have been advised by the underwriters that they presently intend to make a market in the Notes after completion of the offering as permitted by applicable laws and regulations. The underwriters are not obligated, however, to make a market in the Notes and any such market-making may be discontinued at any time in the sole discretion of the underwriters without any notice. Accordingly, no assurance can be given as to the liquidity of, or development of a public trading market for, the Notes. If an active public trading market for the Notes does not develop, the market price and liquidity of the Notes may be adversely affected.

Price Stabilization, Short Positions

In connection with the offering, the underwriters may purchase and sell Notes in the open market. These transactions may include overallotment, covering transactions and stabilizing transactions. Overallotment involves sales of securities in excess of the aggregate principal amount of securities to be purchased by the underwriters in the offering, which creates a short position for the underwriters. Covering transactions involve purchases of the securities in the open market after the distribution has been completed in order to cover short positions. Stabilizing transactions consist of certain bids or purchases of securities made for the purpose of preventing or retarding a decline in the market price of the securities while the offering is in progress.

The underwriters also may impose a penalty bid. This occurs when a particular underwriter repays to the underwriters a portion of the underwriting discount received by it because the representatives have repurchased Notes sold by or for the account of such underwriter in stabilizing or short covering transactions.

Any of these activities may cause the price of the Notes to be higher than the price that otherwise would exist in the open market in the absence of such transactions. These transactions may be affected in the over-the-counter market or otherwise and, if commenced, may be discontinued at any time without any notice relating thereto.

Electronic Offer, Sale and Distribution of Notes

The underwriters may make prospectuses available in electronic (PDF) format. A prospectus in electronic (PDF) format may be made available on a web site maintained by the underwriters, and the underwriters may distribute such prospectuses electronically. The underwriters may allocate a limited principal amount of the Notes for sale to their online brokerage customers.

Other Relationships

The underwriters and their affiliates have provided in the past to Ares and may provide from time to time in the future in the ordinary course of their business certain commercial banking, financial advisory, investment banking and other services to Ares and its affiliates and managed funds and Ares Capital or our portfolio companies for which they have received or will be entitled to receive separate fees. In particular, the underwriters or their affiliates may execute transactions with Ares Capital or on behalf of Ares Capital, Ares or any of our or their portfolio companies, affiliates and/or managed funds. In addition, the underwriters or their affiliates may act as arrangers, underwriters or placement agents for companies whose securities are sold to or whose loans are syndicated to Ares, Ares Capital or Ares Capital Management and its affiliates and managed funds.

Affiliates of the underwriters are limited partners of private investment funds affiliated with our investment adviser, Ares Capital Management LLC.

The underwriters or their affiliates may also trade in our securities, securities of our portfolio companies or other financial instruments related thereto for their own accounts or for the account of

Table of Contents

others and may extend loans or financing directly or through derivative transactions to Ares, Ares Capital, Ares Capital Management or any of the portfolio companies.

We may purchase securities of third parties from the underwriters or their affiliates after the offering. However, we have not entered into any agreement or arrangement regarding the acquisition of any such securities, and we may not purchase any such securities. We would only purchase any such securities if among other things we identified securities that satisfied our investment needs and completed our due diligence review of such securities.

After the date of this prospectus supplement, the underwriters and their affiliates may from time to time obtain information regarding specific portfolio companies or us that may not be available to the general public. Any such information is obtained by the underwriters and their affiliates in the ordinary course of its business and not in connection with the offering of the Notes. In addition, after the offering period for the sale of our Notes, the underwriters or their affiliates may develop analyses or opinions related to Ares, Ares Capital or our portfolio companies and buy or sell interests in one or more of our portfolio companies on behalf of their proprietary or client accounts and may engage in competitive activities. There is no obligation on behalf of these parties to disclose their respective analyses, opinions or purchase and sale activities regarding any portfolio company or regarding Ares Capital to our noteholders or any other persons.

A portion of the proceeds of this offering may be used to repay or repurchase outstanding indebtedness under our Revolving Credit Facility. Affiliates of certain of the underwriters serve as lenders under our credit facilities (including the Revolving Credit Facility) and are also lenders to private investment funds managed by Ivy Hill Asset Management L.P., our portfolio company. Accordingly, affiliates of the underwriters may receive a portion of the proceeds of this offering. Certain of the underwriters and their affiliates were underwriters in connection with our initial public offering and our subsequent common stock offerings and rights offering, for which they received customary fees.

Frank E. O'Bryan, one of our independent directors, is a stockholder of the publicly traded parent company of one of the underwriters of this offering. As a result, Mr. O'Bryan may be considered an "interested person" of the Company during the pendency of this offering under relevant rules of the Investment Company Act.

The principal business address of Banc of America Securities LLC is One Bryant Park, New York, NY 10036. The principal business address of Morgan Stanley & Co. Incorporated is 1585 Broadway, New York, NY 10036. The principal business address of UBS Securities LLC is 677 Washington Boulevard, Stamford, CT 06901. The principal business address of Wells Fargo Securities, LLC is 301 S. College Street, Charlotte, NC 28288.

Other Jurisdictions

Other than in the United States, no action has been taken by us or the underwriters that would permit a public offering of the Notes offered by this prospectus supplement in any jurisdiction where action for that purpose is required. The Notes offered by this prospectus supplement may not be offered or sold, directly or indirectly, nor may this prospectus supplement or any other offering material or advertisements in connection with the offer and sale of any such Notes be distributed or published in any jurisdiction, except under circumstances that will result in compliance with the applicable rules and regulations of that jurisdiction. Persons into whose possession this prospectus supplement comes are advised to inform themselves about and to observe any restriction relating to the offering and the distribution of this prospectus supplement. This prospectus supplement and the accompanying prospectus do not constitute an offer to sell or a solicitation of an offer to buy the Notes offered by this prospectus supplement and the accompanying prospectus in any jurisdiction in which such an offer or a solicitation is unlawful.

Table of Contents

LEGAL MATTERS

Certain legal matters in connection with the offering will be passed upon for us by Proskauer Rose LLP, Los Angeles, California, Sutherland Asbill & Brennan LLP, Washington, D.C. and Venable LLP, Baltimore, Maryland. Proskauer Rose LLP has from time to time represented the underwriters, Ares and Ares Capital Management on unrelated matters. Certain legal matters in connection with the offering will be passed upon for the underwriters by Fried, Frank, Harris, Shriver & Jacobson LLP, New York, New York.

S-23

Table of Contents

PROSPECTUS

\$1,500,000,000

Common Stock
Preferred Stock
Debt Securities
Subscription Rights
Warrants

Ares Capital Corporation is a specialty finance company that is a closed-end, non-diversified management investment company incorporated in Maryland. We have elected to be regulated as a business development company under the Investment Company Act of 1940. Our investment objective is to generate both current income and capital appreciation through debt and equity investments. We invest primarily in first and second lien senior loans and mezzanine debt, which in some cases includes an equity component. To a lesser extent, we also make equity investments.

We are externally managed by Ares Capital Management LLC, an affiliate of Ares Management LLC, a global alternative asset manager and a Securities and Exchange Commission ("SEC") registered investment adviser with approximately \$37 billion of total committed capital under management as of June 30, 2010. Ares Operations LLC, an affiliate of Ares Management LLC, provides the administrative services necessary for us to operate.

Our common stock is traded on The NASDAQ Global Select Market under the symbol "ARCC." On September 30, 2010, the last reported sales price of our common stock on The NASDAQ Global Select Market was \$15.65 per share. The net asset value per share of our common stock at June 30, 2010 (the last date prior to the date of this prospectus on which we determined net asset value) was \$14.11.

Investing in our securities involves risks that are described in the "Risk Factors" section beginning on page 25 of this prospectus, including the risk of leverage.

We may offer, from time to time, in one or more offerings or series, up to \$1,500,000,000 of our common stock, preferred stock, debt securities, subscription rights to purchase shares of our common stock, preferred stock or debt securities, separately or as units comprised of any combination of the foregoing, which we refer to, collectively, as the "securities." The preferred stock, debt securities, subscription rights and warrants offered hereby may be convertible or exchangeable into shares of our common stock. The securities may be offered at prices and on terms to be described in one or more supplements to this prospectus. In the event we offer common stock, the offering price per share of our common stock less any underwriting commissions or discounts will generally not be less than the net asset value per share of our common stock at the time we make the offering. However, we may issue shares of our common stock pursuant to this prospectus at a price per share that is less than our net asset value per share (a) in connection with a rights offering to our existing stockholders, (b) with the prior approval of the majority of our common stockholders or (c) under such circumstances as the SEC may permit. This prospectus and the accompanying prospectus supplement concisely provide important information about us that you should know before investing in our securities. Please read this prospectus and the accompanying prospectus supplement before you invest and keep it for future reference. We file annual, quarterly and current reports, proxy statements and other information with the SEC. This information is available free of charge by calling us collect at (310) 201-4200 or on our website at www.arescapitalcorp.com. The SEC also maintains a website at www.sec.gov that contains such information.

Neither the SEC nor any state securities commission has approved or disapproved of these securities or determined if this prospectus is truthful or complete. Any representation to the contrary is a criminal offense.

This prospectus may not be used to consummate sales of securities unless accompanied by a prospectus supplement.

The date of this prospectus is October 8, 2010.

Table of Contents

You should rely only on the information contained in this prospectus and the accompanying prospectus supplement. We have not authorized any other person to provide you with different information. If anyone provides you with different or inconsistent information, you should not rely on it. We are not making an offer to sell these securities in any jurisdiction where the offer or sale is not permitted. You should assume that the information appearing in this prospectus and the accompanying prospectus supplement is accurate only as of the date on the front cover of this prospectus and the accompanying prospectus supplement, as applicable. Our business, financial condition, results of operations and prospects may have changed since that date.

TABLE OF CONTENTS

D	Page
Prospectus Summary The Company	1
Offerings	12
	<u>13</u>
Fees and Expenses Selected Condensed Consolidated Financial Data of Area Conital	15 10
Selected Condensed Consolidated Financial Data of Ares Capital Unavolited Selected Pro Forms Condensed Consolidated Statements of Operations	19 23
Unaudited Selected Pro Forma Condensed Consolidated Statements of Operations Unaudited Pro Forma Pro Share Date	<u>23</u>
Unaudited Pro Forma Per Share Data	24 25 50 51 56
Risk Factors	<u>23</u>
Forward-Looking Statements Heavy lited Pro-Forma Condensed Consolidated Statements of Occasions	<u>50</u>
Unaudited Pro Forma Condensed Consolidated Statements of Operations	<u>51</u>
Use of Proceeds Discourse of Control of Con	<u>30</u>
Price Range of Common Stock and Distributions	<u>57</u>
Ratios of Earnings to Fixed Charges	59 60
Management's Discussion and Analysis of Financial Condition and Results of Operations	<u>60</u>
Senior Securities Description:	<u>94</u>
Business Description:	<u>96</u>
Portfolio Companies	<u>112</u>
Management Control Delicities and D	<u>126</u>
Certain Relationships and Related Transactions	<u>151</u>
Control Persons and Principal Stockholders	<u>153</u>
Determination of Net Asset Value	<u>154</u>
Dividend Reinvestment Plan	156
Certain Material U.S. Federal Income Tax Considerations	<u>158</u>
Description of Securities	<u>168</u>
Description of Our Capital Stock	<u>168</u>
Sales of Common Stock Below Net Asset Value	<u>176</u>
Issuance of Warrants or Securities to Subscribe For or Convertible Into Shares of Our Common Stock	<u>181</u>
Description of Our Preferred Stock	<u>182</u>
Description of Our Subscription Rights	<u>183</u>
Description of Our Warrants	<u>184</u>
Description of Our Debt Securities	<u>186</u>
Regulation	<u>198</u>
Custodian, Transfer and Dividend Paying Agent and Registrar	<u>204</u>
Brokerage Allocation and Other Practices	<u>204</u>
Plan of Distribution	<u>205</u>
<u>Legal Matters</u>	<u>207</u>
Independent Registered Public Accounting Firm	<u>207</u>
Available Information	<u>207</u>
Financial Statements	<u>F-1</u>
<u>;</u>	

Table of Contents

ABOUT THIS PROSPECTUS

This prospectus is part of a registration statement that we have filed with the SEC, using the "shelf" registration process. Under the shelf registration process, we may offer, from time to time, in one or more offerings or series, up to \$1,500,000,000 of our common stock, preferred stock, debt securities, subscription rights to purchase shares of our common stock or warrants representing rights to purchase shares of our common stock, preferred stock or debt securities, separately or as units comprised of any combination of the foregoing, on terms to be determined at the time of the offering. The securities may be offered at prices and on terms described in one or more supplements to this prospectus. This prospectus provides you with a general description of the securities that we may offer. Each time we use this prospectus to offer securities, we will provide a prospectus supplement that will contain specific information about the terms of that offering. The prospectus supplement may also add, update or change information contained in this prospectus. Please carefully read this prospectus and the prospectus supplement together with any exhibits and the additional information described under the headings "Available Information" and "Risk Factors" before you make an investment decision.

ii

Table of Contents

PROSPECTUS SUMMARY

This summary highlights some of the information contained elsewhere in this prospectus. It is not complete and may not contain all of the information that you may want to consider. You should read carefully the more detailed information set forth under "Risk Factors" and the other information included in this prospectus. Except where the context suggests otherwise, the terms "we," "us," "our," "the Company" and "Ares Capital" refer to Ares Capital Corporation and its consolidated subsidiaries; "Ares Capital Management" or "the investment adviser" refers to Ares Capital Management LLC; "Ares Operations" refers to Ares Operations LLC; and "Ares" refers to Ares Partners Management Company LLC ("APMC") and its affiliated companies (other than portfolio companies of its affiliated funds), including Ares Management LLC, which we refer to separately as "Ares Management."

As described in more detail below, we consummated the acquisition (the "Allied Acquisition") of Allied Capital Corporation ("Allied Capital") on April 1, 2010. Other than as set forth in the pro forma financial information or otherwise specifically set forth herein, financial information presented herein for and as of periods ending on or prior to March 31, 2010 does not include any information in respect of Allied Capital. In addition, other than as set forth in the pro forma financial information or otherwise specifically set forth herein, financial information for the six months ended June 30, 2010, including, without limitation, with respect to the Company's consolidated statements of operations, stockholders' equity and cash flows, only includes results attributable to Allied Capital for the period beginning April 1, 2010.

THE COMPANY

Ares Capital, a Maryland corporation, is a specialty finance company that is a closed-end, non-diversified management investment company. We have elected to be regulated as a business development company, or a "BDC," under the Investment Company Act of 1940, or the "Investment Company Act." We were founded on April 16, 2004, were initially funded on June 23, 2004 and completed our initial public offering on October 8, 2004. We are one of the largest BDCs with approximately \$12 billion of total committed capital under management as of June 30, 2010, including available debt capacity (subject to leverage restrictions), funds co-managed by us and funds managed or sub-managed by our wholly owned portfolio company, Ivy Hill Asset Management, L.P. ("IHAM").

Ares Capital's investment objective is to generate both current income and capital appreciation through debt and equity investments. We invest primarily in U.S. middle market companies, where we believe the supply of primary capital is limited and the investment opportunities are most attractive. However, we may from time to time invest in larger companies. In this prospectus, we generally use the term "middle market" to refer to companies with annual EBITDA between \$10 million and \$250 million. As used herein, EBITDA represents net income before net interest expense, income tax expense, depreciation and amortization.

On April 1, 2010, we consummated the Allied Acquisition in an all stock merger whereby each existing share of common stock of Allied Capital was exchanged for 0.325 shares of our common stock. The Allied Acquisition was valued at approximately \$908 million as of April 1, 2010. In connection therewith, we issued approximately 58.5 million shares of our common stock to Allied Capital's then-existing stockholders, thereby resulting in our then-existing stockholders owning approximately 69% of the combined company and the then-existing Allied Capital stockholders owning approximately 31% of the combined company. See "Risk Factors Risks Relating to Our Business We may be unable to realize the benefits anticipated by the Allied Acquisition, including estimated cost savings and synergies, or it may take longer than anticipated to achieve such benefits" for a description of the risks that the Company may face as a result of the Allied Acquisition.

We invest primarily in first and second lien senior loans and mezzanine debt, which in some cases includes an equity component. First and second lien senior loans generally are senior debt instruments that rank ahead of subordinated debt of a given portfolio company. These loans also have

1

Table of Contents

the benefit of security interests on the assets of the portfolio company, which may rank ahead of or be junior to other security interests. Mezzanine debt is subordinated to senior loans and is generally unsecured. Our investments have ranged between \$20 million and \$200 million each, although the investment sizes may be more or less than the targeted range. Our investment sizes are expected to grow with our capital availability.

To a lesser extent, we also make equity investments, which have generally been non-control equity investments of less than \$20 million (usually in conjunction with a concurrent loan investment). However, we may increase the size or nature of these investments. Also, as a result of the Allied Acquisition, Allied Capital's equity investments, including equity investments larger than those we have historically made and controlled portfolio company equity investments, became part of our portfolio. We intend to actively seek opportunities over time to dispose of certain of these investments and rotate them into higher-yielding first and second lien senior loans and mezzanine debt investments. However, there can be no assurance that this strategy will be successful. For risks relating to these investments, see "Risk Factors Risks Relating to Our Investments in equity securities involve a substantial degree of risk."

The proportion of these investments will change over time given our views on, among other things, the economic and credit environment we are operating in. In connection with our investing activities, we may make commitments with respect to indebtedness or securities of a potential portfolio company substantially in excess of our final investment. In such situations, while we may initially agree to fund up to a certain dollar amount of an investment, we may syndicate a portion of such amount to third parties, such that we make a smaller investment than what was reflected in our original commitment.

The first and second lien senior loans generally have stated terms of three to 10 years and the mezzanine debt investments generally have stated terms of up to 10 years, but the expected average life of such first and second lien loans and mezzanine debt is generally between three and seven years. However, we may invest in securities with any maturity or duration. The debt that we invest in typically is not initially rated by any rating agency, but we believe that if such investments were rated, they would be below investment grade (rated lower than "Baa3" by Moody's Investors Service, lower than "BBB-" by Fitch Ratings or lower than "BBB-" by Standard & Poor's). We may invest without limit in debt of any rating, as well as debt that has not been rated by any nationally recognized statistical rating organization.

We believe that our investment adviser, Ares Capital Management, is able to leverage Ares' current investment platform, resources and existing relationships with financial sponsors, financial institutions, hedge funds and other investment firms to provide us with attractive investments. In addition to deal flow, the Ares investment platform assists our investment adviser in analyzing, structuring and monitoring investments. Ares has been in existence for more than 12 years and its senior principals have an average of over 20 years experience investing in senior loans, high yield bonds, mezzanine debt and private equity securities. The Company has access to the Ares staff of approximately 140 investment professionals and approximately 190 administrative professionals employed by Ares who provide assistance in accounting, legal, compliance, operations, technology and investor relations.

While our primary focus is to generate current income and capital appreciation through investments in first and second lien senior loans and mezzanine debt and, to a lesser extent, equity securities of eligible portfolio companies, we also may invest up to 30% of our portfolio in opportunistic investments of non-eligible portfolio companies. Specifically, as part of this 30% basket, we may invest in debt of middle market companies located outside of the United States, in investment funds that are operating pursuant to certain exceptions to the Investment Company Act, in advisers to similar investment funds and in debt and equity of public companies that do not meet the definition of

Table of Contents

eligible portfolio companies because their market capitalization of publicly traded equity securities exceeds the levels provided for in the Investment Company Act. We expect that these public companies generally will have debt that may be non-investment grade. From time to time we may also invest in high yield bonds, which, depending on the issuer, may or may not be included in this 30% basket.

We and GE Commercial Finance Investment Advisory Services LLC also co-manage an unconsolidated senior debt fund: the Senior Secured Loan Fund LLC (formerly known as the Unitranche Fund LLC), or the "Senior Secured Loan Fund."

We also manage an unconsolidated fund, AGILE Fund I, LLC (the "AGILE Fund"), and our wholly owned subsidiary A.C. Corporation manages three unconsolidated loan funds: Emporia Preferred Funding I, Ltd., Emporia Preferred Funding II, Ltd. and Emporia Preferred Funding III, Ltd. (collectively, the "Emporia Funds").

In addition, we have made investments in our portfolio company, IHAM, which manages five unconsolidated senior debt funds, Ivy Hill Middle Market Credit Fund, Ltd. ("Ivy Hill I"), Ivy Hill Middle Market Credit Fund II, Ltd. ("Ivy Hill II"), Ivy Hill Senior Debt Fund, L.P. and related vehicles ("Ivy Hill SDF" and, together with Ivy Hill I and Ivy Hill II, the "Ivy Hill Funds"), and Knightsbridge CLO 2007-1, Ltd. and Knightsbridge CLO 2008-1, Ltd. (the "Knightsbridge Funds"), and serves as the sub-adviser/sub-manager for four others: CoLTS 2005-1 Ltd., CoLTS 2005-2 Ltd. and CoLTS 2007-1 Ltd., or collectively, the "CoLTS Funds," and FirstLight Funding I, Ltd., or "FirstLight." As of June 30, 2010, IHAM had total committed capital under management of over \$2.9 billion, which includes approximately \$0.3 billion of capital committed by Ares Capital.

About Ares

Founded in 1997, Ares is a global alternative asset manager and SEC registered investment adviser with approximately \$37 billion of total committed capital under management and over 330 employees as of June 30, 2010.

Ares specializes in originating and managing assets in both the leveraged finance and private equity markets. Ares' leveraged finance activities include the origination, acquisition and management of senior loans, high yield bonds, mezzanine debt and special situation investments. Ares' private equity activities focus on providing flexible, junior capital to middle market companies. Ares has the ability to invest across a capital structure, from senior floating rate debt to common equity. This flexibility, combined with Ares' "buy and hold" philosophy, enables Ares to structure an investment to meet the specific needs of a company rather than the less flexible demands of the public markets.

Ares is comprised of the following groups:

Private Debt Group. The Ares Private Debt Group manages the assets of Ares Capital, Ares Credit Strategies Fund II, L.P. and Ares' private debt middle market financing business in Europe, Ares Capital Europe ("ACE"), which together had approximately \$13 billion of committed capital under management as of June 30, 2010. The Private Debt Group focuses primarily on non-syndicated first and second lien senior loans and mezzanine debt, which in some cases may include an equity component. The Private Debt Group also makes equity investments in private middle market companies, usually in conjunction with loans.

Capital Markets Group. The Ares Capital Markets Group manages approximately \$18 billion of committed capital as of June 30, 2010 through a variety of funds and investment vehicles, focusing primarily on syndicated senior secured loans, high yield bonds, distressed debt, other liquid fixed income investments and other publicly traded debt securities.

Table of Contents

Private Equity Group. The Ares Private Equity Group manages approximately \$6 billion of committed capital as of June 30, 2010, primarily through Ares Corporate Opportunities Fund L.P., Ares Corporate Opportunities Fund II, L.P. and Ares Corporate Opportunities Fund III, L.P. (collectively referred to as "ACOF"). ACOF generally makes private equity investments in amounts substantially larger than the private equity investments anticipated to be made by the Company. In particular, the Private Equity Group generally focuses on control-oriented equity investments in under-capitalized companies or companies with capital structure issues.

Ares' senior principals have been working together as a group for many years and have an average of over 20 years of experience in leveraged finance, private equity, distressed debt, investment banking and capital markets. They are backed by a large team of highly disciplined professionals. Ares' rigorous investment approach is based upon an intensive, independent financial analysis, with a focus on preservation of capital, diversification and active portfolio management. These fundamentals underlie Ares' investment strategy and have resulted in large pension funds, banks, insurance companies, endowments and high net worth individuals investing in Ares' funds.

Ares Capital Management

Ares Capital Management, our investment adviser, is served by a dedicated origination and transaction development team of approximately 65 investment professionals led by the senior partners of Ares Capital Management: Michael Arougheti, Eric Beckman, Kipp deVeer, Mitchell Goldstein and Michael Smith. Ares Capital Management leverages off of Ares' entire investment platform and benefits from the significant capital markets, trading and research expertise of Ares' investment professionals. Ares funds currently hold over 1,000 investments in over 30 different industries. Ares Capital Management's investment committee has nine members, including the senior partners of Ares Capital Management and certain Senior Partners of Ares' Capital Markets Group, Private Equity Group and the Managing Director of ACE.

MARKET OPPORTUNITY

We believe there are opportunities for us to invest in middle market companies for the following reasons:

We believe that the dislocation in the credit markets in recent years has resulted in reduced competition, a widening of interest spreads, increased fees and generally more conservative capital structures and deal terms. Although secondary loan prices have rebounded from historic lows, attractive opportunities to purchase debt in the secondary market continue to exist in certain situations.

We believe that many senior lenders have, in recent years, de-emphasized their service and product offerings to middle market businesses in favor of lending to large corporate clients and managing capital markets transactions. In addition, commercial and investment banks are severely limited in their ability to underwrite new financings as they seek to replenish their capital bases and reduce leverage, resulting in opportunities for alternative funding sources.

We believe there is increased demand among private middle market companies for primary capital. Many middle market firms have faced increased difficulty raising debt in the capital markets, as commercial and investment banks are capital-constrained and largely unable to underwrite and syndicate bank loans and high yield securities, particularly for middle market issuers.

Table of Contents

We believe there is a large pool of uninvested private equity capital for middle market companies. We expect private equity firms will seek to leverage their investments by combining equity capital with senior secured loans and mezzanine debt from other sources.

We believe that as of the date of this prospectus, the recent economic downturn has resulted (and will continue to result) in defaults and covenant breaches by middle market companies, which will require new junior capital to shore up liquidity or provide new capital through restructuring.

A high volume of senior secured and high yield debt was originated in the calendar years 2004 through 2007 and will come due in the near term and, accordingly, we believe that new financing opportunities will increase as many leveraged companies seek to refinance in the near term.

COMPETITIVE ADVANTAGES

We believe that we have the following competitive advantages over other capital providers to middle market companies:

Existing Investment Platform

As of June 30, 2010, Ares managed approximately \$37 billion of total committed capital under management in the related asset classes of non-syndicated first and second lien senior loans, syndicated loans, high yield bonds, mezzanine debt and private equity. We believe Ares' current investment platform provides a competitive advantage in terms of access to origination and marketing activities and diligence for Ares Capital. Specifically, the Ares platform provides the Company an advantage through its deal flow generation and investment evaluation process. Ares' asset management platform also provides additional market information, company knowledge and industry insight that benefit the investment and due diligence process. Ares' professionals maintain extensive financial sponsor and intermediary relationships, which provide valuable insight and access to transactions and information.

Seasoned Management Team

Ares' senior professionals have an average of over 20 years of experience in leveraged finance, including substantial experience in investing in leveraged loans, high yield bonds, mezzanine debt, distressed debt and private equity securities. Ares Capital Management's investment professionals and members of its investment committee also have significant experience investing across market cycles. As a result of Ares' extensive investment experience and the history of its seasoned management team, Ares has developed a strong reputation across U.S. and European capital markets. We believe that Ares' long history in the leveraged loan market and the extensive experience of the principals investing across market cycles provides Ares Capital Management with a competitive advantage in identifying, investing in, and managing a portfolio of investments in middle market companies.

Experience and Focus on Middle Market Companies

Ares has historically focused on investments in middle market companies and we benefit from this experience. In sourcing and analyzing deals, our investment adviser uses Ares' extensive network of relationships with intermediaries focused on middle market companies, including management teams, members of the investment banking community, private equity groups and other investment firms with whom Ares has long relationships. We believe this network enables us to attract well-positioned prospective portfolio company investments. Our investment adviser works closely with the Ares investment professionals, who oversee a portfolio of investments in over 1,000 companies and provide access to an extensive network of relationships and insights into industry trends and the state of the capital markets.

Table of Contents

Disciplined Investment Philosophy

In making its investment decisions, our investment adviser has adopted Ares' long-standing, consistent credit-based investment approach that was developed over 19 years ago by its founders. Specifically, Ares Capital Management's investment philosophy, portfolio construction and portfolio management involve an assessment of the overall macroeconomic environment, financial markets and company-specific research and analysis. Its investment approach emphasizes capital preservation, low volatility and minimization of downside risk. In addition to engaging in extensive due diligence from the perspective of a long-term investor, Ares Capital Management's approach seeks to reduce risk in investments by focusing on:

businesses with strong franchises and sustainable competitive advantages;
industries with positive long-term dynamics;
cash flows that are dependable and predictable;
management teams with demonstrated track records and economic incentives;
rates of return commensurate with the perceived risks; and
securities or investments that are structured with protective terms and covenants.

Extensive Industry Focus

We concentrate our investing activities in industries with a history of predictable and dependable cash flows and in which the Ares investment professionals have had extensive investment experience. Since its inception in 1997, Ares investment professionals have invested in over 30 different industries. Ares investment professionals have developed long-term relationships with management teams and management consultants in these industries and have accumulated substantial information and identified potential trends within these industries. The experience of Ares' investment professionals investing across these industries throughout various stages of the economic cycle provides our investment adviser with access to market insights and investment opportunities.

Flexible Transaction Structuring

We are flexible in structuring investments, including the types of securities in which we invest and the terms associated with such investments. Our investment adviser and its affiliates have extensive experience investing in a wide variety of securities for leveraged companies with a diverse set of terms and conditions. We believe this approach and experience enables our investment adviser to identify attractive investment opportunities throughout economic cycles and across a company's capital structure so we can make investments consistent with our stated investment objective and preserve principal while seeking appropriate risk adjusted returns. In addition, we have the ability to provide "one stop" financing with the ability to invest capital across the balance sheet and hold and syndicate larger investments than many of our competitors. The ability to underwrite, syndicate and hold larger investments benefits our stockholders by (a) potentially increasing net income and earnings through syndication, (b) increasing originated deal flow flexibility, (c) broadening market relationships and deal flow, (d) allowing us to optimize our portfolio composition and (e) allowing us to provide capital to middle market companies, which we believe currently have limited access to capital from traditional lending sources. We believe that the ability to provide capital at every level provides a strong value proposition to middle market borrowers and our senior debt capabilities provide superior deal origination and relative value analysis capabilities compared to traditional "mezzanine only" lenders.

Table of Contents

Broad Origination Strategy

Our investment adviser focuses on self-originating most of our investments by identifying a broad array of investment opportunities across multiple channels. It also leverages off of the extensive relationships of the broader Ares platform, including relationships with the companies in the funds managed by IHAM, to identify investment opportunities. We believe that this allows for asset selectivity and that there is a significant relationship between proprietary deal origination and credit performance. We believe that our focus on generating proprietary deal flow and lead investing also gives us greater control over capital structure, deal terms, pricing and documentation and provides us with the ability to actively manage our investments. Moreover, by leading the investment process, our investment adviser is often able to secure controlling positions in credit tranches, thereby providing additional control in investment outcomes. Our investment adviser also has originated substantial proprietary deal flow from middle market intermediaries, which often allows us to act as the sole or principal source of institutional capital to the borrower.

OPERATING AND REGULATORY STRUCTURE

Our investment activities are managed by Ares Capital Management and supervised by our board of directors, a majority of whom are independent of Ares and its affiliates. Ares Capital Management is an investment adviser that is registered under the Investment Advisers Act of 1940, or the "Advisers Act." Under our amended and restated investment advisory and management agreement, referred to herein as our "investment advisory and management agreement," we have agreed to pay Ares Capital Management an annual base management fee based on our total assets, as defined under the Investment Company Act (other than cash and cash equivalents but including assets purchased with borrowed funds), and an incentive fee based on our performance. See "Management Investment Advisory and Management Agreement."

As a BDC, we are required to comply with certain regulatory requirements. While we are permitted to finance investments using debt, our ability to use debt is limited in certain significant respects. See "Regulation." We have elected to be treated for U.S. federal income tax purposes as a regulated investment company, or a "RIC," under Subchapter M of the Internal Revenue Code of 1986, or the "Code." See "Certain Material U.S. Federal Income Tax Considerations."

MARKET CONDITIONS

Due to volatility in global markets, the availability of capital and access to capital markets has been limited over the last two years. We have responded to constraints on raising new capital by pursuing other avenues of liquidity and growth, such as adjusting the pace of our investments, becoming more selective in evaluating investment opportunities, pursuing asset sales, developing our third-party asset management capabilities and/or reinvesting the proceeds from sales of lower yielding investments into higher yielding investments. We also intend to continue pursuing opportunities to manage third-party funds. As the global liquidity situation and market conditions evolve, we will continue to monitor and adjust our approach to funding accordingly. However, given the unprecedented nature of the volatility in the global markets, there can be no assurances that these activities will be successful. While levels of market disruption and volatility have improved, there can be no assurance that they will not worsen. If they do, we could face materially higher financing costs. Consequently, our operating strategy could be materially and adversely affected.

Consistent with the volatile market conditions of the general economy, during 2008 and much of 2009, the stocks of BDCs as an industry traded at near historic lows as a result of concerns over liquidity, credit quality, leverage restrictions and distribution requirements. As a result of this market volatility, several of our peers are no longer active in the market and are winding down their investments, have defaulted on their indebtedness and/or have decreased their distributions to

Table of Contents

stockholders. While market conditions have improved, we cannot assure you that the market pressures we face will not have a material adverse effect on our business, financial condition and results of operations.

See "Risk Factors Risks Relating to Our Business Capital markets have recently been in a period of disruption and instability. These market conditions have materially and adversely affected debt and equity capital markets in the United States, which has had, and may in the future have, a negative impact on our business and operations."

ACQUISITION OPPORTUNITIES

We believe that the dislocation in the credit markets has created compelling risk adjusted returns in both the primary and secondary markets. Further, the current dislocation and illiquidity in the credit markets has also increased the likelihood of further consolidation in our industry. To that end, over the past 12-18 months we and our portfolio company IHAM have evaluated (and expect to continue to evaluate in the future) a number of potential strategic acquisition opportunities, including acquisitions of:

asset portfolios;

contracts to manage collateralized loan obligation, or "CLO," vehicles and other investment vehicles;

other private and public finance companies or asset managers; and

selected secondary market assets.

For example, in June 2009 our portfolio company IHAM completed the acquisition of contracts to sub-manage approximately \$770 million of middle market loan assets in three CLO vehicles managed by affiliates of Wells Fargo & Company. IHAM also acquired certain equity interests in these three CLOs. On October 30, 2009, we completed our acquisition of Allied Capital's interests in the Senior Secured Loan Fund for \$165 million in cash and on December 29, 2009, we made an incremental investment in IHAM to facilitate its acquisition of Allied Capital's management rights in respect of, and interests in, Ivy Hill SDF for approximately \$33 million in cash. On March 24, 2010, we made an incremental investment in IHAM to facilitate its acquisition of Allied Capital's management rights in respect of, and a portion of its interests in, the Knightsbridge Funds. We also acquired interests in the Knightsbridge Funds. Finally, on April 1, 2010, we consummated the Allied Acquisition, becoming the largest business development company measured by market capitalization and total portfolio companies under management as of June 30, 2010. For further discussion on these transactions, see "Management's Discussion and Analysis of Financial Condition and Results of Operations Allied Acquisition" and "Business Investments."

We and our portfolio company IHAM have been and from time to time engage in discussions with counterparties in respect of various potential strategic acquisition and investment transactions, including potential acquisitions of other finance companies. Some of these transactions could be material to our business and, if consummated, could be difficult to integrate, result in increased leverage or dilution and/or subject us to unexpected liabilities. However, none of these discussions has progressed to the point where the consummation of any such transaction could be deemed to be probable or reasonably certain as of the date of this prospectus. Consummation of any such transaction will be subject to completion of due diligence, finalization of key business and financial terms (including price) and negotiation of final definitive documentation as well as a number of other factors and conditions including, without limitation, the approval of our board of directors (after having determined that such transaction is in the best interest of our stockholders), any required third party consents and, in certain cases, the approval of our stockholders. We cannot predict how quickly the terms of any such transaction could be finalized, if at all. Accordingly, there can be no assurance that

Table of Contents

definitive documentation for any such transaction would be executed or even if executed, that any such transaction will be consummated. In connection with evaluating potential strategic acquisition and investment transactions, we have, and may in the future, incur significant expenses for the evaluation and due diligence investigation of these potential transactions.

LIQUIDITY

We are party to a senior secured revolving credit facility (as amended and restated, the "Revolving Credit Facility") that provides for up to \$810.0 million (and, to the extent we fully exercise the "accordion" feature of this facility, \$1.05 billion) of borrowings. The Revolving Credit Facility expires on January 22, 2013.

In addition, our wholly owned subsidiary Ares Capital CP Funding LLC ("Ares Capital CP") is party to a revolving facility (as amended, the "CP Funding Facility"), which, as amended, currently provides for up to \$400.0 million of borrowings. The CP Funding Facility expires on January 22, 2013 (with two one year extension options, subject to mutual consent).

We use the term "Facilities" to refer to the Revolving Credit Facility and the CP Funding Facility.

In July 2006, through ARCC Commercial Loan Trust 2006 ("ARCC CLO"), we completed a \$400.0 million debt securitization referred to herein as the "Debt Securitization" and issued approximately \$314.0 million principal amount of asset-backed notes (including \$50.0 million revolving notes, \$27.0 million of which were drawn down as of September 30, 2010), which we refer to as the "CLO Notes," to third parties that are secured by a pool of middle market loans that were purchased or originated by the Company. We serve as the servicer to ARCC CLO. The CLO Notes mature on December 20, 2019.

On April 1, 2010, as part of the Allied Acquisition, we assumed all of Allied Capital's outstanding debt obligations, including Allied Capital's publicly issued unsecured notes: the 6.625% Notes due on July 15, 2011 (the "2011 Notes"), the 6.000% Notes due on April 1, 2012 (the "2012 Notes") and the 6.875% Notes due on April 15, 2047 (the "2047 Notes" and, together with the 2011 Notes and the 2012 Notes, the "Unsecured Notes").

As of September 30, 2010, we had \$431.0 million outstanding under the Revolving Credit Facility and \$283.4 million outstanding under the CP Funding Facility. As of September 30, 2010, we also had outstanding \$177.2 million of CLO Notes that mature on December 20, 2019 and had outstanding \$632.6 million (principal amount of \$691.8 million) of Unsecured Notes as follows: \$294.3 million (principal amount of \$300.6 million) of 2011 Notes, \$157.5 million (principal amount of \$161.2 million) of 2012 Notes and \$180.7 million (principal amount of \$230.0 million) of 2047 Notes. See "Management's Discussion and Analysis of Financial Condition and Results of Operations Financial Condition, Liquidity and Capital Resources."

RISK FACTORS

Investing in Ares Capital involves risks. The following is a summary of certain risks that you should carefully consider before investing in our securities. In addition, see "Risk Factors" beginning on page 25 for a more detailed discussion of the factors you should carefully consider before deciding to invest in our securities.

Risks Relating to Our Business

Capital markets have recently been in a period of disruption and instability. These market conditions have materially and adversely affected debt and equity capital markets in the

Table of Contents

United States, which has had, and may in the future have, a negative impact on our business and operations.

A failure on our part to maintain our status as a BDC would significantly reduce our operating flexibility.

We are dependent upon Ares Capital Management's key personnel for our future success and upon their access to Ares' investment professionals.

Our financial condition and results of operations depend on our ability to manage future growth effectively.

We may be unable to realize the benefits anticipated by the Allied Acquisition, including estimated cost savings and synergies, or it may take longer than anticipated to achieve such benefits.

Our ability to grow depends on our ability to raise capital.

Regulations governing our operation as a BDC affect our ability to, and the way in which we, raise additional capital.

We borrow money, which magnifies the potential for gain or loss on amounts invested and may increase the risk of investing with us.

In addition to regulatory requirements that restrict our ability to raise capital, the Facilities, the CLO Notes and the Unsecured Notes contain various covenants which, if not complied with, could accelerate repayment under the Facilities, the CLO Notes and the Unsecured Notes, thereby materially and adversely affecting our liquidity, financial condition and results of operations.

Our credit ratings may change and as a result the cost and flexibility under our debt instruments may change.

We operate in a highly competitive market for investment opportunities.

We may be subject to certain corporate-level taxes regardless of whether we continue to qualify as a RIC.

We may have difficulty paying our required distributions under applicable tax rules if we recognize income before or without receiving cash representing such income.

We may in the future determine to fund a portion of our investments with preferred stock, which would magnify the potential for gain or loss and the risks of investing in us in the same way as our borrowings.

We are exposed to risks associated with changes in interest rates.

Many of our portfolio investments are not publicly traded and, as a result, there is uncertainty as to the value of our portfolio investments.

The lack of liquidity in our investments may adversely affect our business.

We may experience fluctuations in our quarterly results.

There are significant potential conflicts of interest that could impact our investment returns.

Changes in laws or regulations governing our operations or the operations of our portfolio companies, changes in the interpretation thereof or newly enacted legislation and regulations, such as the Dodd-Frank Act, and any failure by us or our portfolio companies

10

Table of Contents

to comply with these laws or regulations, could require changes to certain business practices of us or our portfolio companies, negatively impact the operations, cash flows or financial condition of us or our portfolio companies, impose additional costs on us or our portfolio companies or otherwise adversely affect our business or the business of our portfolio companies.

Our investment adviser's liability is limited under the investment advisory and management agreement, and we are required to indemnify our investment adviser against certain liabilities, which may lead our investment adviser to act in a riskier manner on our behalf than it would when acting for its own account.

We may be obligated to pay our investment adviser incentive compensation even if we incur a loss.

We may not replicate Ares' historical success and our ability to enter into transactions with Ares and our other affiliates is restricted.

Risks Relating to Our Investments

Price declines and illiquidity in the corporate debt markets have adversely affected, and may in the future adversely affect, the fair value of our portfolio investments, reducing our net asset value through increased net unrealized depreciation.

Economic recessions or downturns could impair our portfolio companies and harm our operating results.

Investments in privately held middle market companies involve significant risks.

Our debt investments may be risky, and we could lose all or part of our investment.

Investments in equity securities involve a substantial degree of risk.

There may be circumstances where our debt investments could be subordinated to claims of other creditors or we could be subject to lender liability claims.

Our portfolio companies may incur debt or issue equity securities that rank equally with, or senior to, our investments in such companies.

When we are a debt or minority equity investor in a portfolio company, we may not be in a position to exert influence on the entity, and management of the company may make decisions that could decrease the value of our portfolio holdings.

Our portfolio companies may be highly leveraged.

Our investment adviser's incentive fee may induce Ares Capital Management to make certain investments, including speculative investments.

Our investments in foreign debt may involve significant risks in addition to the risks inherent in U.S. investments. We may expose ourselves to risks if we engage in hedging transactions.

We may initially invest a portion of the net proceeds of offerings pursuant to this prospectus primarily in high-quality short-term investments, which will generate lower rates of return than those expected from the interest generated on first and second lien loans and mezzanine debt.

The Allied Acquisition may have triggered certain "change of control" provisions and other restrictions in certain of our and Allied Capital's contracts and the failure to obtain any required consents or waivers could adversely impact us.

Table of Contents

Risks Relating to Offerings Pursuant to this Prospectus

Our shares of common stock have traded at a discount from net asset value and may do so again in the future, which could

limit our ability to raise additional equity capital.

There is a risk that investors in our equity securities may not receive dividends or that our dividends may not grow over time

and that investors in our debt securities may not receive all of the interest income to which they are entitled.

Provisions of the Maryland General Corporation Law and of our charter and bylaws could deter takeover attempts and have

an adverse impact on the price of our common stock.

Investing in our securities may involve an above average degree of risk.

The market price of our common stock may fluctuate significantly.

The net asset value per share of our common stock may be diluted if we sell shares of our common stock in one or more offerings at prices below the then current net asset value per share of our common stock or securities to subscribe for or

convertible into shares of our common stock.

Your interest in us may be diluted if you do not fully exercise your subscription rights in any rights offering. In addition, if the subscription price is less than our net asset value per share, then you will experience an immediate dilution of the

aggregate net asset value of your shares.

Investors in offerings of our common stock will likely incur immediate dilution upon the closing of such offering.

Our stockholders will experience dilution in their ownership percentage if they do not participate in our dividend

reinvestment plan.

Our stockholders may receive shares of our common stock as dividends, which could result in adverse tax consequences to

stockholders.

Sales of substantial amounts of our common stock in the public market may have an adverse effect on the market price of

our common stock.

The trading market or market value of our publicly issued debt securities may fluctuate.

Terms relating to redemption may materially adversely affect your return on any debt securities that we may issue.

Our credit ratings may not reflect all risks of an investment in our debt securities.

OUR CORPORATE INFORMATION

46

Our administrative offices are located at 2000 Avenue of the Stars, 12th Floor, Los Angeles, California 90067, telephone number (310) 201-4200, and our executive offices are located at 280 Park Avenue, 22nd Floor, Building East, New York, New York 10017, telephone number (212) 750-7300.

OFFERINGS

We may offer, from time to time, in one or more offerings or series, up to \$1,500,000,000 of our common stock, preferred stock, debt securities, subscription rights to purchase shares of our common stock or warrants representing rights to purchase shares of our common stock, preferred stock or debt securities, or units comprised of any combination of the foregoing, on terms to be determined at the time of the offering. We will offer our securities at prices and on terms to be set forth in one or more supplements to this prospectus. The offering price per share of our common stock, less any underwriting commissions or discounts, generally will not be less than the net asset value per share of our common stock at the time of an offering. However, we may issue shares of our common stock pursuant to this prospectus at a price per share that is less than our net asset value per share (a) in connection with a rights offering to our existing stockholders, (b) with the prior approval of the majority of our common stockholders or (c) under such other circumstances as the SEC may permit. Any such issuance of shares of our common stock below net asset value may be dilutive to the net asset value of our common stock. See "Risk Factors Risks Relating to Offerings Pursuant to this Prospectus."

At our 2010 Annual Stockholders Meeting, subject to certain determinations required to be made by our board of directors, our stockholders approved our ability to sell or otherwise issue shares of our common stock, not exceeding 25% of our then outstanding common stock, at a price below the then current net asset value per share during a period beginning on June 7, 2010 and expiring on the earlier of the one-year anniversary of the date of the 2010 Annual Stockholders Meeting and the date of our 2011 Annual Stockholders Meeting, which is expected to be held in May 2011.

We may offer our securities directly to one or more purchasers, including existing stockholders in a rights offering, through agents that we designate from time to time or to or through underwriters or dealers. The prospectus supplement relating to each offering will identify any agents or underwriters involved in the sale of our securities, and will set forth any applicable purchase price, fee, commission or discount arrangement between us and our agents or underwriters or among our underwriters or the basis upon which such amount may be calculated. See "Plan of Distribution." We may not sell any of our securities through agents, underwriters or dealers without delivery of a prospectus supplement describing the method and terms of the offering of our securities.

Set forth below is additional information regarding offerings of our securities:

Use of proceeds

Unless otherwise specified in a prospectus supplement, we intend to use the net proceeds from the sale

of our securities for general corporate purposes, which includes, among other things, (a) investing in portfolio companies in accordance with our investment objective and strategies and market conditions and (b) repaying indebtedness. Each supplement to this prospectus relating to an offering will more

fully identify the use of the proceeds from such offering. See "Use of Proceeds."

Distributions We intend to distribute quarterly dividends to our stockholders out of assets legally available for

distribution. Our quarterly dividends, if any, will be determined by our board of directors. For more

information, see "Price Range of Common Stock and Distributions."

Taxation We have elected to be treated for U.S. federal income tax purposes as a RIC. As a RIC, we generally will not pay corporate-level U.S. federal income taxes on any income and gain that we distribute to our

stockholders as dividends on a timely basis. Among other things, in order to maintain our RIC status, we must meet specified income source and asset diversification requirements and distribute annually

generally an amount equal to at least 90% of our investment

13

Table of Contents

Dividend reinvestment plan

Relating to Our Business We may be subject to certain corporate-level taxes regardless of whether we continue to qualify as a RIC" and "Price Range of Common Stock and Distributions."

We have a dividend reinvestment plan for our stockholders. This is an "opt out" dividend reinvestment plan. As a result, if we declare a cash dividend, then stockholders' dividends will be automatically

company taxable income, out of assets legally available for distribution. See "Risk Factors Risks

We have a dividend reinvestment plan for our stockholders. This is an "opt out" dividend reinvestment plan. As a result, if we declare a cash dividend, then stockholders' dividends will be automatically reinvested in additional shares of our common stock, unless they specifically "opt out" of the dividend reinvestment plan so as to receive cash. Stockholders whose cash dividends are reinvested in additional shares of our common stock will be subject to the same U.S. federal, state and local tax consequences as stockholders who elect to receive their dividends in cash. See "Dividend Reinvestment Plan."

The NASDAQ Global Select Market symbol

Anti-takeover provisions

"ARCC"

Our board of directors is divided into three classes of directors serving staggered three-year terms. This structure is intended to provide us with a greater likelihood of continuity of management, which may be necessary for us to realize the full value of our investments. A staggered board of directors also may serve to deter hostile takeovers or proxy contests, as may certain other measures adopted by us. See "Description of Our Capital Stock."

We borrow funds to make additional investments. We use this practice, which is known as "leverage," to attempt to increase returns to our common stockholders, but it involves significant risks. See "Risk Factors," "Senior Securities" and "Regulation Indebtedness and Senior Securities." With certain limited exceptions, we are only allowed to borrow amounts such that our asset coverage, as defined in the Investment Company Act, equals at least 200% after such borrowing. The amount of leverage that we employ at any particular time will depend on our investment adviser's and our board of directors' assessments of market and other factors at the time of any proposed borrowing.

Ares Capital Management serves as our investment adviser. Ares Operations serves as our administrator. For a description of Ares Capital Management, Ares Operations, Ares and our contractual arrangements with these companies, see "Management Investment Advisory and Management Agreement," and " Administration Agreement."

We are required to file periodic reports, proxy statements and other information with the SEC. This information is available free of charge by calling us collect at (310) 201-4200 or on our website at www.arescapitalcorp.com. The SEC also maintains a website at www.sec.gov that contains this information.

14

Leverage

Management arrangements

Available information

FEES AND EXPENSES

The following table is intended to assist you in understanding the costs and expenses that an investor in our common stock will bear directly or indirectly, based on the assumptions set forth below. We caution you that some of the percentages indicated in the table below are estimates and may vary. Except where the context suggests otherwise, whenever this prospectus contains a reference to fees or expenses paid or to be paid by "you," "us," "the Company" or "Ares Capital," or that "we" will pay fees or expenses, stockholders will indirectly bear such fees or expenses as investors in Ares Capital.

Stockholder transaction expenses (as a percentage of offering price):		
Sales load paid by us		(1)
Offering expenses borne by us		(2)
Dividend reinvestment plan expenses	None	(3)
Total stockholder transaction expenses paid by us		(4)
Estimated annual expenses (as a percentage of consolidated net assets attributable to common stock)(5):		
Management fees	3.09%(6	5)
Incentive fees payable under investment advisory and management agreement (20% of realized capital gains and 20% of		
pre-incentive fee net investment income, subject to certain limitations)	2.36%(7	7)
Interest payments on borrowed funds	3.23%(8	3)
Other expenses	2.36%(9	9)
Acquired fund fees and expenses	0.00%(1	10)
Total annual expenses (estimated)	11.04%(1	11)

- In the event that the securities to which this prospectus relates are sold to or through underwriters, a corresponding prospectus supplement will disclose the applicable sales load (underwriting discount or commission). Purchases of shares of our common stock on the secondary market are not subject to sales charges but may be subject to brokerage commissions or other charges. The table does not include any sales load that stockholders may have paid in connection with their purchase of shares of our common stock.
- (2) The related prospectus supplement will disclose the estimated amount of offering expenses, the offering price and the offering expenses borne by us as a percentage of the offering price.
- (3) The expenses of the dividend reinvestment plan are included in "other expenses."
- (4) The related prospectus supplement will disclose the offering price and the total stockholder transaction expenses as a percentage of the offering price.
- "Consolidated net assets attributable to common stock" equals our average net assets for the six months ending June 30, 2010. Because the Allied Acquisition was consummated on April 1, 2010 and because we calculate consolidated net assets attributable to common stock as a monthly average based on the period from January 1, 2010 to June 30, 2010, the consolidated net assets attributable to common stock used to calculate the amounts shown in this table are significantly lower than our net assets as of June 30, 2010.
- Our management fee is currently 1.5% of our total assets other than cash and cash equivalents (which includes assets purchased with borrowed amounts). For the purposes of this table, we have assumed that we maintain no cash or cash equivalents. The 3.09% reflected on the table is calculated on our average net assets (rather than our total assets). See "Management Investment Advisory and Management Agreement."

Table of Contents

(7)

This item represents our investment adviser's incentive fees based on annualizing actual amounts earned on our pre-incentive fee net income for the six months ended June 30, 2010 and assumes that the incentive fees earned at the end of the 2010 calendar year will be based on the actual realized capital gains as of June 30, 2010, computed net of realized capital losses and unrealized capital depreciation. It also assumes that this fee will remain constant although it is based on Ares Capital's performance and will not be paid unless Ares Capital achieves certain goals. We expect to invest or otherwise utilize all of the net proceeds from securities registered under the registration statement of which this prospectus is a part pursuant to a particular prospectus supplement within three months of the date of the offering pursuant to such prospectus supplement and may have capital gains and interest income that could result in the payment of an incentive fee to our investment adviser in the first year after completion of offerings pursuant to this prospectus. Since our inception, the average quarterly incentive fee payable to our investment adviser has been approximately 0.63% of our weighted net assets (2.51% on an annualized basis). For more detailed information about incentive fees previously incurred by us, please see Note 3 to our consolidated financial statements for the period ended June 30, 2010.

The incentive fee consists of two parts:

The first, payable quarterly in arrears, equals 20% of our pre-incentive fee net investment income (including interest that is accrued but not yet received in cash), subject to a 2.00% quarterly (8% annualized) hurdle rate and a "catch-up" provision measured as of the end of each calendar quarter. Under this provision, in any calendar quarter, our investment adviser receives no incentive fee until our net investment income equals the hurdle rate of 2.00% but then receives, as a "catch-up," 100% of our pre-incentive fee net investment income with respect to that portion of such pre-incentive fee net investment income, if any, that exceeds the hurdle rate but is less than 2.50%. The effect of this provision is that, if pre-incentive fee net investment income exceeds 2.50% in any calendar quarter, our investment adviser will receive 20% of our pre-incentive fee net investment income as if a hurdle rate did not apply.

The second part, payable annually in arrears, equals 20% of our realized capital gains on a cumulative basis from inception through the end of the year, if any, computed net of all realized capital losses and unrealized capital depreciation on a cumulative basis, less the aggregate amount of any previously paid capital gain incentive fees.

We will defer cash payment of any incentive fee otherwise earned by our investment adviser if, during the most recent four full calendar quarter period ending on or prior to the date such payment is to be made, the sum of (a) our aggregate distributions to our stockholders and (b) our change in net assets (defined as total assets less indebtedness and before taking into account any incentive fees payable during the period) is less than 8.0% of our net assets at the beginning of such period. These calculations will be adjusted for any share issuances or repurchases.

See "Management Investment Advisory and Management Agreement."

(8)

"Interest payments on borrowed funds" represents an estimate of our annualized interest expense based on actual interest and credit facility expenses incurred for the six months ended June 30, 2010. During the six months ended June 30, 2010, our average borrowings were \$1,512.5 million and cash paid for interest expense was \$20.3 million. We had outstanding borrowings of \$1,307.8 million (with a carrying value of \$1,244.9 million) at June 30, 2010. This item is based on our assumption that our borrowings and interest costs after an offering will remain similar to those prior to such offering. The prospectus supplement related to the offering of any debt securities pursuant to this prospectus will calculate this item based on the effects of our borrowings and interest costs after the issuance of such debt securities. The amount of leverage that we employ at any particular time will depend on, among other things, our board of directors' and our investment adviser's assessment of market and other factors at the time of any proposed

Table of Contents

borrowing. See "Risk Factors Risks Relating to Our Business We borrow money, which magnifies the potential for gain or loss on amounts invested and may increase the risk of investing with us."

- Includes our overhead expenses, including payments under our administration agreement with Ares Operations based on our allocable portion of overhead and other expenses incurred by Ares Operations in performing its obligations under the administration agreement. Such expenses are estimated based on annualized "Other expenses" for the six months ended June 30, 2010 (other than \$16.3 million of professional fees and other costs related to the Allied Acquisition, which are included in "Other expenses" but not annualized). See "Management Administration Agreement." The holders of shares of our common stock (and not the holders of our debt securities or preferred stock, if any) indirectly bear the cost associated with our annual expenses.
- The Company's stockholders indirectly bear the expenses of underlying investment companies in which the Company invests. This amount includes the fees and expenses of investment companies in which the Company is invested as of June 30, 2010. Certain of these investment companies are subject to management fees, which generally range from 1% to 2.5% of total net assets, or incentive fees, which generally range between 15% to 25% of net profits. When applicable, fees and expenses are based on historic fees and expenses for the investment companies. For those investment companies with little or no operating history, fees and expenses are based on expected fees and expenses stated in the investment companies' offering memorandum, private placement memorandum or other similar communication without giving effect to any performance. Future fees and expenses for these investment companies may be substantially higher or lower because certain fees and expenses are based on the performance of the investment companies, which may fluctuate over time. The amount of the Company's average net assets used in calculating this percentage was based on average monthly net assets of \$2.0 billion for the six months ended June 30, 2010.
- "Total annual expenses" as a percentage of consolidated net assets attributable to common stock are higher than the total annual expenses percentage would be for a company that is not leveraged. We borrow money to leverage and increase our total assets. The SEC requires that the "Total annual expenses" percentage be calculated as a percentage of net assets (defined as total assets less indebtedness and before taking into account any incentive fees payable during the period), rather than the total assets, including assets that have been funded with borrowed monies.

Example

The following example demonstrates the projected dollar amount of total cumulative expenses over various periods with respect to a hypothetical investment in our common stock. In calculating the following expense amounts, we have assumed that we would have no additional leverage, that none of our assets are cash or cash equivalents, and that our annual operating expenses would remain at the levels set forth in the table above. Transaction expenses are not included in the following example. In the event that shares to which this prospectus relates are sold to or through underwriters, a corresponding prospectus supplement will restate this example to reflect the applicable sales load.

	1 y	ear	3 y	ears	5	years	10	years
You would pay the following expenses on a \$1,000 investment, assuming a 5% annual								
return(1)	\$	89	\$	257	\$	412	\$	749

The above illustration assumes that we will not realize any capital gains computed net of all realized capital losses and unrealized capital depreciation. The expenses you would pay, based on a \$1,000 investment and assuming a 5% annual return resulting entirely from net realized capital gains (and therefore subject to the capital gain incentive fee), and otherwise making the same

Table of Contents

assumptions in the example above, would be: 1 year, \$99; 3 years, \$285; 5 years, \$454; and 10 years, \$816. However, cash payment of the capital incentive fee would be deferred if, during the most recent four full calendar quarter period ending on or prior to the date the payment set forth in the example is to be made, the sum of (a) our aggregate distributions to our stockholders and (b) our change in net assets (defined as total assets less indebtedness and before taking into account any incentive fees payable during the period) was less than 8.0% of our net assets at the beginning of such period (as adjusted for any share issuances or repurchases).

The foregoing table is to assist you in understanding the various costs and expenses that an investor in our common stock will bear directly or indirectly. While the example assumes, as required by the SEC, a 5% annual return, our performance will vary and may result in a return greater or less than 5%. The incentive fee under the investment advisory and management agreement, which, assuming a 5% annual return, would either not be payable or have an insignificant impact on the expense amounts shown above, is not included in the example. If we achieve sufficient returns on our investments, including through the realization of capital gains, to trigger an incentive fee of a material amount, our expenses, and returns to our investors, would be higher. In addition, while the example assumes reinvestment of all dividends and distributions at net asset value, if our board of directors authorizes and we declare a cash dividend, participants in our dividend reinvestment plan who have not otherwise elected to receive cash will receive a number of shares of our common stock, determined by dividing the total dollar amount of the dividend payable to a participant by the market price per share of our common stock at the close of trading on the valuation date for the dividend. See "Dividend Reinvestment Plan" for additional information regarding our dividend reinvestment plan.

This example and the expenses in the table above should not be considered a representation of our future expenses as actual expenses (including the cost of debt, if any, and other expenses) may be greater or less than those shown.

SELECTED CONDENSED CONSOLIDATED FINANCIAL DATA OF ARES CAPITAL

The following selected financial and other data for the years ended December 31, 2009, 2008, 2007, 2006 and 2005 are derived from our consolidated financial statements, which have been audited by KPMG LLP, an independent registered public accounting firm whose report thereon is included elsewhere in this prospectus. The selected financial and other data for the six months ended June 30, 2010 and other quarterly financial information are derived from our unaudited financial statements, but in the opinion of management, reflect all adjustments (consisting only of normal recurring adjustments) that are necessary to present fairly the results of such interim periods. Interim results as of and for the six months ended June 30, 2010 are not necessarily indicative of the results that may be expected for the year ending December 31, 2010. The data should be read in conjunction with our consolidated financial statements and notes thereto and "Management's Discussion and Analysis of Financial Condition and Results of Operations" and "Senior Securities," which are included elsewhere in this prospectus.

ARES CAPITAL CORPORATION AND SUBSIDIARIES SELECTED FINANCIAL DATA

As of and For the Six Months Ended June 30, 2010 and As of and For the Years Ended December 31, 2009, 2008, 2007, 2006 and 2005 (dollar amounts in thousands, except per share data and as otherwise indicated)

		As of and For the Six Months Ended June 30, 2010		As of and For the Year Ended cember 31, 2009		As of and For the Year Ended cember 31, 2008	1	As of and For the Year Ended cember 31, 2007	1	As of and For the Year Ended cember 31, 2006	t!	s of and For he Year Ended ember 31, 2005
Total Investment Income	\$	188,100	\$	245,272	\$	240,461	\$	188,873	\$	120,021	\$	41,850
Total Expenses		106,330		111,290		113,221		94,750		58,458		14,569
Net Investment Income Before Income Taxes		81,770		133,982		127,240		94,123		61,563		27,281
Income Tax Expense (Benefit), Including Excise Tax		524		576		248		(826)		4,931		158
Net Investment Income		81,246		133,406		126,992		94,949		56,632		27,123
Gain on the acquisition of Allied Capital Corporation	\$	195,876										
Net Realized and Unrealized Gains (Losses) on Investments, Foreign Currencies and Extinguishment												
of Debt		129,447		69,287		(266,447)		(4,117)		13,064		14,727
Net Increase (Decrease) in Stockholders' Equity Resulting from Operations	\$	406,569	\$	202,693	\$	(139,455)	\$	90,832	\$	69,696	\$	41,850
Per Share Data: Net Increase (Decrease) in Stockholder's Equity												
Resulting from Operations:	\$	2.57	ф	1.99	ф	(1.50)	ф	1.24	Ф	1.50	Ф	1.75
Basic(1)		2.57	\$		\$	(1.56)	\$	1.34	\$	1.58	\$	1.75
Diluted(1) Cash Dividend Declared	\$ \$	2.57 0.70	\$	1.99 1.47	\$ \$	(1.56) 1.68	\$ \$	1.34 1.66	\$	1.58 1.64	\$	1.75 1.30
Net Asset Value	\$	14.11	\$	11.44	\$	11.27	\$	15.47	\$	15.17	\$	15.03
Total Assets	\$	4,073,702	\$	2,313,515	\$	2,091,333	\$	1,829,405	\$	1,347,991	\$	613,645
Total Debt	\$	1,244,938	\$	969,465	\$	908,786	\$	681,528	\$	482,000	\$	18,000
Total Stockholders' Equity	\$	2,711,273	\$	1,257,888	\$	1,094,879	\$	1,124,550	\$	789,433	\$	569,612
Other Data:	Ψ	2,711,273	Ψ	1,237,000	Ψ	1,024,072	Ψ	1,124,550	Ψ	707,433	Ψ	307,012
Number of Portfolio Companies at Period End(2)		188		95		91		78		60		38
Principal Amount of Investments Purchased	\$	580,200	\$	575,046	\$	925,945	\$	1,251,300	\$	1,087,507	\$	504,299
Principal Amount of Investments Acquired as part	Ψ	200,200	Ψ	2.2,010	Ψ	, = 5, 7 15	Ψ	-,=01,500	Ψ	2,007,507	Ψ	50.,277
of the Allied Acquisition	\$	1,833,766										
Principal Amount of Investments Sold and	Ψ	1,000,700										
Repayments	\$	932,900	\$	515,240	\$	485,270	\$	718,695	\$	430,021	\$	108,415
Total Return Based on Market Value(3)	_	6.279		119.91%		(45.25)9		(14.76)9		29.129		(10.60)%
Total Return Based on Net Asset Value(4)		21.009		17.84%		(11.17)9		8.98%		10.739		12.04%
Weighted Average Yield of Debt and Income						(/) /		2.2 3 /6				
Producing Equity Securities at Fair Value(5):		13.399	6	12.67%	6	12.79%)	11.68%)	11.959	%	11.25%
Weighted Average Yield of Debt and Income												
Producing Equity Securities at Amortized Cost(5):		13.409	6	12.08%	6	11.73%)	11.64%)	11.639	%	11.40%

In accordance with Accounting Standards Codification ("ASC") 260-10 (previously Statement of Financial Accounting Standards ("SFAS") No. 128, Earnings Per Share), the weighted average shares of common stock outstanding used in computing basic and diluted earnings per common share have been adjusted retroactively by a factor of 1.02% to recognize the bonus element associated with rights to acquire shares of common stock that we issued to stockholders of record as of March 24, 2008 in connection with a rights offering.

⁽²⁾ Includes commitments to portfolio companies for which funding has yet to occur.

Table of Contents

- Total return based on market value for the six months ended June 30, 2010 equals the increase of the ending market value at June 30, 2010 of \$12.53 per share over the ending market value at December 31, 2009 of \$12.45 per share, plus the declared dividends of \$0.70 per share for the six months ended June 30, 2010, divided by the market value at December 31, 2009. Total return based on market value for the year ended December 31, 2009 equals the increase of the ending market value at December 31, 2009 of \$12.45 per share over the ending market value at December 31, 2008 of \$6.33 per share plus the declared dividends of \$1.47 per share for the year ended December 31, 2009. Total return based on market value for the year ended December 31, 2008 equals the decrease of the ending market value at December 31, 2008 of \$6.33 per share over the ending market value at December 31, 2007 of \$14.63 per share plus the declared dividends of \$1.68 per share for the year ended December 31, 2008. Total return based on market value for the year ended December 31, 2007 equals the decrease of the ending market value at December 31, 2007 of \$14.63 per share over the ending market value at December 31, 2006 of \$19.11 per share plus the declared dividends of \$1.60 per share for the year ended December 31, 2007 of \$14.63 per share over the ending market value at December 31, 2006 of \$19.11 per share over the ending market value at December 31, 2006 of \$16.07 per share plus the declared dividends of \$1.64 per share for the year ended December 31, 2006 of \$16.07 per share for the year ended December 31, 2006 of \$16.07 per share plus the declared dividends of \$1.64 per share for the year ended December 31, 2005 of \$16.07 per share plus the declared dividends of \$1.64 per share for the year ended December 31, 2005 of \$16.07 per share plus the declared dividends of \$1.64 per share for the year ended December 31, 2005 of \$16.07 per share plus the declared dividends of \$1.64 per share for the year ended December 31, 2005 of \$16.07 per share p
- Total return based on net asset value for the six months ended June 30, 2010 equals the change in net asset value during the period plus the declared dividends of \$0.70 per share for the six months ended June 30, 2010, divided by the beginning net asset value at January 1, 2010. Total return based on net asset value for the year ended December 31, 2009 equals the change in net asset value during the period (adjusted for share issuances) plus the declared dividends of \$1.47 per share for the year ended December 31, 2009, divided by the beginning net asset value. Total return based on net asset value for the year ended December 31, 2008 equals the change in net asset value during the period (adjusted for share issuances) plus the declared dividends of \$1.68 per share for the year ended December 31, 2008, divided by the beginning net asset value. Total return based on net asset value for the year ended December 31, 2007 equals the change in net asset value during the period (adjusted for share issuances) plus the declared dividends of \$1.66 per share for the year ended December 31, 2007, divided by the beginning net asset value. Total return based on net asset value for the year ended December 31, 2006 equals the change in net asset value during the period (adjusted for share issuances) plus the declared dividends of \$1.64 per share for the year ended December 31, 2006, divided by the beginning net asset value. Total return based on net asset value for the year ended December 31, 2005, divided by the beginning net asset value. Total return based on net asset value for the year ended December 31, 2005, divided by the beginning net asset value. Total return based on net asset value for the year ended December 31, 2005, divided by the beginning net asset value. Total return based on net asset value for the year ended December 31, 2005, divided by the beginning net asset value. Total return based on net asset value for the year ended December 31, 2005, divided by the beginning net asset value. Total return based on ne
- Weighted average yield on debt and income producing equity securities at fair value is computed as (a) the annual stated interest rate or yield earned plus the net annual amortization of original issue discount and market discount on accruing debt divided by (b) total income producing equity securities and debt at fair value. Weighted average yield on debt and income producing equity securities at amortized cost is computed as (a) the annual stated interest rate or yield earned plus the net annual amortization of original issue discount and market discount on accruing debt divided by (b) total income producing equity securities and debt at amortized cost.

Table of Contents

SELECTED QUARTERLY DATA (Unaudited) (dollar amounts in thousands, except per share data)

	201	0	
	Q2		Q1
Total Investment Income	\$ 121,590	\$	66,510
Net investment income before net realized and unrealized gain (losses) and incentive compensation	\$ 64,514	\$	39,849
Incentive compensation	\$ 14,973	\$	8,144
Net investment income before net realized and unrealized gain (losses)	\$ 49,541	\$	31,705
Net realized and unrealized gains (losses)	\$ 84,737	\$	44,710
Gain on the acquisition of Allied Capital Corporation	\$ 195,876	\$	
Net increase (decrease) in stockholders' equity resulting from operations	\$ 330,154	\$	76,415
Basic and diluted earnings per common share	\$ 1.73	\$	0.61
Net asset value per share as of the end of the quarter	\$ 14.11	\$	11.78

	2009							
		Q4		Q3		Q2		Q1
Total Investment Income	\$	69,264	\$	60,881	\$	59,111	\$	56,016
Net investment income before net realized and unrealized gain (losses) and incentive								
compensation	\$	47,920	\$	41,133	\$	39,935	\$	37,750
Incentive compensation	\$	9,568	\$	8,227	\$	7,987	\$	7,550
Net investment income before net realized and unrealized gain (losses)	\$	38,352	\$	32,906	\$	31,948	\$	30,200
Net realized and unrealized gains (losses)	\$	31,278	\$	30,370	\$	2,805	\$	4,834
Net increase (decrease) in stockholders' equity resulting from operations	\$	69,630	\$	63,276	\$	34,753	\$	35,034
Basic and diluted earnings per common share	\$	0.64	\$	0.62	\$	0.36	\$	0.36
Net asset value per share as of the end of the quarter	\$	11.44	\$	11.16	\$	11.21	\$	11.20

		200	8		
	Q4	Q3		Q2	Q1
Total Investment Income	\$ 62,723	\$ 62,067	\$	63,464	\$ 52,207
Net investment income before net realized and unrealized gain (losses) and					
incentive compensation	\$ 40,173	\$ 41,025	\$	45,076	\$ 32,466
Incentive compensation	\$ 8,035	\$ 8,205	\$	9,015	\$ 6,493
Net investment income before net realized and unrealized gain (losses)	\$ 32,138	\$ 32,820	\$	36,061	\$ 25,973
Net realized and unrealized gains (losses)	\$ (142,638)	\$ (74,213)	\$	(32,789)	\$ (16,807)
Net increase (decrease) in stockholders' equity resulting from operations	\$ (110,500)	\$ (41,393)	\$	3,272	\$ 9,166
Basic and diluted earnings per common share	\$ (1.14)	\$ (0.43)	\$	0.04	\$ 0.12
Net asset value per share as of the end of the quarter	\$ 11.27	\$ 12.83	\$	13.67	\$ 15.17
22					

UNAUDITED SELECTED PRO FORMA CONDENSED CONSOLIDATED STATEMENTS OF OPERATIONS

The following tables set forth unaudited pro forma condensed consolidated statements of operations for Ares Capital and Allied Capital as a consolidated entity. The unaudited pro forma condensed consolidated operating data for the six months ended June 30, 2010 and for the year ended December 31, 2009 are presented as if the Allied Acquisition had been completed on January 1, 2010 and January 1, 2009, respectively. In the opinion of management, all adjustments necessary to reflect the effect of these transactions have been made. The Allied Acquisition was accounted for under the acquisition method of accounting as provided by ASC 805-10 (previously SFAS No. 141(R)), *Business Combinations*.

The unaudited pro forma condensed consolidated statements of operations should be read together with the respective historical audited and unaudited consolidated financial statements and financial statement notes of Allied Capital and Ares Capital in this prospectus. The unaudited pro forma condensed consolidated statements of operations are presented for comparative purposes only and do not necessarily indicate what the future operating results of Ares Capital will be following completion of the Allied Acquisition. The unaudited pro forma condensed consolidated statements of operations do not include adjustments to reflect any cost savings or other operational efficiencies that may be realized as a result of the Allied Acquisition or any future merger related restructuring or integration expenses.

See "Management's Discussion and Analysis of Financial Condition and Results of Operations Allied Acquisition" for a description of the terms of the Allied Acquisition and "Risk Factors Risks Relating to Our Business We may be unable to realize the benefits anticipated by the Allied Acquisition, including estimated cost savings and synergies, or it may take longer than anticipated to achieve such benefits" for a description of certain risks associated with the Allied Acquisition.

(dollar amounts in thousands, except per share data and as otherwise indicated)

	Si	For the x Months Ended June 30, 2010	Y	For the ear Ended cember 31, 2009
Total Investment Income	\$	242,192	\$	563,958
Total Expenses		139,471		373,165
Net Investment Income Before Income Taxes		102,721		190,793
Income Tax Expense		1,726		6,152
Net Investment Income		100,995		184,641
Net Realized and Unrealized Gains (Losses) on Investments, Foreign Currencies and Extinguishment of Debt		96,184		(507,774)
Net Increase (Decrease) in Stockholders' Equity Resulting from Operations	\$	197,179	\$	(323,133)
23				. , ,

UNAUDITED PRO FORMA PER SHARE DATA

The following selected unaudited combined pro forma per share information for the six months ended June 30, 2010 and for the year ended December 31, 2009 reflects the Allied Acquisition and related transactions as if they had occurred on January 1, 2010 and January 1, 2009, respectively.

Such unaudited pro forma combined per share information is based on the historical financial statements of Ares Capital and Allied Capital and on publicly available information and certain assumptions and adjustments as discussed in the section entitled "Unaudited Pro Forma Condensed Consolidated Statements of Operations." This unaudited pro forma combined per share information is provided for illustrative purposes only and is not necessarily indicative of what the operating results of Ares Capital or Allied Capital would have been had the Allied Acquisition and related transactions been completed at the beginning of the periods indicated, nor are they necessarily indicative of any future operating results.

The following should be read in connection with the section entitled "Unaudited Pro Forma Condensed Consolidated Statements of Operations" and other information included in this prospectus.

See "Management's Discussion and Analysis of Financial Condition and Results of Operations Allied Acquisition" for a description of the terms of the Allied Acquisition and "Risk Factors Risks Relating to Our Business We may be unable to realize the benefits anticipated by the Allied Acquisition, including estimated cost savings and synergies, or it may take longer than anticipated to achieve such benefits" for a description of certain risks associated with the Allied Acquisition.

	For the Six Months Ended June 30, 2010									For the Decem	_				
	Ar Cap			llied ipital	Pro fo Comb Are Capi	ined es	Equi Al Ca	Per valent lied pital are(2)		ares apital	Allied apital	Com A	forma bined res pital	Equ A Ca	Per ivalent Ilied apital are(2)
Net Increase (Decrease) in Stockholders' Equity Resulting from Operations:															
Basic	\$ 2	2.57	\$	(0.20)	\$	1.05	\$	0.34	\$	1.99	\$ (2.91)	\$	(2.02)	\$	(0.66)
Diluted	\$ 2	2.57	\$	(0.20)	\$	1.05	\$	0.34	\$	1.99	\$ (2.91)	\$	(2.02)	\$	(0.66)
Cash Dividends Declared(1)	\$ ().70	\$	0.20	\$	0.70	\$	0.23	\$	1.47	\$	\$	1.47	\$	0.48

⁽¹⁾The cash dividends declared per share represent the actual dividends declared per share for the period presented. The pro forma combined dividends declared is the dividends per share as declared by Ares Capital.

(2)

The Allied Capital equivalent pro forma per share amount is calculated by multiplying the pro forma combined share amounts by the common stock exchange ratio of 0.325.

Table of Contents

RISK FACTORS

Before you invest in our securities, you should be aware of various risks, including those described below. You should carefully consider these risk factors, together with all of the other information included in this prospectus including our consolidated financial statements and the related notes thereto, before you decide whether to make an investment in our securities. The risks set out below are not the only risks we face. Additional risks and uncertainties not currently known to us or that we currently deem to be immaterial also may materially adversely affect our business, financial condition and/or operating results. If any of the following events occur, our business, financial condition and results of operations could be materially adversely affected. In such case, the net asset value of our common stock and the trading price of our securities could decline, and you may lose all or part of your investment.

RISKS RELATING TO OUR BUSINESS

Capital markets have recently been in a period of disruption and instability. These market conditions have materially and adversely affected debt and equity capital markets in the United States, which has had, and may in the future have, a negative impact on our business and operations.

Beginning in 2007, the U.S. capital markets entered into a period of disruption as evidenced by a lack of liquidity in the debt capital markets, significant write-offs in the financial services sector, the re-pricing of credit risk in the broadly syndicated credit market and the failure of major financial institutions. Despite actions of the U.S. federal government, these events contributed to worsening general economic conditions that materially and adversely impacted the broader financial and credit markets and reduced the availability of debt and equity capital for the market as a whole and financial services firms in particular. While these conditions have improved, there can be no assurance that they will not worsen in the future. If these adverse market conditions return, we and other companies in the financial services sector may have to access, if available, alternative markets for debt and equity capital in order to grow. Equity capital may be difficult to raise because, subject to some limited exceptions, as a BDC, we are generally not able to issue additional shares of our common stock at a price less than net asset value without first obtaining approval for such issuance from our stockholders and our independent directors. At our 2010 Annual Stockholders Meeting, subject to certain determinations required to be made by our board of directors, our stockholders approved our ability to sell or otherwise issue shares of our common stock, not exceeding 25% of our then outstanding common stock, at a price below the then current net asset value per share during a period beginning on June 7, 2010 and expiring on the earlier of the one-year anniversary of the date of the 2010 Annual Stockholders Meeting and the date of our 2011 Annual Stockholders Meeting, which is expected to be held in May 2011. In addition, our ability to incur indebtedness (including by issuing preferred stock) is limited by applicable regulations such that our asset coverage, as defined in the Investment Company Act, must equal at least 200% immediately after each time we incur indebtedness. The debt capital that will be available, if at all, may be at a higher cost and on less favorable terms and conditions in the future. Any inability to raise capital could have a negative effect on our business, financial condition and results of operations.

Moreover, recent market conditions have made, and may in the future make, it difficult to extend the maturity of or refinance our existing indebtedness and any failure to do so could have a material adverse effect on our business. The illiquidity of our investments may make it difficult for us to sell such investments if required. As a result, we may realize significantly less than the value at which we have recorded our investments.

Capital markets volatility also affects our investment valuations. While most of our investments are not publicly traded, applicable accounting standards require us to assume as part of our valuation process that our investments are sold in a principal market to market participants (even if we plan on holding an investment through its maturity). As a result, volatility in the capital markets can adversely affect our valuations.

Table of Contents

Given the recent extreme volatility and dislocation in the capital markets, many BDCs have faced, and may in the future face, a challenging environment in which to raise capital. As a result of the recent significant changes in the capital markets affecting our ability to raise capital, the pace of our investment activity has slowed. In addition, significant changes in the capital markets, including the recent extreme volatility and disruption, has had, and may in the future have, a negative effect on the valuations of our investments and on the potential for liquidity events involving our investments. An inability to raise capital, and any required sale of our investments for liquidity purposes, could have a material adverse impact on our business, financial condition or results of operations.

A failure on our part to maintain our status as a BDC would significantly reduce our operating flexibility.

If we fail to maintain our status as a BDC, we might be regulated as a closed-end investment company under the Investment Company Act, which would subject us to additional regulatory restrictions and significantly decrease our operating flexibility. In addition, any such failure could cause an event of default under our outstanding indebtedness, which could have a material adverse effect on our business, financial condition or results of operations.

We are dependent upon Ares Capital Management's key personnel for our future success and upon their access to Ares' investment professionals.

We depend on the diligence, skill and network of business contacts of Ares Capital Management's key personnel, including its investment committee. We also depend, to a significant extent, on Ares Capital Management's access to the investment professionals of Ares and the information and deal flow generated by Ares' investment professionals in the course of their investment and portfolio management activities. Our future success depends on the continued service of Ares Capital Management's key personnel, including its investment committee. The departure of any of Ares Capital Management's key personnel, including members of its investment committee, or of a significant number of the investment professionals or partners of Ares, could have a material adverse effect on our business, financial condition or results of operations. In addition, we cannot assure you that Ares Capital Management will remain our investment adviser or that we will continue to have access to Ares' investment professionals or its information and deal flow.

Our financial condition and results of operations depend on our ability to manage future growth effectively.

Our ability to achieve our investment objective depends on our ability to acquire suitable investments and monitor and administer those investments, which depends, in turn, on Ares Capital Management's ability to identify, invest in and monitor companies that meet our investment criteria.

Accomplishing this result on a cost-effective basis is largely a function of Ares Capital Management's structuring of the investment process and its ability to provide competent, attentive and efficient services to us. Our executive officers and the members of Ares Capital Management's investment committee have substantial responsibilities in connection with their roles at Ares and with the other Ares funds, as well as responsibilities under the investment advisory and management agreement. They may also be called upon to provide significant managerial assistance to certain of our portfolio companies. These demands on their time, which will increase as the number of investments grow, may distract them or slow the rate of investment. In order to grow, Ares Capital Management will need to hire, train, supervise and manage new employees. However, we cannot assure you that any such employees will be retained. Any failure to manage our future growth effectively could have a material adverse effect on our business, financial condition and results of operations.

In addition, as we grow, we may open up new offices in new geographic regions that may increase our direct operating expenses without corresponding revenue growth.

We may be unable to realize the benefits anticipated by the Allied Acquisition, including estimated cost savings and synergies, or it may take longer than anticipated to achieve such benefits.

On April 1, 2010, we consummated the Allied Acquisition. The realization of certain benefits anticipated as a result of the Allied Acquisition will depend in part on the integration of Allied Capital's investment portfolio and business with our investment portfolio and business. There can be no assurance that Allied Capital's investment portfolio or business can be operated profitably or integrated successfully into our operations in a timely fashion, or at all. The dedication of management resources to such integration may detract attention from our day-to-day business, including new origination activity, and there can be no assurance that there will not be substantial costs associated with the transition process or other material adverse consequences to our business as a result of these integration efforts. Such effects, including, but not limited to, incurring unexpected costs or delays in connection with such integration and failure of Allied Capital's investment portfolio to perform as expected, could have a material adverse effect on our financial results.

We anticipate achieving certain cost savings and synergies from the Allied Acquisition when the two companies have fully integrated their portfolios. It is possible, however, that our estimates of these potential cost savings and synergies could be incorrect. Allied Capital had significantly higher average borrowings and cash paid for interest expense for the three months ended March 31, 2010 and the year ended December 31, 2009, as compared to Ares Capital's borrowings and interest expense. Assuming such debt remained outstanding, the combined company's annual expenses as a percentage of consolidated net assets attributable to common stock is estimated to increase for Ares Capital stockholders on a pro forma combined basis. In addition, the cost savings and synergies estimates also assume our ability to pay down or refinance certain portions of Allied Capital's debt and to combine our investment portfolio and business with Allied Capital's investment portfolio and business in a manner that permits those cost savings and synergies to be fully realized. If the estimates turn out to be incorrect or we are not able to successfully refinance or pay down certain portions of Allied Capital's debt and combine the investment portfolios and businesses of the two companies, the anticipated cost savings and synergies may not be fully realized, or realized at all, or may take longer to realize than expected.

Our ability to grow depends on our ability to raise capital.

We will need to periodically access the capital markets to raise cash to fund new investments. Ares has elected to be treated as a RIC and operates in a manner so as to qualify for the U.S. federal income tax treatment applicable to RICs. Among other things, in order to maintain our RIC status, we must distribute to our stockholders on a timely basis generally an amount equal to at least 90% of our investment company taxable income, and, as a result, such distributions will not be available to fund investment originations. We must continue to borrow from financial institutions and issue additional securities to fund our growth. Unfavorable economic or capital market conditions may increase our funding costs, limit our access to the capital markets or could result in a decision by lenders not to extend credit to us. An inability to successfully access the capital markets could limit our ability to grow our business and fully execute our business strategy and could decrease our earnings, if any.

In addition, with certain limited exceptions, we are only allowed to borrow amounts or issue debt securities or preferred stock, which we refer to collectively as "senior securities," such that our asset coverage, as defined in the Investment Company Act, equals at least 200% immediately after such borrowing, which, in certain circumstances, may restrict our ability to borrow or issue debt securities or preferred stock. The amount of leverage that we employ will depend on our investment adviser's and our board of directors' assessments of market and other factors at the time of any proposed borrowing or issuance of debt securities or preferred stock. We cannot assure you that we will be able to maintain our current Facilities or obtain other lines of credit at all or on terms acceptable to us.

Regulations governing our operation as a BDC affect our ability to, and the way in which we, raise additional capital.

We may issue senior securities or borrow money from banks or other financial institutions, up to the maximum amount permitted by the Investment Company Act. Under the provisions of the Investment Company Act, we are permitted, as a BDC, to incur indebtedness or issue senior securities only in amounts such that our asset coverage, as defined in the Investment Company Act, equals at least 200% after each such incurrence or issuance. If the value of our assets declines, we may be unable to satisfy this test, which may prohibit us from paying dividends and could prevent us from maintaining our status as a RIC or may prohibit us from repurchasing shares of our common stock. In addition, our inability to satisfy this test could cause an event of default under our existing indebtedness. If we cannot satisfy this test, we may be required to sell a portion of our investments at a time when such sales may be disadvantageous and, depending on the nature of our leverage, repay a portion of our indebtedness. Accordingly, any failure to satisfy this test could have a material adverse effect on our business, financial condition or results of operations. As of June 30, 2010, our asset coverage for senior securities was 318%.

We are not generally able to issue and sell our common stock at a price below net asset value per share. We may, however, sell our common stock, or warrants, options or rights to acquire our common stock, at a price below the current net asset value per share of our common stock if our board of directors determines that such sale is in our best interests and the best interests of our stockholders, and our stockholders approve such sale. Any such sale would be dilutive to the net asset value per share of our common stock. In any such case, the price at which our securities are to be issued and sold may not be less than a price which, in the determination of our board of directors, closely approximates the market value of such securities (less any commission or discount). If our common stock trades at a discount to net asset value, this restriction could adversely affect our ability to raise capital.

At our 2010 Annual Stockholders Meeting, subject to certain determinations required to be made by our board of directors, our stockholders approved our ability to sell or otherwise issue shares of our common stock, not exceeding 25% of our then outstanding common stock, at a price below the then current net asset value per share during a period beginning on June 7, 2010 and expiring on the earlier of the one-year anniversary of the date of the 2010 Annual Stockholders Meeting and the date of our 2011 Annual Stockholders Meeting, which is expected to be held in May 2011.

To generate cash for funding new investments, we have also securitized, and may in the future seek to securitize, our loans. To securitize loans, we may create a separate, wholly owned subsidiary and contribute or sell a pool of loans to such subsidiary (or one of its subsidiaries). Such subsidiary may then sell equity, issue debt or sell interests in the pool of loans, on a limited-recourse basis, the payments on which are generally limited to the pool of loans and the proceeds therefrom. We may also retain a portion of the equity interests in the securitized pool of loans. Any retained equity would be exposed to losses on the related pool of loans before any of the related debt securities. An inability to successfully securitize our loan portfolio could limit our ability to grow our business and fully execute our business strategy. The securitization market is subject to changing market conditions (including the recent, unprecedented dislocation of the securitization and finance markets generally) and we may not be able to access this market when we would otherwise deem appropriate. Moreover, the successful securitization of our loan portfolio might expose us to losses as the residual loans in which we do not sell interests may be those that are riskier and more apt to generate losses. The Investment Company Act may also impose restrictions on the structure of any securitization.

We borrow money, which magnifies the potential for gain or loss on amounts invested and may increase the risk of investing with us.

Borrowings, also known as leverage, magnify the potential for gain or loss on amounts invested and, therefore, increase the risks associated with investing in our securities. We currently borrow under our Facilities, and in the future, may borrow from or issue debt securities to banks, insurance companies, funds, institutional investors and other lenders and investors. Holders of such debt securities have fixed dollar claims on our consolidated assets that are superior to the claims of our common stockholders or any preferred stockholders. If the value of our consolidated assets increases, then leveraging would cause the net asset value per share of our common stock to increase more sharply than it would have had we not incurred leverage.

Conversely, if the value of our consolidated assets decreases, leveraging would cause net asset value to decline more sharply than it otherwise would have had we not incurred leverage. Similarly, any increase in our consolidated income in excess of consolidated interest payable on the borrowed funds would cause our net income to increase more than it would without the leverage, while any decrease in our consolidated income would cause net income to decline more sharply than it would have had we not borrowed. Such a decline could negatively affect our ability to make common stock dividend payments. There can be no assurance that a leveraging strategy will be successful.

As of June 30, 2010, we had \$357.9 million of outstanding borrowings under our Facilities, \$214.4 million in aggregate principal amount of CLO Notes and \$735.5 million in aggregate principal amount of Unsecured Notes. In order for us to cover our annual interest payments on indebtedness, we must achieve annual returns on our June 30, 2010 total assets of at least 1.56%. The weighted average interest rate charged on our borrowings as of June 30, 2010 was 4.74%. We intend to continue borrowing under the Facilities in the future and we may increase the size of the Facilities or issue debt securities or other evidences of indebtedness (although there can be no assurance that we will be successful in doing so). Our ability to service our debt depends largely on our financial performance and is subject to prevailing economic conditions and competitive pressures. The amount of leverage that we employ at any particular time will depend on our investment adviser's and our board of directors' assessments of market and other factors at the time of any proposed borrowing.

Our Facilities, the CLO Notes and the Unsecured Notes impose financial and operating covenants that restrict our business activities, including limitations that could hinder our ability to finance additional loans and investments or to make the distributions required to maintain our status as a RIC. A failure to renew our Facilities or to add new or replacement debt facilities could have a material adverse effect on our business, financial condition or results of operations.

The following table illustrates the effect on return to a holder of our common stock of the leverage created by our use of borrowing at the weighted average interest rate of 4.74% as of June 30, 2010, together with (i) our total value of net assets as of June 30, 2010; (ii) \$1.24 billion debt outstanding as of June 30, 2010 and (iii) hypothetical annual returns on our portfolio of minus 15 to plus 15 percent.

Assumed Return on Portfolio (Net of							
Expenses)(1)	-15%	-10%	-5%	0%	5%	10%	15%
Corresponding Return to Common							
Stockholders(2)	-25%	-17%	-10%	-2%	5%	13%	20%

(1)

The assumed portfolio return is required by regulation of the SEC and is not a prediction of, and does not represent, our projected or actual performance. Actual returns may be greater or less than those appearing in the table.

(2)
In order to compute the "Corresponding Return to Common Stockholders," the "Assumed Return on Portfolio" is multiplied by the total value of our assets at June 30, 2010 to obtain an assumed

Table of Contents

return to us. From this amount, the interest expense (calculated by multiplying the weighted average interest rate of 4.74% by the \$1.24 billion in aggregate principal amount of indebtedness) is subtracted to determine the return available to stockholders. The return available to stockholders is then divided by the total value of our net assets as of June 30, 2010 to determine the "Corresponding Return to Common Stockholders."

In addition to regulatory requirements that restrict our ability to raise capital, the Facilities, the CLO Notes and the Unsecured Notes contain various covenants which, if not complied with, could accelerate repayment under the Facilities, the CLO Notes and the Unsecured Notes, thereby materially and adversely affecting our liquidity, financial condition and results of operations.

The agreements governing the Facilities, the CLO Notes and the Unsecured Notes require us to comply with certain financial and operational covenants. These covenants include:

restrictions on the level of indebtedness that we are permitted to incur in relation to the value of our assets;

restrictions on our ability to incur liens; and

maintenance of a minimum level of stockholders' equity.

As of the date of this prospectus, we are in compliance with the covenants of the Facilities, the CLO Notes and the Unsecured Notes. However, our continued compliance with these covenants depends on many factors, some of which are beyond our control. For example, depending on the condition of the public debt and equity markets and pricing levels, net unrealized depreciation in our portfolio may increase in the future. Any such increase could result in our inability to comply with our obligation to restrict the level of indebtedness that we are able to incur in relation to the value of our assets or to maintain a minimum level of stockholders' equity.

Accordingly, although we believe we will continue to be in compliance, there are no assurances that we will continue to comply with the covenants in the Facilities, the CLO Notes and the Unsecured Notes. Failure to comply with these covenants would result in a default under the Revolving Credit Facility, the CP Funding Facility, the CLO Notes or the Unsecured Notes, which, if we were unable to obtain a waiver from the lenders under the Revolving Credit Facility, the purchasers under the CP Funding Facility, the trustee or holders of the CLO Notes or the trustees or holders of the Unsecured Notes, respectively, could accelerate repayment under the Revolving Credit Facility, the CP Funding Facility, the CLO Notes or the Unsecured Notes, respectively, and thereby have a material adverse impact on our business, financial condition and results of operations.

Our credit ratings may change and as a result the cost and flexibility under our debt instruments may change.

As of June 30, 2010, we had a long-term counterparty credit rating from Standard & Poor's Ratings Service of BBB, a long-term issuer default rating from Fitch Ratings of BBB and a long-term issuer rating from Moody's Investor Service of Ba1. Interest expense on our Revolving Credit Facility and the CP Funding Facility is based on a pricing grid that fluctuates depending on our credit ratings. There can be no assurance that our ratings will be maintained. If our ratings are downgraded, our cost of borrowing will increase.

In addition, if the ratings of our CLO Notes are downgraded, our ability to engage in certain transactions in respect of the investments held in the Debt Securitization, among other things, may under certain circumstances be restricted and certain principal proceeds may under certain circumstances be required to be used to further reduce the outstanding principal balance of the CLO Notes. There can be no assurance that the CLO Notes ratings will be maintained.

Table of Contents

In addition, ratings agencies are required to make substantial changes to their ratings policies and practices as a result of the Dodd-Frank Wall Street Reform and Consumer Protection Act (the "Dodd-Frank Act"), which President Obama signed into law on July 21, 2010. There can be no assurance that such changes will not affect our ratings.

We operate in a highly competitive market for investment opportunities.

A number of entities compete with us to make the types of investments that we make in middle market companies. We compete with other BDCs, public and private funds, commercial and investment banks, commercial financing companies, insurance companies, high yield investors, hedge funds, and, to the extent they provide an alternative form of financing, private equity funds. Many of our competitors are substantially larger and have considerably greater financial, technical and marketing resources than we do. Some competitors may have a lower cost of funds and access to funding sources that are not available to us. In addition, some of our competitors may have higher risk tolerances or different risk assessments, which could allow them to consider a wider variety of investments and establish more relationships than us. Furthermore, many of our competitors are not subject to the regulatory restrictions that the Investment Company Act imposes on us as a BDC and that the Code imposes on us as a RIC. We cannot assure you that the competitive pressures we face will not have a material adverse effect on our business, financial condition and results of operations. Also, as a result of this competition, we may not be able to pursue attractive investment opportunities from time to time.

We do not seek to compete primarily based on the interest rates we offer and we believe that some of our competitors may make loans with interest rates that are comparable to or lower than the rates we offer. Rather, we compete with our competitors based on our existing investment platform, seasoned management team, experience and focus on middle market companies, disciplined investment philosophy, extensive industry focus and flexible transaction structuring. For a more detailed discussion of these competitive advantages, see "Business Competitive Advantages."

We may lose investment opportunities if we do not match our competitors' pricing, terms and structure. If we match our competitors' pricing, terms and structure, we may experience decreased net interest income and increased risk of credit loss. As a result of operating in such a competitive environment, we may make investments that are on better terms to our portfolio companies than what we may have originally anticipated, which may impact our return on these investments.

We may be subject to certain corporate-level taxes regardless of whether we continue to qualify as a RIC.

We have elected to be treated as a RIC under Subchapter M of the Code and operate in a manner so as to qualify for the U.S. federal income tax treatment applicable to RICs. As a RIC, we generally will not pay corporate-level U.S. federal income taxes on our income and gain that we distribute to our stockholders as dividends on a timely basis. To qualify as a RIC, we must meet certain income source, asset diversification and annual distribution requirements. We may also be subject to certain U.S. federal excise taxes, as well as state, local and foreign taxes.

The annual distribution requirement for a RIC is satisfied if we distribute to our stockholders on a timely basis generally an amount equal to at least 90% of our investment company taxable income for each year. Because we use debt financing, we are subject to certain asset coverage ratio requirements under the Investment Company Act and financial covenants under our indebtedness that could, under certain circumstances, restrict us from making distributions necessary to qualify as a RIC. If we are unable to obtain cash from other sources, we may fail to qualify as a RIC and, thus, may be subject to corporate-level income tax. In that event, the resulting corporate-level taxes could substantially reduce our net assets, the amount of income available for distribution and the amount of our distributions. Because we must make distributions to our stockholders as described above, such

Table of Contents

amounts, to the extent a stockholder is not participating in our dividend reinvestment plan, will not be available to fund investment originations. We will be subject to corporate-level U.S. federal income tax on any undistributed income and/or gain.

To qualify as a RIC, we must also meet certain annual income source requirements at the end of each taxable year and asset diversification requirements at the end of each calendar quarter. Failure to meet these tests may result in our having to (a) dispose of certain investments quickly or (b) raise additional capital to prevent the loss of RIC status. Because most of our investments are in private companies and are generally illiquid, any such dispositions may be at disadvantageous prices and may result in losses. Also, the rules applicable to our qualification as a RIC are complex with many areas of uncertainty. Accordingly, no assurance can be given that we have qualified or will qualify as a RIC. If we fail to qualify as a RIC for any reason and become subject to regular "C" corporation income tax, the resulting corporate taxes could substantially reduce our net assets, the amount of income available for distribution and the amount of our distributions. Such a failure would have a material adverse effect on us and our stockholders. See "Certain Material U.S. Federal Income Tax Considerations Taxation as a RIC."

We may have difficulty paying our required distributions under applicable tax rules if we recognize income before or without receiving cash representing such income.

For U.S. federal income tax purposes, we include in income certain amounts that we have not yet received in cash, such as original issue discount, which may arise if we receive warrants in connection with the making of a loan or possibly in other circumstances, or payment-in-kind interest, which represents contractual interest added to the loan balance and due at the end of the loan term. Such original issue discount or increases in loan balances are included in income before we receive any corresponding cash payments. We also may be required to include in income certain other amounts that we will not receive in cash, including, for example, non-cash income from payment-in-kind securities, deferred payment securities and hedging and foreign currency transactions.

Since, in certain cases, we may recognize income before or without receiving cash representing such income, we may have difficulty meeting the U.S. federal income tax requirement to distribute generally an amount equal to at least 90% of our investment company taxable income to maintain our status as a RIC. Accordingly, we may have to sell some of our investments at times we would not consider advantageous, raise additional debt or equity capital or reduce new investment originations to meet these distribution requirements. If we are not able to obtain cash from other sources, we may fail to qualify as a RIC and thus be subject to additional corporate-level taxes. See "Certain Material U.S. Federal Income Tax Considerations Taxation as a RIC."

If a portfolio company defaults on a loan that is structured to provide accrued interest, it is possible that accrued interest previously used in the calculation of the incentive fee will become uncollectible. The investment adviser is not under any obligation to reimburse us for any part of the incentive fee it received that was based on accrued income that we never receive as a result of a default by an entity on the obligation that resulted in the accrual of such income.

We may in the future determine to fund a portion of our investments with preferred stock, which would magnify the potential for gain or loss and the risks of investing in us in the same way as our borrowings.

Because preferred stock is another form of leverage and the dividends on any preferred stock we issue must be cumulative, preferred stock has the same risks to our common stockholders as borrowings. Payment of such dividends and repayment of the liquidation preference of such preferred stock must take preference over any dividends or other payments to our common stockholders, and preferred stockholders are not subject to any of our expenses or losses and are not entitled to participate in any income or appreciation in excess of their stated preference.

Table of Contents

We are exposed to risks associated with changes in interest rates.

General interest rate fluctuations may have a substantial negative impact on our investments and investment opportunities and, accordingly, may have a material adverse effect on our investment objective and rate of return on invested capital. Because we borrow money and may issue debt securities or preferred stock to make investments, our net investment income is dependent upon the difference between the rate at which we borrow funds or pay interest or dividends on such debt securities or preferred stock and the rate at which we invest these funds. As a result, there can be no assurance that a significant change in market interest rates will not have a material adverse effect on our net investment income. Trading prices for debt that pays a fixed rate of return tend to fall as interest rates rise. Trading prices tend to fluctuate more for fixed-rate securities that have longer maturities. We have entered into certain hedging transactions, such as interest rate swap agreements, to mitigate our exposure to adverse fluctuations in interest rates, and we may continue to do so in the future. However, we cannot assure you that such transactions will be successful in mitigating our exposure to credit risk. Hedging transactions may also limit our ability to participate in the benefits of lower interest rates with respect to our portfolio investments. Although we have no policy governing the maturities of our investments, under current market conditions we expect that we will invest in a portfolio of debt generally having maturities of up to 10 years. This means that we are subject to greater risk (other things being equal) than a fund invested solely in shorter-term securities. A decline in the prices of the debt we own could adversely affect the trading price of our shares. Also, an increase in interest rates available to investors could make investment in our common stock less attractive if we are not able to increase our dividend rate, which could reduce the value of our common stock.

Many of our portfolio investments are not publicly traded and, as a result, there is uncertainty as to the value of our portfolio investments.

A large percentage of our portfolio investments are not publicly traded. The fair value of investments that are not publicly traded may not be readily determinable. We value these investments quarterly at fair value as determined in good faith by our board of directors based on the input of our management and audit committee and independent valuation firms that have been engaged at the direction of the board to assist in the valuation of each portfolio investment without a readily available market quotation at least once during a trailing 12-month period. The valuation process is conducted at the end of each fiscal quarter, with approximately 50% (based on value) of our valuations of portfolio companies without readily available market quotations subject to review by an independent valuation firm each quarter. However, we may use additional independent valuation firms to review our valuation of investments more frequently, including in connection with the occurrence of significant events or changes in value affecting a particular investment. The types of factors that may be considered in valuing our investments include the enterprise value of the portfolio company, the nature and realizable value of any collateral, the portfolio company's ability to make payments and its earnings, the markets in which the portfolio company does business, comparison to publicly traded companies, discounted cash flow and other relevant factors. Because such valuations, and particularly valuations of private investments and private companies, are inherently uncertain, may fluctuate over short periods of time and may be based on estimates, our determinations of fair value may differ materially from the values that would have been used if a ready market for these investments existed and may differ materially from the values that we may ultimately realize. Our net asset value per share could be adversely affected if our determinations regarding the fair value of these investments are materially higher than the values that we realize

The lack of liquidity in our investments may adversely affect our business.

As we generally make investments in private companies, substantially all of these investments are subject to legal and other restrictions on resale or are otherwise less liquid than publicly traded securities. The illiquidity of our investments may make it difficult for us to sell such investments if the need arises. In addition, if we are required to liquidate all or a portion of our portfolio quickly, we may realize significantly less than the value at which we have recorded our investments. In addition, we may face other restrictions on our ability to liquidate an investment in a portfolio company to the extent that we or an affiliated manager of Ares has material non-public information regarding such portfolio company.

We may experience fluctuations in our quarterly results.

We could experience fluctuations in our quarterly operating results due to a number of factors, including the interest rates payable on the debt investments we make, the default rates on such investments, the level of our expenses, variations in and the timing of the recognition of realized and unrealized gains or losses and the degree to which we encounter competition in our markets and general economic conditions. As a result of these factors, results for any period should not be relied upon as being indicative of performance in future periods.

There are significant potential conflicts of interest that could impact our investment returns.

Certain of our executive officers and directors, and members of the investment committee of our investment adviser, serve or may serve as officers, directors or principals of other entities and affiliates of our investment adviser and investment funds managed by our affiliates. Accordingly, they may have obligations to investors in those entities, the fulfillment of which might not be in our or our stockholders' best interests or that may require them to devote time to services for other entities, which could interfere with the time available to provide services to us. For example, Messrs. Ressler, Rosenthal, Kissick and Sachs each have significant responsibilities for other Ares funds. Messrs. Ressler and Rosenthal are required to devote a substantial majority of their business time, and Mr. Kissick is required to devote a majority of his business time, to the affairs of ACOF. However, Ares believes that the efforts of Messrs. Ressler, Rosenthal and Kissick relative to Ares Capital and ACOF are synergistic with and beneficial to the affairs of each of Ares Capital and ACOF.

In addition, certain Ares funds may have investment objectives that compete or overlap with, and may from time to time invest in asset classes similar to those targeted by, Ares Capital. We may compete with these Ares funds or other investment vehicles managed by our investment adviser and its affiliates for capital and investment opportunities. Ares Capital Management endeavors to allocate investment opportunities in a fair and equitable manner, and in any event consistent with any fiduciary duties owed to Ares Capital. Nevertheless, it is possible that we may not be given the opportunity to participate in certain investments made by investment funds managed by investment managers affiliated with Ares Capital Management. In addition, there may be conflicts in the allocation of investment opportunities among us and the funds managed by us or one or more of our controlled affiliates, including IHAM, or among the funds they manage. We may or may not participate in investments made by funds managed by us or one or more of our controlled affiliates.

We have from time to time sold assets to certain funds managed by IHAM and, as part of our investment strategy, we may offer to sell additional assets to funds managed by us and/or one or more of our controlled affiliates or we may purchase assets from funds managed by us, IHAM and/or one or more of our controlled affiliates. In addition, funds managed by us, IHAM or one or more of our controlled affiliates may offer assets to or may purchase assets from one another. While assets may be sold or purchased at prices that are consistent with those that could be obtained from third parties in the marketplace, and although these types of transactions generally require approval of one or more

Table of Contents

independent parties, there is an inherent conflict of interest in such transactions between us, IHAM and funds managed by us or one of our controlled affiliates.

We pay management and incentive fees to Ares Capital Management, and reimburse Ares Capital Management for certain expenses it incurs. In addition, investors in our common stock will invest on a gross basis and receive distributions on a net basis after expenses, resulting in, among other things, a lower rate of return than one might achieve through direct investments.

Ares Capital Management's management fee is based on a percentage of our total assets (other than cash or cash equivalents but including assets purchased with borrowed funds) and Ares Capital Management may have conflicts of interest in connection with decisions that could affect our total assets, such as decisions as to whether to incur indebtedness or to make future acquisitions.

The part of the incentive fee payable by us that relates to our pre-incentive fee net investment income is computed and paid on income that may include interest that is accrued but not yet received in cash. If a portfolio company defaults on a loan that is structured to provide accrued interest, it is possible that accrued interest previously used in the calculation of the incentive fee will become uncollectible.

Our investment advisory and management agreement renews for successive annual periods if approved by our board of directors or by the affirmative vote of the holders of a majority of our outstanding voting securities, including, in either case, approval by a majority of our directors who are not "interested persons" of the Company as defined in Section 2(a)(19) of the Investment Company Act. However, both we and Ares Capital Management have the right to terminate the agreement without penalty upon 60 days' written notice to the other party. Moreover, conflicts of interest may arise if our investment adviser seeks to change the terms of our investment advisory and management agreement, including, for example, the terms for compensation. While any material change to the investment advisory and management agreement must be submitted to stockholders for approval under the Investment Company Act, we may from time to time decide it is appropriate to seek stockholder approval to change the terms of the agreement.

Pursuant to a separate amended and restated administration agreement, referred to herein as our "administration agreement," Ares Operations, an affiliate of Ares Capital Management, furnishes us with administrative services and we pay Ares Operations at cost our allocable portion of overhead and other expenses incurred by Ares Operations in performing its obligations under the administration agreement, including our allocable portion of the cost of our officers and their respective staffs.

Our portfolio company, IHAM, is party to a separate administration agreement, referred to herein as the "IHAM administration agreement," with Ares Operations, pursuant to which Ares Operations provides IHAM with the facilities and administrative services necessary for the operations of IHAM. Under the IHAM administration agreement, IHAM reimburses Ares Operations for the costs associated with such services, including Ares Operations' allocable portion of overhead and the cost of its officers and respective staff in performing its obligations under the IHAM administration agreement. Prior to entering into the IHAM administration agreement, IHAM was party to a services agreement with Ares Capital Management, pursuant to which Ares Capital Management provided similar services.

We rent office space directly from a third party pursuant to a lease that expires on February 27, 2011. In addition, we have entered into a sublease with Ares Management whereby Ares Management subleases approximately 25% of the office space for a fixed rent equal to 25% of the basic annual rent payable by us under this lease, plus certain additional costs and expenses. Further, IHAM reimburses us for a portion of our total rent, plus certain additional costs and expenses, which corresponds to the amount of office space used by IHAM. We recently entered into a new office lease pursuant to which we will lease new office facilities from a third party and start to pay rent on the new

Table of Contents

office space in the first quarter of 2011. We also entered into separate subleases with Ares Management and IHAM, pursuant to which Ares Management and IHAM will sublease approximately 15% and 20%, respectively, of the new office space, for a fixed rent equal to 15% and 20%, respectively, of the basic annual rent payable by us under the new office lease, plus certain additional costs and expenses.

As a result of the arrangements described above, there may be times when the management teams of Ares Capital Management and Ares Management have interests that differ from those of our stockholders, giving rise to a conflict.

Our stockholders may have conflicting investment, tax and other objectives with respect to their investments in us. The conflicting interests of individual stockholders may relate to or arise from, among other things, the nature of our investments, the structure or the acquisition of our investments, and the timing of disposition of our investments. As a consequence, conflicts of interest may arise in connection with decisions made by our investment adviser, including with respect to the nature or structuring of our investments, that may be more beneficial for one stockholder than for another stockholder, especially with respect to stockholders' individual tax situations. In selecting and structuring investments appropriate for us, our investment adviser will consider the investment and tax objectives of the Company and our stockholders, as a whole, not the investment, tax or other objectives of any stockholder individually.

Changes in laws or regulations governing our operations or the operations of our portfolio companies, changes in the interpretation thereof or newly enacted legislation and regulations, such as the Dodd-Frank Act, and any failure by us or our portfolio companies to comply with these laws or regulations, could require changes to certain business practices of us or our portfolio companies, negatively impact the operations, cash flows or financial condition of us or our portfolio companies, impose additional costs on us or our portfolio companies or otherwise adversely affect our business or the business of our portfolio companies.

We and our portfolio companies are subject to regulation by laws at the local, state and federal levels. These laws and regulations, as well as their interpretation, may be changed from time to time, and new laws and regulations may be enacted. Accordingly, any change in these laws or regulations, changes in their interpretation, or newly enacted legislation or regulation, and any failure by us or our portfolio companies to comply with these laws or regulations, could require changes to certain business practices of us or our portfolio companies, negatively impact the operations, cash flows or financial condition of us or our portfolio companies, impose additional costs on us or our portfolio companies or otherwise adversely affect our business or the business of our portfolio companies.

On July 21, 2010, President Obama signed into law the Dodd-Frank Act. Many of the provisions of the Dodd-Frank Act have extended implementation periods and delayed effective dates and will require extensive rulemaking by regulatory authorities. In particular, Title IV of the Dodd-Frank Act, the Private Fund Investment Advisers Registration Act of 2010 (the "Advisers Registration Act"), becomes effective one year after the date of enactment and eliminates the "private adviser exemption" from SEC registration currently contained in Section 203(b)(3) of the Advisers Act. This provision exempted from registration investment advisers who do not hold themselves out to the public as investment advisers and have fewer than 15 clients. As a result, many investment advisers to private funds (with some exceptions) will be required to register with the SEC and will become subject to substantial regulatory reporting and recordkeeping requirements regarding the private funds they advise.

While the impact of the Dodd-Frank Act on us and our portfolio companies may not be known for an extended period of time, the Dodd-Frank Act, including future rules implementing its provisions and the interpretation of those rules, along with other legislative and regulatory proposals directed at

Table of Contents

the financial services industry or affecting taxation that are proposed or pending in the U.S. Congress, may negatively impact the operations, cash flows or financial condition of us or our portfolio companies, impose additional costs on us or our portfolio companies, intensify the regulatory supervision of us or our portfolio companies or otherwise adversely affect our business or the business of our portfolio companies. In particular, the Advisers Registration Act will likely require our wholly owned portfolio company, IHAM, to register as an investment adviser under the Advisers Act. This would require IHAM to comply with the regulatory restrictions and obligations imposed on registered investment advisers generally. In addition, as a BDC, we are currently restricted in our ability to invest in a registered investment adviser.

We currently intend to seek relief from the SEC to enable us to continue to invest in IHAM; however, there can be no assurance that such relief will be granted. If we are not able to obtain relief, we may not be able to make future investments in IHAM, which could harm IHAM's business and the performance of our investments in IHAM.

Our investment adviser's liability is limited under the investment advisory and management agreement, and we are required to indemnify our investment adviser against certain liabilities, which may lead our investment adviser to act in a riskier manner on our behalf than it would when acting for its own account.

Our investment adviser has not assumed any responsibility to us other than to render the services described in the investment advisory and management agreement, and it will not be responsible for any action of our board of directors in declining to follow our investment adviser's advice or recommendations. Pursuant to the investment advisory and management agreement, our investment adviser and its managing members, officers and employees will not be liable to us for their acts under the investment advisory and management agreement, absent willful misfeasance, bad faith, gross negligence or reckless disregard in the performance of their duties. We have agreed to indemnify, defend and protect our investment adviser and its managing members, officers and employees with respect to all damages, liabilities, costs and expenses resulting from acts of our investment adviser not arising out of willful misfeasance, bad faith, gross negligence or reckless disregard in the performance of their duties under the investment advisory and management agreement. These protections may lead our investment adviser to act in a riskier manner when acting on our behalf than it would when acting for its own account. See "Risk Factors Risks Relating to Our Investments Our investment adviser's incentive fee may induce Ares Capital Management to make certain investments, including speculative investments."

We may be obligated to pay our investment adviser incentive compensation even if we incur a loss.

Our investment adviser is entitled to incentive compensation for each fiscal quarter in an amount equal to a percentage of the excess of our pre-incentive fee net investment income for that quarter (before deducting incentive compensation, net operating losses and certain other items) above a threshold return for that quarter. Our pre-incentive fee net investment income for incentive compensation purposes excludes realized and unrealized capital losses or depreciation that we may incur in the fiscal quarter, even if such capital losses or depreciation result in a net loss on our statement of operations for that quarter. Thus, we may be required to pay our manager incentive compensation for a fiscal quarter even if there is a decline in the value of our portfolio or we incur a net loss for that quarter.

Under the investment advisory and management agreement, we will defer cash payment of any incentive fee otherwise earned by our investment adviser if, during the most recent four full calendar quarter periods ending on or prior to the date such payment is to be made, the sum of (a) our aggregate distributions to our stockholders and (b) our change in net assets (defined as total assets less indebtedness and before taking into account any incentive fees payable during the period) is less than

Table of Contents

8.0% of our net assets at the beginning of such period. These calculations will be adjusted for any share issuances or repurchases. Any deferred incentive fees will be carried over for payment in subsequent calculation periods to the extent such payment can then be made under the investment advisory and management agreement.

We may not replicate Ares' historical success and our ability to enter into transactions with Ares and our other affiliates is restricted.

Investors in Ares Capital are not acquiring an interest in other Ares managed funds. Accordingly, we cannot assure you that Ares Capital will replicate Ares' historical success, and we caution you that our investment returns could be substantially lower than the returns achieved by those funds.

Further, we and certain of our controlled affiliates are prohibited under the Investment Company Act from knowingly participating in certain transactions with our upstream affiliates, our investment adviser and its affiliates without the prior approval of our independent directors and, in some cases, the SEC. Any person that owns, directly or indirectly, 5% or more of our outstanding voting securities is our upstream affiliate for purposes of the Investment Company Act and we are generally prohibited from buying or selling any security (other than our securities) from or to such affiliate, absent the prior approval of our independent directors. The Investment Company Act also prohibits "joint" transactions with an upstream affiliate, or our investment adviser or its affiliates, which could include investments in the same portfolio company (whether at the same or different times), without prior approval of our independent directors. In addition, we and certain of our controlled affiliates are prohibited from buying or selling any security from or to, or entering into joint transactions with, our investment adviser and its affiliates, or any person who owns more than 25% of our voting securities or is otherwise deemed to control, be controlled by, or be under common control with us, absent the prior approval of the SEC through an exemptive order (other than in certain limited situations pursuant to current regulatory guidance). The analysis of whether a particular transaction constitutes a joint transaction requires a review of the relevant facts and circumstances then existing.

We have applied for an exemptive order from the SEC that would permit us and certain of our controlled affiliates to co-invest with funds managed by Ares. Any such order will be subject to certain terms and conditions and there can be no assurance that such order will be granted by the SEC. Accordingly, we cannot assure you that we or our controlled affiliates will be permitted to co-invest with funds managed by Ares, other than in the limited circumstances currently permitted by regulatory guidance or in the absence of a joint transaction.

RISKS RELATING TO OUR INVESTMENTS

Price declines and illiquidity in the corporate debt markets have adversely affected, and may in the future adversely affect, the fair value of our portfolio investments, reducing our net asset value through increased net unrealized depreciation.

As a BDC, we are required to carry our investments at market value or, if no market value is ascertainable, at fair value as determined in good faith by or under the direction of our board of directors. We may take into account the following types of factors, if relevant, in determining the fair value of our investments: the enterprise value of a portfolio company (an estimate of the total fair value of the portfolio company's debt and equity), the nature and realizable value of any collateral, the portfolio company's ability to make payments and its earnings and discounted cash flow, the markets in which the portfolio company does business, a comparison of the portfolio company's securities to publicly traded securities, changes in the interest rate environment and the credit markets generally that may affect the price at which similar investments may be made in the future and other relevant factors. When an external event such as a purchase transaction, public offering or subsequent equity

Table of Contents

sale occurs, we use the pricing indicated by the external event to corroborate our valuation. Decreases in the market values or fair values of our investments are recorded as unrealized depreciation. Unprecedented declines in prices and liquidity in the corporate debt markets resulted in significant net unrealized depreciation in our portfolio in the recent past. The effect of all of these factors on our portfolio has reduced our net asset value by increasing net unrealized depreciation in our portfolio. Depending on market conditions, we could incur substantial realized losses and may suffer additional unrealized losses in future periods, which could have a material adverse impact on our business, financial condition and results of operations.

Economic recessions or downturns could impair our portfolio companies and harm our operating results.

As of the date of this prospectus, the economy recently has been in the midst of a recession and in the difficult part of a credit cycle with industry defaults increasing. Many of our portfolio companies may be materially and adversely affected by the credit cycle and, in turn, may be unable to satisfy their financial obligations (including their loans to us) over the coming months.

Many of our portfolio companies may be susceptible to economic slowdowns or recessions and may be unable to repay our loans during these periods. Therefore, our non-performing assets may increase and the value of our portfolio may decrease during these periods if we are required to write down the values of our investments. Adverse economic conditions also may decrease the value of collateral securing some of our loans and the value of our equity investments. Economic slowdowns or recessions could lead to financial losses in our portfolio and a decrease in revenues, net income and assets. Unfavorable economic conditions also could increase our funding costs, limit our access to the capital markets or result in a decision by lenders not to extend credit to us. These events could prevent us from increasing investments and harm our operating results.

A portfolio company's failure to satisfy financial or operating covenants imposed by us or other lenders could lead to defaults and, potentially, acceleration of the time when the loans are due and foreclosure on its secured assets, which could trigger cross defaults under other agreements and jeopardize our portfolio company's ability to meet its obligations under the debt that we hold and the value of any equity securities we own. We may incur expenses to the extent necessary to seek recovery upon default or to negotiate new terms with a defaulting portfolio company.

Investments in privately held middle market companies involve significant risks.

We primarily invest in privately held U.S. middle market companies. Investments in privately held middle market companies involve a number of significant risks, including the following:

these companies may have limited financial resources and may be unable to meet their obligations, which may be accompanied by a deterioration in the value of any collateral and a reduction in the likelihood of us realizing any guarantees we may have obtained in connection with our investment;

they typically have shorter operating histories, narrower product lines and smaller market shares than larger businesses, which tend to render them more vulnerable to competitors' actions and market conditions, as well as general economic downturns;

they typically depend on the management talents and efforts of a small group of persons; therefore, the death, disability, resignation or termination of one or more of these persons could have a material adverse impact on our portfolio company and, in turn, on us;

there is generally little public information about these companies. These companies and their financial information are not subject to the Sarbanes Oxley Act of 2002 and other rules that govern public companies, and we may be unable to uncover all material

Table of Contents

information about these companies, which may prevent us from making a fully informed investment decision and cause us to lose money on our investments;

they generally have less predictable operating results, and may require substantial additional capital to support their operations, finance expansion or maintain their competitive position. In addition, our executive officers, directors and our investment adviser may, in the ordinary course of business, be named as defendants in litigation arising from our investments in the portfolio companies; and

they may have difficulty accessing the capital markets to meet future capital needs.

Our debt investments may be risky, and we could lose all or part of our investment.

The debt that we invest in is typically not initially rated by any rating agency, but we believe that if such investments were rated, they would be below investment grade (rated lower than "Baa3" by Moody's Investors Service, lower than "BBB-" by Fitch Ratings or lower than "BBB-" by Standard & Poor's). Indebtedness of below investment grade quality is regarded as having predominantly speculative characteristics with respect to the issuer's capacity to pay interest and repay principal. Our mezzanine investments may result in an above average amount of risk and volatility or loss of principal. We also invest in assets other than mezzanine investments, including first and second lien loans, high-yield securities, U.S. government securities, credit derivatives and other structured securities and certain direct equity investments. These investments will entail additional risks that could adversely affect our investment returns. In addition, to the extent interest payments associated with such debt are deferred, such debt will be subject to greater fluctuations in value based on changes in interest rates. Also, such debt could subject us to phantom income, and since we generally do not receive any cash prior to maturity of the debt, the investment is of greater risk.

Investments in equity securities involve a substantial degree of risk.

We may purchase common and other equity securities. Although common stocks have historically generated higher average total returns than fixed income securities over the long term, common stocks also have experienced significantly more volatility in those returns and in recent years have significantly under performed relative to fixed income securities. The equity securities we acquire may fail to appreciate and may decline in value or become worthless and our ability to recover our investment will depend on our portfolio company's success. Investments in equity securities involve a number of significant risks, including:

any equity investment we make in a portfolio company could be subject to further dilution as a result of the issuance of additional equity interests and to serious risks as a junior security that will be subordinate to all indebtedness or senior securities in the event that the issuer is unable to meet its obligations or becomes subject to a bankruptcy process;

to the extent that the portfolio company requires additional capital and is unable to obtain it, we may not recover our investment in equity securities; and

in some cases, equity securities in which we invest will not pay current dividends, and our ability to realize a return on our investment, as well as to recover our investment, will be dependent on the success of our portfolio companies. Even if the portfolio companies are successful, our ability to realize the value of our investment may be dependent on the occurrence of a liquidity event, such as a public offering or the sale of the portfolio company. It is likely to take a significant amount of time before a liquidity event occurs or we can sell our equity investments. In addition, the equity securities we receive or invest in may be subject to restrictions on resale during periods in which it could be advantageous to sell.

Table of Contents

There are special risks associated with investing in preferred securities, including:

preferred securities may include provisions that permit the issuer, at its discretion, to defer distributions for a stated period without any adverse consequences to the issuer. If we own a preferred security that is deferring its distributions, we may be required to report income for U.S. federal income tax purposes before we receive such distributions;

preferred securities are subordinated to debt in terms of priority to corporate income and liquidation payments, and therefore will be subject to greater credit risk than debt;

preferred securities may be substantially less liquid than many other securities, such as common stocks or U.S. government securities; and

generally, preferred security holders have no voting rights with respect to the issuing company, subject to limited exceptions.

Additionally, when we invest in first and second lien senior loans or mezzanine debt, we may acquire warrants or other equity securities as well. Our goal is ultimately to dispose of such equity interests and realize gains upon our disposition of such interests. However, the equity interests we receive may not appreciate in value and, in fact, may decline in value. Accordingly, we may not be able to realize gains from our equity interests, and any gains that we do realize on the disposition of any equity interests may not be sufficient to offset any other losses we experience.

We may invest, to the extent permitted by law, in the equity securities of investment funds that are operating pursuant to certain exceptions to the Investment Company Act and in advisers to similar investment funds, and, to the extent we so invest, will bear our ratable share of any such company's expenses, including management and performance fees. We will also remain obligated to pay management and incentive fees to Ares Capital Management with respect to the assets invested in the securities and instruments of such companies. With respect to each of these investments, each of our common stockholders will bear his or her share of the management and incentive fee of Ares Capital Management as well as indirectly bearing the management and performance fees and other expenses of any such investment funds or advisers.

Also, as a result of the Allied Acquisition, Allied Capital's equity investments, including equity investments larger than those we have traditionally made and equity investments pursuant to which Allied Capital controlled a particular portfolio company, became part of our portfolio. We intend to actively seek opportunities over time to dispose of certain of these investments and rotate them into higher-yielding first and second lien senior loans and mezzanine debt investments. However, there can be no assurance that this strategy will be successful.

There may be circumstances where our debt investments could be subordinated to claims of other creditors or we could be subject to lender liability claims.

If one of our portfolio companies were to go bankrupt, even though we may have structured our interest as senior debt, depending on the facts and circumstances, a bankruptcy court might recharacterize our debt holding as an equity investment and subordinate all or a portion of our claim to that of other creditors. In addition, lenders can be subject to lender liability claims for actions taken by them where they become too involved in the borrower's business or exercise control over the borrower. For example, we could become subject to a lender's liability claim, if, among other things, we actually render significant managerial assistance.

Table of Contents

Our portfolio companies may incur debt or issue equity securities that rank equally with, or senior to, our investments in such companies.

Our portfolio companies may have, or may be permitted to incur, other debt, or issue other equity securities, that rank equally with, or senior to, our investments. By their terms, such instruments may provide that the holders are entitled to receive payment of dividends, interest or principal on or before the dates on which we are entitled to receive payments in respect of our investments. These debt instruments usually prohibit the portfolio companies from paying interest on or repaying our investments in the event and during the continuance of a default under such debt. Also, in the event of insolvency, liquidation, dissolution, reorganization or bankruptcy of a portfolio company, holders of securities ranking senior to our investment in that portfolio company typically are entitled to receive payment in full before we receive any distribution in respect of our investment. After repaying such holders, the portfolio company may not have any remaining assets to use for repaying its obligation to us. In the case of securities ranking equally with our investments, we would have to share on an equal basis any distributions with other security holders in the event of an insolvency, liquidation, dissolution, reorganization or bankruptcy of the relevant portfolio company.

The rights we may have with respect to the collateral securing any junior priority loans we make to our portfolio companies may also be limited pursuant to the terms of one or more intercreditor agreements that we enter into with the holders of senior debt. Under such an intercreditor agreement, at any time that senior obligations are outstanding, we may forfeit certain rights with respect to the collateral to the holders of the senior obligations. These rights may include the right to commence enforcement proceedings against the collateral, the right to control the conduct of such enforcement proceedings, the right to approve amendments to collateral documents, the right to release liens on the collateral and the right to waive past defaults under collateral documents. We may not have the ability to control or direct such actions, even if as a result our rights as junior lenders are adversely affected.

When we are a debt or minority equity investor in a portfolio company, we may not be in a position to exert influence on the entity, and management of the company may make decisions that could decrease the value of our portfolio holdings.

We make both debt and minority equity investments; therefore, we are subject to the risk that a portfolio company may make business decisions with which we disagree, and the stockholders and management of such company may take risks or otherwise act in ways that do not serve our interests. As a result, a portfolio company may make decisions that could decrease the value of our investment.

Our portfolio companies may be highly leveraged.

Some of our portfolio companies may be highly leveraged, which may have adverse consequences to these companies and to us as an investor. These companies may be subject to restrictive financial and operating covenants and the leverage may impair these companies' ability to finance their future operations and capital needs. As a result, these companies' flexibility to respond to changing business and economic conditions and to take advantage of business opportunities may be limited. Further, a leveraged company's income and net assets will tend to increase or decrease at a greater rate than if borrowed money were not used.

Our investment adviser's incentive fee may induce Ares Capital Management to make certain investments, including speculative investments.

The incentive fee payable by us to Ares Capital Management may create an incentive for Ares Capital Management to make investments on our behalf that are risky or more speculative than would be the case in the absence of such compensation arrangement. The way in which the incentive fee

Table of Contents

payable to our investment adviser is determined, which is calculated as a percentage of the return on invested capital, may encourage our investment adviser to use leverage to increase the return on our investments. Under certain circumstances, the use of leverage may increase the likelihood of default, which would disfavor the holders of our common stock, including investors in offerings of common stock, securities convertible into our common stock or warrants representing rights to purchase our common stock or securities convertible into our common stock pursuant to this prospectus. In addition, the investment adviser will receive the incentive fee based, in part, upon net capital gains realized on our investments. Unlike the portion of the incentive fee based on income, there is no hurdle rate applicable to the portion of the incentive fee based on net capital gains. As a result, the investment adviser may have a tendency to invest more in investments that are likely to result in capital gains as compared to income producing securities. Such a practice could result in our investing in more speculative securities than would otherwise be the case, which could result in higher investment losses, particularly during economic downturns. The part of the incentive fee payable by us that relates to our pre-incentive fee net investment income will be computed and paid on income that may include interest that is accrued but not yet received in cash. If a portfolio company defaults on a loan that is structured to provide accrued interest, it is possible that accrued interest previously used in the calculation of the incentive fee will become uncollectible. The investment adviser is not under any obligation to reimburse us for any part of the incentive fee it received that was based on such accrued interest that we never actually receive.

Because of the structure of the incentive fee, it is possible that we may have to pay an incentive fee in a quarter where we incur a loss. For example, if we receive pre-incentive fee net investment income in excess of the hurdle rate for a quarter, we will pay the applicable incentive fee even if we have incurred a loss in that quarter due to realized capital losses. In addition, if market interest rates rise, we may be able to invest our funds in debt instruments that provide for a higher return, which would increase our pre-incentive fee net investment income and make it easier for our investment adviser to surpass the fixed hurdle rate and receive an incentive fee based on such net investment income.

Our investments in foreign debt may involve significant risks in addition to the risks inherent in U.S. investments. We may expose ourselves to risks if we engage in hedging transactions.

Our investment strategy contemplates potential investments in debt of foreign companies. Investing in foreign companies may expose us to additional risks not typically associated with investing in U.S. companies. These risks include changes in exchange control regulations, political and social instability, expropriation, imposition of foreign taxes (potentially at confiscatory levels), less liquid markets, less available information than is generally the case in the United States, higher transaction costs, less government supervision of exchanges, brokers and issuers, less developed bankruptcy laws, difficulty in enforcing contractual obligations, lack of uniform accounting and auditing standards and greater price volatility.

Although most of our investments will be U.S. dollar denominated, our investments that are denominated in a foreign currency will be subject to the risk that the value of a particular currency will change in relation to one or more other currencies. Among the factors that may affect currency values are trade balances, the level of short-term interest rates, differences in relative values of similar assets in different currencies, long-term opportunities for investment and capital appreciation, and political developments. We may employ hedging techniques to minimize these risks, but we cannot assure you that such strategies will be effective.

We have and may in the future enter into hedging transactions, which may expose us to risks associated with such transactions. We may utilize instruments such as forward contracts, currency options and interest rate swaps, caps, collars and floors to seek to hedge against fluctuations in the relative values of our portfolio positions from changes in currency exchange rates and market interest

Table of Contents

rates. Use of these hedging instruments may include counter party credit risk. Hedging against a decline in the values of our portfolio positions does not eliminate the possibility of fluctuations in the values of such positions or prevent losses if the values of such positions decline. However, such hedging can establish other positions designed to gain from those same developments, thereby offsetting the decline in the value of such portfolio positions. Such hedging transactions may also limit the opportunity for gain if the values of the underlying portfolio positions should increase. Moreover, it may not be possible to hedge against an exchange rate or interest rate fluctuation that is so generally anticipated that we are not able to enter into a hedging transaction at an acceptable price.

Therefore, while we may enter into such transactions to seek to reduce currency exchange rate and interest rate risks, unanticipated changes in currency exchange rates or interest rates may result in poorer overall investment performance than if we had not engaged in any such hedging transactions. In addition, the degree of correlation between price movements of the instruments used in a hedging strategy and price movements in the portfolio positions being hedged may vary. Moreover, for a variety of reasons, we may not seek to establish a perfect correlation between such hedging instruments and the portfolio holdings being hedged. Any such imperfect correlation may prevent us from achieving the intended hedge and expose us to risk of loss. In addition, it may not be possible to hedge fully or perfectly against currency fluctuations affecting the value of securities denominated in non-U.S. currencies because the value of those securities is likely to fluctuate as a result of factors not related to currency fluctuations. See also "Risk Factors Risk Relating to our Business We are exposed to risks associated with changes in interest rates."

We may initially invest a portion of the net proceeds of offerings pursuant to this prospectus primarily in high-quality short-term investments, which will generate lower rates of return than those expected from the interest generated on first and second lien loans and mezzanine debt.

We may initially invest a portion of the net proceeds of offerings primarily in cash, cash equivalents, U.S. government securities and other high-quality short-term investments. These securities may earn yields substantially lower than the income that we anticipate receiving once we are fully invested in accordance with our investment objective. As a result, we may not be able to achieve our investment objective and/or pay any dividends during this period or, if we are able to do so, such dividends may be substantially lower than the dividends that we expect to pay when our portfolio is fully invested. If we do not realize yields in excess of our expenses, we may incur operating losses and the market price of our shares may decline.

The Allied Acquisition may have triggered certain "change of control" provisions and other restrictions in certain of our and Allied Capital's contracts and the failure to obtain any required consents or waivers could adversely impact us.

Certain agreements of Allied Capital and Ares Capital or their controlled affiliates, including with respect to certain managed funds of Allied Capital and its affiliates, may have required the consent of one or more counterparties in connection with the Allied Acquisition. The failure to obtain any such consent may permit such counter-parties to terminate, or otherwise increase their rights or our or Allied Capital's obligations under, any such agreement because the Allied Acquisition may have violated an anti-assignment, change of control or similar provision. If this happens, we may have to seek to replace that agreement with a new agreement or seek a waiver or amendment to such agreement. We cannot assure you that we will be able to replace, amend or obtain a waiver under any such agreement on comparable terms or at all.

If any such agreement is material, the failure to obtain consents, amendments or waivers under, or to replace on similar terms or at all, any of these agreements could adversely affect the

Table of Contents

financial performance or results of operations of the Company, including preventing us from operating a material part of Allied Capital's business.

In addition, the Allied Acquisition may have violated, conflicted with, resulted in a breach of any provision of or the loss of any benefit under, constituted a default (or an event that, with or without notice or lapse of time or both, would constitute a default) under, or resulted in the termination, cancellation, acceleration or other change of any right or obligation (including any payment obligation) under our or Allied Capital's agreements. Any such violation, conflict, breach, loss, default or other effect could, if material, either individually or in the aggregate, adversely affect our business.

RISKS RELATING TO OFFERINGS PURSUANT TO THIS PROSPECTUS

Our shares of common stock have traded at a discount from net asset value and may do so again in the future, which could limit our ability to raise additional equity capital.

Shares of closed-end investment companies frequently trade at a market price that is less than the net asset value that is attributable to those shares. This characteristic of closed-end investment companies is separate and distinct from the risk that our net asset value per share may decline. It is not possible to predict whether any shares of common stock offered hereby will trade at, above, or below net asset value. During much of 2009, the stocks of BDCs as an industry, including at times shares of our common stock, traded below net asset value and at near historic lows as a result of concerns over liquidity, leverage restrictions and distribution requirements. When our common stock is trading below its net asset value per share, we will generally not be able to issue additional shares of our common stock at its market price without first obtaining approval for such issuance from our stockholders and our independent directors.

There is a risk that investors in our equity securities may not receive dividends or that our dividends may not grow over time and that investors in our debt securities may not receive all of the interest income to which they are entitled.

We intend to make distributions on a quarterly basis to our stockholders out of assets legally available for distribution. We cannot assure you that we will achieve investment results that will allow us to make a specified level of cash distributions or year-to-year increases in cash distributions. If we declare a dividend and if more stockholders opt to receive cash distributions rather than participate in our dividend reinvestment plan, we may be forced to sell some of our investments in order to make cash dividend payments.

In addition, due to the asset coverage test applicable to us as a BDC, we may be limited in our ability to make distributions. Further, if we invest a greater amount of assets in equity securities that do not pay current dividends, it could reduce the amount available for distribution. See "Price Range of Common Stock and Distributions."

The above referenced restrictions on distributions may also inhibit our ability to make required interest payments to holders of our debt securities, which may cause a default under the terms of our debt securities. Such a default could materially increase our cost of raising capital, as well as cause us to incur penalties under the terms of our debt securities.

Provisions of the Maryland General Corporation Law and of our charter and bylaws could deter takeover attempts and have an adverse impact on the price of our common stock.

The Maryland General Corporation Law, our charter and our bylaws contain provisions that may discourage, delay or make more difficult a change in control of Ares Capital or the removal of our directors. We are subject to the Maryland Business Combination Act, subject to any applicable

Table of Contents

requirements of the Investment Company Act. Our board of directors has adopted a resolution exempting from the Business Combination Act any business combination between us and any other person, subject to prior approval of such business combination by our board, including approval by a majority of our disinterested directors. If the resolution exempting business combinations is repealed or our board does not approve a business combination, the Business Combination Act may discourage third parties from trying to acquire control of us and increase the difficulty of consummating such an offer. Our bylaws exempt from the Maryland Control Share Acquisition Act acquisition Act also may make it more difficult for a third party to obtain control of us and increase the difficulty of consummating such an offer.

We have also adopted measures that may make it difficult for a third party to obtain control of us, including provisions of our charter classifying our board of directors in three classes serving staggered three-year terms, and provisions of our charter authorizing our board of directors to classify or reclassify shares of our stock in one or more classes or series, to cause the issuance of additional shares of our stock, and to amend our charter, without stockholder approval, to increase or decrease the number of shares of stock that we have authority to issue. These provisions, as well as other provisions of our charter and bylaws, may delay, defer or prevent a transaction or a change in control that might otherwise be in the best interests of our stockholders.

Investing in our securities may involve an above average degree of risk.

The investments we make in accordance with our investment objective may result in a higher amount of risk than alternative investment options and volatility or loss of principal. Our investments in portfolio companies may be highly speculative and aggressive, and therefore, an investment in our securities may not be suitable for someone with lower risk tolerance.

The market price of our common stock may fluctuate significantly.

The capital and credit markets have experienced a period of extreme volatility and disruption that began in 2007. The market price and liquidity of the market for shares of our common stock may be significantly affected by numerous factors, some of which are beyond our control and may not be directly related to our operating performance. These factors include:

significant volatility in the market price and trading volume of securities of publicly traded RICs, business development companies or other companies in our sector, which are not necessarily related to the operating performance of these companies;
price and volume fluctuations in the overall stock market from time to time;
changes in regulatory policies or tax guidelines, particularly with respect to RICs or business development companies;
loss of RIC status;
changes in our earnings or variations in our operating results;
changes in the value of our portfolio of investments;
any shortfall in revenue or net income or any increase in losses from levels expected by investors or securities analysts;
departure of Ares Capital Management's key personnel;

operating performance of companies comparable to us;

short-selling pressure with respect to shares of our common stock or BDCs generally;

46

Table of Contents

general economic trends and other external factors; and

loss of a major funding source.

In the past, following periods of volatility in the market price of a company's securities, securities class action litigation has often been brought against that company. If our stock price fluctuates significantly, we may be the target of securities litigation in the future. Securities litigation could result in substantial costs and divert management's attention and resources from our business.

The net asset value per share of our common stock may be diluted if we sell shares of our common stock in one or more offerings at prices below the then current net asset value per share of our common stock or securities to subscribe for or convertible into shares of our common stock.

At our 2010 Annual Stockholders Meeting, subject to certain determinations required to be made by our board of directors, our stockholders approved our ability to sell or otherwise issue shares of our common stock, not exceeding 25% of our then outstanding common stock, at a price below the then current net asset value per share during a period beginning on June 7, 2010 and expiring on the earlier of the one-year anniversary of the date of the 2010 Annual Stockholders Meeting and the date of our 2011 Annual Stockholders Meeting, which is expected to be held in May 2011.

In addition, at our 2009 Annual Stockholders Meeting, our stockholders approved a proposal authorizing us to sell or otherwise issue warrants or securities to subscribe for or convertible into shares of our common stock subject to certain limitations (including, without limitation, that the number of shares issuable does not exceed 25% of our then outstanding common stock and that the exercise or conversion price thereof is not, at the date of issuance, less than the greater of the market value per share and the net asset value per share of our common stock). The authorization granted to sell or authorize issue warrants or securities to subscribe for or convertible into shares of our common stock has no expiration.

Any decision to sell shares of our common stock below its then current net asset value per share or securities to subscribe for or convertible into shares of our common stock would be subject to the determination by our board of directors that such issuance is in our and our stockholders' best interests.

If we were to sell shares of our common stock below its then current net asset value per share, such sales would result in an immediate dilution to the net asset value per share of our common stock. This dilution would occur as a result of the sale of shares at a price below the then current net asset value per share of our common stock and a proportionately greater decrease in the stockholders' interest in our earnings and assets and their voting interest in us than the increase in our assets resulting from such issuance. Because the number of shares of common stock that could be so issued and the timing of any issuance is not currently known, the actual dilutive effect cannot be predicted.

In addition, if we issue warrants or securities to subscribe for or convertible into shares of our common stock, subject to certain limitations, the exercise or conversion price per share could be less than net asset value per share at the time of exercise or conversion (including through the operation of anti-dilution protections). Because we would incur expenses in connection with any issuance of such securities, such issuance could result in a dilution of the net asset value per share at the time of exercise or conversion. This dilution would include reduction in net asset value per share as a result of the proportionately greater decrease in the stockholders' interest in our earnings and assets and their voting interest than the increase in our assets resulting from such issuance.

Further, if current stockholders of the Company do not purchase any shares to maintain their percentage interest, regardless of whether such offering is above or below the then current net asset value per share, their voting power will be diluted. For additional information and hypothetical

Table of Contents

examples of these risks, see "Sales of Common Stock Below Net Asset Value" and the prospectus supplement pursuant to which such sale is made.

Your interest in us may be diluted if you do not fully exercise your subscription rights in any rights offering. In addition, if the subscription price is less than our net asset value per share, then you will experience an immediate dilution of the aggregate net asset value of your shares.

In the event we issue subscription rights, stockholders who do not fully exercise their subscription rights should expect that they will, at the completion of a rights offering pursuant to this prospectus, own a smaller proportional interest in us than would otherwise be the case if they fully exercised their rights. We cannot state precisely the amount of any such dilution in share ownership because we do not know at this time what proportion of the shares will be purchased as a result of such rights offering.

In addition, if the subscription price is less than the net asset value per share of our common stock, then our stockholders would experience an immediate dilution of the aggregate net asset value of their shares as a result of the offering. The amount of any decrease in net asset value is not predictable because it is not known at this time what the subscription price and net asset value per share will be on the expiration date of a rights offering or what proportion of the shares will be purchased as a result of such rights offering. Such dilution could be substantial. See "Risk Factors Risks Relating to Offerings Pursuant to this Prospectus The net asset value per share of our common stock and our stockholders' voting interests in us may be diluted if we sell shares of our common stock in one or more offerings at prices below the then current net asset value per share of our common stock or securities to subscribe for or convertible into shares of our common stock" and "Sales of Common Stock Below Net Asset Value."

Investors in offerings of our common stock will likely incur immediate dilution upon the closing of such offering.

We generally expect the public offering price of any offering of shares of our common stock to be higher than the book value per share of our outstanding common stock (unless we offer shares pursuant to a rights offering or after obtaining prior approval for such issuance from our stockholders and our independent directors). Accordingly, investors purchasing shares of common stock in offerings pursuant to this prospectus may pay a price per share that exceeds the tangible book value per share after such offering.

Our stockholders will experience dilution in their ownership percentage if they do not participate in our dividend reinvestment plan.

All dividends declared in cash payable to stockholders that are participants in our dividend reinvestment plan are automatically reinvested in shares of our common stock. As a result, our stockholders that do not participate in our dividend reinvestment plan will experience dilution in their ownership percentage of our common stock over time.

Our stockholders may receive shares of our common stock as dividends, which could result in adverse tax consequences to stockholders.

In order to satisfy the annual distribution requirement applicable to RICs, we have the ability to declare a large portion of a dividend in shares of our common stock instead of in cash. As long as a portion of such dividend is paid in cash (which portion can be as low as 10% for our taxable years ending on or before December 31, 2011) and certain requirements are met, the entire distribution would be treated as a dividend for U.S. federal income tax purposes. As a result, a stockholder would

Table of Contents

be taxed on 100% of the dividend in the same manner as a cash dividend, even though most of the dividend was paid in shares of our common stock.

Sales of substantial amounts of our common stock in the public market may have an adverse effect on the market price of our common stock.

Sales of substantial amounts of our common stock, or the availability of such common stock for sale, could adversely affect the prevailing market prices for our common stock. If this occurs and continues, it could impair our ability to raise additional capital through the sale of securities should we desire to do so.

The trading market or market value of our publicly issued debt securities may fluctuate.

Our publicly issued debt securities may or may not have an established trading market. We cannot assure you that a trading market for our publicly issued debt securities will ever develop or be maintained if developed. In addition to our creditworthiness, many factors may materially adversely affect the trading market for, and market value of, our publicly issued debt securities. These factors include, but are not limited to, the following:

the time remaining to the maturity of these debt securities;
the outstanding principal amount of debt securities with terms identical to these debt securities;
the ratings assigned by national statistical ratings agencies;
the general economic environment;
the supply of debt securities trading in the secondary market, if any;
the redemption or repayment features, if any, of these debt securities;
the level, direction and volatility of market interest rates generally; and

You should also be aware that there may be a limited number of buyers when you decide to sell your debt securities. This too may materially adversely affect the market value of the debt securities or the trading market for the debt securities.

Terms relating to redemption may materially adversely affect your return on any debt securities that we may issue.

market rates of interest higher or lower than rates borne by the debt securities.

If your debt securities are redeemable at our option, we may choose to redeem your debt securities at times when prevailing interest rates are lower than the interest rate paid on your debt securities. In addition, if your debt securities are subject to mandatory redemption, we may be required to redeem your debt securities also at times when prevailing interest rates are lower than the interest rate paid on your debt securities. In this circumstance, you may not be able to reinvest the redemption proceeds in a comparable security at an effective interest rate as high as your debt securities being redeemed.

Our credit ratings may not reflect all risks of an investment in our debt securities.

Our credit ratings are an assessment by third parties of our ability to pay our obligations. Consequently, real or anticipated changes in our credit ratings will generally affect the market value of our debt securities. Our credit ratings, however, may not reflect the potential impact of risks related to market conditions generally or other factors discussed above on the market value of or trading market for the publicly issued debt securities.

Table of Contents

FORWARD-LOOKING STATEMENTS

Some of the statements in this prospectus constitute forward-looking statements, which relate to future events or our future performance or financial condition. The forward-looking statements contained in this prospectus involve a number of risks and uncertainties, including statements concerning:

our, or our portfolio companies', future business, operations, operating results or prospects;
the return or impact of current and future investments;
the impact of a protracted decline in the liquidity of credit markets on our business;
the impact of fluctuations in interest rates on our business;
the valuation of our investments in portfolio companies, particularly those having no liquid trading market;
our ability to successfully integrate our business and Allied Capital's business;
our ability to recover unrealized losses;
market conditions and our ability to access alternative debt markets and additional debt and equity capital;
our contractual arrangements and relationships with third parties;
the general economy and its impact on the industries in which we invest;
the financial condition of and ability of our current and prospective portfolio companies to achieve their objectives;
our expected financings and investments;
our ability to successfully integrate any acquisitions;
the adequacy of our cash resources and working capital;
the timing, form and amount of any dividend distributions;

the timing of cash flows, if any, from the operations of our portfolio companies; and

the ability of our investment adviser to locate suitable investments for us and to monitor and administer our investments.

We use words such as "anticipates," "believes," "expects," "intends," "will," "should," "may" and similar expressions to identify forward-looking statements, although not all forward-looking statements include these words. Our actual results and condition could differ materially from those implied or expressed in the forward-looking statements for any reason, including the factors set forth in "Risk Factors" and elsewhere in this prospectus.

The forward-looking statements included in this prospectus have been based on information available to us on the date of this prospectus, and we assume no obligation to update any such forward-looking statements. Although we undertake no obligation to revise or update any forward-looking statements, whether as a result of new information, future events or otherwise, you are advised to consult any additional disclosures that we may make directly to you or through reports that we have filed or in the future may file with the SEC, including annual reports on Form 10-K, quarterly reports on Form 10-Q and current reports on Form 8-K.

The forward-looking statements in this prospectus are excluded from the safe harbor protection provided by Section 27A of the Securities Act of 1933 (the "Securities Act") and Section 21E of the Exchange Act.

Table of Contents

UNAUDITED PRO FORMA CONDENSED CONSOLIDATED STATEMENTS OF OPERATIONS

Ares Capital Corporation and Subsidiaries Pro Forma Condensed Consolidated Statements of Operations For the Six Months Ended June 30, 2010 Unaudited

(in thousands, except share and per share data)

		Actual Ares Capital	Actual Allied Capital		Pro Forma Adjustments		Ares Capital Pro Forma Combined		
Performance Data:		•		•		Ů			
Interest and dividend									
income	\$	169,531	\$	49,461	\$	(A)\$	218,992	
Fees and other income		18,569		4,631				23,200	
Total investment income		188,100		54,092				242,192	
Interest and credit facility				,,,,				, -	
fees		31,698		23,605		(B)	55,303	
Base management fees		20,125		,		7,875 (C)		28,000	
Incentive management		- , -				1,111 (1)		-,	
fees		23,119				(D)	23,119	
Other expenses		31,388		31,357		(29,696)(E)	_	33,049	
•		Ź		,		, , , , ,		,	
Total expenses		106,330		54,962		(21,821)		139,471	
Total expenses		100,330		34,702		(21,021)		137,471	
NI-4 :									
Net investment income		01 770		(070)		21 021		102 721	
before taxes		81,770		(870)		21,821		102,721	
Income taxes		524		1,202				1,726	
Net investment income		81,246		(2,072)		21,821		100,995	
Net realized gains (losses)		7,426		(71,532)				(64,106)	
Net unrealized gains		·		` ' '					
(losses)		122,404		40,277				162,681	
		ŕ		ŕ				ŕ	
Net realized and									
unrealized gains (losses)		129,830		(31,255)				98,575	
Gain on the Allied		125,030		(31,233)				70,575	
Acquisition		195,876				(195,876)			
Gain on extinguishment		193,070				(175,676)			
of debt				4,964				4,964	
Loss on extinguishment of				1,501				1,501	
debt		(383)		(6,972)				(7,355)	
		(202)		(0,5 / 2)				(7,000)	
Net increase (decrease) in									
stockholders' equity	\$	406,569	\$	(35,335)	Ф	(174,055)	\$	197,179	
stockholders equity	Φ	400,309	Φ	(33,333)	Φ	(174,055)	Φ	17/,1/7	
XX ' 1 . 1									
Weighted average shares		157.070.225		170 020 010		20 407 051 (75)		107.207.100	
outstanding		157,978,337		179,938,219		29,407,851 (F)		187,386,188	
Earnings (loss) per share	\$	2.57	\$	(0.20)	\$	(5.92)	\$	1.05	

Please see Note 2 of the accompanying notes to pro forma condensed consolidated financial statements on page 54.

See accompanying notes to pro forma consolidated financial statements.

51

Table of Contents

Ares Capital Corporation and Subsidiaries Pro Forma Condensed Consolidated Statements of Operations For the Year Ended December 31, 2009 Unaudited

(in thousands, except share and per share data)

	Actual Ares Capital	A	actual Allied Capital	Pro Forma Adjustments			Ares Capital Pro Forma Combined		
Performance Data:					,				
Interest and dividend									
income	\$ 229,169	\$	290,986	\$	(A)\$	520,155		
Fees and other income	16,103		27,700				43,803		
Total investment income	245,272		318,686				563,958		
Interest and credit facility									
fees	24,262		171,068	(B))	195,330		
Base management fees	30,409				43,039 (C)		73,448		
Incentive management									
fees	33,332				(D)	33,332		
Other expenses	23,287		86,479		(38,711)(E)		71,055		
Total expenses	111,290		257,547		4,328		373,165		
Net investment income									
before taxes	133,982		61,139		(4,328)		190,793		
Income taxes	576		5,576				6,152		
Net investment income	133,406		55,563		(4,328)		184,641		
1,00 111,0001110	155,.00		22,232		(1,520)		10.,0.1		
Net realized gains (losses)	(45,963)		(361,128)				(407,091)		
Net unrealized gains (losses)	(43,903)		(301,120)				(407,091)		
(losses)	88,707		(176,689)				(87,982)		
(103303)	00,707		(170,007)				(07,702)		
Net realized and									
unrealized gains (losses)	42,744		(537,817)				(495,073)		
Gain on extinguishment	42,744		(337,617)				(493,073)		
of debt	26,543		83,532			110 (
Loss on extinguishment of	20,543		05,552				110,075		
debt			(122,776)				(122,776)		
dest			(122,770)				(122,770)		
Net increase (decrease) in									
stockholders' equity	\$ 202,693	\$	(521,498)	Ф	(4,328)	\$	(323,133)		
stockholders equity	\$ 202,093	Ψ	(321,490)	Ψ	(4,326)	Ψ	(323,133)		
Waighted avanl									
Weighted average shares	101 710 900		179 004 229		59 402 527 (E)		160 212 227		
outstanding	101,719,800		178,994,228		58,492,537 (F)		160,212,337		
	Φ 1.00	Ф	(2.01)	Ф	(0.07)	Ф	(2.02)		
Earnings (loss) per share	\$ 1.99	\$	(2.91)	\$	(0.07)	\$	(2.02)		

*

Please see Note 2 of the accompanying notes to pro forma condensed consolidated financial statements on page 54.

See accompanying notes to pro forma consolidated financial statements.

52

Table of Contents

Ares Capital Corporation and Subsidiaries

Notes to Pro Forma Condensed Consolidated Statements of Operations

Unaudited

(In thousands, except share and per share data unless otherwise stated)

1. BASIS OF PRO FORMA PRESENTATION

The unaudited pro forma condensed consolidated statements of operations related to the merger are included for the six months ended June 30, 2010 and for the year ended December 31, 2009. On October 26, 2009, we entered into a definitive agreement to acquire Allied Capital in an all stock transaction (the "Allied Acquisition"). On April 1, 2010, we completed the Allied Acquisition by acquiring the outstanding shares of Allied Capital in exchange for shares of our common stock in a transaction valued at approximately \$908 million as of the closing date. Concurrently with the completion of the Allied Acquisition, we assumed and then repaid in full the \$137 million of remaining amounts outstanding on Allied Capital's \$250 million senior secured term loan. We also assumed all of Allied Capital's other outstanding debt obligations, including approximately \$745 million in principal amount of Allied Capital's Unsecured Notes.

Under the terms of the transaction, each Allied Capital stockholder received 0.325 shares of our common stock for each share of Allied Capital common stock then owned by such stockholder. In connection with the Allied Acquisition, approximately 58.5 million shares of our common stock (including the effect of outstanding in-the money Allied Capital stock options) were issued to Allied Capital's then-existing stockholders, thereby resulting in our then-existing stockholders owning approximately 69% of the combined company and the then-existing Allied Capital stockholders owning approximately 31% of the combined company.

The Allied Acquisition was accounted for in accordance with the acquisition method of accounting as detailed in ASC 805-10 (previously SFAS No. 141(R)), *Business Combinations*. The acquisition method of accounting requires an acquirer to recognize the assets acquired, the liabilities assumed and any noncontrolling interest in the acquired entity based on their fair values as of the date of acquisition. As described in more detail in ASC 805-10, if the total acquisition date fair value of the identifiable net assets acquired exceeds the fair value of the consideration transferred, the excess will be recognized as a gain. Upon completion of our determination of the fair value of Allied Capital's identifiable net assets as of April 1, 2010, the fair value of such net assets exceeded the fair value of the consideration transferred, thereby, resulting in the recognition of a gain. The valuation of the investments acquired as part of the Allied Acquisition was done in accordance with Ares Capital's valuation policy (see Notes 2 and 8 to the consolidated financial statements as of and for the period ended June 30, 2010).

Table of Contents

Following is the allocation of the purchase price to the assets acquired and liabilities assumed as a result of the Allied Acquisition:

Common stock issued	\$	872,727
Payments to holders of "in-the-money"		
Allied Capital stock options		35,011(1)
Total purchase price	\$	907,738
Assets acquired:		
Investments	\$	1,833,766
Cash and cash equivalents		133,548
Other assets		80,078
Total assets acquired		2,047,392
Debt and other liabilities assumed		(943,778)
Net assets acquired		1,103,614
1		, ,
Gain on acquisition of Allied Capital		(195,876)
	\$	907,738
	-	, ,

(1)

Represents cash payment for holders of any "in-the-money" Allied Capital stock options that elected to receive cash

Ares Capital has elected to be treated as a RIC under subchapter M of the Code and operates in a manner so as to qualify for the tax treatment applicable to RICs. In order to qualify as a RIC, among other things, Ares Capital is required to timely distribute to its stockholders generally at least 90% of its investment company taxable income, as defined by the Code, for each year. The unaudited pro forma condensed consolidated financial information reflects that Ares Capital has made and intends to continue to make the requisite distributions to its stockholders, which will generally relieve Ares Capital from U.S. federal income taxes.

The unaudited pro forma condensed consolidated statements of operations presented in this document is for illustrative purposes only and does not necessarily indicate the results of operations that would have resulted had the merger and subsequent combination been completed at the beginning of the applicable period presented, nor the impact of expense efficiencies, asset dispositions, share repurchases and other factors. The unaudited pro forma condensed consolidated statements of operations are not indicative of the results of operations in future periods of the combined company.

2. PRO FORMA ADJUSTMENTS

The pro forma purchase accounting allocation included in the unaudited pro forma condensed consolidated statements of operations is as follows:

- A.

 The purchase price of certain investments in debt securities being acquired from Allied Capital was determined by Ares Capital to be less than the expected recovery value of such investments. In accordance with GAAP, subsequent to April 1, 2010, Ares Capital will record the accretion to the expected recovery value in interest income over the remaining term of the investment. Other than what was included in the actual results for Ares Capital for the six months ended June 30, 2010, interest income has not been adjusted to reflect the accretion to the expected recovery value for the periods presented. The accretion for the first 12 months subsequent to April 1, 2010 is estimated to be approximately \$12 million. However, there can be no assurance that such accretion will be more or less than such estimate.
- B.

 The fair value of the outstanding debt assumed from Allied Capital was determined by Ares Capital to be below the face amount of such debt. In accordance with GAAP, subsequent to

Table of Contents

April 1, 2010, Ares Capital will record accretion to the face amount in interest expense over the remaining term of the debt. Other than what was included in the actual results for Ares Capital for the six months ended June 30, 2010, interest expense has not been adjusted to reflect the accretion to the face value for the periods presented. The accretion for the first 12 months subsequent to April 1, 2010 is estimated to be approximately \$11 million. However, there can be no assurance that such accretion will be more or less than such estimate.

- C.

 Base management fees were computed based on 1.5% of average total assets other than cash and cash equivalents but including assets purchased with borrowed funds per Ares Capital's investment advisory and management agreement with Ares Capital Management.
- D.

 Incentive management fees were recomputed based on the formula in Ares Capital's investment advisory and management agreement with Ares Capital Management.
- E. Adjustments to other expenses were made to reflect compensation costs for Allied Capital's employees that would have been covered by the base management fees paid to Ares Capital Management and therefore not incurred by Ares Capital. Additionally, all stock option costs were excluded as such costs would not exist at Ares Capital as there is no stock option plan maintained by Ares Capital. Payments of stock option costs to employees would have been similarly incurred by Ares Capital in the form of incentive management fees paid to Ares Capital Management. Lastly, any actual costs incurred related to the merger and subsequent combination, primarily various transaction costs, were also excluded.
- F. Weighted average shares for the six months ended June 30, 2010 and for the year ended December 31, 2009 have been adjusted to reflect the following:

	For the Six Months Ended June 30, 2010	For the Year Ended December 31, 2009
Ares Capital weighted average shares outstanding	157,978,337	101,719,800
Estimated additional weighted average shares outstanding as a result of the Allied Acquisition	29,407,851	58,492,537
Ares Capital adjusted weighted average shares outstanding	187,386,188	160,212,337

Table of Contents

USE OF PROCEEDS

Unless otherwise specified in a prospectus supplement, we intend to use the net proceeds from the sale of our securities for general corporate purposes, which includes investing in portfolio companies in accordance with our investment objective and strategies and market conditions. We also expect to use the net proceeds of an offering to repay or repurchase outstanding indebtedness, including indebtedness under (a) the Revolving Credit Facility (\$431.0 million outstanding as of September 30, 2010), (b) the CP Funding Facility (\$283.4 million outstanding as of September 30, 2010), (c) the CLO Notes under the Debt Securitization (\$177.2 million of CLO Notes outstanding as of September 30, 2010) and (d) the Unsecured Notes (\$632.6 million of Unsecured Notes outstanding as of September 30, 2010). The interest charged on the indebtedness incurred under the Revolving Credit Facility is based on LIBOR (one, two, three or six month) plus an applicable spread of between 2.50% and 4.00%. As of September 30, 2010, the one, two, three and six month LIBOR were 0.26%, 0.27%, 0.29% and 0.46%, respectively, and the effective LIBOR spread was 3.00%. The Revolving Credit Facility expires on January 22, 2013, Subject to certain exceptions, the interest charged on the CP Funding Facility is based on LIBOR plus an applicable spread of between 2.25% and 3.75% or on a "base rate" (which is the higher of a prime rate, or the federal funds rate plus 0.50%) plus an applicable spread of between 1.25% to 2.75%, in each case based on a pricing grid depending upon the credit rating of the Company. The effective LIBOR spread under the CP Funding Facility on September 30, 2010 is 2.75%. The CP Funding Facility is scheduled to expire on January 22, 2013 (subject to two one-year extension options exercisable upon mutual consent). As of September 30, 2010, the blended pricing of the CLO Notes, excluding fees, was approximately three-month LIBOR plus 0.35%. The CLO Notes mature on December 20, 2019. The interest charged on the Unsecured Notes is as follows: (a) 6.625%, in the case of the 2011 Notes, (b) 6.000%, in the case of the 2012 Notes, and (c) 6.875%, in the case of the 2047 Notes. The 2011 Notes, 2012 Notes and 2047 Notes mature on July 15, 2011, April 1, 2012 and April 15, 2047, respectively. The supplement to this prospectus relating to an offering may more fully identify the use of the proceeds from such offering.

We anticipate that substantially all of the net proceeds of an offering of securities pursuant to this prospectus and its related prospectus supplement will be used for the above purposes within three months of any such offering, depending on the availability of appropriate investment opportunities consistent with our investment objective and strategies and market conditions, but no longer than within six months of any such offerings.

Our primary focus is to generate current income and capital appreciation through investments in first and second lien senior loans and mezzanine debt, and, to a lesser extent, equity securities of eligible portfolio companies. In addition to such investments, we may invest up to 30% of our portfolio in opportunistic investments of non-eligible portfolio companies. As part of this 30%, we may invest in debt of middle market companies located outside of the United States. Pending such investments, we will invest a portion of the net proceeds primarily in cash, cash equivalents, U.S. government securities and other high-quality short-term investments. These securities may earn yields substantially lower than the income that we anticipate receiving once we are fully invested in accordance with our investment objective. As a result, we may not be able to achieve our investment objective and/or pay any dividends during this period or, if we are able to do so, such dividends may be substantially lower than the dividends that we expect to pay when our portfolio is fully invested. If we do not realize yields in excess of our expenses, we may incur operating losses and the market price of our shares may decline. See "Regulation Temporary Investments" for additional information about temporary investments we may make while waiting to make longer-term investments in pursuit of our investment objective.

Table of Contents

PRICE RANGE OF COMMON STOCK AND DISTRIBUTIONS

Our common stock trades on The NASDAQ Global Select Market under the symbol "ARCC." Our common stock has historically traded at prices both above and below its net asset value. It is not possible to predict whether the common stock offered hereby will trade at, above, or below net asset value. See "Risk Factors" Risks Relating to Offerings Pursuant to this Prospectus. Our shares of common stock have traded at a discount from net asset value and may do so again in the future, which could limit our ability to raise additional equity capital."

The following table sets forth, for each fiscal quarter during the last two fiscal years and the current fiscal year, the net asset value per share of our common stock, the range of high and low closing sales prices of our common stock, the closing sales price as a percentage of net asset value and the dividends or distributions declared by us. On September 30, 2010, the last reported closing sales price of our common stock on The NASDAQ Global Select Market was \$15.65 per share, which represented a premium of approximately 10.91% to the net asset value per share reported by us as of June 30, 2010.

							Low		
			Price	Ran	ge	High Sales Price	Sales Price to Net	-	Cash vidend
	Ne	t Asset	11100		.8-	to Net Asset	Asset		naena Per
		alue(1)	High		Low	Value(2)	Value(2)		are(3)
Year ended									
December 31,									
2008									
First Quarter	\$	15.17	\$ 13.81	\$	11.65	94.9%	80.0%	\$	0.42
Second Quarter	\$	13.67	\$ 12.98	\$	10.08	95.0%	73.7%	\$	0.42
Third Quarter	\$	12.83	\$ 12.60	\$	9.30	98.2%	72.5%	\$	0.42
Fourth Quarter	\$	11.27	\$ 10.15	\$	3.77	90.1%	33.5%	\$	0.42
Year ending									
December 31,									
2009									
First Quarter	\$	11.20	\$ 7.39	\$	3.21	66.0%	28.7%	\$	0.42
Second Quarter	\$	11.21	\$ 8.31	\$	4.53	74.1%	40.4%	\$	0.35
Third Quarter	\$	11.16	\$ 11.02	\$	7.04	98.7%	63.1%	\$	0.35
Fourth Quarter	\$	11.44	\$ 12.71	\$	10.21	111.1%	89.2%	\$	0.35
Year ending									
December 31,									
2010									
First Quarter		11.78	\$ 14.82	\$	11.75	125.8%	99.7%	\$	0.35
Second Quarter		14.11	\$ 16.40	\$	12.53	116.2%	88.8%	\$	0.35
Third Quarter		*	\$ 15.89	\$	12.44	*	*	\$	0.35

⁽¹⁾Net asset value per share is determined as of the last day in the relevant quarter and therefore may not reflect the net asset value per share on the date of the high and low closing sales prices. The net asset values shown are based on outstanding shares at the end of the relevant quarter.

We currently intend to distribute quarterly dividends or distributions to our stockholders. Our quarterly dividends or distributions, if any, will be determined by our board of directors.

⁽²⁾ Calculated as the respective high or low closing sales price divided by net asset value.

⁽³⁾ Represents the dividend or distribution declared in the relevant quarter.

Net asset value has not yet been calculated for this period.

Table of Contents

The following table summarizes our dividends declared to date:

Date Declared	Record Date	Payment Date	An	nount
December 16, 2004	December 27, 2004	January 26, 2005	\$	0.30
Total declared for 2004			\$	0.30
February 23, 2005	March 7, 2005	April 15, 2005	\$	0.30
June 20, 2005	June 30, 2005	July 15, 2005	\$	0.32
September 6, 2005	September 16, 2005	September 30, 2005	\$	0.34
December 12, 2005	December 22, 2005	January 16, 2006	\$	0.34
Total declared for 2005			\$	1.30
February 28, 2006	March 24, 2006	April 14, 2006	\$	0.36
May 8, 2006	June 15, 2006	June 30, 2006	\$	0.38
August 9, 2006	September 15, 2006	September 29, 2006	\$	0.40
November 8, 2006	December 15, 2006	December 29, 2006	\$	0.40
November 8, 2006	December 15, 2006	December 29, 2006	\$	0.10
11070111501 0, 2000	December 13, 2000	December 23, 2000	Ψ	0.10
Total declared for 2006			\$	1.64
M 1 0 2007	M 1 10 2007	M 1 20 2007	Ф	0.41
March 8, 2007	March 19, 2007	March 30, 2007	\$	0.41
May 10, 2007	June 15, 2007	June 29, 2007	\$	0.41
August 9, 2007	September 14, 2007	September 28, 2007	\$	0.42
November 8, 2007	December 14, 2007	December 31, 2007	\$	0.42
Total declared for 2007			\$	1.66
February 28, 2008	March 17, 2008	March 31, 2008	\$	0.42
May 8, 2008	June 16, 2008	June 30, 2008	\$	0.42
August 7, 2008	September 15, 2008	September 30, 2008	\$	0.42
November 6, 2008	December 15, 2008	January 2, 2009	\$	0.42
1101011001 0, 2000	December 13, 2000	Junuary 2, 2009	Ψ	0.12
Total declared for 2008			\$	1.68
March 2, 2009	March 16, 2009	March 31, 2009	\$	0.42
May 7, 2009	June 15, 2009	June 30, 2009	\$	0.35
August 6, 2009	September 15, 2009	September 30, 2009	\$	0.35
November 5, 2009	December 15, 2009	December 31, 2009	\$	0.35
Total declared for 2009			\$	1.47
February 25, 2010	March 15, 2010	March 31, 2010	\$	0.35
May 10, 2010	June 15, 2010	June 30, 2010	\$	0.35
August 5, 2010	September 15, 2010	September 30, 2010	\$	0.35
Total declared for 2010			\$	1.05

To maintain our RIC status, we must timely distribute generally an amount equal to at least 90% of our investment company taxable income out of the assets legally available for distribution for each year. To avoid certain excise taxes imposed on RICs, we are generally required to distribute during each calendar year an amount at least equal to the sum of (a) 98% of our ordinary income for the calendar year, plus (b) 98% of our capital gains in excess of capital losses for the one-year period ending on October 31 of the calendar year, plus (c) any ordinary income and capital gains for preceding years that were not distributed during such years. If this requirement is not met, we will be required to pay a nondeductible excise tax equal to 4% of the amount by which 98% of the current year's taxable income exceeds the distribution for the year. The taxable income on which an excise tax is paid is generally carried forward and distributed to stockholders in the next tax year. Depending on the level of taxable income earned in a tax year, we may choose to carry forward taxable income in

Table of Contents

excess of current year distributions into the next tax year and pay a 4% excise tax on such income, as required. Our excise tax benefit for the six months ended June 30, 2010 was approximately \$0.1 million and \$0.1 million for the year ended December 31, 2009. We cannot assure you that we will achieve results that will permit the payment of any cash distributions.

We maintain an "opt out" dividend reinvestment plan for our common stockholders. As a result, if we declare a cash dividend, then stockholders' cash dividends will be automatically reinvested in additional shares of our common stock unless they specifically "opt out" of the dividend reinvestment plan so as to receive cash dividends. See "Dividend Reinvestment Plan."

RATIOS OF EARNINGS TO FIXED CHARGES

For the six months ended June 30, 2010 and the years ended December 31, 2009, 2008, 2007, 2006 and 2005, the ratios of earnings to fixed charges of the Company, computed as set forth below, were as follows:

		For the	For the	For the	For the	For the
	For the Six	Year	Year	Year	Year	Year
	Months Ended	Ended	Ended	Ended	Ended	Ended
	June 30, D	ecember 31J	December 31J	December 31	December 31	December 31,
	2010	2009	2008	2007	2006	2005
Earnings to Fixed						
Charges(1)	13.8	9.4	(2.8)	3.4	5.0	28.5

For purposes of computing the ratios of earnings to fixed charges, earnings represent net increase in stockholders' equity resulting from operations plus (or minus) income tax expense including excise tax expense plus fixed charges. Fixed charges include interest and credit facility fees expense and amortization of debt issuance costs.

Earnings include the net change in unrealized appreciation or depreciation. Net change in unrealized appreciation or depreciation can vary substantially from year to year. Excluding the net change in unrealized appreciation or depreciation, the earnings to fixed charges ratio would be 10.0 for the six months ended June 30, 2010, 5.7 for the year ended December 31, 2009, 4.5 for the year ended December 31, 2008, 3.7 for the year ended December 31, 2006 and 25.6 for the year ended December 31, 2005.

Table of Contents

MANAGEMENT'S DISCUSSION AND ANALYSIS OF FINANCIAL CONDITION AND RESULTS OF OPERATIONS

The information contained in this section should be read in conjunction with the "Selected Condensed Consolidated Financial Data of Ares Capital," the "Unaudited Selected Pro Forma Condensed Consolidated Financial Data," the "Unaudited Pro Forma Condensed Consolidated Financial Statements" and our and Allied Capital's financial statements and notes thereto appearing elsewhere in this prospectus or the accompanying prospectus supplement.

OVERVIEW

We are a specialty finance company that is a closed-end, non-diversified management investment company incorporated in Maryland. We have elected to be regulated as a BDC under the Investment Company Act. We were founded on April 16, 2004 and were initially funded on June 23, 2004 and on October 8, 2004 completed our initial public offering (the "IPO").

Our investment objective is to generate both current income and capital appreciation through debt and equity investments. We invest primarily in first and second lien senior loans and mezzanine debt, which in some cases includes an equity component like warrants. To a lesser extent, we also make equity investments, which have generally been non-control equity investments of less than \$20 million (usually in conjunction with a concurrent loan investment). However, we may increase the size or nature of these investments. Also, as a result of the Allied Acquisition, Allied Capital's equity investments, including equity investments larger than those we have historically made and controlled portfolio company equity investments, became part of our portfolio. We intend to actively seek opportunities over time to dispose of certain of these investments and rotate them into higher-yielding first and second lien senior loans and mezzanine debt investments. However, there can be no assurance that this strategy will be successful. For risks relating to these investments, see "Risk Factors Risks Relating to Our Investments in equity securities involve a substantial degree of risk."

We are externally managed by Ares Capital Management, an affiliate of Ares Management, a global alternative asset manager and an SEC registered investment adviser, pursuant to the investment advisory and management agreement. Ares Operations, an affiliate of Ares Management, provides the administrative services necessary for us to operate.

As a BDC, we are required to comply with certain regulatory requirements. For instance, we generally have to invest at least 70% of our total assets in "qualifying assets," including securities and indebtedness of private U.S. companies and certain public U.S. companies, cash, cash equivalents, U.S. government securities and high-quality debt investments that mature in one year or less.

The Company has elected to be treated as a RIC under Subchapter M of the Code and operates in a manner so as to qualify for the tax treatment applicable to RICs. To qualify as a RIC, we must, among other things, meet certain source-of-income and asset diversification requirements and timely distribute to our stockholders generally at least 90% of our investment company taxable income, as defined by the Code, for each year. Pursuant to this election, we generally will not have to pay corporate level taxes on any income that we distribute to our stockholders provided that we satisfy those requirements.

Allied Acquisition

On April 1, 2010, we consummated the Allied Acquisition in an all stock merger where each existing share of common stock of Allied Capital was exchanged for 0.325 shares of our common stock. The Allied Acquisition was valued at approximately \$908 million as of April 1, 2010. In connection therewith, we issued approximately 58.5 million shares of our common stock to Allied Capital's then-existing stockholders, thereby resulting in our then-existing stockholders owning approximately

Table of Contents

69% of the combined company and the then-existing Allied Capital stockholders owning approximately 31% of the combined company. See "Risk Factors Risks Relating to Our Business We may be unable to realize the benefits anticipated by the Allied Acquisition, including estimated cost savings and synergies, or it may take longer than anticipated to achieve such benefits" for a description of the risks that the Company may face as a result of the Allied Acquisition.

Accordingly, other than as set forth in the pro forma financial information or otherwise specifically set forth herein, financial information presented herein for and as of periods ending on or prior to March 31, 2010 does not include any information in respect of Allied Capital. In addition, other than as set forth in the pro forma financial information or otherwise specifically set forth herein, financial information for the six months ended June 30, 2010, including, without limitation, with respect to the Company's consolidated statements of operations, stockholders' equity and cash flows, only includes results attributable to Allied Capital for the period beginning April 1, 2010.

CRITICAL ACCOUNTING POLICIES

Basis of Presentation

The accompanying consolidated financial statements have been prepared on the accrual basis of accounting in conformity with accounting principles generally accepted in the United States, and include the accounts of the Company and its wholly owned subsidiaries. The consolidated financial statements reflect all adjustments and reclassifications which, in the opinion of management, are necessary for the fair presentation of the results of the operations and financial condition as of and for the periods presented. All significant intercompany balances and transactions have been eliminated.

Cash and Cash Equivalents

Cash and cash equivalents include short-term, liquid investments in a money market fund. Cash and cash equivalents are carried at cost which approximates fair value.

Concentration of Credit Risk

The Company places its cash and cash equivalents with financial institutions and, at times, cash held in money market accounts may exceed the Federal Deposit Insurance Corporation insured limit.

Investments

Investments for which market quotations are readily available are typically valued at such market quotations. In order to validate market quotations, we look at a number of factors to determine if the quotations are representative of fair value, including the source and nature of the quotations. Debt and equity securities that are not publicly traded or whose market prices are not readily available (i.e., substantially all of our investments) are valued at fair value as determined in good faith by our board of directors, based on the input of our management and audit committee and independent valuation firms that have been engaged at the direction of the board to assist in the valuation of each portfolio investment without a readily available market quotation at least once during a trailing 12-month period and under a valuation policy and a consistently applied valuation process. The valuation process is conducted at the end of each fiscal quarter, with approximately 50% (based on value) of our valuations of portfolio companies without readily available market quotations subject to review by an independent valuation firm each quarter.

As part of the valuation process, we may take into account the following types of factors, if relevant, in determining the fair value of our investments: the enterprise value of a portfolio company (an estimate of the total fair value of the portfolio company's debt and equity), the nature and

Table of Contents

realizable value of any collateral, the portfolio company's ability to make payments and its earnings and discounted cash flow, the markets in which the portfolio company does business, a comparison of the portfolio company's securities to publicly traded securities, changes in the interest rate environment and the credit markets generally that may affect the price at which similar investments may be made in the future and other relevant factors. When an external event such as a purchase transaction, public offering or subsequent equity sale occurs, we use the pricing indicated by the external event to corroborate our valuation.

Because there is not a readily available market value for most of the investments in our portfolio, we value substantially all of our portfolio investments at fair value as determined in good faith by our board of directors, based on the input of our management and audit committee and independent valuation firms under a valuation policy and a consistently applied valuation process. Due to the inherent uncertainty of determining the fair value of investments that do not have a readily available market value, the fair value of our investments may fluctuate from period to period. Additionally, the fair value of our investments may differ significantly from the values that would have been used had a ready market existed for such investments and may differ materially from the values that we may ultimately realize. Further, such investments are generally subject to legal and other restrictions on resale or otherwise are less liquid than publicly traded securities. If we were required to liquidate a portfolio investment in a forced or liquidation sale, we may realize significantly less than the value at which we have recorded it.

In addition, changes in the market environment and other events that may occur over the life of the investments may cause the gains or losses ultimately realized on these investments to be different than the gains or losses that would be realized based on the valuations currently assigned. See "Risk Factors Risks Relating to our Investments Price declines and illiquidity in the corporate debt markets have adversely affected, and may in the future adversely affect, the fair value of our portfolio investments, reducing our net asset value through increased net unrealized depreciation."

With respect to investments for which market quotations are not readily available, our board of directors undertakes a multi-step valuation process each quarter, as described below:

Our quarterly valuation process begins with each portfolio company or investment being initially valued by the investment professionals responsible for the portfolio investment in conjunction with our portfolio management team.

Preliminary valuations are reviewed and discussed with the entire investment professional and management team, and then valuation recommendations are presented to the board of directors.

The audit committee of our board of directors reviews these preliminary valuations, as well as the input of independent valuation firms with respect to the valuations of approximately 50% (based on value) of our portfolio companies without readily available market quotations.

The board of directors discusses valuations and determines the fair value of each investment in our portfolio without a readily available market quotation in good faith based on the input of our management and audit committee and independent valuation firms.

Effective January 1, 2008, the Company adopted ASC 820-10 (previously Statement of Financial Accounting Standards No. 157, Fair Value Measurements ("SFAS 157")), which expands the application of fair value accounting for investments (see Note 8 to the consolidated financial statements for the period ended June 30, 2010). Investments acquired as part of the Allied Acquisition were accounted for in accordance with ASC 805-10 (previously SFAS No. 141(R)), *Business Combinations*, which requires that all assets be recorded at fair value. As a result, the initial amortized cost basis and

Table of Contents

fair value for the acquired investments were the same value at April 1, 2010 (see Note 15 to the consolidated financial statements for the period ended June 30, 2010).

Interest Income Recognition

Interest income, adjusted for amortization of premium and accretion of discount, is recorded on an accrual basis. Discounts and premiums from par value on securities purchased are accreted/amortized into interest income over the life of the respective security using the effective yield method. The amortized cost of investments represents the original cost adjusted for the accretion of discounts and amortization of premiums, if any.

Loans are generally placed on non-accrual status when principal or interest payments are past due 30 days or more or when there is reasonable doubt that principal or interest will be collected. Accrued interest is generally reversed when a loan is placed on non-accrual status. Interest payments received on non-accrual loans may be recognized as income or applied to principal depending upon management's judgment regarding collectability. Non-accrual loans are restored to accrual status when past due principal and interest is paid and, in management's judgment, are likely to remain current. The Company may make exceptions to this if the loan has sufficient collateral value and is in the process of collection.

Payment-in-Kind Interest

The Company has loans in its portfolio that contain a payment-in-kind ("PIK") provision. The PIK interest, computed at the contractual rate specified in each loan agreement, is added to the principal balance of the loan and recorded as interest income. To maintain the Company's status as a RIC, this non-cash source of income must be paid out to stockholders in the form of dividends even though the Company has not yet collected the cash.

Capital Structuring Service Fees and Other Income

The Company's investment adviser seeks to provide assistance to our portfolio companies in connection with the Company's investments and in return the Company may receive fees for capital structuring services. These fees are generally only available to the Company as a result of the Company's underlying investments, are normally paid at the closing of the investments, are generally non-recurring and are recognized as revenue when earned upon closing of the investment. The services that the Company's investment adviser provides vary by investment, but generally consist of reviewing existing credit facilities, arranging bank financing, arranging equity financing, structuring financing from multiple lenders, structuring financing from multiple equity investors, restructuring existing loans, raising equity and debt capital, and providing general financial advice, which concludes upon closing of the investment. Any services of the above nature subsequent to the closing would generally generate a separate fee payable to the Company. In certain instances where the Company is invited to participate as a co-lender in a transaction and does not provide significant services in connection with the investment, a portion of loan fees paid to the Company in such situations will be deferred and amortized over the estimated life of the loan. The Company's investment adviser may also take a seat on the board of directors of a portfolio company, or observe the meetings of the board of directors without taking a formal seat.

Other income includes fees for asset management, management and consulting services, loan guarantees, commitments, amendments and other services rendered by the Company to portfolio companies. Such fees are recognized as income when earned or the services are rendered.

Table of Contents

Foreign Currency Translation

The Company's books and records are maintained in U.S. dollars. Any foreign currency amounts are translated into U.S. dollars on the following basis:

- (1) Market value of investment securities, other assets and liabilities at the exchange rates prevailing at the end of the period.
- (2) Purchases and sales of investment securities, income and expenses at the rates of exchange prevailing on the respective dates of such transactions, income or expenses.

Results of operations based on changes in foreign exchange rates are separately disclosed in the statement of operations. Foreign security and currency translations may involve certain considerations and risks not typically associated with investing in U.S. companies and U.S. government securities. These risks include, but are not limited to, currency fluctuation and revaluations and future adverse political, social and economic developments, which could cause investments in foreign markets to be less liquid and prices more volatile than those of comparable U.S. companies or U.S. government securities.

Accounting for Derivative Instruments

We do not utilize hedge accounting and marks its derivatives to market through operations.

Offering Expenses

Our offering costs are charged against the proceeds from equity offerings when received.

Debt Issuance Costs

Debt issuance costs are being amortized over the life of the related credit facility using the straight line method, which closely approximates the effective yield method.

U.S. Federal Income Taxes

We have elected to be treated as a RIC under Subchapter M of the Code and operate in a manner so as to qualify for the tax treatment applicable to RICs. In order to qualify as a RIC, among other things, we are required to timely distribute to our stockholders generally at least 90% of investment company taxable income, as defined by the Code, for each year. We have made and intend to continue to make the requisite distributions to our stockholders, which will generally relieve us from U.S. federal income taxes.

Depending on the level of taxable income earned in a tax year, we may choose to carry forward taxable income in excess of current year dividend distributions into the next tax year and pay a 4% excise tax on such income, as required. To the extent that we determine that our estimated current year annual taxable income will be in excess of estimated current year dividend distributions, we accrue this excise tax, if any, on estimated excess taxable income as taxable income is earned.

Certain of our wholly owned subsidiaries are subject to U.S. Federal and state income taxes. Income taxes for certain of our subsidiaries are accounted for under the asset and liability method. Deferred tax assets and liabilities are recognized for the future tax consequences attributable to differences between the financial statement carrying amounts of existing assets and liabilities and their respective tax bases as well as operating loss and tax credit carryforwards. Deferred tax assets and liabilities are measured using enacted tax rates expected to apply to taxable income in the years in which those temporary differences are expected to be recovered or settled.

Table of Contents

Dividends to Common Stockholders

Dividends and distributions to common stockholders are recorded on the record date. The amount to be paid out as a dividend is determined by the board of directors each quarter and is generally based upon the current and expected future earnings estimated by management. Net realized capital gains, if any, are generally distributed at least annually, although we may decide to retain such capital gains for investment.

We have adopted a dividend reinvestment plan that provides for reinvestment of any distributions we declare in cash on behalf of our stockholders, unless a stockholder elects to receive cash. As a result, if our board of directors authorizes, and we declare, a cash dividend, then our stockholders who have not "opted out" of our dividend reinvestment plan will have their cash dividends automatically reinvested in additional shares of our common stock, rather than receiving the cash dividend. While we generally use primarily newly issued shares to implement the dividend reinvestment plan (especially if our shares are trading at a premium to net asset value), we may purchase shares in the open market in connection with our obligations under the dividend reinvestment plan. In particular, if our shares are trading at a significant enough discount to net asset value and we are otherwise permitted under applicable law to purchase such shares, we intend to purchase shares in the open market in connection with our obligations under our dividend reinvestment plan.

Use of Estimates in the Preparation of Financial Statements

The preparation of financial statements in conformity with accounting principles generally accepted in the United States requires management to make estimates and assumptions that affect the reported amounts of actual and contingent assets and liabilities at the date of the financial statements and the reported amounts of income or loss and expenses during the reporting period. Actual results could differ from those estimates. Significant estimates include the valuation of investments.

New Accounting Pronouncements

In June 2009, the Financial Accounting Standards Board ("FASB") issued ASC 860 (previously SFAS No. 166, *Accounting for Transfer of Financial Assets*, which amends the guidance in SFAS No. 140, *Accounting for Transfers and Servicing of Financial Assets and Extinguishments of Liabilities*). It eliminates the concept of qualifying special-purpose entities ("QSPEs"), creates more stringent conditions for reporting a transfer of a portion of a financial asset as a sale, clarifies derecognition criteria of the previous guidance, revises how retained interests are initially measured, and removes the guaranteed mortgage securitization recharacterization provisions. ASC 860 requires additional year-end and interim disclosures for public and nonpublic companies that are similar to the disclosures required by FSP FAS 140-4 and FIN 46(R)-8, *Disclosures by Public Entities (Enterprises) about Transfers of Financial Assets and Interests in Variable Interest Entities*. ASC 860 is effective as of the beginning of a company's first fiscal year that begins after November 15, 2009 (January 1, 2010 for calendar year-end companies), and for subsequent interim and annual reporting periods. ASC 860's disclosure requirements must be applied to transfers that occurred before and after its effective date. Early adoption of ASC 860 is prohibited. We are currently evaluating the effect that the provisions of ASC 860 may have on our financial condition and results of operations.

In June 2009, FASB issued ASC 810 (previously SFAS No. 167, *Amendments to FASB Interpretation No. 46(R)*, which amends the guidance in FASB Interpretation No. ("FIN") 46(R), *Consolidation of Variable Interest Entities*). It requires reporting entities to evaluate former QSPEs for consolidation, changes the approach to determining the primary beneficiary of a variable interest entity (a "VIE") from a quantitative assessment to a qualitative assessment designed to identify a controlling financial interest, and increases the frequency of required reassessments to determine whether a company is the primary beneficiary of a VIE. It also clarifies, but does not significantly change, the

Table of Contents

characteristics that identify a VIE. ASC 810 requires additional year-end and interim disclosures for public and non-public companies that are similar to the disclosures required by FSP FAS 140-4 and FIN 46(R)-8. ASC 810 is effective as of the beginning of a company's first fiscal year that begins after November 15, 2009 (January 1, 2010 for calendar year-end companies), and for subsequent interim and annual reporting periods. All QSPE's and entities currently subject to FIN 46(R) will need to be reevaluated under the amended consolidation requirements as of the beginning of the first annual reporting period that begins after November 15, 2009. Early adoption of ASC 810 is prohibited. The FASB agreed at its January 27, 2010 meeting to issue an Accounting Standards Update to finalize its proposal to indefinitely defer ASC 810 for reporting enterprises' interests in entities that either have all of the characteristics of investments companies or for which it is industry practice to apply measurement principles for financial reporting purposes consistent with those that apply to investment companies. The provisions of ASC 810 will not have any impact on our financial condition or results of operations.

In June 2009, FASB issued ASC 2005, (previously SFAS NO. 168, *The FASB Accounting Standards Codification and the Hierarchy of Generally Accepted Accounting Principles ("GAAP") a replacement of FASB Statement No. 162* ("Codification")). This Codification will become the source of authoritative U.S. GAAP recognized by FASB to be applied by nongovernmental entities. Once the Codification is in effect, all of its content will carry the same level of authority, effectively superseding SFAS No. 162, *The Hierarchy of Generally Accepted Accounting Principles*. In other words, the GAAP hierarchy will be modified to include only two levels of GAAP: authoritative and nonauthoritative. The Codification is not intended to change GAAP, but it will change the way GAAP is organized and presented. The Codification is effective for financial statements issued for interim and annual periods ending after September 15, 2009. In order to ease the transition to the Codification, the Company has provided the Codification cross-reference alongside the references to the standards issued and adopted prior to the adoption of the Codification.

In January 2010, the FASB issued ASU 2010-06, Fair Value Measurements and Disclosures (Topic 820), Improving Disclosures About Fair Value Measurements. ASU 2010-06 adds new requirements for disclosures about transfers into and out of Level 1 and 2 inputs and separate disclosures about purchases, sales, issuances and settlements relating to Level 3 inputs. It also clarifies existing fair value disclosures about the level of disaggregation and about inputs and valuation techniques used to measure fair value, and entities will be required to provide fair value measurement disclosures for each class of assets and liabilities. ASU 2010-06 is effective for interim and annual reporting periods beginning after December 15, 2009, except for the disclosures about purchases, sales, issuances and settlements in the roll forward of activity in Level 3 fair value measurements. Those disclosures are effective for fiscal years beginning after December 15, 2010. Adoption of ASU 2010-06 is not expected to have a significant impact on the Company's financial condition and results of operations.

PORTFOLIO AND INVESTMENT ACTIVITY

(in millions, except number of new investment commitments, terms and percentages)

	Six months ended June 30, 2010 June 30, 2009 (in millions, except number of new investment commitments, terms and percentages)			Year Ended December 31, 2009 2008 2007 (in millions, except number of new investment commitments, terms and percentages)				2007 imber it		
New investments(1)(4):	ф	410.5	ф	11.7	ф	217.6	ф	600.5	ф	1.001.6
New portfolio companies	\$	419.5 289.2	\$	11.7 69.2	\$	317.6 162.2	3	600.5 305.0	2	1,091.6 256.0
Existing portfolio companies		289.2		09.2		102.2		303.0		230.0
		500 5		00.0		450.0		005.5		40476
Total new investments		708.7		80.9		479.8		905.5		1,347.6
Less: Investments exited(4)		838.9		185.3		604.4		430.3		654.1
nivestments exited(4)		030.9		103.3		004.4		430.3		034.1
New investments(4)	\$	(130.2)	Ф	(104.4)	Ф	(124.6)	¢	475.2	\$	693.5
Principal amount of investments	Ф	(130.2)	ф	(104.4)	Ф	(124.0)	Ф	473.2	Ф	093.3
purchased(4):										
Senior term debt	\$	186.1	\$	115.4	\$	289.5	\$	529.2	\$	886.7
Senior subordinated debt	-	241.3	7	31.6	Ψ	59.4	Ψ	336.3	Ψ	187.1
Senior Secured Loan Fund		44.7				165.0				
Equity and other		108.1		7.3		61.1		60.4		177.6
- ·										
Total	\$	580.2	\$	154.3	\$	575.0	\$	925.9	\$	1,251.4
Principal amount of investments										Ź
sold or repaid(4):										
Senior term debt	\$	594.0	\$	127.2	\$	283.4	\$	448.8	\$	608.3
Senior subordinated debt		154.4		38.5		202.4		29.0		89.8
Senior Secured Loan Fund		15.4								
Equity and other		7.4		0.2		29.4		7.4		20.6
Total	\$	771.2	\$	165.9	\$	515.2	\$	485.2	\$	718.7
Principal amount of investments acquired as part of the Allied Acquisition:										
Senior term debt	\$	661.1								
Senior subordinated debt		746.6								
Collateralized loan obligations		114.3								
Commercial real estate		41.0								
Equity and other		270.8								
Total	\$	1,833.8								
Principal amount of investments										
acquired as part of the Allied Acquisition sold or repaid:										
Senior term debt	\$	57.7								
Senior subordinated debt	Ψ	71.1								
Collateralized loan obligations		1.8								
Equity and other		31.1								
-										
Total	\$	161.7								
Number of new investments(2)(4)		29		15		33		39		47
Average new investment amount(4)	\$	25.1	\$	5.55	\$	14.5	\$	23.2	\$	28.7
Weighted average term for new										
investments (in months)(4)		49		54		74		66		69
Weighted average yield of debt and										
income producing securities at fair		12.010		0.010		12 400		10.570	,	11.510
value funded during the period(3)(4)		13.91%		9.81%		13.42%		12.57%		11.51%
		13.96%		10.07%	י	13.67%	,	12.58%	9	11.53%

Weighted average yield of debt and					
income producing securities at					
amortized cost funded during the					
period(3)(4)					
Weighted average yield of debt and					
income producing securities at fair					
value sold or repaid during the					
period(3)(4)	12.94%	9.95%	13.42%	9.49%	11.67%
Weighted average yield of debt and					
income producing securities at					
amortized cost sold or repaid during					
the period(3)(4)	12.97%	9.79%	12.22%	9.79%	11.72%
Weighted average yield of debt and					
income producing securities					
acquired as part of the Allied					
Acquisition at fair value and	12.066	C/	Cd.	Ct.	Ct.
amortized cost(3)	13.96%	%	%	%	%
Weighted average yield of debt and					
income producing securities acquired as part of the Allied					
Acquisition at fair value sold or					
repaid during the period(3)	11.73%	%	%	%	%
Weighted average yield of debt and	11.75%	70	7/0	70	70
income producing securities					
acquired as part of the Allied					
Acquisition at amortized cost sold or					
repaid during the period(3)	11.70%	%	%	%	%
repaire daring the period(s)	11.7070	70	70	,0	70

⁽¹⁾ New investment commitments include new agreements to fund revolving credit facilities or delayed draw loans.

(2) Number of new investments represents each commitment to a particular portfolio company.

67

Table of Contents

- When we refer to the "weighted average yield at fair value" in this report, we compute it with respect to particular securities by taking the (a) annual stated interest rate or yield earned plus the net annual amortization of original issue discount and market discount earned on accruing debt included in such securities, and dividing it by (b) total debt and income producing securities at fair value included in such securities. When we refer to the "weighted average yield at amortized cost" in this report, we compute it with respect to particular securities by taking the (a) annual stated interest rate or yield earned plus the net annual amortization of original issue discount and market discount earned on accruing debt included in such securities, and dividing it by (b) total debt and income producing securities at amortized cost included in such securities.
- (4) Excludes investments acquired as a part of the Allied Acquisition on April 1, 2010.

Our investment adviser employs an investment rating system to categorize our investments. In addition to various risk management and monitoring tools, our investment adviser grades the risk of all investments on a scale of 1 to 4 no less frequently than quarterly. This system is intended primarily to reflect the underlying risk of a portfolio investment relative to our initial cost basis in respect of such portfolio investment (i.e. at the time of acquisition), although it may also take into account under certain circumstances the performance of the portfolio company's business, the collateral coverage of the investment and other relevant factors. Under this system, investments with a grade of 4 involve the least amount of risk to our initial cost basis. The trends and risk factors for this investment since origination or acquisition are generally favorable. which may include the performance of the portfolio company or a potential exit. Investments graded 3 involve a level of risk to our initial cost basis that is similar to the risk to our initial cost basis at the time of origination or acquisition. This portfolio company is generally performing as expected and the risk factors to our ability to ultimately recoup the cost of our investment are neutral to favorable. All investments or acquired investments in new portfolio companies are initially assessed a grade of 3. Investments graded 2 indicate that the risk to our ability to recoup the cost of such investment has increased materially since origination or acquisition, including as a result of factors such as declining performance and non- compliance with debt covenants; however, payments are generally not more than 120 days past due. An investment grade of 1 indicates that the risk to our ability to recoup the cost of such investment has substantially increased since origination or acquisition, and the portfolio company likely has materially declining performance. For debt investments with an investment grade of 1, most or all of the debt covenants are out of compliance and payments are substantially delinquent. For investments graded 1, it is not anticipated that we will be repaid in an amount equal to our full initial cost basis. For investments graded 1 or 2, our investment adviser enhances its level of scrutiny over the monitoring of such portfolio company.

Ares Capital assigned a fair value as of April 1, 2010 to each of the portfolio investments acquired in connection with the Allied Acquisition. Grades on each investment were initially assessed a grade of 3 (i.e., generally the grade we assign a portfolio company at acquisition), reflecting the relative risk to our initial cost basis of such investments. The initial cost basis of each investment acquired in connection with the Allied Acquisition was equal to the fair value of such investment as of April 1, 2010. Many of these portfolio investments were assigned a fair value reflecting a significant discount to Allied Capital's cost basis at the time of Allied Capital's origination or acquisition of the investment. It is important to note that our grading system does not take into account factors or events in respect of the period from when Allied Capital originated or acquired such portfolio investments or the current status of these portfolio investments in terms of compliance with debt facilities, financial performance and similar factors. Rather, it is only intended to measure the risk to Ares Capital's cost basis from the time that Ares Capital acquired the portfolio investment in connection with the Allied Acquisition. Accordingly, it is possible that the grade of certain of these portfolio investments may be reduced or increased in the future.

Table of Contents

Set forth below is the distribution of our portfolio companies as of June 30, 2010 and December 31, 2009 (dollar amounts in thousands).

	June 30, 2	2010	December :	31, 2009
	Fair	Number of	Fair	Number of
	Value	Companies	Value	Companies
Grade 1	\$ 18,387	9	\$ 7,170	8
Grade 2	75,818	5	154,509	9
Grade 3	3,554,333(1)	168	1,796,641	70
Grade 4	145,482	6	213,494	8
	\$ 3,794,020	188	\$ 2,171,814	95

(1) Includes investments acquired in the Allied Acquisition, which were all included in Grade 3 (as discussed above) of \$1.7 billion, including 99 companies.

As of June 30, 2010, the weighted average grade of the investments in our portfolio (excluding investments acquired in connection with the Allied Acquisition), the investments in our portfolio acquired in connection with the Allied Acquisition and the investments in our portfolio as a whole was each 3.0. The weighted average grade of the investments in our portfolio as of December 31, 2009 was 3.0.

As of June 30, 2010:

- 2.3% of our investments (excluding investments acquired in connection with the Allied Acquisition) at amortized cost (0.2% at fair value) were on non-accrual status;
- 7.1% of our investments acquired in connection with the Allied Acquisition at amortized cost (7.4% at fair value) were on non-accrual status; and
- 9.4% at amortized cost (or 7.6% at fair value) of the investments in our portfolio as a whole were on non-accrual status.

As of December 31, 2009, 2.5% of our investments at amortized cost (or 0.5% at fair value) were on non-accrual status.

The weighted average yields of the following portions of our portfolio as of June 30, 2010 and December 31, 2009 were as follows:

	June 30, 2010		December	r 31, 2009
	Fair Value	Amortized Cost	Fair Value	Amortized Cost
Debt and income producing securities	13.39%	13.40%	12.67%	12.08%
Debt and income producing securities for investments acquired as part of the Allied				
Acquisition	13.90%	14.29%	%	%
Total portfolio	10.12%	9.91%	11.19%	10.23%
Senior term debt	9.87%	9.50%	11.42%	10.62%
Senior subordinated debt	13.08%	12.64%	13.74%	12.47%
Senior Secured Loan Fund	19.94%	21.22%	17.00%	17.00%
Income producing equity securities	17.68%	22.16%	9.61%	10.52%
First lien senior term debt	9.33%	9.36%	10.67%	10.38%
Second lien senior term debt	12.47%	10.05%	12.92%	11.06%
69				

RESULTS OF OPERATIONS

For the three and six months ended June 30, 2010 and 2009

Operating results for the three and six months ended June 30, 2010 and 2009 are as follows (in thousands):

	For the three months ended			For the six months ended				
	J	June 30, 2010	J	une 30, 2009	•	June 30, 2010	J	June 30, 2009
Total investment income	\$	121,590	\$	59,111	\$	188,100	\$	115,127
Total expenses		71,363		27,085		106,330		52,870
Net investment income before income taxes		50,227		32,026		81,770		62,257
Income tax expense (benefit), including excise tax		686		78		524		109
Net investment income		49,541		31,948		81,246		62,148
Net realized gains (losses) from investments		11,924		(741)		7,043		23,967
Net unrealized gains (losses) from investments		72,813		3,546		122,404		(16,328)
Gain from acquisition of Allied Capital		195,876				195,876		
Net increase in stockholders' equity resulting from operations	\$	330,154	\$	34,753	\$	406,569	\$	69,787

Net income can vary substantially from period to period as a result of various factors, including the recognition of realized gains and losses and unrealized appreciation and depreciation. As a result, quarterly comparisons of net income may not be meaningful.

Investment Income

For the three months ended June 30, 2010, total investment income increased \$62.5 million, or 106%, to \$121.6 million from \$59.1 million for the comparable period in 2009. For the three months ended June 30, 2010, total investment income primarily consisted of \$104.1 million in interest income from investments, \$7.7 million in capital structuring service fees, \$4.1 million in management fees and \$3.4 million in dividend income. Interest income from investments increased \$50.1 million, or 93%, to \$104.1 million for the three months ended June 30, 2010 from \$54.0 million for the comparable period in 2009. The increase in interest income from investments was primarily due to the increase in investments and largely due to the investments acquired as part of the Allied Acquisition, as the average investments at fair value increased from \$2.0 billion for the three months ended June 30, 2010 interest income from investments acquired as part of the Allied Acquisition was approximately \$43.6 million for the three months ended June 30, 2010. Capital structuring service fees increased \$7.1 million, or 1,176%, to \$7.7 million for the three months ended June 30, 2010 from \$0.6 million for the comparable period in 2009. The increase in capital structuring service fees was primarily due to the increase in new investment commitments for the three months ended June 30, 2010 as compared to the three months ended June 30, 2009. Management fees increased \$2.2 million, or 119%, to \$4.1 million for the three months ended June 30, 2010 from \$1.9 million for the comparable period in 2009. The increase in management fees was primarily related to \$2.9 million in management fees related to the investments and management contracts acquired as part of the Allied Acquisition as well as management fees earned related to the Senior Secured Loan Fund.

Table of Contents

For the six months ended June 30, 2010, total investment income increased \$73.0 million, or 63%, to \$188.1 million from \$115.1 million for the comparable period in 2009. For the six months ended June 30, 2010, total investment income primarily consisted of \$165.6 million in interest income from investments, \$9.8 million in capital structuring service fees, \$5.6 million in management fees and \$3.9 million in dividend income. Interest income from investments increased \$59.3 million, or 56%, to \$165.6 million for the six months ended June 30, 2010 from \$106.3 million for the comparable period in 2009. The increase in interest income from investments was primarily due to the increase in investments and largely due to the investments acquired as part of the Allied Acquisition, as the average investments at fair value increased from \$2.2 billion for the six months ended June 30, 2009 to \$2.6 billion for the six months ended June 30, 2010. Interest income from investments acquired as part of the Allied Acquisition were approximately \$43.6 million for the six months ended June 30, 2010. Capital structuring service fees increased \$7.9 million, or 430%, to \$9.8 million for the six months ended June 30, 2010 from \$1.8 million for the comparable period in 2009. The increase in capital structuring service fees was primarily due to the increase in new investment commitments for the six months ended June 30, 2010 as compared to the six months ended June 30, 2009. Management fees increased \$3.0 million, or 116%, to \$5.6 million for the six months ended June 30, 2010 from \$2.6 million for the comparable period in 2009. The increase in management fees was primarily related to \$2.9 million in management fees related to the investments and management contracts acquired as part of in the Allied Acquisition as well as management fees earned related to the Senior Secured Loan Fund.

Operating Expenses

For the three months ended June 30, 2010, total expenses increased \$44.3 million, or 163%, to \$71.4 million from \$27.1 million for the comparable period in 2009. Interest expense and credit facility fees increased \$16.8 million, or 267%, to \$23.1 million for the three months ended June 30, 2010 from \$6.3 million for the comparable period in 2009, primarily due to the additional interest expense incurred for the three months ended June 30, 2010 on the Unsecured Notes assumed in the Allied Acquisition of \$15.0 million. Base and incentive management fees increased \$11.2 million, or 74%, to \$26.7 million from \$15.4 million in total for the comparable period in 2009, primarily due to the increase in investments and the related interest income on those investments as a result of the Allied Acquisition, partially offset by an increase in interest expense related to the assumption of the Unsecured Notes in the Allied Acquisition. For the three months ended June 30, 2010, the Company also incurred \$12.5 million in professional fees and other costs related to the Allied Acquisition that were not incurred in the comparable period in 2009.

For the six months ended June 30, 2010, total expenses increased \$53.4 million, or 101%, to \$106.3 million from \$52.9 million for the comparable period in 2009. Interest expense and credit facility fees increased \$18.8 million, or 146%, to \$31.7 million for the six months ended June 30, 2010 from \$12.9 million for the comparable period in 2009, primarily due to the additional interest expense incurred for the six months ended June 30, 2010 on the Unsecured Notes assumed in the Allied Acquisition of \$15.0 million. For the six months ended June 30, 2010, the Company also incurred \$16.3 million in professional fees and other costs related to the Allied Acquisition that were not incurred in the comparable period in 2009. Base and incentive management fees increased \$12.7 million, or 42%, to \$43.3 million from \$30.5 million in total for the comparable period in 2009, primarily due to the increase in investments and the related interest income on those investments as a result of the Allied Acquisition.

Income Tax Expense, Including Excise Tax

The Company has elected to be treated as a RIC under Subchapter M of the Code and operates in a manner so as to qualify for the tax treatment applicable to RICs. In order to qualify as a

RIC, among other things, the Company is required to timely distribute to its stockholders at least 90% of investment company taxable income, as defined by the Code, for each year. Among other things, the Company has, in order to maintain its RIC status, made and intends to continue to make the requisite distributions to its stockholders which will generally relieve the Company from U.S. Federal income taxes.

Depending on the level of taxable income earned in a tax year, we may choose to carry forward taxable income in excess of current year dividend distributions into the next tax year and pay a 4% excise tax on such income, as required. To the extent that the Company determines that its estimated current year annual taxable income will be in excess of estimated current year dividend distributions, the Company accrues excise tax, if any, on estimated excess taxable income as taxable income is earned. For the three and six months ended June 30, 2010, the Company recorded no amounts for U.S. Federal excise tax. For the three months ended June 30, 2009, the Company recorded no amounts for U.S. Federal excise tax. For the six months ended June 30, 2009, the Company recognized \$0.1 million of benefits for U.S. Federal excise tax.

Certain of our subsidiaries are subject to U.S. Federal and state income taxes. For the three and six months ended June 30, 2010, we recorded a tax expense of \$0.7 million and \$0.5 million, respectively, for these subsidiaries, and for the three and six months ended June 30, 2009, we recorded a tax expense of approximately \$0.1 million and \$0.1 million, respectively, for these subsidiaries.

Net Unrealized Gains/Losses

For the three months ended June 30, 2010, the Company had net unrealized gains of \$72.8 million, which were primarily comprised of \$125.5 million in unrealized appreciation, \$43.3 million in unrealized depreciation and \$9.4 million related to the reversal of prior period net unrealized appreciation. Of the total net unrealized gains for the three months ended June 30, 2010, \$46.3 million were related to investments acquired as part of the Allied Acquisition, which were primarily comprised of \$73.1 million in unrealized appreciation and \$26.8 million in unrealized depreciation. The most significant changes in net unrealized appreciation and depreciation for the total portfolio (excluding the reversal of prior period net unrealized appreciation) during the three months ended June 30, 2010 were as follows (in millions):

For the three months

Portfolio Company	en	r the three months ded June 30, 2010 Net Unrealized Appreciation (Depreciation)
Senior Secured Loan Fund(1)	\$	8.7
IHAM(1)	-	5.9
Component Hardware Group, Inc.		5.6
S.B. Restaurant Company		5.2
Air Medical Group Holdings LLC		4.8
Callidus Debt Partners CLO		
Fund VI, Ltd.		4.7
Callidus MAPS CLO Fund I, LLC		4.5
Stag-Parkway, Inc.		4.5
Callidus MAPS CLO Fund II, LLC		4.4
BenefitMall Holdings, Inc.		4.1
Callidus Debt Partners CLO		
Fund VII, Ltd.		4.0
DSI Renal, Inc.		3.9
Promo Works, LLC		3.8
Woodstream Corporation		3.6
Tradesmen International, Inc.		3.4

72

Table of Contents

For the three months ended June 30, 2010 Net Unrealized Appreciation

	Apprecia	tion
Portfolio Company	(Deprecia	tion)
Callidus Debt Partners CLO		
Fund III, Ltd.		3.2
Instituto de Banca y Comercio, Inc.		2.6
Canon Communications LLC		2.4
Callidus Debt Partners CLO		
Fund IV, Ltd.		2.3
Things Remembered, Inc.		2.3
Dryden XVIII Leveraged Loan 2007		
Limited		2.2
Industrial Container Services, LLC		2.2
Network Hardware Resale LLC		1.9
Callidus Debt Partners CLO		
Fund V, Ltd.		1.7
Allied Capital Venture Fund		1.4
Coverall North America, Inc.		1.4
NPH, Inc		1.3
Fidus Mezzanine Capital, L.P.		1.3
OTG Management, Inc.		1.3
eInstruction Corporation		1.2
Apogee Retail LLC		1.2
Financial Pacific Company		1.2
Web Services Company, LLC		1.1
Bumble Bee Foods, LLC		1.1
Carador PLC		1.1
MPBP Holdings, Inc.		(1.1)
Pangaea CLO 2007-1 Ltd.		(1.2)
Huddle House Inc.		(1.7)
Tranzact Holdings LLC		(1.7)
Distant Lands Trading Co.		(1.8)
InSight Pharmaceuticals Corporation		(1.8)
Ciena Capital LLC		(1.9)
Crescent Hotels & Resorts, LLC		(2.4)
Border Foods, Inc.		(2.6)
Aquila Binks Forest		(2.0)
Development, LLC		(2.8)
PENN Detroit Diesel Allison LLC		(2.9)
FirstLight Financial Corporation		(3.1)
The Step2 Company, LLC		(3.5)
Knightsbridge CLO 2007-1 Ltd.(1)		(3.5)
Knightsbridge CLO 2008-1 Ltd.(1)		(3.6)
Other		12.3
Olici		12.3
Total	\$	82.2

(1) See Note 10 to the consolidated financial statements for the period ended June 30, 2010.

For the three months ended June 30, 2009, the Company had net unrealized gains of \$3.5 million, which was primarily comprised of \$37.4 million in unrealized depreciation, \$40.9 million in

unrealized appreciation. The most significant changes in net unrealized appreciation and depreciation during the three months ended June 30, 2009 were as follows (in millions):

	ended J Un App	three months June 30, 2009 crealized preciation
Portfolio Company	_	oreciation)
IHAM(1)	\$	8.0
Waste Pro USA, Inc.		3.1
DSI Renal, Inc.		2.9
Apple & Eve, LLC		2.7
Capella Healthcare, Inc.		2.6
Best Brands Corp.		2.5
ADF Restaurant Group, LLC		2.1
Booz Allen & Hamilton, Inc.		1.8
Savers, Inc.		1.7
Wyle Laboratories, Inc.		1.4
Encanto Restaurants, Inc.		1.2
Wear Me Apparel, LLC		1.2
Carador PLC		(1.1)
MPBP Holdings, Inc.		(1.3)
Wastequip, Inc.		(1.3)
Vistar Corporation		(1.5)
DirectBuy Investors, LP		(1.5)
Courtside Acquisition Corp.		(1.7)
Vantage Oncology, Inc		(1.8)
Sigma International Group, Inc.		(1.8)
Reflexite Corporation		(2.5)
National Print Group, Inc.		(2.8)
Summit Business Media, LLC		(3.0)
LVCG Holdings LLC		(3.7)
Firstlight Financial Corporation		(10.9)
Other		7.2
Total	\$	3.5

(1) See Note 10 to the consolidated financial statements for the period ended June 30, 2010.

For the six months ended June 30, 2010, the Company had net unrealized gains of \$122.4 million, which was primarily comprised of \$183.1 million in unrealized appreciation, \$59.9 million in unrealized depreciation and \$0.8 million related to the reversal of prior period net unrealized appreciation. Of the total net unrealized gains for the six months ended June 30, 2010, \$46.3 million was related to investments acquired as part of the Allied Acquisition, which was primarily comprised of \$73.1 million in unrealized appreciation and \$26.8 million in unrealized depreciation. The most significant changes in net unrealized appreciation and depreciation for the total (excluding the

reversal of prior period net unrealized depreciation) during the six months ended June 30, 2010 were as follows (in millions):

D. 46 N. G.	ended , Net Ap	ue six months June 30, 2010 Unrealized preciation
Portfolio Company		preciation)
R3 Education, Inc.	\$	15.0
Senior Secured Loan Fund(1)		12.3
IHAM(1)		8.5
Things Remembered, Inc.		7.0
DSI Renal, Inc.		6.3
Component Hardware Group, Inc.		5.6
S.B. Restaurant Company		5.2
Air Medical Group Holdings LLC		4.8
Callidus Debt Partners CLO		4.7
Fund VI, Ltd.		4.7
Woodstream Corporation		4.7
Callidus MAPS CLO Fund I, LLC		4.5
Stag-Parkway, Inc.		4.5
Callidus MAPS CLO Fund II, LLC		4.4
BenefitMall Holdings, Inc.		4.1
Callidus Debt Partners CLO		4.0
Fund VII, Ltd.		4.0
Campus Management Corp.		4.0
Promo Works, LLC		3.8 3.7
VOTC Acquisition Corp.		3.7
Instituto de Banca y Comercio, Inc. Industrial Container Services, LLC		3.4
Tradesmen International, Inc.		3.4
OTG Management, Inc.		3.4
Callidus Debt Partners CLO		3.2
Fund III, Ltd.		3.2
Canon Communications LLC		2.4
Callidus Debt Partners CLO		2.4
Fund IV, Ltd.		2.3
Dryden XVIII Leveraged Loan 2007		2.3
Limited		2.2
Web Services Company, LLC		2.2
Planet Organic Health Corp.		1.9
Network Hardware Resale LLC		1.9
Vistar Corporation		1.8
Waste Pro USA, Inc.		1.8
Apogee Retail LLC		1.7
Bumble Bee Foods, LLC		1.7
Growing Family, Inc.		1.7
Callidus Debt Partners CLO		
Fund V, Ltd.		1.7
Carador PLC		1.5
Allied Capital Venture Fund		1.4
The Kenan Advantage Group, Inc.		1.4
Coverall North America, Inc.		1.4
Pillar Holdings LLC		1.4
NPH, Inc		1.3
Fidus Mezzanine Capital, L.P.		1.3
Ivy Hill Middle Market Credit		
Fund, Ltd.		1.3
eInstruction Corporation		1.2

Table of Contents

	For the six more ended June 30, 2 Net Unrealize	2010 ed
Portfolio Company	Appreciation (Depreciation	
Financial Pacific Company	` •	1.2
GG Merger Sub I, Inc.		1.2
Pangaea CLO 2007-1 Ltd.		(1.2)
Tranzact Holdings LLC		(1.6)
Huddle House Inc.		(1.7)
Distant Lands Trading Co.		(1.8)
InSight Pharmaceuticals		
Corporation		(1.8)
Ciena Capital LLC		(1.9)
ADF Restaurant Group, LLC		(2.1)
Crescent Hotels & Resorts, LLC		(2.4)
Border Foods, Inc.		(2.6)
Trivergance Capital Partners, LP		(2.6)
Aquila Binks Forest		
Development, LLC		(2.8)
PENN Detroit Diesel Allison LLC		(2.9)
The Step2 Company, LLC		(3.5)
Knightsbridge CLO 2007-1 Ltd.(1)		(3.5)
Knightsbridge CLO 2008-1 Ltd.(1)		(3.6)
MPBP Holdings, Inc.		(5.6)
FirstLight Financial Corporation		(6.8)
Other		9.7
Total	\$	123.2
10001	Ψ	123.2

(1) See Note 10 to the consolidated financial statements for the period ended June 30, 2010.

For the six months ended June 30, 2009, the Company had net unrealized losses of \$16.3 million, which was primarily comprised of \$71.3 million in unrealized depreciation and \$53.6 million in unrealized appreciation and \$1.4 million relating to the reversal of prior period net

unrealized depreciation. The most significant changes in net unrealized appreciation and depreciation during the six months ended June 30, 2009 were as follows (in millions):

Portfolio Company	ended Ui Ap	ne six months June 30, 2009 nrealized preciation preciation)
Apple & Eve, LLC	\$	8.2
IHAM(1)		8.0
Best Brands Corp.		6.3
Capella Healthcare, Inc.		4.3
Waste Pro USA, Inc.		3.2
Booz Allen Hamilton, Inc.		3.0
DSI Renal, Inc.		2.2
Prommis Solutions, LLC		2.1
ADF Restaurant Group		2.1
Magnacare Holdings, Inc.		1.4
Wyle Laboratories, Inc.		1.4
Diversified Collections		
Services, Inc.		1.3
Encanto Restaurants, Inc.		1.2
Wear Me Apparel, LLC		1.2
OTG Management, Inc.		(1.1)
MPBP Holdings, Inc.		(1.3)
Vistar Corporation		(1.5)
Sigma International Group, Inc.		(1.8)
Things Remembered, Inc.		(1.8)
HB&G Building Products		(1.8)
Carador PLC		(2.6)
Wastequip, Inc.		(2.7)
AWTP, LLC		(2.7)
VOTC Acquisition Corp.		(2.8)
Growing Family, Inc.		(3.4)
Courtside Acquisition Corp.		(3.4)
Summit Business Media, LLC		(4.0)
Direct Buy Holdings, Inc.		(4.1)
National Print Group, Inc.		(4.3)
LVCG Holdings LLC		(4.5)
Reflexite Corporation		(10.6)
Firstlight Financial Corporation		(11.0)
Other		1.8
Total	\$	(17.7)

(1)

See Note 10 to the consolidated financial statements for the period ended June 30, 2010.

Net Realized Gains/Losses

During the three months ended June 30, 2010, the Company recognized a gain on the acquisition of Allied Capital of \$196 million (see Note 15 to the consolidated financial statements for the period ended June 30, 2010). Additionally, during the three months ended June 30, 2010, the Company had \$632 million of sales and repayments resulting in \$12.3 million of net realized gains. Net

realized gains on investments were comprised of \$14.1 million of gross realized gains and \$1.8 million of gross realized losses. Of the \$12.3 million of net realized gains, approximately \$0.5 million were from investments acquired as part of the Allied Acquisition. The most significant realized gains and losses on investments for the three months ended June 30, 2010 (excluding the gain on the acquisition of Allied Capital) were as follows (in millions):

Portfolio Company	ended J R	three months (une 30, 2010 ealized in (Loss)
Instituto de Banca y		
Comercio, Inc.	\$	3.6
DSI Renal, Inc.		3.0
The Kenan Advantage Group, Inc.		1.8
Capella Healthcare, Inc.		1.6
Planet Organic Health Corp.		(1.8)
Other		4.1
Total	\$	12.3

During the three months ended June 30, 2009, the Company had \$85.8 million of sales and repayments resulting in \$0.9 million of net realized losses. These sales and repayments included \$4.0 million of loans sold to the Ivy Hill Funds, the two middle market credit funds managed by our affiliate, IHAM (see Note 10 to the consolidated financial statements for the period ended June 30, 2010 for more detail on IHAM and its managed funds). Net realized losses on investments were comprised of \$0.1 million of gross realized gains and \$1.0 of gross realized losses. The most significant realized gains and losses on investments for the three months ended June 30, 2009 were as follows (in millions):

Portfolio Company Diversified Collection	Realized Gain (Loss)			
Diversified Collection				
Services, Inc.	\$	0.1		
Instituto de Banca y Comercio, Inc.		(0.9)		
Other		(0.1)		
Total	\$	(0.9)		

During the six months ended June 30, 2010, the Company recognized a gain on the acquisition of Allied Capital of \$196 million. Additionally, during the six months ended June 30, 2010, the Company had \$945 million of sales and repayments resulting in \$7.4 million of net realized gains. These sales and repayments included \$94.5 million of loans sold to Ivy Hill I and Ivy Hill II, two middle market credit funds managed by our portfolio company, IHAM (see Note 10 to the consolidated financial statements for the period ended June 30, 2010 for more detail on IHAM and its managed funds). Net realized gains on investments were comprised of \$21.6 million of gross realized

gains and \$14.2 million of gross realized losses. The most significant realized gains and losses on investments for the six months ended June 30, 2010 were as follows (in millions):

	ended	he six months June 30, 2010 Realized
Portfolio Company	G	ain (Loss)
DSI Renal, Inc.	\$	3.8
Instituto de Banca y		
Comercio, Inc.		3.6
Best Brands Corp.		2.4
The Kenan Advantage Group, Inc.		1.8
Capella Healthcare, Inc.		1.6
Daily Candy, Inc.		1.3
Magnacare Holdings, Inc.		1.2
Wyle Laboratories, Inc.		1.1
Savers, Inc.		1.0
Arrow Group Industries		(1.2)
Planet Organic Health Corp.		(1.8)
3091779 Nova Scotia Inc.		(3.5)
Growing Family, Inc.		(7.6)
Other		3.7
Total	\$	7.4

During the six months ended June 30, 2009, the Company repurchased \$34.8 million of the CLO Notes (as defined below) resulting in a \$26.5 million realized gain on the extinguishment of debt. The Company also had \$163.2 million of sales and repayments resulting in \$2.7 million of net realized losses. These sales and repayments included \$40.5 million of loans sold to the Ivy Hill Funds. Net realized losses on investments were comprised of \$0.2 million of gross realized gains and \$2.9 of gross realized losses. The most significant realized gains and losses on investments for the six months ended June 30, 2009 were as follows (in millions):

Portfolio Company	Realized Gain (Loss)	
Diversified Collection		
Services, Inc.	\$	0.2
Heartland Dental Care, Inc.		(0.2)
Bumble Bee Foods, LLC		(0.2)
Campus Management Corp.		(0.5)
Instituto de Banca y Comercio, Inc.		(0.9)
Capella Healthcare, Inc.		(1.0)
Other		(0.1)
Total	\$	(2.7)

For the years ended December 31, 2009, 2008 and 2007

Operating results for the years ended December 31, 2009, 2008 and 2007 are as follows (in thousands):

		For the Y	ear	Ended Decei	nbe	r 31,
		2009		2008		2007
Total Investment Income	\$	245,272	\$	240,461	\$	188,873
Total Expenses		111,290		113,221		94,750
Net Investment Income Before						
Income Taxes		133,982		127,240		94,123
Income Tax Expense (Benefit),						
Including Excise Tax		576		248		(826)
Net Investment Income		133,406		126,992		94,949
Net Realized Gains (Losses)		(19,420)		6,371		6,544
Net Unrealized Gains (Losses)		88,707		(272,818)		(10,661)
Net Increase (Decrease) in Stockholders' Equity Resulting From Operations	\$	202.693	\$	(139,455)	\$	90.832
TIOHI Operations	Φ	404,093	φ	(137,433)	φ	20,032

Investment Income

For the year ended December 31, 2009, total investment income increased \$4.8 million, or 2% over the year ended December 31, 2008. Interest income from investments increased \$16.6 million, or 8%, to \$225.1 million for the year ended December 31, 2009 from \$208.5 million for the comparable period in 2008. The increase in interest income from investments was primarily due to the increase in the size of the portfolio as well as increases in the weighted average yield on the portfolio. The average investments, at amortized cost, for the year increased to \$2.3 billion for the year ended December 31, 2009 from \$2.2 billion for the comparable period in 2008. Capital structuring service fees decreased \$15.6 million, or 74%, to \$5.6 million for the year ended December 31, 2009 from \$21.2 million for the comparable period in 2008. The decrease in capital structuring service fees was primarily due to the decrease in new investments originated which declined from \$906 million for the year ended December 31, 2008 to \$480 million for the comparable period in 2009.

For the year ended December 31, 2008, total investment income increased \$51.6 million, or 27% over the year ended December 31, 2007. Interest income from investments increased \$46.0 million, or 28%, to \$208.5 million for the year ended December 31, 2008 from \$162.4 million for the comparable period in 2007. The increase in interest income from investments was primarily due to the increase in the size of the portfolio as well as increases in the weighted average yield on the portfolio. The average investments, at fair value, for the year increased to \$2.0 billion for the year ended December 31, 2008 from \$1.5 billion for the comparable period in 2007. Capital structuring service fees increased \$3.2 million, or 18%, to \$21.2 million for the year ended December 31, 2008 from \$18.0 million for the comparable period in 2007. The increase in capital structuring service fees was primarily due to the increase in fee percentages as a result of more favorable terms available in the current market.

Operating Expenses

For the year ended December 31, 2009, total expenses decreased \$1.9 million, or 2%, from the year ended December 31, 2008. Interest expense and credit facility fees decreased \$12.2 million, or 34%, to \$24.3 million for the year ended December 31, 2009 from \$36.5 million for the comparable period in 2008, despite increases in the outstanding borrowings for the period. The average outstanding borrowings during the year ended December 31, 2009 was \$870.0 million compared to average outstanding borrowings of \$819.0 million for the comparable period in 2008. The increase in

Table of Contents

outstanding borrowings was more than offset by the decline in the average cost of borrowing which went from 4.06% for the year ended December 31, 2008 to 2.16% for the year ended December 31, 2009. The decrease in interest expense and credit facility fees was partially offset by an increase in professional fees. For the year ended December 31, 2009, professional fees increased \$6.8 million, or 113%, to \$12.7 million for the year ended December 31, 2009 from \$5.9 million for the comparable period in 2008. Of the \$6.8 million increase in professional fees, \$4.9 million were related to the Allied Acquisition. Incentive fees related to pre-incentive fee net investment income increased \$1.6 million, or 5%, to \$33.3 million for the year ended December 31, 2009 from \$31.7 million for the comparable period in 2008, primarily due to the increase in the size of the portfolio and the related increase in net investment income.

For the year ended December 31, 2008, total expenses increased \$18.5 million, or 19%, from the year ended December 31, 2007. Base management fees increased \$6.9 million, or 29%, to \$30.5 million for the year ended December 31, 2008 from \$23.5 million for the comparable period in 2007, primarily due to the increase in the size of the portfolio. Incentive fees related to pre-incentive fee net investment income increased \$8.2 million, or 35%, to \$31.7 million for the year ended December 31, 2008 from \$23.5 million for the comparable period in 2007, primarily due to the increase in the size of the portfolio and the related increase in net investment income. The increase in total expenses was partially offset by the decline in interest expense and credit facility fees. Interest expense and credit facility fees decreased \$0.4 million, or 1%, to \$36.5 million for the year ended December 31, 2008 from \$36.9 million for the comparable period in 2007, despite significant increases in the outstanding borrowings for the period. The average outstanding borrowings during the year ended December 31, 2008 was \$819.0 million compared to average outstanding borrowings of \$567.9 million for the comparable period in 2007. The increase in outstanding borrowings was more than offset by the decline in the average cost of borrowing which went from 6.08% for the year ended December 31, 2007 to 4.06% for the year ended December 31, 2008.

Income Tax Expense, Including Excise Tax

The Company has elected to be treated as a RIC under Subchapter M of the Code and operates in a manner so as to qualify for the tax treatment applicable to RICs. Among other things, the Company has, in order to maintain its RIC status, made and intends to continue to make the requisite distributions to its stockholders which will generally relieve the Company from U.S. federal income taxes.

Depending on the level of taxable income earned in a tax year, we may choose to carry forward taxable income in excess of current year dividend distributions into the next tax year and pay a 4% excise tax on such income, as required. To the extent that the Company determines that its estimated current year annual taxable income will be in excess of estimated current year dividend distributions, the Company accrues excise tax, if any, on estimated excess taxable income as taxable income is earned. For the year ended December 31, 2009, a net benefit of \$0.1 million was recorded for federal excise tax. For the years ended December 31, 2008 and 2007 provisions of approximately \$0.1 million were recorded for federal excise tax for both years.

Certain of our wholly owned subsidiaries are subject to U.S. federal and state income taxes. For the years ended December 31, 2009 and 2008, we recorded a tax provision of approximately \$0.6 million and \$0.1 million, respectively, for these subsidiaries. For the year ended December 31, 2007, we recorded a tax benefit of \$0.9 million, for these subsidiaries, respectively.

Net Realized Gains/Losses

During the year ended December 31, 2009, the Company had \$461.8 million of sales, repayments or exits resulting in \$46.0 million of net realized losses. These sales, repayments or exits

included \$44.1 million of loans sold to the Ivy Hill Funds. Net realized losses were comprised of \$20.3 million of gross realized gains and \$66.3 million of gross realized losses. The most significant realized gains and losses during the year ended December 31, 2009 were as follows (in millions):

	Realized				
Portfolio Company	Gain (Loss)				
Waste Pro USA, Inc.	\$	12.3			
Bumble Bee Foods, LLC.		3.6			
PODS Holdings, Inc		1.8			
Best Brands Corporation.		1.2			
Capella Healthcare, Inc		(1.0)			
Making Memories Wholesale, Inc		(14.2)			
Wear Me Apparel, LLC		(15.0)			
Courtside Acquisition Corp.		(34.3)			
Other		(0.4)			
Total	\$	(46.0)			

During the year ended December 31, 2008, the Company had \$495.6 million of sales and repayments resulting in \$6.6 million of net realized gains. These sales and repayments included the \$75.5 million of loans sold to the Ivy Hill Funds. Net realized gains were comprised of \$6.8 million of gross realized gains and \$0.2 million of gross realized losses. The most significant realized gains and losses during the year ended December 31, 2008 were as follows (in millions):

	Realized				
Portfolio Company	Gain	(Loss)			
Dufry AG	\$	2.8			
Waste Pro USA, Inc.		2.0			
Daily Candy, Inc.		1.3			
Other		0.5			
Total	\$	6.6			

During the year ended December 31, 2007, the Company had \$725.2 million of sales and repayments resulting in \$6.6 million of net realized gains. These sales and repayments included the \$133.0 million of loans sold to Ivy Hill I. Net realized gains were comprised of \$16.2 million of gross realized gains and \$9.7 million of gross realized losses. The most significant realized gains and losses during the year ended December 31, 2007 were as follows (in millions):

	Realized			
Portfolio Company	Gair	(Loss)		
The GSI Group, Inc.	\$	6.2		
Varel Holdings, Inc.		4.0		
Equinox SMU Partners LLC		3.5		
Berkline/Benchcraft Holdings LLC		(8.8)		
Other		1.7		
Total	\$	6.6		

Net Unrealized Gains/Losses

For the year ended December 31, 2009, the Company had net unrealized gains of \$88.7 million, which was comprised of \$125.0 million in unrealized appreciation, \$92.4 million in unrealized depreciation and \$56.1 million related to the reversal of prior period net unrealized

Table of Contents

depreciation recorded upon exit of an investment. The most significant changes in net unrealized appreciation and depreciation during the year ended December 31, 2009 were as follows (in millions):

Portfolio Company	Unrealized Appreciation (Depreciation)	
DSI Renal. Inc.	\$	19.0
Apple & Eve, LLC	-	12.4
IHAM		11.6
Best Brands Corporation		7.9
Capella Healthcare, Inc.		7.2
Wear Me Apparel, LLC		6.0
Prommis Solutions, LLC		4.8
Waste Pro USA, Inc.		4.2
Instituto de Banco Y Comercio, Inc.		3.6
Booz Allen Hamilton, Inc.		3.5
MPBP Holdings, Inc.		(3.1)
National Print Group, Inc.		(3.2)
Courtside Acquisition Corp.		(3.4)
Direct Buy Holdings, Inc.		(3.4)
HCP Acquisitions Holdings, LLC.		(3.7)
Canon Communications LLC.		(3.9)
Growing Family, Inc.		(5.0)
AWTP, LLC.		(5.5)
Summit Business Media, LLC		(5.7)
Wastequip, Inc.		(5.9)
LVCG Holdings LLC		(8.2)
Reflexite Corporation		(10.9)
Firstlight Financial Corporation		(11.1)
Other		25.4
Total	\$	32.6

For the year ended December 31, 2008, the Company had net unrealized losses of \$272.8 million, which was comprised of \$54.9 million in unrealized appreciation, \$323.9 million in unrealized depreciation and \$3.8 million relating to the reversal of prior period net unrealized

Table of Contents

appreciation. The most significant changes in net unrealized appreciation and depreciation during the year ended December 31, 2008 were as follows (in millions):

Portfolio Company	Unrea Appreo (Depreo	ciation
R3 Education, Inc.	\$	5.0
Instituto de Banco Y Comercio, Inc.	Ψ	4.5
Industrial Container Services LLC		4.1
Diversified Collection Services, Inc.		3.4
Campus Management Corp.		3.0
Prommis Solutions, LLC		(3.1)
309179 Nova Scotia, Inc.		(3.1)
National Print Group, Inc.		(3.1)
Athletic Club Holdings, Inc.		(3.2)
Booz Allen Hamilton, Inc.		(3.2)
Wastequip, Inc.		(3.3)
Direct Buy Holdings, Inc.		(3.6)
OnCURE Medical Corp.		(3.6)
VSS-Tranzact Holdings, LLC		(4.0)
Summit Business Media, LLC		(4.0)
Best Brands Corporation		(4.3)
GG Merger Sub I, Inc.		(4.7)
Apogee Retail, LLC		(4.8)
Ivy Hill Middle Market Credit		
Fund, Ltd.		(5.6)
Making Memories Wholesale, Inc.		(6.7)
Vistar Corporation		(6.9)
HB&G Building Products		(7.4)
Growing Family, Inc.		(7.5)
Primis Marketing Group, Inc.		(7.6)
Capella Healthcare, Inc.		(9.5)
Wear Me Apparel, LLC		(12.1)
Things Remembered, Inc.		(12.3)
Apple & Eve, LLC		(12.4)
MPBP Holdings, Inc.		(15.3)
DSI Renal, Inc.		(18.1)
Reflexite Corporation		(19.2)
Courtside Acquisition Corp.		(30.9)
Firstlight Financial Corporation		(37.0)
Other		(32.5)
Total	\$	(269.0)

For the year ended December 31, 2007, the Company had net unrealized losses of \$10.7 million, which was comprised of \$52.5 million in unrealized appreciation, \$60.4 million in unrealized depreciation and \$2.8 million relating to the reversal of prior period net unrealized

appreciation. The most significant changes in unrealized appreciation and depreciation during the year ended December 31, 2007 were as follows (in millions):

Portfolio Company	App	realized oreciation oreciation)
Reflexite Corporation	\$	27.2
The GSI Group, Inc.		5.6
Waste Pro, Inc.		4.0
Daily Candy, Inc.		3.6
Industrial Container Services, Inc.		3.2
Varel Holdings, Inc.		3.0
Wastequip, Inc.		(3.2)
Making Memories Wholesale, Inc.		(5.0)
Primis Marketing Group, Inc.		(5.6)
Universal Trailer Corporation		(7.2)
Wear Me Apparel, LLC		(8.0)
Firstlight Financial Corporation		(10.0)
MPBP Holdings, Inc.		(10.5)
Other		(5.0)
Total	\$	(7.9)

FINANCIAL CONDITION, LIQUIDITY, AND CAPITAL RESOURCES

Since the Company's inception, the Company's liquidity and capital resources have been generated primarily from the net proceeds of public offerings of common stock, the Debt Securitization and advances from the Facilities, as well as cash flows from operations. In addition, as part of the Allied Acquisition, the Company assumed all outstanding debt obligations of Allied Capital, including the Unsecured Notes, which include the 2011 Notes, the 2012 Notes and the 2047 Notes.

As of June 30, 2010, the Company had \$139 million in cash and cash equivalents and \$1.2 billion in total indebtedness outstanding at carrying value (\$1.3 billion at aggregate principal amount). Subject to leverage and borrowing base restrictions, the Company had approximately \$807 million available for additional borrowings under the Facilities and Debt Securitization as of June 30, 2010. As of December 31, 2009, the Company had \$99.2 million in cash and cash equivalents and \$969.5 million in total indebtedness outstanding. Subject to leverage and borrowing base restrictions, the Company had approximately \$252.1 million available for additional borrowings under the Facilities and the Debt Securitization as of December 31, 2009.

Equity Offerings

In February 2010, we completed a public add-on equity offering (the "February Add-on Offering") of 22,957,993 shares of common stock (including 1,957,993 shares pursuant to the partial exercise by the underwriters of their overallotment option) at a price of \$12.75 per share, less an underwriting discount of \$0.6375 per share. Total proceeds from the February Add-on Offering, net of underwriters' discount and offering costs, were approximately \$277 million.

In August 2009, we completed a public add-on equity offering (the "August Add-on Offering") of 12,439,908 shares of common stock (including 1,439,908 shares purchased pursuant to the underwriters' over-allotment option) at a price of \$9.25 per share, less an underwriting discount totaling approximately \$0.42 per share. The shares were offered at a discount from the then most recently determined net asset value per share of \$11.21 pursuant to authority granted by our common stockholders at the annual meeting of stockholders held on May 4, 2009. Total proceeds received from the August Add-on Offering, net of underwriters' discount and offering costs, were approximately \$109.1 million.

Table of Contents

The following table summarizes the total shares issued and proceeds we received in underwritten public offerings of our common stock net of underwriter, dealer manager and offering costs for the six months ended June 30, 2010 and the years ended December 31, 2009, 2008 and 2007 (in millions, except per share data):

	Shares issued	Offering price per share		underv	eds net of writing and ring costs
2010					
February 2010 public offering	23.0	\$	12.75	\$	277.0
Total for the six months ended June 30, 2010	23.0			\$	277.0
2009					
August 2009 public offering	12.4	\$	9.25	\$	109.1
Total for the year ended December 31, 2009	12.4			\$	109.1
2008				_	
April 2008 public offering	24.2	\$	11.00	\$	259.8
Total for the year ended December 31, 2008	24.2			\$	259.8
2007					
August 2007 public offering	2.6	\$	16.30	\$	42.3
April 2007 public offering	15.5	\$	17.97		267.2
February 2007 public offering	1.4	\$	19.95		27.2
Underwriters over-allotment option related to					
December 2006 public offering	0.4	\$	18.50		7.5
Total for the year ended December 31, 2007	19.9			\$	344.2

In addition, in connection with the closing of the Allied Acquisition, on April 1, 2010 we issued 58,492,537 shares of common stock valued at approximately \$872.7 million.

Part of the proceeds from our underwritten public offerings were used to repay outstanding indebtedness. The remaining unused portions of the proceeds from our underwritten public offerings were used to fund investments in portfolio companies in accordance with our investment objective and strategies and market conditions.

As of June 30, 2010, total market capitalization for the Company was \$2.4 billion compared to \$1.4 billion as of December 31, 2009.

Table of Contents

Debt Capital Activities

Our debt obligations as of June 30, 2010 and December 31, 2009 consisted of the following (in millions):

	June 30, 2010			10	December 31, 2009			, 2009
	Carrying		Total					Total
	1	Value(4)	Available(1)		Value		Available	
CP Funding Facility	\$	204.9	\$	400.0	\$	221.6	\$	221.6
Revolving Credit Facility		153.0		750.0		474.1		525.0
CP Funding II Facility(2)								200.0
Debt Securitization		214.4		229.0		273.8		275.0
2011 Notes (principal amount outstanding of \$314.9)		306.4(3	5)	314.9				
2012 Notes (principal amount outstanding of \$190.6)		185.6(3	3)	190.6				
2047 Notes (principal amount outstanding of \$230.0)		180.7(3	5)	230.0				
	\$	1,245.0	\$	2,114.5	\$	969.5	\$	1,221.6

- (1) Subject to borrowing base and leverage restrictions.
- (2)
 The CP Funding II Facility was combined with the CP Funding Facility on January 22, 2010. In connection therewith the CP Funding II Facility was terminated.
- (3)

 Represents the aggregate principal amount of the applicable series of notes less the unaccreted discount initially recorded as a part of the Allied Acquisition.
- (4) Except for the Unsecured Notes, all carrying values are the same as the principal amounts outstanding.

The weighted average interest rate and weighted average maturity both on principal value, of all our outstanding borrowings as of June 30, 2010 were 4.74% and 9 years, respectively. The weighted average interest rate and weighted average maturity of all our outstanding borrowings as of December 31, 2009 were 2.05% and 3.8 years, respectively.

The ratio of total principal debt outstanding to stockholders' equity as of June 30, 2010 was 0.48:1.00 compared to 0.77:1.00 as of December 31, 2009. The ratio of total carrying value of debt to stockholders' equity as of June 30, 2010 was 0.46:1.00.

As required by the Investment Company Act, with certain limited exceptions, we are only allowed to borrow amounts such that our asset coverage, as defined in the Investment Company Act, is at least 200% after such borrowing. As of June 30, 2010, our asset coverage for borrowed amounts was 318%.

CP Funding Facilities

In October 2004, we formed Ares Capital CP, a wholly owned subsidiary of the Company, through which we established the CP Funding Facility that allowed Ares Capital CP to issue up to \$350 million of variable funding certificates ("VFC"). On May 7, 2009, the Company and Ares Capital CP entered into an amendment that, among other things, converted the CP Funding Facility from a revolving facility to an amortizing facility, extended the maturity from July 21, 2009 to May 7, 2012 and reduced the availability from \$350 million to \$225 million.

On July 21, 2009, we entered into an agreement with Wachovia Bank N.A. ("Wachovia") to establish a new revolving facility (the "CP Funding II Facility") whereby Wachovia agreed to extend credit to us in an aggregate principal amount not exceeding \$200 million at any one time outstanding.

Table of Contents

Prior to its combination with the CP Funding Facility, the CP Funding II Facility was scheduled to expire on July 21, 2012.

On January 22, 2010, we combined the CP Funding Facility with the CP Funding II Facility into a single \$400 million revolving securitized facility. In connection with the combination, we terminated the CP Funding II Facility and entered into an Amended and Restated Purchase and Sale Agreement with Ares Capital CP Funding Holdings LLC, our wholly owned subsidiary ("CP Holdings"), pursuant to which we may sell to CP Holdings certain loans that we have originated or acquired, or will originate or acquire (the "Loans") from time to time, which CP Holdings will subsequently sell to Ares Capital CP, which is a wholly owned subsidiary of CP Holdings. The CP Funding Facility is secured by all of the assets held by, and the membership interest in, Ares Capital CP. The CP Funding Facility, among other things, extends the maturity date of the facility to January 22, 2013 (with two one-year extension options, subject to mutual consent). Prior to January 22, 2010, the interest rate charged on the CP Funding Facility was the commercial paper rate plus 3.50%. After January 22, 2010, subject to certain exceptions, the interest charged on the CP Funding Facility is based on LIBOR plus an applicable spread of between 2.25% and 3.75% or on a "base rate" (which is the higher of a prime rate, or the federal funds rate plus 0.50%) plus an applicable spread of between 1.25% to 2.75%, in each case, based on a pricing grid depending upon our credit rating. Additionally, we are required to pay a commitment fee of between 0.50% and 2.00% depending on the usage level on any unused portion of the CP Funding Facility.

As of June 30, 2010, the principal amount outstanding under the CP Funding Facility was \$205 million and the Company continues to be in material compliance with all of the limitations and requirements of the CP Funding Facility. See Note 7 to our consolidated financial statements for the period ended June 30, 2010 for more detail on the CP Funding Facility.

Revolving Credit Facility

In December 2005, we entered into the Revolving Credit Facility under which, as amended, the lenders agreed to extend credit to the Company. On January 22, 2010, we entered into an agreement to amend and restate the Revolving Credit Facility. The amendment and restatement of the Revolving Credit Facility, among other things, increased the size of the facility from \$525 million to \$690 million (comprised of \$615 million in commitments on a stand-alone basis and an additional \$75 million in commitments that became effective upon the closing of the Allied Acquisition), extended the maturity date from December 28, 2010 to January 22, 2013 and modified pricing. The Revolving Credit Facility also includes an "accordion" feature that allows us, under certain circumstances, to increase the size of the facility to a maximum of \$1.05 billion. During the six months ended June 30, 2010, we exercised this "accordion" feature and increased the size of the facility by \$60 million to bring the total facility size to \$750 million. As of June 30, 2010, there was \$153 million outstanding under the Revolving Credit Facility and the Company continues to be in material compliance with all of the limitations and requirements of the Revolving Credit Facility.

Prior to January 22, 2010, subject to certain exceptions, pricing on the Revolving Credit Facility was based on LIBOR plus 1.00% or on an "alternate base rate" (which was the highest of a prime rate, the federal funds rate plus 0.50%, or one month LIBOR plus 1.00%). After January 22, 2010, subject to certain exceptions, pricing under the Revolving Credit Facility is based on LIBOR plus an applicable spread of between 2.50% and 4.00% or on the "alternate base rate" plus an applicable spread of between 1.50% and 3.00%, in each case, based on a pricing grid depending upon our credit rating. See Note 7 to our consolidated financial statements for the period ended June 30, 2010 for more detail on the Revolving Credit Facility.

Table of Contents

Debt Securitization

In July 2006, through ARCC CLO, we completed the \$400 million Debt Securitization and issued approximately \$314 million principal amount of CLO Notes (including revolving notes in an aggregate amount of up to \$50 million, \$35.4 million of which were drawn down as of June 30, 2010) to third parties that were secured by a pool of middle market loans that have been purchased or originated by the Company. We serve as the servicer to ARCC CLO. The CLO Notes are included in the June 30, 2010 consolidated balance sheet. We retained approximately \$86 million of aggregate principal amount of certain BBB and non-rated securities in the Debt Securitization. During the first quarter of 2009, we repurchased \$34.8 million of various tranches of the CLO Notes, bringing our total holdings of CLO Notes to \$120.8 million (the "Retained Notes"). During the six months ended June 30, 2010, we repaid \$59.4 million of the CLO Notes.

The CLO Notes mature on December 20, 2019 and have a blended pricing of LIBOR plus 0.33%. As of June 30, 2010, there was \$214.4 million outstanding under the Debt Securitization (excluding the Retained Notes). See Note 7 to our consolidated financial statements for the period ended June 30, 2010 for more detail on the Debt Securitization.

Publicly Issued Unsecured Notes Payable

As part of the Allied Acquisition, the Company assumed all outstanding debt obligations of Allied Capital, including the Unsecured Notes, which include the 2011 Notes, the 2012 Notes and the 2047 Notes.

	Carrying Value(1)		
2011 Notes (principal amount	\$	306.4	
of \$314.9) 2012 Notes (principal amount	Э	300.4	
of \$190.6)		185.6	
2047 Notes (principal amount		100.7	
of \$230.0)		180.7	
Total	\$	672.7	

(1)

Represents the principal amount of the notes less the unaccreted discount initially recorded as a part of the Allied Acquisition.

The 2011 Notes and the 2012 Notes require payment of interest semi-annually, and all principal is due upon maturity. The Company has the option to redeem these notes in whole or in part, together with a redemption premium, as stipulated in the notes.

The 2047 Notes require payment of interest quarterly, and all principal is due upon maturity. These notes are redeemable in whole or in part at any time or from time to time on or after April 15, 2012, at par and upon the occurrence of certain tax events as stipulated in the notes.

In addition, the Company may purchase the Unsecured Notes in the market to the extent permitted by the Investment Company Act. During the three months ended June 30, 2010, the Company purchased \$5 million of the 2011 Notes and \$5 million of the 2012 Notes. As a result of these transactions a realized loss of \$0.4 million was recognized during the period.

Corporate Credit Rating

As of June 30, 2010, we had a long-term counterparty credit rating from Standard & Poor's Ratings Service of BBB, a long-term issuer default rating from Fitch Ratings of BBB and a long-term issuer rating of Ba1 from Moody's Investor Service.

Table of Contents

PORTFOLIO VALUATION

Investments for which market quotations are readily available are typically valued at such market quotations. In order to validate market quotations, we look at a number of factors to determine if the quotations are representative of fair value, including the source and nature of the quotations. Debt and equity securities that are not publicly traded or whose market prices are not readily available (i.e., substantially all of our investments) are valued at fair value as determined in good faith by our board of directors, based on the input of our management and audit committee and independent valuation firms that have been engaged at the direction of the board to assist in the valuation of each portfolio investment without a readily available market quotation at least once during a trailing 12-month period and under a valuation policy and a consistently applied valuation process. The valuation process is conducted at the end of each fiscal quarter, with approximately 50% (based on value) of our valuations of portfolio companies without readily available market quotations subject to review by an independent valuation firm each quarter.

As part of the valuation process, we may take into account the following types of factors, if relevant, in determining the fair value of our investments: the enterprise value of a portfolio company (an estimate of the total fair value of the portfolio company's debt and equity), the nature and realizable value of any collateral, the portfolio company's ability to make payments and its earnings and discounted cash flow, the markets in which the portfolio company does business, a comparison of the portfolio company's securities to publicly traded securities, changes in the interest rate environment and the credit markets generally that may affect the price at which similar investments may be made in the future and other relevant factors. When an external event such as a purchase transaction, public offering or subsequent equity sale occurs, we use the pricing indicated by the external event to corroborate our valuation.

Because there is not a readily available market value for most of the investments in our portfolio, we value substantially all of our portfolio investments at fair value as determined in good faith by our board of directors, based on the input of our management and audit committee and independent valuation firms under a valuation policy and a consistently applied valuation process. Due to the inherent uncertainty of determining the fair value of investments that do not have a readily available market value, the fair value of our investments may fluctuate from period to period. Additionally, the fair value of our investments may differ significantly from the values that would have been used had a ready market existed for such investments and may differ materially from the values that we may ultimately realize. Further, such investments are generally subject to legal and other restrictions on resale or otherwise are less liquid than publicly traded securities. If we were required to liquidate a portfolio investment in a forced or liquidation sale, we may realize significantly less than the value at which we have recorded it.

In addition, changes in the market environment, such as inflation, and other events that may occur over the life of the investments may cause the gains or losses ultimately realized on these investments to be different than the gains or losses that would be realized based on the valuations currently assigned. See "Risk Factors Risks Relating to our Investments Price declines and illiquidity in the corporate debt markets have adversely affected, and may in the future adversely affect, the fair value of our portfolio investments, reducing our net asset value through increased net unrealized depreciation."

With respect to investments for which market quotations are not readily available, our board of directors undertakes a multi-step valuation process each quarter, as described below:

Our quarterly valuation process begins with each portfolio company or investment being initially valued by the investment professionals responsible for the portfolio investment in conjunction with our portfolio management team.

Table of Contents

Preliminary valuations are reviewed and discussed with the entire investment professional and management team, and then valuation recommendations are presented to the board of directors.

The audit committee of our board of directors reviews these preliminary valuations, as well as the input of independent valuation firms with respect to the valuations of approximately 50% (based on value) of our portfolio companies without readily available market quotations.

The board of directors discusses valuations and determines the fair value of each investment in our portfolio without a readily available market quotation in good faith based on the input of our management and audit committee and independent valuation firms.

Effective January 1, 2008, the Company adopted ASC 820-10 (previously Statement of Financial Accounting Standards No. 157, Fair Value Measurements ("SFAS 157")), which expands the application of fair value accounting for investments (see Note 8 to the Company's consolidated financial statements for the period ended June 30, 2010). Investments acquired as part of the Allied Acquisition were accounted for in accordance with ASC 805-10 (previously SFAS No. 141(R)), *Business Combinations*, which requires that all assets be recorded at fair value. As a result, the initial amortized cost basis and fair value for the acquired investments were the same value at April 1, 2010 (see Note 15 to the Company's consolidated financial statements for the period ended June 30, 2010).

OFF BALANCE SHEET ARRANGEMENTS

As of June 30, 2010 and December 31, 2009, the Company had the following commitments to fund various revolving and delayed draw senior secured and subordinated loans to its portfolio companies (in millions):

	_	une 30, 2010	ber 31, 09
Total revolving and delayed draw commitments	\$	661.7	\$ 136.8
Less: funded commitments		(387.0)	(37.2)
Total unfunded commitments		274.7	99.6
Less: commitments substantially at discretion of the Company		(65.0)	(4.0)
Less: unavailable commitments due to borrowing base or other covenant restrictions		(29.7)	(16.2)
Total net adjusted unfunded commitments	\$	180.0	\$ 79.4

Of the total net adjusted unfunded commitments as of June 30, 2010, \$86.4 million are from commitments for investments acquired as part of the Allied Acquisition. Also, of the total commitments as of June 30, 2010, \$176.9 million extend beyond the maturity date for our Revolving Credit Facility. Included within the total commitments as of June 30, 2010 are commitments to issue up to \$19.9 million in standby letters of credit through a financial intermediary on behalf of certain portfolio companies. Under these arrangements, the Company would be required to make payments to third parties if the portfolio companies were to default on their related payment obligations. As of June 30, 2010, the Company had \$11.9 million in standby letters of credit issued and outstanding on behalf of the portfolio companies, of which no amounts were recorded as a liability on the balance sheet as they are considered in the valuation of the investments in the portfolio company. Of these letters of credit, \$0.3 million expire in August 2010, \$2.3 million expire in September 2010, \$0.3 million expire in December 2010, \$0.8 million expire in January 2011, and \$8.2 million expire in February 2011.

Table of Contents

As of June 30, 2010 and December 31, 2009, the Company was a party to subscription agreements to fund equity investments in private equity investment partnerships. The Company's obligation to fund these commitments are as follows (in millions):

	•	ine 30, 2010	December 31, 2009		
Total private equity commitments	\$	548.0	\$	428.3	
Total unfunded private equity commitments	\$	446.0	\$	415.4	

Of the total unfunded private equity commitments as of June 30, 2010, \$400.7 million are substantially at the discretion of the Company. Additionally, of the total unfunded private equity commitments as of June 30, 2010, \$21.3 million are for investments acquired as part of the Allied Acquisition.

As of June 30, 2010, one of the Company's portfolio companies, Ciena Capital LLC ("Ciena"), had one non-recourse securitization Small Business Administration ("SBA") loan warehouse facility, which has reached its maturity date but remains outstanding. Ciena is working with the providers of the SBA loan warehouse facility with regard to the repayment of that facility. Allied Capital had previously issued a performance guaranty (which Ares Capital succeeded to as a result of the Allied Acquisition) whereby Ares Capital must indemnify the warehouse providers for any damages, losses, liabilities and related costs and expenses that they may incur as a result of Ciena's failure to perform any of its obligations as loan originator, loan seller or loan servicer under the warehouse facility. As of June 30, 2010, there are no known issues or claims with respect to this performance guaranty.

RECENT DEVELOPMENTS

On August 5, 2010 and September 10, 2010, we exercised the "accordion" feature of the Revolving Credit Facility and increased the size of the facility by \$25 million and \$35 million, respectively, bringing the total amount available for borrowing under the Revolving Credit Facility to \$810 million.

QUANTITATIVE AND QUALITATIVE DISCLOSURES ABOUT MARKET RISK

We are subject to financial market risks, including changes in interest rates and the valuations of our investment portfolio.

Interest Rate Risk

Interest rate sensitivity refers to the change in earnings that may result from changes in the level of interest rates. Because we fund a portion of our investments with borrowings, our net investment income is affected by the difference between the rate at which we invest and the rate at which we borrow. As a result, there can be no assurance that a significant change in market interest rates will not have a material adverse effect on our net investment income.

As of June 30, 2010, approximately 52% of the investments at fair value in our portfolio were at fixed rates while approximately 24% were at variable rates and 24% were non-interest earning. Additionally, as of June 30, 2010, 14% of the investments at fair value or 57% of the investments at fair value with variable rates contain interest rate floors. The Debt Securitization, the CP Funding Facility and the Revolving Credit Facility all bear interest at variable rates while the Unsecured Notes bear interest at fixed rates.

We regularly measure our exposure to interest rate risk. We assess interest rate risk and manage our interest rate exposure on an ongoing basis by comparing our interest rate sensitive assets to our interest rate sensitive liabilities. Based on that review, we determine whether or not any hedging transactions are necessary to mitigate exposure to changes in interest rates.

Table of Contents

In October 2008, we entered into a two-year interest rate swap agreement for a total notional amount of \$75 million. Under the interest rate swap agreement, we will pay a fixed interest rate of 2.985% and receive a floating rate based on the prevailing three-month LIBOR.

While hedging activities may mitigate our exposure to adverse fluctuations in interest rates, certain hedging transactions that we may enter into in the future, such as interest rate swap agreements, may also limit our ability to participate in the benefits of lower interest rates with respect to our portfolio investments.

Based on our June 30, 2010 balance sheet, the following table shows the annual impact on net income of base rate changes in interest rates (considering interest rate floors for variable rate instruments) assuming no changes in our investment and borrowing structure and reflecting the effect of our interest rate swap agreement described above and in Note 11 to the consolidated financial statements for the period ended June 30, 2010 (in millions):

Basis Point Change	Intere	Interest Income		Interest Expense		Net Income	
Up 300 basis points	\$	18.4	\$	14.9	\$	3.5	
Up 200 basis points	\$	10.6	\$	9.9	\$	0.7	
Up 100 basis points	\$	4.6	\$	5.0	\$	(0.4)	
Down 100 basis points	\$	(1.9)	\$	(2.2)	\$	0.3	
Down 200 basis points	\$	(2.2)	\$	(2.2)	\$	0.0	
Down 300 basis points	\$	(2.4)	\$	(2.2)	\$	(0.2)	

Based on our December 31, 2009 balance sheet, the following table shows the annual impact on net income of base rate changes in interest rates (considering interest rate floors for variable rate instruments) assuming no changes in our investment and borrowing structure and reflecting the effect of our interest rate swap agreement described above and in Note 11 to the consolidated financial statements for the period ended June 30, 2010 (in millions):

Basis Point Change	Interest	Interest Income Interest Exper		est Expense	se Net Income	
Up 300 basis points	\$	17.6	\$	26.8	\$	(9.2)
Up 200 basis points	\$	11.2	\$	17.9	\$	(6.7)
Up 100 basis points	\$	5.6	\$	8.9	\$	(3.3)
Down 100 basis points	\$	(2.1)	\$	(2.9)	\$	0.8
Down 200 basis points	\$	(3.1)	\$	(2.9)	\$	(0.2)
Down 300 basis points	\$	(4.1)	\$	(2.9)	\$	(1.2)
				9:	3	

SENIOR SECURITIES (dollar amounts in thousands, except per share data)

Information about our senior securities (including preferred stock, debt securities and other indebtedness) is shown in the following tables as of each fiscal year ended December 31 since we commenced operations and as of June 30, 2010. The report of our independent registered public accounting firm, KPMG LLP, on the senior securities table as of December 31, 2009, is attached as an exhibit to the registration statement of which this prospectus is a part. The " "indicates information that the SEC expressly does not require to be disclosed for certain types of senior securities.

	Ou Ex	al Amount atstanding aclusive of Areasury	Asset Coverage		Involuntary Liquidating Preference		verage ket Value	
Class and Year	Sec	curities(1)	Per Unit(2)		(2) Per Unit(3)		Per Unit(4)	
Revolving Credit Facility								
Fiscal 2010 (as of June 30, 2010, unaudited)	\$	153,000	\$	390.55	\$		N/A	
Fiscal 2009	\$	474,144	\$	1,123.66	\$		N/A	
Fiscal 2008	\$	480,486	\$	1,165.69	\$		N/A	
Fiscal 2007	\$	282,528	\$	1,098.58	\$		N/A	
Fiscal 2006	\$	193,000	\$	1,056.23	\$		N/A	
Fiscal 2005	\$		\$		\$		N/A	
CP Funding Facility								
Fiscal 2010 (as of June 30, 2010, unaudited)	\$	204,853	\$	522.91	\$		N/A	
Fiscal 2009	\$	221,569	\$	525.09	\$		N/A	
Fiscal 2008	\$	114,300	\$	277.30	\$		N/A	
Fiscal 2007	\$	85,000	\$	330.07	\$		N/A	
Fiscal 2006	\$	15,000	\$	82.09	\$		N/A	
Fiscal 2005	\$	18,000	\$	32,645.12	\$		N/A	
CP Funding II Facility								
Fiscal 2009	\$	0		N/A	\$		N/A	
Debt Securitization								
Fiscal 2010 (as of June 30, 2010, unaudited)	\$	214,400	\$	547.28	\$		N/A	
Fiscal 2009	\$	273,752	\$	648.76	\$		N/A	
Fiscal 2008	\$	314,000	\$	761.78	\$		N/A	
Fiscal 2007	\$	314,000	\$	1,220.95	\$	N/A		
Fiscal 2006	\$	274,000	\$	1,499.51	\$	N/A		
2011 Notes								
Fiscal 2010 (as of June 30, 2010, unaudited)	\$	306,408	\$	782.14	\$	\$	1,013	
2012 Notes								
Fiscal 2010 (as of June 30, 2010, unaudited)	\$	185,572	\$	473.69	\$	\$	1,012	
2047 Notes								
Fiscal 2010 (as of June 30, 2010, unaudited)	\$	180,705	\$	461.27	\$	\$	776	

⁽¹⁾ Total amount of each class of senior securities outstanding at the end of the period presented.

The asset coverage ratio for a class of senior securities representing indebtedness is calculated as our consolidated total assets, less all liabilities and indebtedness not represented by senior securities, divided by senior securities representing indebtedness. This asset coverage ratio is multiplied by \$1,000 to determine the Asset Coverage Per Unit. In order to determine the specific Asset Coverage Per Unit for each of the Revolving Credit Facility, the CP Funding Facility and the Debt Securitization, the total Asset Coverage Per Unit was divided based on the amount outstanding at the end of the period for each.

Table of Contents

- (3)

 The amount to which such class of senior security would be entitled upon our involuntary liquidation in preference to any security junior to it.
- (4) Not applicable, except for with respect to the 2011 Notes, the 2012 Notes and the 2047 Notes, as none of our other current senior securities are registered for public trading. The average market value per unit for each of the 2011 Notes, the 2012 Notes and the 2047 Notes is based on the quoted prices of such notes.

95

Table of Contents

BUSINESS

GENERAL

Ares Capital, a Maryland corporation, is a specialty finance company that is a closed-end, non-diversified management investment company. We have elected to be regulated as a BDC under the Investment Company Act. We were founded on April 16, 2004, were initially funded on June 23, 2004 and completed our initial public offering on October 8, 2004. We are one of the largest BDCs with approximately \$12 billion of total committed capital under management as of June 30, 2010, including available debt capacity (subject to leverage restrictions), funds co-managed by us and funds managed or sub-managed by our wholly owned portfolio company, IHAM.

Ares Capital's investment objective is to generate both current income and capital appreciation through debt and equity investments. We invest primarily in U.S. middle market companies, where we believe the supply of primary capital is limited and the investment opportunities are most attractive. However, we may from time to time invest in larger companies. In this prospectus, we generally use the term "middle market" to refer to companies with annual EBITDA between \$10 million and \$250 million. As used herein, EBITDA represents net income before net interest expense, income tax expense, depreciation and amortization.

On April 1, 2010, we consummated the Allied Acquisition in an all stock merger where each existing share of common stock of Allied Capital was exchanged for 0.325 shares of our common stock. The Allied Acquisition was valued at approximately \$908 million as of April 1, 2010. In connection therewith, we issued approximately 58.5 million shares of our common stock to Allied Capital's then-existing stockholders, thereby resulting in our then-existing stockholders owning approximately 69% of the combined company and then-existing Allied Capital stockholders owning approximately 31% of the combined company. See "Risk Factors Risks Relating to Our Business We may be unable to realize the benefits anticipated by the Allied Acquisition, including estimated cost savings and synergies, or it may take longer than anticipated to achieve such benefits" for a description of the risks that the Company may face as a result of the Allied Acquisition.

We invest primarily in first and second lien senior loans and mezzanine debt, which in some cases includes an equity component. First and second lien senior loans generally are senior debt instruments that rank ahead of subordinated debt of a given portfolio company. These loans also have the benefit of security interests on the assets of the portfolio company, which may rank ahead of or be junior to other security interests. Mezzanine debt is subordinated to senior loans and is generally unsecured. Our investments have ranged between \$20 million and \$200 million each, although the investment sizes may be more or less than the targeted range. Our investment sizes are expected to grow with our capital availability and following our April 2010 consummation of the Allied Acquisition.

To a lesser extent, we also make equity investments, which have generally been non-control equity investments of less than \$20 million (usually in conjunction with a concurrent loan investment). However, we may increase the size or nature of these investments. Also, as a result of the Allied Acquisition, Allied Capital's equity investments, including equity investments larger than those we have historically made and controlled portfolio company equity investments, became part of our portfolio. We intend to actively seek opportunities over time to dispose of certain of these investments and rotate them into higher-yielding first and second lien senior loans and mezzanine debt investments. However, there can be no assurance that this strategy will be successful. For risks relating to these investments, see "Risk Factors" Risks Relating to Our Investments in equity securities involve a substantial degree of risk."

The proportion of these investments will change over time given our views on, among other things, the economic and credit environment we are operating in. In connection with our investing activities, we may make commitments with respect to indebtedness or securities of a potential portfolio

Table of Contents

company substantially in excess of our final investment. In such situations, while we may initially agree to fund up to a certain dollar amount of an investment, we may syndicate a portion of such amount to third parties, such that we make a smaller investment than what was reflected in our original commitment.

The first and second lien senior loans generally have stated terms of three to 10 years and the mezzanine debt investments generally have stated terms of up to 10 years, but the expected average life of such first and second lien loans and mezzanine debt is generally between three and seven years. However, we may invest in securities with any maturity or duration. The debt that we invest in typically is not initially rated by any rating agency, but we believe that if such investments were rated, they would be below investment grade (rated lower than "Baa3" by Moody's Investors Service, lower than "BBB-" by Fitch Ratings or lower than "BBB-" by Standard & Poor's). We may invest without limit in debt of any rating, as well as debt that has not been rated by any nationally recognized statistical rating organization.

We believe that our investment adviser, Ares Capital Management, is able to leverage Ares' current investment platform, resources and existing relationships with financial sponsors, financial institutions, hedge funds and other investment firms to provide us with attractive investments. In addition to deal flow, the Ares investment platform assists our investment adviser in analyzing, structuring and monitoring investments. Ares has been in existence for more than 12 years and its senior principals have an average of over 20 years experience investing in senior loans, high yield bonds, mezzanine debt and private equity securities. The Company has access to the Ares staff of approximately 140 investment professionals and approximately 190 administrative professionals employed by Ares who provide assistance in accounting, legal, compliance, operations, technology and investor relations.

While our primary focus is to generate current income and capital appreciation through investments in first and second lien senior loans and mezzanine debt and, to a lesser extent, equity securities of eligible portfolio companies, we also may invest up to 30% of our portfolio in opportunistic investments of non-eligible portfolio companies. Specifically, as part of this 30% basket, we may invest in debt of middle market companies located outside of the United States, in investment funds that are operating pursuant to certain exceptions to the Investment Company Act, in advisers to similar investment funds and in debt and equity of public companies that do not meet the definition of eligible portfolio companies because their market capitalization of publicly traded equity securities exceeds the levels provided for in the Investment Company Act. We expect that these public companies generally will have debt that may be non-investment grade. From time to time we may also invest in high yield bonds, which, depending on the issuer, may or may not be included in this 30% basket.

We and GE Commercial Finance Investment Advisory Services LLC also co-manage the Senior Secured Loan Fund.

We also manage the AGILE Fund, and our wholly owned subsidiary A.C. Corporation manages the Emporia Funds.

In addition, we have made investments in our portfolio company, IHAM, which manages five unconsolidated senior debt funds, the Ivy Hill Funds and the Knightsbridge Funds, and serves as the sub-adviser/sub-manager to four others: the CoLTS Funds and FirstLight. As of June 30, 2010, IHAM had total committed capital under management of over \$2.9 billion, which includes approximately \$0.3 billion of capital committed by Ares Capital.

Table of Contents

About Ares

Founded in 1997, Ares is a global alternative asset manager and SEC registered investment adviser with approximately \$37 billion of total committed capital under management and over 330 employees as of June 30, 2010.

Ares specializes in originating and managing assets in both the leveraged finance and private equity markets. Ares' leveraged finance activities include the origination, acquisition and management of senior loans, high yield bonds, mezzanine debt and special situation investments. Ares' private equity activities focus on providing flexible, junior capital to middle market companies. Ares has the ability to invest across a capital structure, from senior floating rate debt to common equity. This flexibility, combined with Ares' "buy and hold" philosophy, enables Ares to structure an investment to meet the specific needs of a company rather than the less flexible demands of the public markets.

Ares is comprised of the following groups:

Private Debt Group. The Ares Private Debt Group manages the assets of Ares Capital, Ares Credit Strategies Fund II, L.P. and ACE, which together had approximately \$13 billion of committed capital under management as of June 30, 2010. The Private Debt Group focuses primarily on non-syndicated first and second lien senior loans and mezzanine debt, which in some cases may include an equity component. The Private Debt Group also makes equity investments in private middle market companies, usually in conjunction with loans.

Capital Markets Group. The Ares Capital Markets Group manages approximately \$18 billion of committed capital as of June 30, 2010 through a variety of funds and investment vehicles, focusing primarily on syndicated senior secured loans, high yield bonds, distressed debt, other liquid fixed income investments and other publicly traded debt securities.

Private Equity Group. The Ares Private Equity Group manages approximately \$6 billion of committed capital as of June 30, 2010, primarily through ACOF. ACOF generally makes private equity investments in amounts substantially larger than the private equity investments anticipated to be made by us. In particular, the Private Equity Group generally focuses on control-oriented equity investments in under-capitalized companies or companies with capital structure issues.

Ares' senior principals have been working together as a group for many years and have an average of over 20 years of experience in leveraged finance, private equity, distressed debt, investment banking and capital markets. They are backed by a large team of highly disciplined professionals. Ares' rigorous investment approach is based upon an intensive, independent financial analysis, with a focus on preservation of capital, diversification and active portfolio management. These fundamentals underlie Ares' investment strategy and have resulted in large pension funds, banks, insurance companies, endowments and high net worth individuals investing in Ares' funds.

Ares Capital Management

Ares Capital Management, our investment adviser, is served by a dedicated origination and transaction development team of approximately 65 investment professionals led by the senior partners of Ares Capital Management: Michael Arougheti, Eric Beckman, Kipp deVeer, Mitchell Goldstein and Michael Smith. Ares Capital Management leverages off of Ares' entire investment platform and benefits from the significant capital markets, trading and research expertise of all of Ares' investment professionals. Ares funds currently hold over 1,000 investments in over 30 different industries. Ares Capital Management's investment committee has nine members, including the senior partners of Ares Capital Management and certain Senior Partners of Ares' Capital Markets Group, Private Equity Group and the Managing Director of ACE.

Table of Contents

MARKET OPPORTUNITY

We believe there are opportunities for us to invest in middle market companies for the following reasons:

We believe that as of the date of this prospectus, the recent dislocation in the credit markets has resulted in reduced competition, a widening of interest spreads, increased fees and generally more conservative capital structures and deal terms. Although secondary loan prices have rebounded from historic lows, attractive opportunities to purchase debt in the secondary market continue to exist in certain situations.

We believe that many senior lenders have, in recent years, de-emphasized their service and product offerings to middle market businesses in favor of lending to large corporate clients and managing capital markets transactions. In addition, commercial and investment banks are severely limited in their ability to underwrite new financings as they seek to replenish their capital bases and reduce leverage, resulting in opportunities for alternative funding sources.

We believe there is increased demand among private middle market companies for primary capital. Many middle market firms have faced increased difficulty raising debt in the capital markets, as commercial and investment banks are capital-constrained and largely unable to underwrite and syndicate bank loans and high yield securities, particularly for middle market issuers.

We believe there is a large pool of uninvested private equity capital for middle market companies. We expect private equity firms will seek to leverage their investments by combining equity capital with senior secured loans and mezzanine debt from other sources.

We believe that as of the date of this prospectus, the recent economic downturn has resulted (and will continue to result) in defaults and covenant breaches by middle market companies, which will require new junior capital to shore up liquidity or provide new capital through restructuring.

A high volume of senior secured and high yield debt was originated in the calendar years 2004 through 2007 and will come due in the near term and, accordingly, we believe that new financing opportunities will increase as many leveraged companies seek to refinance in the near term.

COMPETITIVE ADVANTAGES

We believe that we have the following competitive advantages over other capital providers to middle market companies:

Existing Investment Platform

As of June 30, 2010, Ares managed approximately \$37 billion of total committed capital under management in the related asset classes of non-syndicated first and second lien senior loans, syndicated loans, high yield bonds, mezzanine debt and private equity. We believe Ares' current investment platform provides a competitive advantage in terms of access to origination and marketing activities and diligence for Ares Capital. Specifically, the Ares platform provides the Company an advantage through its deal flow generation and investment evaluation process. Ares' asset management platform also provides additional market information, company knowledge and industry insight that benefit the investment and due diligence process. Ares' professionals maintain extensive financial sponsor and intermediary relationships, which provide valuable insight and access to transactions and information.

Table of Contents

Seasoned Management Team

Ares' senior professionals have an average of over 20 years of experience in leveraged finance, including substantial experience in investing in leveraged loans, high yield bonds, mezzanine debt, distressed debt and private equity securities. Ares Capital Management's investment professionals and members of its investment committee also have significant experience investing across market cycles. As a result of Ares' extensive investment experience and the history of its seasoned management team, Ares has developed a strong reputation across U.S. and European capital markets. We believe that Ares' long history in the leveraged loan market and the extensive experience of the principals investing across market cycles provides Ares Capital Management with a competitive advantage in identifying, investing in, and managing a portfolio of investments in middle market companies.

Experience and Focus on Middle Market Companies

Ares has historically focused on investments in middle market companies and we benefit from this experience. In sourcing and analyzing deals, our investment adviser uses Ares' extensive network of relationships with intermediaries focused on middle market companies, including management teams, members of the investment banking community, private equity groups and other investment firms with whom Ares has long term relationships. We believe this network enables us to attract well-positioned prospective portfolio company investments. Our investment adviser works closely with the Ares investment professionals, who oversee a portfolio of investments in over 1,000 companies and provide access to an extensive network of relationships and insights into industry trends and the state of the capital markets.

Disciplined Investment Philosophy

In making its investment decisions, our investment adviser has adopted Ares' long-standing, consistent credit-based investment approach that was developed over 20 years ago by its founders. Specifically, Ares Capital Management's investment philosophy, portfolio construction and portfolio management involve an assessment of the overall macroeconomic environment, financial markets and company-specific research and analysis. Its investment approach emphasizes capital preservation, low volatility and minimization of downside risk. In addition to engaging in extensive due diligence from the perspective of a long-term investor, Ares Capital Management's approach seeks to reduce risk in investments by focusing on:

businesses with strong franchises and sustainable competitive advantages;
industries with positive long-term dynamics;
cash flows that are dependable and predictable;
management teams with demonstrated track records and economic incentives;
rates of return commensurate with the perceived risks; and
securities or investments that are structured with protective terms and covenants.

Extensive Industry Focus

We concentrate our investing activities in industries with a history of predictable and dependable cash flows and in which the Ares investment professionals have had extensive investment experience. Since its inception in 1997, Ares investment professionals have invested in over 30 different industries. Ares investment professionals have developed long-term relationships with management teams and management consultants in these industries and have accumulated substantial information and identified potential trends within these industries. The experience of Ares' investment professionals investing across these industries throughout various stages of the economic cycle provides our investment adviser with access to market insights and investment opportunities.

Table of Contents

Flexible Transaction Structuring

We are flexible in structuring investments, including the types of securities in which we invest and the terms associated with such investments. Our investment adviser and its affiliates have extensive experience investing in a wide variety of securities for leveraged companies with a diverse set of terms and conditions. We believe this approach and experience enables our investment adviser to identify attractive investment opportunities throughout economic cycles and across a company's capital structure so we can make investments consistent with our stated investment objective and preserve principal while seeking appropriate risk adjusted returns. In addition, we have the ability to provide "one stop" financing with the ability to invest capital across the balance sheet and hold and syndicate larger investments than many of our competitors. The ability to underwrite, syndicate and hold larger investments benefits our stockholders by (a) potentially increasing net income and earnings through syndication, (b) increasing originated deal flow flexibility, (c) broadening market relationships and deal flow, (d) allowing us to optimize our portfolio composition and (e) allowing us to provide capital to middle market companies, which we believe currently have limited access to capital from traditional lending sources. We believe that the ability to provide capital at every level provides a strong value proposition to middle market borrowers and our senior debt capabilities provide superior deal origination and relative value analysis capabilities compared to traditional "mezzanine only" lenders.

Broad Origination Strategy

Our investment adviser focuses on self-originating most of our investments by identifying a broad array of investment opportunities across multiple channels. It also leverages off of the extensive relationships of the broader Ares platform, including relationships with the companies in the funds managed by IHAM, to identify investment opportunities. We believe that this allows for asset selectivity and that there is a significant relationship between proprietary deal origination and credit performance. We believe that our focus on generating proprietary deal flow and lead investing also gives us greater control over capital structure, deal terms, pricing and documentation and provides us with the ability to actively manage our investments. Moreover, by leading the investment process, our investment adviser is often able to secure controlling positions in credit tranches, thereby providing additional control in investment outcomes. Our investment adviser also has originated substantial proprietary deal flow from middle market intermediaries, which often allows us to act as the sole or principal source of institutional capital to the borrower.

OPERATING AND REGULATORY STRUCTURE

Our investment activities are managed by Ares Capital Management and supervised by our board of directors, a majority of whom are independent of Ares and its affiliates. Ares Capital Management is an investment adviser that is registered under the Advisers Act. Under our investment advisory and management agreement, we have agreed to pay Ares Capital Management an annual base management fee based on our total assets, as defined under the Investment Company Act (other than cash and cash equivalents, but including assets purchased with borrowed funds), and an incentive fee based on our performance. See "Management Investment Advisory and Management Agreement."

As a BDC, we are required to comply with certain regulatory requirements. For example, we are not generally permitted to invest in any portfolio company in which Ares or any of its affiliates currently has an investment (although we may co-invest on a concurrent basis with funds managed by Ares, subject to compliance with existing regulatory guidance, applicable regulations and our allocation procedures). Some of these co-investments would only be permitted pursuant to an exemptive order from the SEC. We have applied for an exemptive order from the SEC that would permit us to co-invest with funds managed by Ares. Any such order will be subject to certain terms and conditions. There is no assurance that the application for exemptive relief will be granted by the SEC. Accordingly, we cannot assure you that we will be permitted to co-invest with funds managed by Ares. See "Risk

Table of Contents

Factors Risks Relating to Our Business We may not replicate Ares' historical success and our ability to enter into transactions with Ares and our other affiliates is restricted."

Also, while we may borrow funds to make investments, our ability to use debt is limited in certain significant respects. As a BDC and a RIC, we are dependent on our ability to raise capital through the issuance of our common stock. RICs generally must distribute substantially all of their earnings to stockholders as dividends in order to preserve their status as RICs and avoid corporate-level U.S. income tax, which prevents us from using those earnings to support operations, which may include new investments (including investments into existing portfolio companies). Further, BDCs must meet a debt to equity ratio of less than 1:1 in order to incur debt or issue senior securities, which requires us to finance our investments with at least as much equity as debt and senior securities in the aggregate. Our credit facilities also require that we maintain a debt to equity ratio of less than 1:1.

INVESTMENTS

Ares Capital Corporation Portfolio

We have built an investment portfolio of primarily first and second lien loans, mezzanine debt and to a lesser extent equity investments in private middle market companies. Our portfolio is well diversified by industry sector and its concentration to any single issuer is limited. Our debt investments generally range between \$20 million to \$200 million on average, although the investment size may be more or less than this range depending on capital availability. Our equity investments have generally been non-control equity investments of less than \$20 million (usually in conjunction with a concurrent loan investment). However, we may increase the size or nature of these investments. Also, as a result of the Allied Acquisition, Allied Capital's equity investments, including equity investments larger than those we have historically made and controlled portfolio company equity investments, became part of our portfolio. We intend to actively seek opportunities over time to dispose of certain of these investments and rotate them into higher-yielding first and second lien senior loans and mezzanine debt investments. However, there can be no assurance that this strategy will be successful.

In addition, the proportion of these investments will change over time given our views on, among other things, the economic and credit environment we are operating in. In connection with our investing activities, we may make commitments with respect to indebtedness or securities of a potential portfolio company substantially in excess of our final investment. In such situations, while we may initially agree to fund up to a certain dollar amount of an investment, we may syndicate a portion of such amount to third parties prior to closing such investment, such that we make a smaller investment than what was reflected in our original commitment. In addition to originating investments, we may also acquire investments in the secondary market.

Structurally, mezzanine debt usually ranks subordinate in priority of payment to senior loans and is often unsecured. However, mezzanine debt ranks senior to common and preferred equity in a borrowers' capital structure. Typically, mezzanine debt has elements of both debt and equity instruments, offering the fixed returns in the form of interest payments associated with senior loans, while providing lenders an opportunity to participate in the capital appreciation of a borrower, if any, through an equity interest. This equity interest typically takes the form of warrants. Due to its higher risk profile and often less restrictive covenants as compared to senior loans, mezzanine debt generally earns a higher return than senior secured debt. The warrants associated with mezzanine debt are typically detachable, which allows lenders to receive repayment of their principal on an agreed amortization schedule while retaining their equity interest in the borrower. Equity issued in connection with mezzanine debt also may include a "put" feature, which permits the holder to sell its equity interest back to the borrower at a price determined through an agreed formula.

Table of Contents

In making an equity investment, in addition to considering the factors discussed below under " Investment Selection," we also consider the anticipated timing of a liquidity event, such as a public offering, sale of the company or redemption of our equity securities.

Our principal focus is investing in first and second lien senior loans and mezzanine debt and, to a lesser extent, equity capital, of middle market companies in a variety of industries. We generally target companies that generate positive cash flows. Ares has a staff of approximately 140 investment professionals who specialize in specific industries. We generally seek to invest in companies from the industries in which Ares' investment professionals have direct expertise. The following is a representative list of the industries in which Ares has invested:

Aerospace and Defense
Airlines
Broadcasting/Cable
Cargo Transport
Chemicals
Consumer Products
Containers/Packaging
Education
Energy
Environmental Services
Farming and Agriculture
Financial
Food and Beverage
Gaming
Health Care
Homebuilding

Lodging and Leisure
Manufacturing
Metals/Mining
Paper and Forest Products
Printing/Publishing/Media
Retail
Restaurants
Supermarket and Drug
Technology
Utilities
Wireless and Wireline Telecom
we may invest in other industries if we are presented with attractive opportunities.
103

However,

Table of Contents

The industrial and geographic compositions of our portfolio at fair value as of June 30, 2010 and December 31, 2009 were as follows:

Industry	dustry June 30, 2010 Decer	
Financial	22.0%	16.2%
Business Services	17.8	5.8
Healthcare	11.7	18.3
Consumer Products	11.2	3.2
Restaurants and Food Services	7.1	7.8
Education	6.2	10.1
Beverage/Food/Tobacco	6.1	6.1
Other Services	4.2	8.2
Retail	2.6	5.9
Manufacturing	2.3	3.8
Computers/Electronics	1.3	1.4
Telecommunications	1.2	1.8
Industrial Products	1.2	0.0
Commercial Real Estate	1.1	0.0
Environmental Services	0.9	1.5
Printing/Publishing/Media	0.8	2.6
Aerospace and Defense	0.8	2.8
Containers/Packaging	0.6	1.0
Health Clubs	0.4	1.1
Oil and Gas	0.4	0.0
Automobile	0.1	0.0
Homebuilding	0.0	0.1
Cargo Transport	0.0	1.4
Grocery	0.0	0.9
Total	100.0%	100.0%

Geographic Region	June 30, 2010	December 31, 2009
Mid-Atlantic	29.5%	22.2%
Midwest	24.2	19.7
West	20.3	24.8
Southeast	18.4	19.7
International	4.5	10.4
Northeast	3.1	3.2
Total	100.0%	100.0%

In addition to such investments, we may invest up to 30% of the portfolio in opportunistic investments of non-eligible portfolio companies. Specifically, as part of this 30% basket, we may invest in debt of middle market companies located outside of the United States, in investment funds that are operating pursuant to certain exceptions to the Investment Company Act, in advisers to similar investment funds and in debt and equity of public companies that do not meet the definition of eligible portfolio companies because their market capitalization of publicly traded equity securities exceeds the levels provided for in the Investment Company Act. We expect that these public companies generally will have debt that is non-investment grade. From time to time we may also invest in high yield bonds, which, depending on the issuer, may or may not be included in the 30% basket.

Table of Contents

Managed Funds Portfolio

We and GE Commercial Finance Investment Advisory Services LLC co-manage an unconsolidated senior debt fund: the Senior Secured Loan Fund. We acquired our interests in the Senior Secured Loan Fund from Allied Capital on October 30, 2009. The Senior Secured Loan Fund primarily invests in "unitranche" loans (loans that combine both senior and subordinated debt, generally in a first lien position) of middle market companies. The Senior Secured Loan Fund was initially formed in December 2007 and has approximately \$3.6 billion of committed capital, approximately \$915 million in aggregate principal amount of which is funded as of June 30, 2010. Of the \$2.7 billion of unfunded committed capital as of June 30, 2010, approximately \$340 million would be funded by Ares Capital.

In addition, we manage the AGILE Fund, and our wholly owned subsidiary A.C. Corporation manages the Emporia Funds. We acquired our interests in the Emporia Funds as part of the Allied Acquisition on April 1, 2010.

Our portfolio company, IHAM, manages an unconsolidated middle market credit fund, Ivy Hill I, in exchange for a combined 0.50% management fee on the average total assets of Ivy Hill I. Ivy Hill I primarily invests in first and second lien bank debt of middle market companies. Ivy Hill I was initially funded in November 2007 with \$404.0 million of capital including a \$56.0 million investment by us consisting of \$40.0 million of Class B Notes and \$16.0 million of subordinated notes. Ivy Hill I purchased \$8.0 million and \$18.0 million of investments from us for the six months ended June 30, 2010 and the year ended December 31, 2009, respectively.

On November 5, 2008, we established Ivy Hill II, which is also managed by IHAM in exchange for a combined 0.50% management fee on the average total assets of Ivy Hill II. Ivy Hill II primarily invests in second lien and subordinated bank debt of middle market companies. Ivy Hill II was initially funded with \$250.0 million of subordinated notes, and may grow over time with leverage. Ivy Hill II purchased \$86.5 million and \$28.0 million of investments from us for the six months ended June 30, 2010 and the year ended December 31, 2009, respectively.

On December 29, 2009, we made an incremental investment in IHAM to facilitate its acquisition of Allied Capital's management rights in respect of, and interests in, the Allied Capital Senior Debt Fund, L.P. (now referred to as Ivy Hill SDF), for approximately \$33 million in cash. As of June 30, 2010, Ivy Hill SDF had approximately \$252 million of committed capital, which includes approximately \$30 million committed by Ares Capital and IHAM, invested primarily in first lien loans and to a lesser extent, second lien loans of middle market companies. IHAM manages Ivy Hill SDF and receives fee income and is entitled to potential equity distributions in respect of interests that it acquired in Ivy Hill SDF.

On March 24, 2010, we made an incremental investment in IHAM to facilitate its acquisition of Allied Capital's management rights in respect of, and a portion of its interests in, the Knightsbridge Funds. We also acquired interests in the Knightsbridge Funds.

The Ivy Hill Funds and the Knightsbridge Funds may, from time to time, buy additional loans from us.

IHAM also serves as the sub-adviser/sub-manager to four other funds: the CoLTS Funds and FirstLight. As of June 30, 2010, IHAM had total committed capital under management of over \$2.9 billion, which includes approximately \$0.3 billion of capital committed by Ares Capital.

Our portfolio company, IHAM, is party to the IHAM administration agreement with Ares Operations, pursuant to which Ares Operations provides IHAM with the facilities and administrative services necessary for the operations of IHAM. Under the IHAM administration agreement, IHAM reimburses Ares Operations for the costs associated with such services, including Ares Operations' allocable portion of overhead and the cost of its officers and respective staff in performing its

Table of Contents

obligations under the IHAM administration agreement. Prior to entering into the IHAM administration agreement, IHAM was party to a services agreement with Ares Capital Management, pursuant to which Ares Capital Management provided similar services.

INVESTMENT SELECTION

Ares' investment philosophy was developed over the past 20 years and has remained consistent and relevant throughout a number of economic cycles. In managing us, Ares Capital Management employs the same investment philosophy and portfolio management methodologies used by the investment professionals of Ares in Ares' private investment funds.

Ares Capital Management's investment philosophy and portfolio management involve:

an assessment of the overall macroeconomic environment and financial markets and how such assessment may impact industry and asset selection;

company-specific research and analysis; and

with respect to each individual company, an emphasis on capital preservation, low volatility and minimization of downside risk.

The foundation of Ares' investment philosophy is intensive credit investment analysis, a portfolio management discipline based on both market technicals and fundamental value-oriented research, and diversification strategy. Ares Capital Management has adopted this philosophy and follows a rigorous process based on:

a comprehensive analysis of issuer creditworthiness, including a quantitative and qualitative assessment of the issuer's business:

an evaluation of management and its economic incentives;

an analysis of business strategy and industry trends; and

an in-depth examination of capital structure, financial results and projections.

Ares Capital Management seeks to identify those companies exhibiting superior fundamental risk-reward profiles and strong defensible business franchises while focusing on the relative value of the investment across the industry as well as for the specific company.

Intensive Due Diligence

The process through which Ares Capital Management makes an investment decision involves extensive research into the target company, its industry, its growth prospects and its ability to withstand adverse conditions. If the senior investment professional responsible for the transaction determines that an investment opportunity should be pursued, Ares Capital Management will engage in an intensive due diligence process. Approximately 30-40% of the investments initially reviewed proceed to this phase. Though each transaction will involve a somewhat different approach, the regular due diligence steps generally undertaken include:

meeting with the target company's management to get an insider's view of the business, and to probe for potential weaknesses in business prospects;

checking management's backgrounds and references;

performing a detailed review of historical financial performance and the quality of earnings;

visiting headquarters and company operations and meeting with top and middle level executives;

contacting customers and vendors to assess both business prospects and standard practices;

106

Table of Contents

conducting a competitive analysis, and comparing the issuer to its main competitors on an operating, financial, market share and valuation basis:

researching the industry for historic growth trends and future prospects as well as to identify future exit alternatives (including Wall Street research, industry association literature and general news);

assessing asset value and the ability of physical infrastructure and information systems to handle anticipated growth; and

investigating legal risks and financial and accounting systems.

Selective Investment Process

Ares Capital Management employs Ares' long-standing, consistent investment approach, which is focused on selectively narrowing investment opportunities through a process designed to identify the most attractive opportunities.

After an investment has been identified and diligence has been completed, a credit research and analysis report is prepared. This report will be reviewed by the senior investment professional in charge of the potential investment. If such senior and other investment professionals are in favor of the potential investment, then it is first presented to an underwriting committee, which is comprised of the senior partners of Ares Capital Management. If the underwriting committee approves of the potential investment it is then presented to the investment committee. However, the portfolio managers of Ares Capital Management are responsible for the day-to-day management of our portfolio.

After the investment is approved by the underwriting committee, a more extensive due diligence process is employed by the transaction team. Additional due diligence with respect to any investment may be conducted on our behalf by attorneys, independent accountants, and other third party consultants and research firms prior to the closing of the investment, as appropriate on a case by case basis. Approximately 7-10% of all investments initially reviewed by the underwriting committee will be presented to the investment committee. Approval of an investment for funding requires the approval of the majority of the investment committee of Ares Capital Management, although unanimous consent is sought.

Issuance of Formal Commitment

Once we have determined that a prospective portfolio company is suitable for investment, we work with the management of that company and its other capital providers, including senior, junior, and equity capital providers, to finalize the structure of the investment. Approximately 5% of the investments initially reviewed eventually result in the issuance of formal commitments.

Debt Investments

We invest in portfolio companies primarily in the form of first and second lien senior loans and mezzanine debt. The first and second lien senior loans generally have terms of three to 10 years. We generally obtain security interests in the assets of our portfolio companies that will serve as collateral in support of the repayment of the first and second lien senior loans. This collateral may take the form of first or second priority liens on the assets of a portfolio company.

We structure our mezzanine investments primarily as unsecured, subordinated loans that provide for relatively high, fixed interest rates that provide us with significant current interest income. The mezzanine debt investments generally have terms of up to 10 years. These loans typically have interest-only payments in the early years, with amortization of principal deferred to the later years of the mezzanine debt. In some cases, we may enter into loans that, by their terms, convert into equity or additional debt or defer payments of interest (or at least cash interest) for the first few years after our

Table of Contents

investment. Also, in some cases our mezzanine debt will be collateralized by a subordinated lien on some or all of the assets of the borrower.

In some cases, our debt investments may provide for a portion of the interest payable to be payment-in-kind interest. To the extent interest is payment-in-kind, it will be payable through the increase of the principal amount of the loan by the amount of interest due on the then-outstanding aggregate principal amount of such loan.

In the case of our first and second lien senior loans and mezzanine debt, we tailor the terms of the investment to the facts and circumstances of the transaction and the prospective portfolio company, negotiating a structure that aims to protect our rights and manage our risk while creating incentives for the portfolio company to achieve its business plan and improve its profitability. For example, in addition to seeking a senior position in the capital structure of our portfolio companies, we will seek, where appropriate, to limit the downside potential of our investments by:

targeting a total return on our investments (including both interest and potential equity appreciation) that compensates us for credit risk;

incorporating "put" rights, call protection and LIBOR floors into the investment structure; and

negotiating covenants in connection with our investments that afford our portfolio companies as much flexibility in managing their businesses as possible, consistent with preservation of our capital. Such restrictions may include affirmative and negative covenants, default penalties, lien protection, change of control provisions and board rights, including either observation or participation rights.

We generally require financial covenants and terms that require an issuer to reduce leverage, thereby enhancing credit quality. These methods include: (a) maintenance leverage covenants requiring a decreasing ratio of indebtedness to cash flow, (b) maintenance cash flow covenants requiring an increasing ratio of cash flow to the sum of interest expense and capital expenditures and (c) indebtedness incurrence prohibitions, limiting a company's ability to take on additional indebtedness. In addition, by including limitations on asset sales and capital expenditures we may be able to prevent a company from changing the nature of its business or capitalization without our consent.

Our debt investments may include equity features, such as warrants or options to buy a minority interest in the portfolio company. Warrants we receive with our debt investments may require only a nominal cost to exercise, and thus, as a portfolio company appreciates in value, we may achieve additional investment return from this equity interest. We may structure the warrants to provide provisions protecting our rights as a minority-interest holder, as well as puts, or rights to sell such securities back to the portfolio company, upon the occurrence of specified events. In many cases, we also obtain registration rights in connection with these equity interests, which may include demand and "piggyback" registration rights.

Equity Investments

Our equity investments may consist of preferred equity that is expected to pay dividends on a current basis or preferred equity that does not pay current dividends. Preferred equity generally has a preference over common equity as to dividends and distributions upon liquidation. In some cases, we may acquire common equity. Our equity investments have generally been non-control equity investments of less than \$20 million (usually in conjunction with a concurrent loan investment). However, we may increase the size or nature of these investments. Also, as a result of the Allied Acquisition, Allied Capital's equity investments, including equity investments larger than those we have historically made and controlled portfolio company equity investments, became part of our portfolio. We intend to actively seek opportunities over time to dispose of certain of these investments and rotate

Table of Contents

them into higher-yielding first and second lien senior loans and mezzanine debt investments. However, there can be no assurance that this strategy will be successful. For risks relating to these investments, see "Risk Factors" Risks Relating to Our Investments Investments in equity securities involve a substantial degree of risk."

ON-GOING RELATIONSHIPS WITH AND MONITORING OF PORTFOLIO COMPANIES

Ares Capital Management closely monitors each investment we make, maintains a regular dialogue with both the management team and other stakeholders and seeks specifically tailored financial reporting. In addition, senior investment professionals of Ares may take board seats or obtain board observation rights for our portfolio companies. As of June 30, 2010, of our 188 portfolio companies, we were entitled to board seats or board observation rights on 52% of these companies.

We seek to exert significant influence post-investment, in addition to covenants and other contractual rights and through board participation, when appropriate, by actively working with management on strategic initiatives. We often introduce managers of companies in which we have invested to other portfolio companies to capitalize on complementary business activities and best practices.

In addition to various risk management and monitoring tools, our investment adviser grades the risk of all investments on a scale of 1 to 4 no less frequently than quarterly. This system is intended primarily to reflect the underlying risk of a portfolio investment relative to our initial cost basis in respect of such portfolio investment (i.e. at the time of acquisition), although it may also take into account under certain circumstances the performance of the portfolio company's business, the collateral coverage of the investment and other relevant factors. Under this system, investments with a grade of 4 involve the least amount of risk to our initial cost basis. The trends and risk factors for this investment since origination or acquisition are generally favorable, which may include the performance of the portfolio company or a potential exit. Investments graded 3 involve a level of risk to our initial cost basis that is similar to the risk to our initial cost basis at the time of origination or acquisition. This portfolio company is generally performing as expected and the risk factors to our ability to ultimately recoup the cost of our investment are neutral to favorable. All investments or acquired investments in new portfolio companies are initially assessed a grade of 3. Investments graded 2 indicate that the risk to our ability to recoup the cost of such investment has increased materially since origination or acquisition, including as a result of factors such as declining performance and non-compliance with debt covenants; however, payments are generally not more than 120 days past due. An investment grade of 1 indicates that the risk to our ability to recoup the cost of such investment has substantially increased since origination or acquisition, and the portfolio company likely has materially declining performance. For debt investments with an investment grade of 1, most or all of the debt covenants are out of compliance and payments are substantially delinquent. For investments graded 1, it is not anticipated that we will be repaid in an amount equal to our full initial cost basis. For investments graded 1 or 2, our investment adviser enhances its level of scrutiny over the monitoring of such portfolio company.

Ares Capital assigned a fair value as of April 1, 2010 to each of the portfolio investments acquired in connection with the Allied Acquisition. Grades on each investment were initially assessed a grade of 3 (i.e., generally the grade we assign a portfolio company at acquisition), reflecting the relative risk to our initial cost basis of such investments. The initial cost basis of each investment acquired in connection with the Allied Acquisition was equal to the fair value of such investment as of April 1, 2010. Many of these portfolio investments were assigned a fair value reflecting a significant discount to Allied Capital's cost basis at the time of Allied Capital's origination or acquisition of the investment. It is important to note that our grading system does not take into account factors or events in respect of the period from when Allied Capital originated or acquired such portfolio investments or the current status of these portfolio investments in terms of compliance with debt facilities, financial performance

109

Table of Contents

and similar factors. Rather, it is only intended to measure the risk to Ares Capital's cost basis from the time that Ares Capital acquired the portfolio investment in connection with the Allied Acquisition. Accordingly, it is possible that the grade of certain of these portfolio investments may be reduced or increased in the future.

MANAGERIAL ASSISTANCE

As a BDC, we offer, and must provide upon request, significant managerial assistance to certain of our portfolio companies. This assistance could involve, among other things, monitoring the operations of our portfolio companies, participating in board and management meetings, consulting with and advising officers of portfolio companies and providing other organizational and financial guidance. We may receive fees for these services.

COMPETITION

Our primary competition to provide financing to middle market companies include public and private funds, commercial and investment banks, commercial financing companies and private equity funds. Many of our competitors are substantially larger and have considerably greater financial and marketing resources than we do. For example, some competitors may have access to funding sources that are not available to us. In addition, some of our competitors may have higher risk tolerances or different risk assessments, which could allow them to consider a wider variety of investments and establish more relationships than us. Furthermore, many of our competitors are not subject to the regulatory restrictions that the Investment Company Act imposes on us as a BDC.

We use the industry information of Ares' investment professionals to which we have access to assess investment risks and determine appropriate pricing for our investments in portfolio companies. In addition, we believe that the relationships of the members of Ares Capital Management's investment committees and of the senior principals of Ares, enable us to learn about, and compete effectively for, financing opportunities with attractive middle market companies in the industries in which we seek to invest. The Ares' professionals' deep and long-standing direct sponsor relationships and the resulting proprietary transaction opportunities that these relationships often present, provide valuable insight and access to transactions and information. For additional information concerning the competitive risks we face, see "Risk Factors Risks Relating to Our Business We operate in a highly competitive market for investment opportunities."

MARKET CONDITIONS

Due to volatility in global markets, the availability of capital and access to capital markets has been limited over the last two years. We have responded to constraints on raising new capital by pursuing other avenues of liquidity and growth, such as adjusting the pace of our investments, becoming more selective in evaluating investment opportunities, pursuing asset sales, developing our third-party asset management capabilities and/or reinvesting the proceeds from sales of lower yielding investments into higher yielding investments. We also intend to continue pursuing opportunities to manage third-party funds. As the global liquidity situation and market conditions evolve, we will continue to monitor and adjust our approach to funding accordingly. However, given the unprecedented nature of the volatility in the global markets, there can be no assurances that these activities will be successful. While levels of market disruption and volatility have improved, there can be no assurance that they will not worsen. If they do, we could face materially higher financing costs. Consequently, our operating strategy could be materially and adversely affected.

Consistent with the depressed market conditions of the general economy, during 2008 and much of 2009, the stocks of BDCs as an industry traded at near historic lows as a result of concerns over liquidity, credit quality, leverage restrictions and distribution requirements. As a result of this market volatility, several of our peers are no longer active in the market and are winding down their

Table of Contents

investments, have defaulted on their indebtedness and/or have decreased their distributions to stockholders. While market conditions have improved, we cannot assure you that the market pressures we face will not have a material adverse effect on our business, financial condition and results of operations.

See "Risk Factors Risks Relating to Our Business Capital markets have recently been in a period of disruption and instability. These market conditions have materially and adversely affected debt and equity capital markets in the United States, which has had, and may in the future have, a negative impact on our business and operations."

STAFFING

We do not currently have any employees and do not expect to have any employees. Services necessary for our business are provided by individuals who are employees of Ares Capital Management and Ares Operations, pursuant to the terms of the investment advisory and management agreement and the administration agreement, respectively, each as described below. Each of our executive officers described under "Management Executive Officers Who Are Not Directors" is an employee of Ares Operations or Ares Capital Management. Our day-to-day investment activities are managed by our investment adviser. Most of the services necessary for the origination and administration of our investment portfolio are provided by investment professionals employed by Ares Capital Management. Ares Capital Management has approximately 65 investment professionals who focus on origination and transaction development and the ongoing monitoring of our investments. See "Management Investment Advisory and Management Agreement." In addition, we reimburse Ares Operations for our allocable portion of expenses incurred by it in performing its obligations under the administration agreement, including our allocable portion of the cost of our officers (including our chief compliance officer, chief financial officer, secretary and treasurer) and their respective staffs. See "Management."

PROPERTIES

We do not own any real estate or other physical properties materially important to our operation. Our headquarters are currently located at 280 Park Avenue, 22nd Floor, Building East, New York, New York 10017. We rent the office space directly from a third party pursuant to a lease that expires on February 27, 2011. In addition, we have entered into a sublease with Ares Management whereby Ares Management subleases approximately 25% of certain office space for a fixed rent equal to 25% of the basic annual rent payable by us under this lease, plus certain additional costs and expenses. Further, IHAM reimburses us for a portion of our total rent, plus certain additional costs and expenses, which corresponds to the amount of office space used by IHAM. We recently entered into a new office lease pursuant to which we will lease new office facilities from a third party and start to pay rent on the new office space in the first quarter of 2011. We also entered into separate subleases with Ares Management and IHAM, pursuant to which Ares Management and IHAM will sublease approximately 15% and 20%, respectively, of the new office space, for a fixed rent equal to 15% and 20%, respectively, of the basic annual rent payable by us under the new office lease, plus certain additional costs and expenses.

LEGAL PROCEEDINGS

The Company is party to certain lawsuits in the normal course of business. Allied Capital was also involved in various other legal proceedings. To our knowledge, our portfolio company, Ciena, is the subject of ongoing governmental investigations, audits and reviews being conducted by the Small Business Administration, the United States Secret Service, the U.S. Department of Agriculture and the U.S. Department of Justice. Furthermore, third parties may try to seek to impose liability on Ares Capital in connection with the activities of its portfolio companies. While the outcome of any such open legal proceedings cannot at this time be predicted with certainty, the Company does not expect these matters will materially affect its financial condition or results of operations.

111

Table of Contents

PORTFOLIO COMPANIES

Our investment adviser employs an investment rating system to categorize our investments. See "Business On-Going Relationships With and Monitoring of Portfolio Companies." As of June 30, 2010, the weighted average grade of the investments in our portfolio (excluding investments acquired in connection with the Allied Acquisition), the investments in our portfolio acquired in connection with the Allied Acquisition and the investments in our portfolio as a whole were each 3.0. See "Management's Discussion and Analysis of Financial Condition and Results of Operations Portfolio and Investment Activity." As of June 30, 2010, (i) 2.3% of our investments (excluding investments acquired in connection with the Allied Acquisition) at amortized cost (0.2% at fair value) were on non-accrual status; (ii) 7.1% of our investments acquired in connection with the Allied Acquisition at amortized cost (7.4% at fair value) were on non-accrual status; and (iii) 9.4% at amortized cost (or 7.6% at fair value) of the investments in our portfolio as a whole were on non-accrual status. As of June 30, 2010, the weighted average yield of debt and income producing securities at fair value in our portfolio was approximately 13.39% (13.40% at amortized cost) (fair value is computed as (1) the annual stated interest rate or yield earned plus the net annual amortization of original issue discount and market discount on accruing debt divided by (2) total debt and income producing securities at fair value and amortized cost is computed as (a) annual stated interest rate or yield earned plus the net annual amortization of original issue discount earned on accruing debt included in such securities, divided by (b) total debt and income producing securities at amortized cost included in such securities).

The following table describes each of the businesses included in our portfolio and reflects data as of June 30, 2010. Percentages shown for class of investment securities held by us represent percentage of the class owned and do not necessarily represent voting ownership. Percentages shown for equity securities, other than warrants or options, represent the actual percentage of the class of security held before dilution. Percentages shown for warrants and options held represent the percentage of class of security we may own assuming we exercise our warrants or options before dilution.

We have indicated by footnote portfolio companies (a) where we directly or indirectly own more than 25% of the outstanding voting securities of such portfolio company and, therefore, are presumed to be "controlled" by us under the Investment Company Act and (b) where we directly or indirectly own 5% to 25% of the outstanding voting securities of such portfolio company or where we hold one or more seats on the portfolio company's board of directors and, therefore, are deemed to be an "affiliated person" under the Investment Company Act. We directly or indirectly own less than 5% of the outstanding voting securities of all other portfolio companies (or have no other affiliations with such portfolio companies) listed on the table. We offer to make significant managerial assistance to certain of our portfolio companies. We may also receive rights to observe the meetings of our portfolio companies' boards of directors.

ARES CAPITAL AND SUBSIDIARIES PORTFOLIO COMPANIES As of June 30, 2010 (dollar amounts in thousands)

					% of Class Held at	Fair
Company	Industry	Investment	Interest(1)	Maturity	06-30-10	Value
10th Street, LLC(2)	Document storage	Senior subordinated loan	8.93% Cash, 4.07% PIK	11/2/2014		\$ 22,781
5 North 11th Street	and management	Member interest			10.00%	\$ 596
Brooklyn, NY 11211	services	Option			50.10%	\$ 35(3)
ADF Capital, Inc. & ADF Restaurant Group, LLC	Restaurant owner and	Senior secured revolving loan	6.50% (Libor + 3.50%/Q)	11/27/2012		\$ 2,010(4)
165 Passaic Avenue	operator	Senior secured revolving loan	6.50% (Base Rate + 2.50%/Q)	11/27/2012		\$ 233(4)
Fairfield, NJ 07004		Senior secured loan	12.50% (Libor + 6.50%/Q)	11/27/2013		\$ 23,399
		Senior secured loan	12.50% (Libor + 6.50%/Q)	11/27/2013		\$ 10,967
		Promissory note	12.00% PIK	11/27/2016		\$ 13,093
		Warrants			83.33%	\$ 665(3)

0% of

C	To do store	Towards and	Internat(I)	Matanita	% of Class Held at		Fair
Company AGILE Fund I, LLC(5)	Industry Investment	Investment Member interest	Interest(1)	Maturity	06-30-10 0.50%	\$	Value 264
rolle rund i, elec(5)	company	morest			0.50 /0	ψ	204
2000 Avenue of the Stars, 12th Floor Los Angeles, CA 90067							
Air Medical Group Holdings LLC(2)	Medical escort	Senior secured revolving loan	2.48% (Libor + 2.00%/Q)	3/31/2011		\$	2,940(6)
306 Davis Drive	services	Senior secured	4.25% (Base	3/31/2011		\$	1,749(6)
P.O. Box 768 West Plains, MO 65775		revolving loan Preferred stock Preferred stock Common stock	Rate + 1.00%/Q)		5.60% 5.40% 0.00%	\$ \$ \$	19,076 3,912
AllBridge Financial, LLC(5)	Investment company	Equity interest			95.24%	\$	12,088
13760 Noel Road, Suite 1100 Dallas, TX 75240	company						
Allied Capital REIT, Inc.(5)		Real estate equity interests			100.00%	\$	364
2000 Avenue of the Stars, 12th Floor Los Angeles, CA 90067		mercoto					
American Broadband Communications, LLC and	Broadband	Senior subordinated loan	16.00% (12.00% Cash, 4.00%	11/7/2014		\$	32,538
American Broadband Holding Company	communication		PIK/Q)	11/7/2014		\$	10,248
401 N. Tryon Street, 10th Floor	services	Senior subordinated loan	16.00% (12.00% Cash, 4.00%				
Charlotte, NC 28202		Common stock warrants	PIK/Q)		17.00%	\$	910(3)
		Common stock warrants			17.00%	Ф	910(3)
American Commercial Coatings		Commercial mortgage loan		12/1/2025		\$	2,000
2008 Cypress Street Paris, KY 40362							
AP Global Holdings, Inc.	Safety and security	Senior secured loan	4.85% (Libor + 4.50%/M)	10/26/2013		\$	6,212
1043 North 47th Avenue	equipment						
Phoenix, AZ 85043	manufacturer						
Apogee Retail, LLC	For-profit thrift	Senior secured revolving loan		3/27/2012		\$	(7)
1387 Cope Ave E	retailer	Senior secured loan	5.60% (Libor + 5.25%/M)	3/27/2012		\$	25,458
Maplewood, MN 55109		Senior secured loan Senior secured loan	5.60% (Libor + 5.25%/M) 5.60% (Libor + 5.25%/M)	3/27/2012 3/27/2012		\$ \$	11,140 2,895
		Senior secured loan	12.00% Cash, 4.00% PIK	9/27/2012		\$	3,352
		Senior secured loan	12.00% Cash, 4.00% PIK	9/27/2012		\$	11,293
Apple & Eve, LLC and US Juice	Juice manufacturer	Senior secured revolving loan		10/1/2013		\$	(8)
Partners, LLC(2)		Senior secured loan	12.00% (Libor + 9.00%/M)	10/1/2013		\$	14,242
2 Seaview Blvd Port Washington, NY 11050		Senior secured loan Senior units	12.00% (Libor + 9.00%/M)	10/1/2013	8.74%	\$ \$	14,985 5,500
			2.50%	(11/2011	0.1470		
Aquila Binks Forest Development,LLC		Commercial mortgage loan	2.50%	6/1/2011		\$	7,933
15430 Endeavour Drive		Real estate equity			85.00%	\$	
Jupiter, FL 33478		interests					
Athletic Club Holdings, Inc.		Senior secured loan	4.85% (Libor + 4.50%/M)	10/11/2013		\$	6,380

5201 East Tudor Road Anchorage, AL 99507	Premier health club operator	Senior secured loan	4.85% (Libor + 4.50%/M)	10/11/2013		\$	10,120
Avborne, Inc.(5) PO Box 52-2602 Miami, FL 33152	Maintenance, repair and overhaul service provider	Common stock			27.20%	\$	39
Aviation Properties Corporation(5) 2000 Avenue of the Stars, 12th Floor Los Angeles, CA 90067	Aviation services	Common stock			100.00%	\$	
AWTP, LLC 2080 Lunt Avenue Elk Grove Village, IL 60007	Water treatment services	Junior secured loan Junior secured loan Junior secured loan Junior secured loan		12/23/2012 12/23/2012 12/23/2012 12/23/2012		\$ \$ \$	1,664 730 1,664 730
Axium Healthcare Pharmacy, Inc. 550 Technology Park Lake Mary, FL 32746	Specialty pharmacy provider	Senior subordinated loan	8.00% PIK	3/31/2015		\$	3,063
BB&T Capital Partners/Windsor Mezzanine Fund, LLC(2) 101 N. Cherry Street, Suite 700 Winston-Salem, NC 27101	Investment company	Member interest			9.90%	\$	14,785
BenefitMall Holdings, Inc. 4851 LBJ Freeway, Suite 1100 Dallas, TX 75244	Employee benefits broker services company	Senior subordinated loan Common stock Warrants	18.00%	6/30/2014	68.10% 100.00%	\$ \$ \$	40,326 57,647
		113					

Company Blacksmith Brands Holdings, Inc. and Blacksmith Brands, Inc. 200 White Plains Road, Suite #275 Tarrytown, NY 10591	Industry Consumer products and personal care manufacturer	Investment Senior secured loan	Interest(1) 12.50% (Base Rate + 8.50%/Q)	Maturity 12/31/2014	% of Class Held at 06-30-10	,	Fair Value 22,229
Booz Allen Hamilton, Inc. 8283 Greensboro Drive McLean, VA 22102	Strategy and technology consulting services	Senior secured loan Senior subordinated loan Senior subordinated loan	7.50% (Libor + 4.50%/Q) 13.00% 13.00%	7/31/2015 7/31/2016 7/31/2016		\$ \$ \$	737 12,400 250
Border Foods, Inc.(5) 4065 J Street SE Deming, NM 88030	Mexican Ingredient and Food Product Manufacturer	Senior secured loan Senior secured loan Preferred stock Common stock Common stock Common stock	9.00% (Base Rate + 4.00%/M) 13.50%	3/19/2012 3/19/2012	100.00% 100.00% 100.00% 100.00%	\$ \$ \$ \$ \$	4,250 29,876 21,808 5,942 3,502 955
Bumble Bee Foods, LLC and BB Co-Invest LP 9655 Granite Ridge Dr. Suite 100 San Diego, CA 92123	Canned seafood manufacturer	Common stock			5.84%	\$	8,480
Bushnell, Inc. 9200 Cody Overland Park, KS 66214	Sports optics manufacturer	Senior subordinated loan	6.79% (Libor + 6.50%/Q)	2/24/2014		\$	28,928
Callidus Capital Corporation(5) 2000 Avenue of the Stars, 12th Floor Los Angeles, CA 90067	Investment company	Senior subordinated loan Common stock		8/31/2013	100.00%	\$	5,088
Callidus Debt Partners CDO Fund I, Ltd. GSO Capital Partners LP 280 Park Avenue, 11th Floor New York, NY 10017	Investment company	Class C notes Class D notes	2.13%	12/20/2013 12/20/2013		\$	1,777
Callidus Debt Partners CLO Fund III, Ltd. GSO Capital Partners LP 280 Park Avenue, 11th Floor New York, NY 10017	Investment company	Preferred stock	13.72%		68.41%	\$	8,151
Callidus Debt Partners CLO Fund IV, Ltd. GSO Capital Partners LP 280 Park Avenue, 11th Floor New York, NY 10017	Investment company	Class D notes Subordinated notes	5.08% (Libor + 4.55%/Q) 1.80%	4/17/2020 4/17/2020	38.50%	\$	1,739 9,935
Callidus Debt Partners CLO Fund V, Ltd. GSO Capital Partners LP 280 Park Avenue, 11th Floor New York, NY 10017	Investment company	Subordinated notes	11.10%	11/20/2020	43.14%	\$	10,091
Callidus Debt Partners CLO Fund VI, Ltd. GSO Capital Partners LP 280 Park Avenue, 11th Floor	Investment company	Class D notes Subordinated notes	6.53% (Libor + 6.00%/Q) 4.30%	10/23/2021 10/23/2021	100.00%	\$ \$	4,243 14,227

New York, NY 10017

Callidus Debt Partners CLO Fund VII, Ltd. GSO Capital Partners LP 280 Park Avenue, 11th Floor	Investment company	Subordinated notes	18.16%	1/21/2021	50.90%	\$	14,516
New York, NY 10017 Callidus MAPS CLO Fund I LLC GSO Capital Partners LP 280 Park Avenue, 11th Floor	Investment company	Class E notes Subordinated notes	5.80% (Libor + 5.53%/Q) 14.84%	12/21/2017 12/21/2017	86.50%	\$ \$	11,274 19,031
New York, NY 10017 Callidus MAPS CLO Fund II, Ltd. GSO Capital Partners LP 280 Park Avenue, 11th Floor	Investment company	Class D notes Subordinated notes	4.78% (Libor + 4.25%/Q) 8.40%	7/20/2022 7/20/2022	47.10%	\$	4,035 12,298
New York, NY 10017 Campus Management Corp.(2)	Education software	Senior secured loan	10.00% Cash, 3.00% PIK	8/8/2013		\$	3,306
and Campus Management Acquisition Corp. c/o Leeds Equity Partners, LLC 350 Park Avenue, 23rd Floor New York, NY 10022	developer	Senior secured loan Senior secured loan Preferred stock	10.00% Cash, 3.00% PIK 10.00% Cash, 3.00% PIK 8.00% PIK	8/8/2013 8/8/2013	5.51%	\$ \$ \$	9,098 18,005
Canon Communications LLC 11444 W. Olympic Blvd. Los Angeles, CA 90064	Print publications services	Junior secured loan Junior secured loan	13.75% (Libor + 8.75% Cash, 2.00% PIK/Q) 13.75% (Libor + 8.75% Cash, 2.00% PIK/Q)	11/30/2011 11/30/2011		\$	10,884 11,092
		114					

Company Carador PLC(2)	Industry Investment	Investment Ordinary shares	Interest(1)	Maturity	% of Class Held at 06-30-10 5.08%		Fair Value 3,982
Georges Quay House 43 Townend Street Dublin 2, Ireland	company						
Carlisle Wide Plank Floors, Inc. 1676 Route 9 Stoddard, NH 03464	Hardwood floor manufacturer	Senior secured loan Member interest Common stock	12.00% Cash, 2.00% PIK	6/16/2011	3.80% 3.31%	\$ \$ \$	1,508
Catterton Partners VI, L.P.	Investment	Limited partnership interest			0.50%	\$	1,716
599 West Putnam Avenue, 2nd Floor Greenwich, CT 06830	partnership						
Charter Baking Company, Inc.	Baked goods	Senior subordinated loan	13.00% PIK	2/6/2013		\$	6,272
3300 Walnut Street, Unit C Boulder, CO 80301	manufacturer	Preferred stock			3.05%	\$	1,725
CIC Flex, LP	Investment	Limited partnership units			14.28%	\$	
60 South Sixth Street, Suite 3720 Minneapolis, MN 55402	partnership						
Ciena Capital LLC(5)	Investment banking	Senior secured revolving loan		3/17/2011		\$	77,183(8)
1633 Broadway, 39th Floor New York, NY 10019	services	Senior secured loan Class A equity interest Class B equity interest Class C equity interest		3/17/2011	20.00% 100.00% 94.90%	\$ \$ \$ \$	4,969
CitiPostal Inc.(5)	Document storage	Senior secured	6.50% (Libor + 4.50%/M)	12/21/2013		\$	691(9)
5 North 11th Street	and management	revolving loan Senior secured revolving loan	6.75% (Base Rate + 3.50%/Q)	12/21/2013		\$	1,250(9)
Brooklyn, NY 11211	services	Senior secured loan Senior secured loan Senior subordinated	11.00% Cash, 2.00% PIK 11.00% Cash, 2.00% PIK 16.00% PIK	12/21/2013 12/21/2013 12/21/2015		\$ \$ \$	487 49,838 11,566
		loan Common stock			63.10%	\$	
Cleveland East Equity		Real estate equity interests			50.00%	\$	710
26300 Harvard Road Warrensville Heights, OH 44122							
Commercial Credit Group, Inc.	Commercial	Senior subordinated loan	15.00%	6/30/2015		\$	6,000
121 West Trade Street, Suite 2100	equipment finance	Senior subordinated loan	15.00%	6/30/2015		\$	4,000
Charlotte, NC 28202	and leasing company	Senior subordinated loan	15.00%	6/30/2015		\$	9,500
Commons R-3, LLC		Real estate equity interests				\$	
5555 Glenridge Connector, Suite 700 Atlanta, GA 30342							
Community Education Centers, Inc. 35 Fairfield Place	Offender re-entry and in-prison treatment	Senior subordinated loan		11/18/2013		\$	35,810

West Caldwell, NJ 07006	services provider						
Compass Group Diversified Holdings, LLC	Middle market	Senior secured revolving loan	3.04% (Libor + 2.50%/Q)	12/7/2012		\$	882(10)
61 Wilton Road, 2nd Floor	business manager	Senior secured revolving loan	3.04% (Libor + 2.50%/Q)	12/7/2012		\$	37(10)
Westport, CT 06880		Senior secured revolving loan	4.75% (Base Rate + 1.50%/M)	12/7/2012		\$	51(10)
Component Hardware Group, Inc.	Commercial	Senior subordinated		1/14/2013		\$	13,874
1890 Swarthmore Avenue Lakewood, NJ 08701	equipment manufacturer	ioan					
Cook Inlet Alternative Risk, LLC	Risk management	Senior secured revolving loan		4/3/2013		\$	(11)
10 British American Blvd.	services	Senior secured loan Senior secured loan		4/3/2013 4/3/2013		\$	25,114
Latham, NY 12110		Member interest		4/3/2013	3.17%	\$ \$	29,886
Cortec Group Fund IV, L.P.	Investment	Limited partnership interest			2.53%	\$	3,363
200 Park Avenue, 20th Floor New York, NY 10166	partnership						
Coverall North America, Inc.(5)	Commercial janitorial	Senior secured loan	12.00%	7/28/2011		\$	15,763
5201 Congress Avenue, Suite 275	service provider	Senior secured loan	12.00%	7/28/2011		\$	15,864
Boca Raton, FL 33487		Senior subordinated loan	15.00% Cash, 1.00% PIK	7/28/2011		\$	5,563
		Common stock (763,333 shares)			83.47%	\$	4,380
Covestia Capital Partners, LP	Investment	Limited partnership			47.00%	\$	1,021
11111 Santa Monica Blvd , Suite 1620	partnership	interest					
Los Angeles, CA 90025							
		115					

Company	Industry	Investment	Interest(1)	Maturity	% of Class Held at 06-30-10		Fair Value
Crescent Equity Corporation(5)	Hospitality	Senior subordinated	interest(1)	6/30/2010	00-30-10	\$	433
2000 Avenue of the Stars, 12th Floor	management services	loan Senior subordinated loan		1/11/2012		\$	896
Los Angeles, CA 90067		Senior subordinated loan		6/1/2017		\$	944
		Senior subordinated loan		6/1/2017		\$	591
		Senior subordinated loan		9/19/2012		\$	1,297
		Senior subordinated		3/25/2013		\$	57
		Senior subordinated loan		9/8/2011		\$	
		Senior subordinated loan		1/11/2012		\$	
		Senior subordinated loan		6/1/2017		\$	
		Senior subordinated		6/1/2017		\$	
		Senior subordinated loan		9/19/2012		\$	
		Preferred equity interest			51.00%	\$	
		Preferred equity interest Member interest			12.83% 93.35%	\$ \$	
		Member interest Member interest			85.40% 90.00%	\$ \$	
		Member interest			72.64%	\$	
		Member interest Common equity interest			84.60% 100.00%	\$ \$	
		Common stock			100.00%	\$	
		Common stock				\$	
		Common stock Common stock				\$ \$	
CT Technologies Intermediate Holdings, Inc.	Healthcare analysis	Preferred stock	14.00% PIK		20.00%	\$	7,887
and CT Technologies Holdings, LLC(2)	services	Common stock Common stock			13.07% 20.00%	\$ \$	7,997 1,227
8901 Farrow Rd Columbia, SC 29203		Common stock			20.00%	Ψ	1,227
DI Safford, LLC		Commercial mortgage		5/12/2032		\$	2,750
		loan					,
d/b/a Comfort Inn & Suites 420 East Hwy 70 Safford, AZ 85546							
Digital VideoStream, LLC	Media content	Senior secured	10.00% Cash, 1.00% PIK	2/9/2012		\$	262(12)
2600 West Olive Avenue, Suite 100	supply chain services	revolving loan Senior secured	10.00% Cash, 1.00% PIK	2/9/2012		\$	7(12)
Burbank, CA 91505	company	revolving loan Senior secured loan	11.00% Cash, 1.00% PIK	2/9/2012		\$	10,817
		Convertible subordinated loan	10.00% PIK	2/9/2016		\$	5,271
Direct Buy Holdings, Inc. and Direct Buy	Membership-based	Senior secured loan	7.75% (Libor + 6.00%/M)	11/30/2012		\$	2,015
Investors, LP(2)	buying club	Senior subordinated	12.00% Cash, 4.00% PIK	5/30/2013		\$	75,999
8450 Broadway	franchisor and operator	loan Limited partnership interest			4.58%	\$	3,054
Merrillville, IN 46410		Partnership interests			19.31%	\$	4,000

Direct Capital Corporation(5) 155 Commerce Way	Commercial equipment finance	Senior secured loan Senior subordinated loan		1/30/2014 3/1/2013		\$ \$	9,097 1,017
Portsmouth, NH 03801	and leasing company	Subordinated loan		3/1/2013		\$	
		Common stock			58.60%	\$	
Distant Lands Trading Co.	Coffee manufacturer	Senior secured revolving loan	8.25% (Base Rate + 5.00%/Q)	11/10/2011		\$	9,500(13)
801 Houser Way North Renton, WA 98055		Senior secured loan Common stock Common stock	13.00%	11/10/2011	3.32% 8.27%	\$ \$ \$	41,402 353 588
Diversified Collection Services, Inc.	Collections	Senior secured loan	7.50% (Libor + 5.50%/Q)	3/31/2012		\$	7,000
333 North Canyons Pkwy.	services	Senior secured loan	13.75%	9/30/2012		\$	36,000
Livermore, CA 94551		Preferred stock Common stock Common stock	(Libor + 11.75%/Q)		0.68% 0.56% 2.23%	\$ \$ \$	279 552 1,645
Diversified Mercury Communications, LLC 520 Broadway, Suite 400 Santa Monica, CA 90401	Business media consulting services	Senior secured loan	8.00% (Base Rate + 4.50%/Q)	3/28/2013		\$	1,707
Driven Brands, Inc.(2)	Automotive	Senior secured loan	7.00% (Base	10/20/2014		\$	3,982
128 S. Tryon St., Ste 900	aftermarket car	Common stock	Rate + 3.75%/M)		6.70%	\$	5,250
Charlotte, NC 28202	care franchisor						
Dryden XVIII Leveraged Loan 2007 Limited	Investment	Class B notes	5.03% (Libor + 4.50%/Q)	10/25/2019		\$	3,579
Prudential Investment Management Four Gateway Center Newark, NJ 07102	company	Subordinated notes	10.20%	10/25/2019	80.00%	\$	14,623
DSI Renal, Inc.(2)	Dialysis provider	Senior secured		3/31/2013		\$	(14)
511 Union Street Suite 1800 Nashville, TN 37219		revolving loan Senior secured loan Senior subordinated loan	9.00% (Libor + 7.00%/M) 6.00% Cash, 11.00% PIK	3/31/2013 4/7/2014		\$ \$	9,462 64,769
		Common units			37.54%	\$	22,554
		116					

					% of Class Held at		Fair
Company Dynamic India Fund IV	Industry Investment	Investment Equity Interest	Interest(1)	Maturity	06-30-10 5.40%	\$	Value 4,822
International Financial Services Limited IFS Court, Twenty Eight Cybercity, Ebene, Mauritius	company	Equity interest			3.40%	Ψ	4,022
EarthColor, Inc.(5)	Printing management	Common stock			86.30%	\$	
249 Pomeroy Road Parsippany, NJ 07054	services						
eCentury Capital Partners, L.P.	Investment	Limited partnership interest			25.00%	\$	
8180 Greensboro Drive, Suite 1150 McLean, VA 22102	partnership						
eInstruction Corporation 308 N. Carroll Blvd.	Developer, manufacturer and	Junior secured loan Senior subordinated loan	7.85% (Libor + 7.50%/M) 16.00% PIK	7/2/2014 1/2/2015		\$ \$	14,960 19,983
Denton, TX 76201	retailer of educational products	Common stock			2.40%	\$	1,256
ELC Acquisition Corporation 2 Lower Ragsdale Drive Monterey, CA 93940	Developer, manufacturer and retailer of educational products	Senior secured loan Junior secured loan	3.60% (Libor + 3.25%/M) 7.35% (Libor + 7.00%/M)	11/29/2012 11/29/2013		\$ \$	161 8,333
Emerald Performance Materials, LLC 2020 Front Street, Suite 100 Cuyahoga Falls, OH 44221	Polymers and performance materials	Senior secured loan Senior secured loan Senior secured loan	8.25% (Libor + 4.25%/M) 8.25% (Libor + 4.25%/M) 8.50% (Base Rate + 3.50%/M)	5/22/2011 5/22/2011 5/22/2011		\$ \$ \$	536 8,392 313
	manufacturer	Senior secured loan Senior secured loan	10.00% (Libor + 6.00%/M) 13.00% Cash, 3.00% PIK	5/22/2011 5/22/2011		\$ \$	1,604 5,012
Encanto Restaurants, Inc.	Restaurant owner and	Junior secured loan	11.00%	8/2/2013		\$	19,947
c/o Harvest Partners, Inc. 280 Park Avenue, 33rd Floor New York, NY 10017	operator	Junior secured loan	11.00%	8/2/2013		\$	3,799
Fidus Mezzanine Capital, L.P.	Investment	Limited partnership interest			30.50%	\$	10,518
101 North Tryon Street Charlotte, NC 28246	partnership						
Financial Pacific Company(5)	Commercial property	Senior subordinated loan	15.00% Cash, 2.00% PIK	2/2/2012		\$	11,681
3455 South 344th Way, Suite 300	and casualty	Senior subordinated loan	15.00% Cash, 2.00% PIK	2/2/2012		\$	11,679
Federal Way, WA 98001	insurance provider	Senior subordinated loan	15.00% Cash, 2.00% PIK	2/2/2012		\$	10,750
		Subordinated loan Preferred stock Preferred stock Preferred stock Common stock	18.00% Cash, 2.00% PIK	8/2/2012	86.30% 86.30% 86.30% 85.80%	\$ \$ \$ \$	
Firstlight Financial Corporation(2)	Investment	Senior subordinated	1.00% PIK	12/31/2016	2.2070	\$	48,295
1700 E. Putnum Ave.	company	loan Common stock			20.00%	\$	

Old Greenwich, CT 06870		Common stock			100.00%	\$	
Fulton Holdings Corp 5950 Fulton Industrial Blvd Atlanta, GA 30336	Airport restaurant operator	Senior secured loan Common stock	12.50%	5/28/2016	2.16%	\$ \$	40,000 1,967
Galley Equities, LLC 140 Turnpike Drive Middlebury, CT 06762		Commercial mortgage loan		1/1/2015		\$	
Geotrace Technologies, Inc.	Reservoir processing,	Common stock warrants			7.824%	\$	(3)
1011 Highway 6 South, Suite 220 Houston, TX 77077	development	Common stock warrants Preferred stock warrants Preferred stock warrants			7.824% 7.03% 7.03%	\$ \$ \$	(3) 1,432(3) 879(3)
GG Merger Sub I, Inc.	Drug testing services	Senior secured loan	4.54% (Libor + 4.00%/Q)	12/13/2014		\$	10,764
4130 Parklake Avenue, Suite 400 Raleigh, NC 27612	scrvices	Senior secured loan	4.54% (Libor + 4.00%/Q)	12/13/2014		\$	11,400
Gilchrist & Soames, Inc.	Personal care	Senior secured revolving loan		10/5/2013		\$	(15)
1535 E. Naomi Street PO Box 33806	manufacturer	Senior subordinated loan	13.44%	10/5/2013		\$	22,814
Indianapolis, IN 46203							
Gordian Acquisition Corporation 2000 Avenue of the Stars, 12th Floor Los Angeles, CA 90067		Member interest			100.00%	\$	
		117					

					% of Class Held at		Fair
Company Growing Family, Inc. and GFH	Industry Photography	Investment Senior secured	Interest(1) 9.00% (Libor + 6.00%/Q)	Maturity 8/23/2011	06-30-10	\$	Value 59(16)
Holdings, LLC(2) 3613 Mueller Road	services	revolving loan Senior secured revolving loan	9.00% (Libor + 6.00%/Q)	8/23/2011		\$	1,007(16)
Saint Charles, MO 63301		Senior secured loan Senior secured loan Preferred stock Common stock Warrants	9.00% (Libor + 6.00%/Q) 9.00% (Libor + 6.00%/Q)	3/31/2013 3/31/2013	38.89% 1.77% 50.00%	\$ \$ \$ \$	2,901 161
Havco Wood Products LLC 3200 East Outer Road Scott City, MO 63780	Laminated oak and fiber-reinforced composite flooring manufacturer for trailers	Member interest			3.90%	\$	173
HB&G Building Products	Synthetic and wood	Senior subordinated loan		3/7/2011		\$	179
P.O. Box 589	product manufacturer	Common stock			5.76%	\$	
Troy, AL 36081		Warrants			3.89%	\$	(3)
HCI Equity, LLC(38)	Investment company	Member interest			1.00%	\$	913
2000 Avenue of the Stars, 12th Floor Los Angeles, CA 90067							
HCP Acquisition Holdings, LLC(5) c/o Halyard Capital Fund II, LP 600 Fifth Avenue, 17th Floor	Healthcare compliance advisory services	Class A units			26.19%	\$	4,894
New York, NY 10020							
Heartland Dental Care, Inc. 1200 Network Centre Drive, Suite 2	Dental services	Senior subordinated loan	14.25%	7/30/2014		\$	27,717
Effingham, IL 62401							
Holiday Inn West Chester 943 South High Street West Chester, PA 19382		Real estate owned				\$	4,000
Hot Light Brands, Inc.(5)	Restaurant owner	Senior secured		2/1/2011		\$	(17)
11780 Manchester Road, Suite 207 St. Louis, MO 63131	and operator	revolving loan Senior secured loan Common stock		2/1/2011	100.00%	\$ \$	6,119
Hot Stuff Foods, LLC(5)	Convenience food	Senior secured revolving loan		2/2/2012		\$	(18)
2930 W. Maple Street Sioux Falls, SD 57118	service retailer	Senior secured loan Junior secured loan Senior subordinated loan	3.85% (Libor + 3.50%/M)	2/2/2012 8/2/2012 2/1/2013		\$ \$ \$	38,377 25,423
		Subordinated loan Common stock Common stock		2/1/2013	68.03% 95.61%	\$ \$ \$	
Huddle House, Inc.(5)	Restaurant owner and	Senior subordinated loan	12.00% Cash, 3.00% PIK	12/21/2015		\$	18,069
5901-B Peachtree-Dunwoody Road, Suite 450	operator	Common stock			84.04%	\$	

Atlanta, GA 30328

IAT Equity, LLC and Affiliates d/b/a Industrial Air Tool(5) 2000 Avenue of the Stars, 12th Floor Los Angeles, CA 90067	Industrial products distributor	Senior subordinated loan Member interest	9.00%	6/25/2014	100.00%	\$	6,000 7,504
Ideal Snacks Corporation 89 Mill Street Liberty, NY 12754	Snacks manufacturer	Senior secured revolving loan	8.50% (Base Rate + 4.00%/M)	6/30/2011		\$	1,000(19)
ILC Industries, Inc. 105 Wilbur Place Bohemia, NY 11716	Industrial products provider	Junior secured loan	11.50%	6/27/2014		\$	12,000
Impact Innovations Group, LLC 2500 Northwinds Parkway, Suite 200 Alpharetta, GA 30004	IT consulting and outsourcing services	Member interest			50.00%	\$	
Imperial Capital Group, LLC and Imperial Capital Private Opportunities, LP(2) 2000 Avenue of the Stars, 9th Floor S Los Angeles, CA 90067	Investment banking services	Common units Common units Common units Limited partnership interest			5.00% 4.99% 5.00% 80.00%	\$ \$ \$ \$	4,561 569 13,921 6,216

118

Company Industrial Container Services, LLC(2) 1540 Greenwood Avenue Montebello, CA 90640	Industry Industrial container manufacturer, reconditioner and servicer	Investment Senior secured revolving loan Senior secured loan Common stock	Interest(1) 4.35% (Libor + 4.00%/M) 4.35% (Libor + 4.00%/M) 4.31% (Libor + 4.00%/Q) 4.31% (Libor + 4.00%/Q) 4.54% (Libor + 4.00%/Q) 5.75% (Base Rate + 2.50%/Q) 5.75% (Base Rate + 2.50%/Q)	Maturity 9/30/2011 9/30/2011 9/30/2011 9/30/2011 9/30/2011 9/30/2011 9/30/2011	% of Class Held at 06-30-10	\$ \$ \$ \$ \$ \$ \$	3,284 214 3,694 241 821 54 63 965	(20)
Insight Pharmaceuticals Corporation(2) 1170 Wheeler Way, Suite 150 Langhorne, PA 19047	OTC drug products manufactuer	Senior subordinated loan Common stock	13.00% Cash, 2.00% PIK	9/30/2012	25.46%	\$ \$	54,994 10,244	
Instituto de Banca y Comercio, Inc. & Leeds IV Advisors, Inc. Calle Santa Ana 1660 Santurce, PR 00909-2309	Private school operator	Series C preferred stock Series C preferred stock Common stock Common stock			3.38% 3.53% 0.00% 0.00%	\$ \$ \$ \$	2,586 672	
Investor Group Services, LLC(2) 2020 Front Street, Suite 100 Boston, MA 02116	Financial services	Senior secured revolving loan Limited liability company membership interest		6/22/2011	10.00%	\$	500	(21)
Ivy Hill Asset Management, LP(5) 2000 Avenue of the Stars, 12th Floor Los Angeles, CA 90067	Investment manager	Member interest			100.00%	\$	105,044	
Ivy Hill Middle Market Credit Fund, Ltd.(5) 2000 Avenue of the Stars, 12th Floor Los Angeles, CA 90067	Investment company	Subordinated notes Class B deferrable interest notes	15.50% 6.25% (Libor + 6.00%/Q)	11/20/2018 11/20/2018		\$	14,737 37,600	
Jakel, Inc.(5) Regal Beloit Corporation 200 State Street Beloit, WI 53511	Electric motor manufacturer	Senior subordinated loan		3/31/2011		\$		
JTC Education Holdings, Inc. 100 Fillmore Place, Suite 300 Denver, CO 80206	Postsecondary school operator	Senior secured revolving loan Senior secured loan Senior secured loan	12.50% (Libor + 9.50%/M) 12.50% (Libor + 9.50%/M)	12/23/2014 12/23/2014 12/23/2014		\$ \$ \$	20,250 11,000	(22)
Knightsbridge CLO 2007-1 Ltd.(5) 315 Holmwood Drive Newport Beach, CA 92663	Investment company	Class E interest notes	9.53% (Libor + 9.00%/Q)	1/11/2022		\$	11,347	
Knightsbridge CLO 2008-1 Ltd.(5) 315 Holmwood Drive	Investment company	Class C interest notes Class D interest notes	8.03% (Libor + 7.50%/Q) 9.03% (Libor + 8.50%/Q)	6/18/2018 6/18/2018		\$ \$	14,400 9,000	
Newport Beach, CA 92663		Class E interest notes	5.53% (Libor + 5.00%/Q)	6/18/2018		\$	9,954	

Kodiak Fund LP	Investment	Limited partnership interest			1.50%	\$	962
2107 Wilson Blvd, Suite 400 Arlington, VA 22201	partnership	interest					
LVCG Holdings LLC(5)	Commercial printer	Membership interests			56.53%	\$	132
c/o The Decatur Group LLC 600 Seventeenth Street, Suite 2800 Denver, CO 80202							
Mactec, Inc. 1105 Sanctuary Parkway, Suite 300	Engineering and environmental	Class B-4 stock Class C stock			1.00% 38.46%	\$ \$	150
Alpharetta, GA 30004	services	Class C stock			36.40%	Ф	130
Magnacare Holdings, Inc., Magnacare	Healthcare	Senior secured loan	7.50% (Libor + 5.50%/M)	1/30/2012		\$	4,335
Administrative Services, LLC, and Magnacare, LLC 825 East Gate Blvd. Garden City, NY 11530	professional provider	Senior subordinated loan	15.00% (Libor + 10.00% Cash, 3.00%PIK/Q)	3/26/2015		\$	54,000
Making Memories Wholesale, Inc.(5)	Scrapbooking	Senior secured loan	10.00% (Base Rate + 5.50%/Q)	8/21/2014		\$	9,625
1168 West 500 North Centerville, UT 84014	branded products manufacturer	Senior secured loan Senior secured	7.50% Cash, 7.50% PIK 10.00% (Libor + 6.50%/Q)	8/21/2014 8/21/2014		\$ \$	267 500(23)
Conc. 1110, C 1 0 101 1		revolving loan Common stock	1010070 (21001 1 01007072)	0/21/201	92.00%	\$	200(22)
Market Track Holdings, LLC	Business media	Senior secured		6/12/2014		\$	(24)
101 North Wacker Drive, Suite 1500	consulting services	revolving loan Senior subordinated loan	11.50% Cash, 4.40% PIK	6/12/2014		\$	24,337
Chicago, IL 60606	company						
MGP Park Place Equity, LLC		Commercial mortgage loan		5/30/2011		\$	488
6901 Rockledge Drive, Suite 230 Bethesda, MD 20817							
		119					

		•		N	% of Class Held at		Fair
Company MJ Ocala Hotel Associates, Ltd	Industry	Investment Commercial mortgage	Interest(1) 7.60%	Maturity 5/30/2011	06-30-10	\$	Value 569
3600 Southwest 36th Avenue Ocala, FL 34474		loan				·	
MPBP Holdings, Inc., Cohr Holdings, Inc. and	Healthcare	Junior secured loan		1/31/2014		\$	971
MPBP Acquisition Co., Inc.	equipment services	Junior secured loan		1/31/2014		\$	583
21540 Plummer Street Chatsworth, CA 91311	scrvices	Common stock			2.50%	\$	
Multi-Ad Services, Inc.(2)	Marketing services	Senior secured revolving loan		11/7/2011		\$	(25)
1720 W. Detweiller Drive	and software provider	Senior secured loan	11.25%	11/7/2011		\$	1,878
Peoria, IL 61615	provider	Member interest Preferred equity			8.85% 14.40%	\$ \$	1,286
MVL Group, Inc.(5)	Marketing research	Senior secured loan	12.00%	7/8/2012		\$	25,260
1061 E. Indiantown Road, Suite 300	provider	Senior subordinated loan	12.00% Cash, 2.50% PIK	7/8/2012		\$	36,073
Jupiter, FL 33477		Senior subordinated loan	10.00%	7/8/2012		\$	
		Common stock Common stock			56.10% 56.10%	\$ \$	
MWD Acquisition Sub, Inc. 680 Hehli Way PO Box 69 Mondovi, WI 54755	Dental services	Junior secured loan	6.60% (Libor + 6.25%/M)	5/3/2013		\$	4,700
	D : .:	C : 1	0.000 (1.1)	10/21/2012		Ф	(29/26)
National Print Group, Inc. 2464 Amicola Highway	Printing management services	Senior secured revolving loan Senior secured	9.00% (Libor + 6.00%/S) 9.00% (Base	10/31/2012 10/31/2012		\$ \$	628(26) 530(26)
	services	revolving loan	Rate + $5.00\%/M$)				, ,
Chattanooga, TN 37406		Senior secured loan	16.00% (Libor + 13.00%/Q), 9.00% Cash, 7.00% PIK	10/31/2012		\$	4,100
		Senior secured loan	16.00% (Libor + 12.00%/Q),	10/31/2012		\$	271
		Preferred stock	9.00% Cash, 7.00% PIK		5.17%	\$	
NetShape Technologies, Inc.	Metal precision	Senior secured	4.19% (Libor + 3.75%/B)	2/2/2013		\$	454(27)
8751 Old State Road 60	engineered	revolving loan Senior secured revolving loan	4.13% (Libor + 3.75%/M)	2/2/2013		\$	70(27)
Sellersburg, IN 47172	components manufacturer						
Netsmart Technologies	Healthcare	Senior subordinated loan	13.50%	6/21/2017		\$	50,579
3500 Sunrise Highway, Suite D122	technology provider	Common stock				\$	2,500
Great River, NY 11739							
Network Hardware Resale, Inc.	Networking	Senior subordinated loan	12.00%	12/9/2011		\$	12,980
26 Castilian Drive, Suite A	equipment resale	Convertible subordinated	9.75%	12/9/2015		\$	19,441
Santa Barbara, CA 93117	provider	loan					

Novak Biddle Venture Partners III, L.P. 7501 Wisconsin Avenue East Tower, Suite 1380 Bethesda, MD 20814	Investment partnership	Limited partnership interest			2.46%	\$ 685
NPA Acquisition, LLC	Powersport vehicle	Junior secured loan	7.10% (Libor + 6.75%/M)	2/24/2013		\$ 7,286
c/o Transportation Resources Partners, L.P. 13175 Gregg Street Poway, CA 92064	auction operator	Common units			1.94%	\$ 3,000
NPH, Inc		Real estate equity interests			100.00%	\$ 6,626
4243 Hunt Road Cincinnati, OH 45242						
OnCURE Medical Corp.	Radiation oncology	Common stock			3.38%	\$ 2,218
610 Newport Center Drive, Suite 650 Newport Beach, CA 92660	care provider					
OTG Management, Inc.	Airport restaurant	Junior secured loan	16.00% (Libor + 13.00%/M),	6/18/2013		\$ 5,016
One International Plaza, Suite 130 Philadelphia, PA 19113	operator	Junior secured loan	14.00% Cash, 2.00% PIK 20.50% (Libor + 17.50%/M), 14.00% Cash, 6.50% PIK	6/18/2013		\$ 41,178
		Warrants to purchase common stock	1 1100 /0 Cubit, 6150 /0 1 111		7.73%	\$ 4,415(3)
		Warrants to purchase common stock			5.97%	\$ (3)
Pangaea CLO 2007-1 Ltd. 200 South Wacker Drive, Suite 3100	Investment company	Class D notes	5.28% (Libor + 4.75%/Q)	1/21/2021		\$ 7,722
Chicago, IL 60606						
		120				

Table of Contents

Company Papa Murphy's International, Inc. 8000 NE Parkway Dr. #350 Vancouver, WA 98662	Industry Restaurant owner and operator	Investment Senior secured revolving loan Senior secured loan Senior secured loan Senior secured loan Senior secured loan	Interest(1) 10.00% (Libor + 8.00%/B) 10.00% (Libor + 800%/B) 10.00% (Libor + 800%/B) 10.25% (Base Rate + 7.00%/M) 10.25% (Base Rate + 7.00%/M)	Maturity 5/5/2015 5/5/2015 5/5/2015 5/5/2015 5/5/2015	% of Class Held at 06-30-10	\$ \$ \$ \$	Fair Value 875(28) 9,973 9,973 2 2
Partnership Capital Growth Fund I, LP	Investment	Limited partnership interest			25.00%	\$	2,053
One Embarcadero, Suite 3810 San Francisco, CA 94111	partnership						
Passport Health Communications, Inc., Passport	Healthcare	Senior secured loan	10.50% (Libor + 7.50%/B)	5/9/2014		\$	11,487
Holding Corp. and Prism Holding Corp.	technology provider	Senior secured loan	10.50% (Libor + 7.50%/B)	5/9/2014		\$	10,604
720 Cool Springs Blvd., Suite 450 Franklin, TN 37067		Series A preferred stock Common stock			5.23% 5.23%	\$ \$	9,900 100
PC Helps Support, LLC	Technology support	Senior secured revolving loan		12/14/2013		\$	(29)
One Bala Plaza, Suite 434 Bala Cynwyd, PA 19004	provider	Senior secured loan Senior subordinated loan	3.60% (Libor + 3.25%/M) 12.76%	12/14/2013 12/14/2013		\$ \$	7,316 24,150
Penn Detroit Diesel Allison, LLC(5) 8330 State Road Philadelphia, PA 19136	Diesel engine manufacturer	Member interest			75.93%	\$	17,200
Pharmedium Healthcare Corporation 150 North Field Drive, Suite 350		Senior secured revolving loan		10/15/2013		\$	(30)
Lake Forest, IL 60045	D 11 0		12.50%				4.000
PG Mergersub, Inc.	Provider of patient	Senior subordinated loan Common stock	12.50%		0.94%	\$ \$	4,000 167
c/o Vestar Capital Partners V, LP 245 Park Avenue, 41st Floor	surveys, management reports and	Preferred stock			0.94%	\$ \$	333
New York, NY 10167	national databases for the integrated healthcare delivery system				012170	Ψ	
Pillar Holdings LLC and PHL Holding Co.(2)	Mortgage services	Senior secured revolving loan		11/20/2013		\$	(31)
220 Northpointe Parkway, Suite G Buffalo, NY 14228		Senior secured loan Senior secured loan Senior secured loan Senior secured loan Common stock	14.50% 14.50% 5.93% (Libor + 5.50%/B) 5.93% (Libor + 5.50%/B)	5/20/2014 5/20/2014 11/20/2013 11/20/2013	8.48%	\$ \$ \$ \$ \$	1,875 5,500 15,144 9,452 9,193
PODS Funding Corp.	Storage and	Senior subordinated	15.00%	6/23/2015	0.7070	\$	25,125
5585 Rio Vista Drive	warehousing	loan Senior subordinated	16.64% PIK	12/23/2015		\$	5,980
Clearwater, FL 33760		loan					
Primis Marketing Group, Inc. and Primis	Database marketing	Senior subordinated loan		2/25/2013		\$	102

Holdings, LLC c/o Pcap Managers, LLC(2) 75 State Street, 26 th Floor Boston, MA 02109	services	Preferred units Common units			8.02% 7.38%	\$	
Prommis Solutions, LLC, E-Default Services, LLC, Statewide Tax and Title Services, LLC & Statewide Publishing Services, LLC (formerly known as MR Processing Holding Corp.) 1544 Old Alabama Road Roswell, GA 30076	Bankruptcy and foreclosure processing services	Senior subordinated loan Senior subordinated loan Preferred units	11.50% Cash, 2.00% PIK 11.50% Cash, 2.00% PIK	2/8/2014 2/8/2014	3.17%	\$ \$ \$	16,704 26,897 7,000
Promo Works, LLC 300 Martingale Road Schaumburg, IL 60173	Marketing services	Senior secured revolving loan Senior secured loan	12.00% Cash, 6.00% PIK	12/23/2012 12/23/2012		\$	(32) 11,720
R2 Acquisition Corp. 207 NW Park Ave Portland, OR 97209	Marketing services	Common stock			0.33%	\$	250
R3 Education, Inc. (formerly known as Equinox EIC Partners, LLC and MUA Management Company) and EIC Acquisitions Corp. 1750 W. Broadway St. #222 Oviedo, FL 32765	Medical school operator	Senior secured revolving loan Senior secured loan Preferred stock Warrants Common membership interest	9.00% (Libor + 6.00%/M) 9.00% (Libor + 6.00%/Q) 9.00% (Libor + 6.00%/Q) 13.00% PIK	4/30/2013 4/30/2013 4/30/2013 4/30/2013 4/30/2013	16.12% 10.00% 26.27%	\$ \$ \$ \$ \$ \$	(33) 10,802 15,016 5,939 7,975 1,100 (2) 20,196
Reed Group, Ltd. 10155 Westmoor Drive, Suite 210 Westminster, CO 80021	Medical disability management services provider	Senior secured revolving loan Senior secured loan Senior subordinated loan Equity interest		12/19/2013 12/19/2013 12/19/2013	4.00%	\$ \$ \$	1,044(34) 10,325 14,915
		121					

Table of Contents

					% of Class Held at		Fair	
Company Patlavita Company (28)	Industry	Investment	Interest(1)	Maturity	06-30-10	\$	Value	
Reflexite Corporation(38) 120 Darling Drive Avon, CT 06001	Developer and manufacturer of high-visibility reflective products	Senior subordinated loan Senior subordinated loan	20.00% (Base Rate + 9.00% Cash, 7.50% PIK) 20.00% (Base Rate + 9.00% Cash, 7.50%	11/1/2014		\$	6,154	
		Common stock	PIK)		39.49%	\$	24,595	
Regency Healthcare Group, LLC(2)	Hospice provider	Preferred member interest			7.62%	\$	1,878	
2151 Highland Avenue, Suite 350 Birmingham, AL 35205								
S.B. Restaurant Company (d/b/a Elephant Bar) 14241 Firestone Blvd, Suite 315 La Mirada, CA 90638	Restaurant owner and operator	Senior secured loan Preferred stock Warrants	11.75%	4/15/2011	2.15% 11.30%	\$ \$ \$	33,747	(3)
Savers, Inc. and SAI Acquisition Corporation 11400 SE 6th St. Suite 220 Bellevue, WA 98004	For-profit thrift retailer	Common stock			3.44%	\$	6,520	
Saw Mill PCG Partners LLC 31005 Solon Road Solon, OH 44139	Precision components manufacturer	Common units			66.67%	\$		
Senior Secured Loan Fund LLC(5) 2000 Avenue of the Stars, 12th Floor Los Angeles, CA 90067	Investment partnership	Subordinated certificates	15.94%	12/20/2015	87.50%	\$ 2	202,800	
Shoes for Crews, LLC 1400 Centerpark Blvd, Suite 310 West Palm Beach, FL 33401		Senior secured revolving loan		7/6/2010		\$	((35)
Sigma International Group, Inc.	Water treatment parts	Junior secured loan	16.00% (Libor + 8.00%/Q)	10/10/2013		\$	1,283	
700 Goldman Drive Cream Ridge, NJ 08514	manufacturer	Junior secured loan Junior secured loan Junior secured loan Junior secured loan Junior secured loan	16.00% (Libor + 8.00%/Q) 16.00% (Libor + 8.00%/Q) 16.00% (Libor + 8.00%/Q) 16.00% (Libor + 8.00%/Q) 16.00% (Libor + 8.00%/Q)	10/10/2013 10/10/2013 10/10/2013 10/10/2013 10/10/2013		\$ \$ \$ \$	642 1,944 2,800 1,400 4,242	
Slate Equity LLC	Investment company	Member interest			0.40%	\$	7	
2000 Avenue of the Stars, 12th Floor Los Angeles, CA 90067								
Soteria Imaging Services, LLC(2) 9200 Leesgate Road, Suite 800 Fairfax, VA 22030	Outpatient medical imaging provider	Junior secured loan Junior secured loan Preferred member interest	14.50% 12.50%	11/10/2010 11/10/2010	6.31%	\$ \$ \$	1,676 2,394	
SPP Mezzanine Funding II, L.P. 11350 Random Hills Road, Suite 800 Fairfax, VA 22030	Investment partnership	Limited partnership interest			42.73%	\$	5,649	

Stag-Parkway, Inc.(5)	Automotive	Senior subordinated loan	10.00%	7/14/2012		\$	19,044	
7095 Tradewater Parkway Atlanta, GA 30336	aftermarket components supplier	Common stock				\$	22,254	
Startec Equity, LLC(5) 2000 Avenue of the Stars, 12th Floor Los Angeles, CA 90067	Communication services	Member interest			100.00%	\$		
STS Operating, Inc. 2301 Windsor Court Addison, IL 60101	Hydraulic systems equipment and supplies provider	Senior subordinated loan	11.00%	1/2/2013		\$	29,778	
Summit Business Media, LLC 375 Park Avenue New York, NY 10152-0002	Business media consulting services	Junior secured loan		7/6/2014		\$	596	
Summit Energy Services, Inc.	Energy management	Common stock			2.00%	\$	184	
10350 Ormsby Park Place, Suite 400 Louisville, KY 40223	consulting services	Common stock			2.00%	\$	2,343	
Tank Intermediate Holding Corp. 4365 Steiner Street P.O. Box 439 St. Bonifacius, MN 55375	Manufacturer of custom-engineered, plastic and steel bulk storage containers and tanks	Senior secured revolving loan		9/30/2014		\$		(36)
Tappan Wire & Cable Inc. 100 Bradley Parkway Blauvelt, NY 10913	Specialty wire and cable	Senior secured loan Common stock Warrants		8/31/2014	86.26% 100.00%	\$ \$ \$	9,786	(3)
		122						

Table of Contents

Company The Step2 Company, LLC 10010 Aurora-Hudson Road	Industry Toy manufacturer	Investment Senior secured loan Common equity interest	Interest(1) 12.00% Cash, 1.00% PIK	Maturity 4/13/2012	% of Class Held at 06-30-10	\$ \$	Fair Value 85,856
Streetsboro, Ohio 44241		Preferred equity interest			2.78%	\$	
The Teaching Company, LLC and The Teaching	Education	Preferred stock			3.64%	\$	3,872
Company Holdings, Inc. 4151 Lafayette Center Drive, No. 100	publications provider	Common stock			3.64%	\$	4
Chantilly, VA 20151	Commetic	Due formed - 4 1-	9 000 DIV		70.520	c	()55
The Thymes, LLC(5)	Cosmetic products	Preferred stock	8.00% PIK		78.53%	\$	6,355
629 9th Street SE Minneapolis, MN 55414	manufacturer	Common stock			55.45%	\$	
Thermal Solutions LLC and TSI Group, Inc.	Thermal management	Senior secured loan	6.00% (Libor + 4.75%/M)	3/21/2011		\$	216
94 Tide Mill Road Hampton, NH 03842	and electronics packaging	Senior secured loan Senior subordinated loan	6.50% (Libor + 5.25%/M) 11.50% Cash, 2.75% PIK	3/21/2012 3/21/2013		\$ \$	2,580 1,997
	manufacturer	Senior subordinated loan	11.50% Cash, 2.75% PIK	3/21/2013		\$	3,153
		Senior subordinated loan	11.50% Cash, 2.50% PIK	3/21/2013		\$	2,531
		Preferred stock Common stock			1.31% 1.31%	\$ \$	308
Things Remembered, Inc. and TRM	Personalized gifts	Senior secured		9/29/2012		\$	(3
Holdings Corporation	retailer	revolving loan Senior secured loan	6.50% (Base Rate + 2.25%),	9/29/2012		\$	28
5500 Avion Park Drive Highland Heights, OH 44143		Senior secured loan	5.50% Cash, 1.00% PIK 6.50% (Base Rate + 2.25%), 5.50%	9/29/2012		\$	3,445
		Senior secured loan	Cash, 1.00% PIK 6.50% (Base Rate + 2.25%), 5.50%	9/29/2012		\$	200
		Senior secured loan	Cash, 1.00% PIK 6.50% (Base Rate + 2.25%), 5.50%	9/29/2012		\$	51
		Senior secured loan	Cash, 1.00% PIK 6.50% (Base Rate + 2.25%), 5.50%	9/29/2012		\$	26,982
		Senior secured loan	Cash, 1.00% PIK 6.50% (Base Rate + 2.25%), 5.50%	9/29/2012		\$	6,938
		Preferred stock	Cash, 1.00% PIK		31.93%	\$	497
		Preferred stock Common stock			3.50% 2.98%	\$ \$	543
		Warrants to purchase preferred stock			0.00%	\$	(3)
Tradesmen International, Inc.	Construction labor	Senior subordinated loan	10.00%	12/24/2014		\$	17,405
9760 Shepard Road Macedonia, OH 44056	support	Warrants			10.00%		(3)
Trivergance Capital Partners, LP	Investment	Limited partnership			100.00%	\$	
2200 Fletcher Avenue, 4th Floor Fort Lee , NJ 07024	partnership	interest					

Trover Solutions, Inc. 9390 Bunsen Parkway, Trover Plaza Louisville, KY 40220	Healthcare collections services	Senior secured revolving loan Senior subordinated loan	10.50% Cash, 1.50% PIK	5/14/2012 11/14/2012		\$	52,829	(38)
TZ Merger Sub, Inc. 567 San Nicolas Drive, Suite 360 Newport Beach, CA 92660	Computers and Electronics	Senior secured loan	7.50% (Libor + 4.50%/Q)	8/4/2015		\$	4,678	
U.S. Renal Care, Inc. 2400 Dallas Parkway, Suite 350 Plano, TX 75093		Senior subordinated loan	11.25% Cash, 2.00% PIK	6/21/2017		\$	20,030	
UL Holding Co., LLC 2824 N Ohio Wichita, KS 67201	Petroleum product manufacturer	Junior secured loan Common units Common units	12.50% Cash, 2.00% PIK 12.50% Cash, 2.00% PIK 12.50% Cash, 2.00% PIK 12.50% Cash, 2.00% PIK 9.72% (Libor + 9.38%/Q) 9.72% (Libor + 9.38%/Q) 9.75% (Libor + 9.38%/Q)	12/24/2012 12/24/2012 12/24/2012 12/24/2012 12/24/2012 12/24/2012 12/24/2012	0.85% 0.86%	\$ \$ \$ \$ \$ \$ \$	2,829 943 2,023 806 2,013 801 10,320 250 250	
United Road Towing, Inc. 9550 Bornet Drive, Suite 301 Mokena, IL 60448	Towing company	Junior secured loan Warrants	16.25% (Libor + 8.25%/Q), 14.75% Cash, 1.50% PIK	1/22/2014	3.00%	\$ \$	18,729	(3)
Universal Environmental Services, LLC(2) 411 Dividend Drive Peachtree City, GA 30269	Hydrocarbon recycling and related waste management services and products	Preferred member interest			12.95%	\$		
		123						

Table of Contents

Company Universal Trailer Corporation(2) 11590 Century Blvd., Suite 103 Cincinnati, OH 45246	Industry Livestock and specialty trailer manufacturer	Investment Common stock	Interest(1)	Maturity	% of Class Held at 06-30-10 2.06%	Fai \$	r Value
Univita Health, Inc. 8601 N. Scottsdale Rd., Suite #335 Scottsdale, AZ 85253	Outsourced services provider	Senior subordinated loan	12.00% Cash, 3.00% PIK	12/31/2014		\$	20,776
Van Ness Hotel, Inc.		Commercial mortgage loan	5.50%	12/31/2011		\$	13,702
1050 Van Ness Avenue		Commercial mortgage loan		8/1/2013		\$	278
San Francisco, CA 94109		Real estate equity interests			100.00%	\$	
Venturehouse-Cibernet Investors, LLC 509 Seventh Street, N.W. Washington, DC 20004	Financial settlement services for intercarrier wireless roaming	Equity interest			3.30%	\$	
Vistar Corporation and Wellspring Distribution	Food service	Senior subordinated loan	13.50%	5/23/2015		\$	30,676
Corp.	distributor	Senior subordinated loan	13.50%	5/23/2015		\$	29,100
12650 East Arapahoe Road		Class A non-voting common			33.33%	\$	4,500
Centennial, CO 80112		stock					
VOTC Acquisition Corp.	Radiation oncology	Senior secured loan	11.00% Cash, 2.00% PIK	7/31/2012		\$	7,503
1500 Rosecrans Ave, Suite 400 Manhattan Beach, CA 90266	care provider	Preferred stock			28.20%	\$	7,511
VSC Investors LLC	Investment company	Membership interest			4.63%	\$	652
401 Vance Street Los Angeles, CA							
VSS-Tranzact Holdings, LLC(2) 350 Park Avenue	Management consulting services	Common membership interest			8.51%	\$	6,483
New York, NY 10022	scrvices						
Waste Pro USA, Inc.	Waste management	Preferred Class A common			2.61%	\$	15,022
2101 West State Road 434, Suite 315 Longwood, FL 32779	services	stock					
Wastequip, Inc.(2)	Waste management	Senior subordinated loan		2/5/2015		\$	1,312
25800 Science Park Drive, Suite 140 Beachwood, OH 44122	equipment manufacturer	Common stock			5.34%	\$	
Web Services Company, LLC	Laundry service	Senior secured loan	7.00% (Base Rate + 3.75%/Q)	8/28/2014		\$	4,913
3690 Redondo Beach Ave.	equipment	Senior subordinated	11.50% Cash, 2.50% PIK	8/29/2016		\$	13,392
Redondo Beach, CA 90278	provider	loan Senior subordinated loan	11.50% Cash, 2.50% PIK	8/29/2016		\$	26,129
Webster Capital II, L.P.	Investment				3.33%	\$	690

	•	_				
		Limited partnership interest				
950 Winter Street, Suite 4200 Waltham, MA 02451	partnership					
Woodstream Corporation	Pet products	Senior subordinated loan	12.00%	2/27/2015		\$ 4,411
69 N. Locust Street	manufacturer	Senior subordinated	12.00%	2/27/2015		\$ 46,739
Lititz, PA 17543-1714		Common units			3.55%	\$ 2,310
Wyle Laboratories, Inc. and Wyle Holdings, Inc.	Provider of	Senior preferred stock			0.00%	\$ 1
1960 E. Grand Ave., Suite 900 El Segundo, CA 90245-5023	specialized engineering, scientific and technical services	Common stock			4.11%	\$ 1,329
X-rite, Incorporated	Artwork software	Junior secured loan	14.38% (Libor + 11.38%/Q)	7/27/2013		\$ 3,074
3100 44th Street SW	manufacturer	Junior secured loan	14.38% (Libor + 11.38%/Q)	7/27/2013		\$ 7,685
Grandville, MI 49418		Junior secured loan	14.38% (Base Rate + 10.38%/Q)	7/27/2013		\$ 42
		Junior secured loan	14.38% (Base Rate + 10.38%/Q)	7/27/2013		\$ 105

3,794,020


- All interest is payable in cash unless otherwise indicated. A majority of the variable rate loans to our portfolio companies bear interest at a rate that may be determined by reference to either LIBOR or an alternate Base Rate (commonly based on the Federal Funds Rate or the Prime Rate), at the borrower's option, which resets daily (D), monthly (M), bi-monthly (B), quarterly (Q) or semi-annually (S). For each such loan, we have provided the current interest rate in effect as of June 30, 2010.
- (2)
 As defined in the Investment Company Act, we are an "Affiliate" of this portfolio company because we own 5% or more of the portfolio company's outstanding voting securities.
- (3)

 Percentages shown for warrants or convertible preferred stock held represents the percentages of common stock we may own on a fully diluted basis, assuming we exercise our warrants or convert our preferred stock to common stock.
- (4) \$2,757 of total commitment of \$5,000 remains unfunded as of June 30, 2010.
- (5)
 As defined in the Investment Company Act, we are an "Affiliate" of this portfolio company because we own 5% or more of the portfolio company's outstanding voting securities or we have the power to exercise control over the management or policies of such portfolio company (including through a management agreement).

124

Table of Contents

In addition, as defined in the Investment Company Act, we "Control" this portfolio company because we own more than 25% of the portfolio company's outstanding voting securities or we have the power to exercise control over the management or policies of such portfolio company (including through a management agreement).



\$0 of total con	nmitment of \$972 remains unfunded as of June 30, 2010.
(28) \$2,625 of total	1 commitment of \$3,500 remains unfunded as of June 30, 2010.
(29) Total commit	ment of \$1,000 remains unfunded as of June 30, 2010.
(30) Total commit	ment of \$2,823 remains unfunded as of June 30, 2010.
(31)	1 commitment of \$3,750 remains unfunded as of June 30, 2010.
(32)	
(33)	nmitment of \$1,000 remains unfunded as of June 30, 2010.
(34)	ment of \$9,000 remains unfunded as of June 30, 2010.
\$0 of total cor	nmitment of \$3,000 remains unfunded as of June 30, 2010.
Total commit	ment of \$5,833 remains unfunded as of June 30, 2010.
\$4,830 of tota (37)	1 commitment of \$4,900 remains unfunded as of June 30, 2010.
	ment of \$5,000 remains unfunded as of June 30, 2010.
	ment of \$5,000 remains unfunded as of June 30, 2010.

Table of Contents

MANAGEMENT

Our business and affairs are managed under the direction of our board of directors. The responsibilities of the board of directors include, among other things, the quarterly valuation of our assets. The board of directors currently consists of nine members, five of whom are not "interested persons" of Ares Capital as defined in Section 2(a)(19) of the Investment Company Act. We refer to these individuals as our independent directors. Our board of directors elects our officers, who serve at the discretion of the board of directors. The board of directors maintains an audit committee and nominating and governance committee, and may establish additional committees from time to time as necessary.

EXECUTIVE OFFICERS AND BOARD OF DIRECTORS

Under our charter and bylaws, our directors are divided into three classes. Directors are elected for staggered terms of three years each, with the term of office of only one of these three classes of directors expiring each year. Each director will hold office for the term to which he or she is elected and until his or her successor is duly elected and qualifies.

Directors

Information regarding the board of directors is as follows:

			Director	Expiration
Name	Age	Position	Since	of Term
Independent Directors				
Ann Torre Bates	52	Director	2010	2011
Douglas E. Coltharp	49	Director	2004	2011
Frank E. O'Bryan	77	Director	2005	2010
Gregory W. Penske	48	Director	2009	2012
Eric B. Siegel	52	Director	2004	2010
Interested Directors				
Michael J. Arougheti	37	President and Director	2009	2011
Antony P. Ressler	49	Director	2010	2010
Robert L. Rosen	63	Director	2004	2012
Bennett Rosenthal	47	Chairman and Director	2004	2012

The address for each director is c/o Ares Capital Corporation, 2000 Avenue of the Stars, 12th Floor, Los Angeles, California 90067.

Executive Officers Who Are Not Directors

Information regarding our executive officers who are not directors is as follows:

Name	Age	Position
Joshua M. Bloomstein	36	Vice President, General Counsel and Assistant Secretary
Richard S. Davis	51	Chief Financial Officer
Merritt S. Hooper	49	Secretary and Assistant Treasurer
Daniel F. Nguyen	38	Treasurer
Karen A. Tallman	53	Chief Compliance Officer
Michael D. Weiner	57	Vice President

The address for each executive officer is c/o Ares Capital Corporation, 2000 Avenue of the Stars, 12th Floor, Los Angeles, California 90067.

Table of Contents

Biographical Information

Directors

We divide our directors into two groups interested directors and independent directors. Interested directors are "interested persons" as defined in the Investment Company Act.

As described below under "Committees of the Board of Directors Nominating and Governance Committee," the board of directors has identified certain desired attributes for director nominees. Each of our directors has demonstrated high character and integrity, superior credentials and recognition in his respective field and the relevant expertise and experience upon which to be able to offer advice and guidance to our management. Each of our directors also has sufficient time available to devote to the affairs of the Company, is able to work with the other members of the board of directors and contribute to the success of the Company and can represent the long-term interests of the Company's stockholders as a whole. Our directors have been selected such that the board of directors represents a range of backgrounds and experience. Set forth below is biographical information of each director, including a discussion of such director's particular experience, qualifications, attributes or skills that lead us to conclude, as of the date of this prospectus, that such individual should serve as a director of the Company, in light of the Company's business and structure.

Independent Directors

Ann Torre Bates, 52, has served as a director of the Company since April 2010. Ms. Bates has been a strategic and financial consultant since 1997 principally with respect to corporate finance matters. From 1995 to 1997, Ms. Bates served as Executive Vice President, Chief Financial Officer and Treasurer of NHP, Inc., a national real estate services firm. From 1991 to 1995, Ms. Bates was Vice President and Treasurer of US Airways, and held various finance positions from 1988 to 1991. Ms. Bates holds a BBA in Accountancy from the University of Notre Dame and an MBA in Finance and Economics from Cornell University. She currently serves on the Board of Directors of the Franklin Mutual Series and Recovery Funds, the Franklin Templeton Funds and SLM Corporation (Sallie Mae). She served as a director of Allied Capital Corporation from 2003 to 2010. Ms. Bates' experience as a previous director of Allied Capital Corporation provides the board of directors with important knowledge in dealing with matters related to the Company's acquisition of Allied Capital Corporation. In addition, Ms. Bates' experience serving as a director of other public companies in the financial sector, as well as her past experience as a chief financial officer, provides the board of directors and, specifically, the audit committee with valuable knowledge and insight in the financial services sector as well as experience in financial and accounting matters.

Douglas E. Coltharp, 49, has served as a director of the Company since 2004. Mr. Coltharp has served as executive vice president and chief financial officer of HealthSouth Corporation since May 2010. Prior to that, from May 2007 to May 2010, Mr. Coltharp was a partner at Arlington Capital Advisors and Arlington Investment Partners, Birmingham, AL-based financial advisory and private equity businesses. Prior to that, from November 1996 to May 2007, he was the Executive Vice President and Chief Financial Officer of Saks Incorporated and its predecessor organization (NYSE "SKS"). Prior to joining Saks Incorporated, Mr. Coltharp spent ten years in the Corporate Finance Department of NationsBank (now known as Bank of America), most recently as Senior Vice President and head of the Southeast Corporate Finance Group headquartered in Atlanta. Mr. Coltharp holds a BS in Finance and Economics from Lehigh University in Bethlehem, Pennsylvania and an MBA from the Wharton School, University of Pennsylvania, in Philadelphia, Pennsylvania. Mr. Coltharp also serves on the board of directors of Under Armour, Inc. (NYSE "UA") and rue21, inc. (NASDAQ "RUE"). Mr. Coltharp's previous experience as chief financial officer of a publicly traded company provides the board of directors with a wealth of knowledge in dealing with financial and accounting matters, and particularly qualifies him to serve in his role as chairman of the audit committee. As an executive of financial

Table of Contents

advisory and private equity companies and as a director of other publicly traded companies, Mr. Coltharp also brings broad financial industry and specific investment management knowledge and experience to the board of directors.

Frank E. O'Bryan, 77, has served as a director of the Company since 2005. Mr. O'Bryan served as Chairman of the Board of WMC Mortgage Company from 1997 to 2003 and as a Vice Chairman until 2004, when the company was sold to General Electric Corporation. Mr. O'Bryan served as Vice Chairman of Shearson/American Express Mortgage Corp. (formerly Western Pacific Financial) and as a Director of Shearson American Express from 1981 to 1985 and prior to that served as a Director and senior executive of Shearson Hayden Stone from 1979 to 1981. Mr. O'Bryan holds a BS in Business from the University of Arizona. Mr. O'Bryan has been a Director of The First American Corporation since 1994. Mr. O'Bryan is a past member of the boards of directors of Damon Corporation, Grubb & Ellis, Standard Pacific Corporation and Farmers & Merchants Bank. Mr. O'Bryan's long and varied business career, including his service as a director of numerous public and private companies, allows him to provide key experience and insight, especially with respect to issues specific to boards of directors of public companies and companies in the financial services industry. Mr. O'Bryan also provides valuable knowledge and expertise in financial and accounting matters to the board from his service on the audit committees of The First American Corporation and Standard Pacific Corporation.

Gregory W. Penske, 48, has served as a director of the Company since 2009. Mr. Penske has served as President and CEO of Penske Motor Group, Inc, an automotive group that owns and operates Toyota, Lexus and Scion dealerships in California, since 1993. Mr. Penske was the former President and CEO of Penske Motorsports, Inc., which operated racetracks across the country. Penske Motorsports, Inc. was publicly traded on the NASDAQ exchange and was thereafter sold to International Speedway Corporation in 1999. Mr. Penske serves as a member of the boards of directors for Penske Corporation, the Los Angeles Sports Council and Friends of Golf, Inc. He is a member of the Toyota Parts and Service Advisory Council, the Toyota President's Cabinet and the Toyota Board of Governors. Mr. Penske is also a former member of the boards of directors of the Alltel Corporation, International Speedway Corporation and the Southern California Committee for the Olympic Games and the Board of Trustees of the John Thomas Dye School. Mr. Penske holds a BS in Business from Cornell University. Because of Mr. Penske's experience as the chief executive officer of both public and private companies, as well as his previous service as director of several other publicly traded companies, he is able to provide the board of directors with the perspective of an experienced executive officer and is able to give insight related to the management and operations of a publicly traded company.

Eric B. Siegel, 52, has served as a director of the Company since 2004. Since 1995, Mr. Siegel has been an independent business consultant providing advice through a limited liability company owned by Mr. Siegel, principally with respect to acquisition strategy and structuring, and the subsequent management of acquired entities. Mr. Siegel is currently a member of the Advisory Board of and consultant to the Milwaukee Brewers Baseball Club and a Director and Chairman of the Executive Committee of El Paso Electric Company, a NYSE publicly traded utility company. Mr. Siegel is also a past member of the boards of directors of a number of public and private companies, including Kerzner International Ltd. until it went private in 2006. Mr. Siegel rejoined the board of Kerzner International Ltd., currently a private company, in 2008. Mr. Siegel is a retired limited partner of Apollo Advisors, L.P. and Lion Advisors, L.P., private investment management firms.

Mr. Siegel is also a member of the Board of Trustees of the Marlborough School, a member of the board of directors of the Friends of the Los Angeles Saban Free Clinic and a board member of Reprise Theatre Company, a non-profit theatre organization. Mr. Siegel holds his BA *summa cum laude* and Phi Beta Kappa and JD Order of the Coif from the University of California at Los Angeles. Mr. Siegel's experience practicing as a corporate lawyer provides valuable insight to the board of directors on regulatory and risk management issues. In addition, Mr. Siegel's experience as a partner in investment firms and

Table of Contents

approximately 18 years of experience serving as a director for both public and private companies provide industry-specific knowledge and expertise to the board of directors.

Interested Directors

Michael J. Arougheti, 37, has served as President of the Company since May 2004 and as a director of the Company since 2009. Mr. Arougheti joined Ares Management in May 2004 and is a Senior Partner in the Private Debt Group. He is a member of the Executive Committee of APMC, which indirectly controls Ares Management. Mr. Arougheti also serves as a member of the Investment Committee of Ares Capital Management, the Ares Management Global Private Debt Investment Committee and the Investment Committee of ACE, Ares' European Private Debt business. From 2001 to 2004, Mr. Arougheti was employed by Royal Bank of Canada, where he was a Managing Partner of the Principal Finance Group of RBC Capital Partners and a member of the firm's Mezzanine Investment Committee. At RBC Capital Partners, Mr. Arougheti oversaw an investment team that originated, managed and monitored a diverse portfolio of middle market leveraged loans, senior and junior subordinated debt, preferred equity and common stock and warrants on behalf of RBC and other third-party institutional investors. Mr. Arougheti joined Royal Bank of Canada in October 2001 from Indosuez Capital, where he was a Principal, responsible for originating, structuring and executing leveraged transactions across a broad range of products and asset classes. Mr. Arougheti sat on the firm's Investment Committee and was also active in the firm's private equity fund investment and its fund of funds program. Prior to joining Indosuez in 1994, Mr. Arougheti worked at Kidder, Peabody & Co., where he was a member of the firm's Mergers and Acquisitions Group, advising clients in various industries, including natural resources, pharmaceuticals and consumer products. Mr. Arougheti has extensive experience in leveraged finance, including senior bank loans, mezzanine debt and private equity. He has worked on a range of transactions for companies in the consumer products, manufacturing, healthcare, retail and technology industries. Mr. Arougheti also serves on the boards of directors of Planet Organic Health Corp., Reflexite Corporation, Investor Group Services and Riverspace Arts, a not-for-profit arts organization. Mr. Arougheti received a BA in Ethics, Politics and Economics, cum laude, from Yale University. Mr. Arougheti's depth of experience in investment management, leveraged finance and financial services, as well as his intimate knowledge of the Company's business and operations, gives the board of directors valuable industry-specific knowledge and expertise on these and other matters. Mr. Arougheti is an "interested person" of the Company as defined in Section 2(a)(19) of the Investment Company Act because he is the President of the Company, is on the Investment Committee of Ares Capital Management, the Company's investment adviser, and is a member and serves on the Executive Committee of APMC, which indirectly controls Ares Management, the managing member of the investment adviser.

Antony P. Ressler, 49, has served as a director of the Company since April 2010. Mr. Ressler is a Senior Partner in the Ares Private Equity Group and sits on the Executive Committee of APMC. Mr. Ressler is a Senior Advisor to the Ares Capital Markets Group and also serves on the Investment Committees of Ares Management's Private Equity funds and certain funds managed by Ares Management's Capital Markets Group. Prior to Ares, Mr. Ressler was a co-founder of Apollo Management, L.P. in 1990 and was a member of the original six-member management team. Mr. Ressler oversaw and led the capital markets activities of Apollo Management, L.P. and Lion Advisors, L.P. from 1990 until 1997, particularly focusing on high yield bonds, leveraged loans and other fixed income assets. Prior to 1990, Mr. Ressler served as a Senior Vice President in the High Yield Bond Department of Drexel Burnham Lambert Inc., with responsibility for the New Issue/Syndicate Desk. Mr. Ressler currently serves on the Board of Directors of Kinetics Holdings, LLC. Mr. Ressler is also a member of the Board of Trustees of the Center for Early Education, the Los Angeles County Museum of Art ("LACMA"), the Alliance for College-Ready Public Schools, and is involved in the U.S. Chapter of Right to Play (formerly known as Olympic Aid), an international humanitarian organization that is committed to improving the lives of the most disadvantaged children through sports and play,

Table of Contents

currently operating in over 20 countries worldwide. Mr. Ressler is also one of the founding members of the Board of Directors of the Painted Turtle Camp, a \$40 million southern California based facility created to serve children dealing with chronic and life threatening illnesses by creating memorable, old-fashioned camping experiences. Mr. Ressler is also a former member of the boards of directors of Allied Waste Industries, Inc., Samsonite Corporation and WCA Waste Corporation. Mr. Ressler received his BSFS from Georgetown University's School of Foreign Service and received his MBA from Columbia University's Graduate School of Business. Mr. Ressler's intimate knowledge of the business and operations of Ares Management and the Company, his extensive experience in the financial industry and as a partner in investment firms and his service as a director of other public companies provides industry-specific knowledge and expertise to the board of directors. Mr. Ressler is an "interested person" of the Company as defined in Section 2(a)(19) of the Investment Company Act because he is a member and serves on the Executive Committee of APMC, which indirectly controls Ares Management, the manager and sole member of the Company's investment adviser.

Robert L. Rosen, 63, has served as a director of the Company since 2004. Mr. Rosen is managing partner of RLR Capital Partners and RLR Focus Fund which invests principally in the securities of publicly traded North American companies. From 1987 to present, Mr. Rosen has been CEO of RLR Partners, LLC, a private investment firm with interests in financial services, healthcare media and multi-industry companies. Mr. Rosen served from 2003 until 2005 as co-Managing Partner of Dolphin Domestic Fund II. In 1998, Mr. Rosen founded National Financial Partners ("NFP"), an independent distributor of financial services to high net worth individuals and small to medium-sized corporations. He served as NFP's CEO from 1998 to 2000 and as its Chairman until January 2002. From 1989 to 1993, Mr. Rosen was Chairman and CEO of Damon Corporation, a leading healthcare and laboratory testing company that was ultimately sold to Quest Diagnostics. From 1983 to 1987, Mr. Rosen was Vice Chairman of Maxxam Group. Prior to that, Mr. Rosen spent twelve years at Shearson American Express in positions in research, investment banking and senior management, and for two years was Assistant to Sanford Weill, the then Chairman and CEO of Shearson. Mr. Rosen holds an MBA in finance from NYU's Stern School. Mr. Rosen's 31 years of experience as a senior executive of financial services, healthcare services and private equity funds brings broad financial industry and specific investment management insight and experience to the board of directors. Mr. Rosen's expertise in finance, which served as the basis for his appointment as an Adjunct Professor of Finance at Fordham University Graduate School of Business, provides valuable knowledge to the board of directors. Mr. Rosen is an "interested person" of the Company as defined in Section 2(a)(19) of the Investment Company Act because he has entered into a strategic advisory relationship with Ares and an affiliate of the Company owns limited partner interests in a fund controlled by Mr. Rosen.

Bennett Rosenthal, 47, has served as Chairman of the Company's board of directors since 2004. Mr. Rosenthal joined Ares Management in 1998 and is a Senior Partner in the Private Equity Group. He is a member of the Executive Committee of APMC. Mr. Rosenthal also serves on the Investment Committee of Ares Capital Management. Prior to joining Ares, Mr. Rosenthal was Managing Director in the Global Leveraged Finance Group of Merrill Lynch and was responsible for originating, structuring and negotiating leveraged loan and high yield financings. Mr. Rosenthal was also a senior member of Merrill Lynch's Leveraged Transaction Commitment Committee. Mr. Rosenthal is a member of the following boards of directors: AmeriQual Management, Inc., Aspen Dental Management, Inc., Hanger Orthopedic Group, Inc., Jacuzzi Brands Inc., Nortek, Inc., Serta, Inc. and Simmons Bedding Company. Mr. Rosenthal is also a former member of the board of directors of Maidenform Brands, Inc. Mr. Rosenthal graduated *summa cum laude* with a BS in Economics from the University of Pennsylvania's Wharton School of Business where he also received his MBA with distinction. Mr. Rosenthal's intimate knowledge of the business and operations of Ares Management, extensive experience in the financial industry as well as the management of private equity and debt investments in particular and experience as a director of other public and private companies not only give the board of directors valuable insight but also position him well to continue to serve as the

Table of Contents

chairman of our board of directors. Mr. Rosenthal is an "interested person" of the Company as defined in Section 2(a)(19) of the Investment Company Act because he is on the Investment Committee of Ares Capital Management, the Company's investment adviser, and is a member and serves on the Executive Committee of APMC, which indirectly controls Ares Management, the managing member of the investment adviser.

Executive Officers Who Are Not Directors

Joshua M. Bloomstein, 36, serves as the General Counsel of Ares Capital. He joined Ares Management in November 2006 and currently serves as the Deputy General Counsel of Ares Management. From January 2005 to October 2006, Mr. Bloomstein was an associate with Latham & Watkins LLP specializing in leveraged buyouts and private equity investments as well as general partnership and corporate matters. Mr. Bloomstein graduated *magna cum laude* with a BA in Political Science from the State University of New York at Albany and received a JD degree, *magna cum laude*, from the University of Miami School of Law.

Richard S. Davis, 51, serves as Chief Financial Officer of the Company. He joined Ares Management in June 2006 and currently serves as Executive Vice President Finance and Co-Chief Operating Officer of Ares Management. From December 1997 to May 2006, Mr. Davis was with Arden Realty, Inc., a real estate investment trust and formerly the largest publicly traded owner in Southern California, serving as its Executive Vice President, Chief Financial Officer since July 2000. From 1996 to 1997, Mr. Davis was with Catellus Development Corporation, where he was responsible for accounting and finance for the asset management and development divisions. From 1985 to 1996, Mr. Davis served as a member of the audit staff of both KPMG LLP and Price Waterhouse LLP. Mr. Davis is a Certified Public Accountant and a member of the American Institute of CPAs. Mr. Davis received a BS in Accounting from the University of Missouri at Kansas City.

Merritt S. Hooper, 49, serves as Secretary and Assistant Treasurer of the Company. From July 2004 to March 2007, Ms. Hooper served as Treasurer of the Company and, from July 2004 to May 2007, as Vice President of Investor Relations of the Company. Ms. Hooper has been with Ares since its founding and is the Senior Vice President and Director of Investor Relations/Marketing for all Ares funds as well as a senior investment analyst in the Capital Markets Group. Prior to Ares, Ms. Hooper worked at Lion Advisors (an affiliate of Apollo Management L.P.) from 1991 to 1997 as a senior credit analyst participating in both portfolio management and strategy. From 1987 until 1991, Ms. Hooper was with Columbia Savings and Loan, most recently as Vice President in the Investment Management Division. Ms. Hooper serves on the executive and investment boards of Cedars-Sinai Medical Center in Los Angeles. Ms. Hooper graduated from the University of California at Los Angeles with a BA in Mathematics and received her MBA in Finance from UCLA's Anderson School of Management.

Daniel F. Nguyen, 38, serves as the Treasurer of the Company. He joined Ares Management in August 2000 and currently serves as an Executive Vice President and the Chief Financial Officer of Ares Management. From 1996 to 2000, Mr. Nguyen was with Arthur Andersen LLP, where he was in charge of conducting business audits on numerous financial clients, performing due diligence investigation of potential mergers and acquisitions, and analyzing changes in accounting guidelines for derivatives. At Arthur Andersen LLP, Mr. Nguyen also focused on treasury risk management and on mortgage-backed securities and other types of structured financing. Mr. Nguyen graduated with a BS in Accounting from the University of Southern California's Leventhal School of Accounting and received an MBA in Global Business from Pepperdine University's Graziadio School of Business and Management. Mr. Nguyen also studied European Business at Oxford University as part of the MBA curriculum. Mr. Nguyen is a Chartered Financial Analyst and a Certified Public Accountant.

Karen A. Tallman, 53, serves as Chief Compliance Officer of the Company and joined Ares Management in June 2007. From April 2006 to June 2007, Ms. Tallman acted as counsel to Ares

Table of Contents

Management. Prior to joining Ares, Ms. Tallman was General Counsel of Continuum Commerce LLC, a direct response marketing firm. From 1997 to 2002, Ms. Tallman was General Counsel and Secretary of Merisel, Inc., a NASDAQ-listed computer products distributor, and served as Senior Vice President beginning in 2001. From 1992 to 1997, Ms. Tallman was employed by CB Commercial Real Estate Group, Inc., most recently in the positions of Vice President, Secretary and Senior Counsel. Previously, Ms. Tallman was a corporate attorney for nine years at the law firm of Skadden, Arps, Slate, Meagher & Flom LLP. Ms. Tallman graduated *magna cum laude* with a BA in Economics and Political Science from Miami University and received a JD with highest honors from George Washington University.

Michael D. Weiner, 57, serves as Vice President of the Company. Mr. Weiner is also General Counsel and Co-Chief Operating Officer of Ares Management. Mr. Weiner joined Ares Management in September 2006 and is a member of Ares. Previously, Mr. Weiner served as General Counsel to Apollo Management L.P. and had been an officer of the corporate general partners of Apollo since 1992. Prior to joining Apollo, Mr. Weiner was a partner in the law firm of Morgan, Lewis & Bockius specializing in corporate and alternative financing transactions, securities law as well as general partnership, corporate and regulatory matters. Mr. Weiner has served and continues to serve on the boards of directors of several corporations, including Hughes Communications, Inc. and SkyTerra Communications, Inc. Mr. Weiner also serves on the Board of Governors of the Cedars Sinai Medical Center in Los Angeles. Mr. Weiner graduated with a BS in Business and Finance from the University of California at Berkeley and a JD from the University of Santa Clara.

INVESTMENT COMMITTEE

Information regarding the members of Ares Capital Management's investment committee is as follows:

Name	Age	Position
Michael J. Arougheti	37	President and Director of the Company,
		Member of Investment Committee
Eric B. Beckman	44	Member of Investment Committee,
		Portfolio Manager
R. Kipp deVeer	37	Member of Investment Committee,
		Portfolio Manager
Mitchell Goldstein	43	Member of Investment Committee,
		Portfolio Manager
John Kissick	68	Member of Investment Committee
Bennett Rosenthal	47	Chairman and Director of the Company,
		Member of Investment Committee
David Sachs	51	Member of Investment Committee,
		Portfolio Manager
Michael L. Smith	39	Member of Investment Committee,
		Portfolio Manager
Kenneth Gordon Watters	46	Member of Investment Committee

The address for each member of Ares Capital Management's investment committee is c/o Ares Capital Corporation, 2000 Avenue of the Stars, 12th Floor, Los Angeles, California 90067.

Members of Ares Capital Management's Investment Committee Who Are Not Directors or Officers of the Company

Eric B. Beckman Mr. Beckman joined Ares Management in 1998 and serves as a Senior Partner in the Private Debt Group of Ares Management. He is a member of the Investment

Table of Contents

Committee of Ares Capital Management, the Ares Management Global Private Debt Group Investment Committee and the Investment Committee of ACE, Ares' European Private Debt business. Before joining the Private Debt Group, he served as a Partner in the Private Equity Group focusing on mezzanine and special situation investments. While at Ares Management, he has been responsible for originating, structuring and managing investments in senior loans, mezzanine debt, private equity and distressed securities across a number of industries. Mr. Beckman joined Ares from Goldman, Sachs & Co. where he specialized in leveraged loan and high yield bond financings. While at Goldman Sachs, he was also involved in raising and managing the West Street Bridge Loan Fund, and in certain restructuring advisory and distressed lending activities. Earlier in his career he worked in the Office of the Mayor and for the City Council of New York. Mr. Beckman is the chair of the Los Angeles Advisory Committee and a member of the national board of directors of the Posse Foundation, a college access program for inner city youth. He graduated *summa cum laude* with a BA in Political Theory and Economics from Cornell University, and received his JD from the Yale Law School where he was a senior editor of the Yale Law Journal.

R. Kipp deVeer Mr. deVeer joined Ares Management in May 2004 and serves as a Senior Partner in the Private Debt Group of Ares Management. He is a member of the Investment Committee of Ares Capital Management, the Ares Management Global Private Debt Group Investment Committee and the Investment Committee of ACE, Ares' European Private Debt business. Prior to joining Ares Management, Mr. deVeer was a partner at RBC Capital Partners, a division of Royal Bank of Canada, which led the firm's middle market financing and principal investment business. Mr. deVeer joined RBC in October 2001 from Indosuez Capital, where he was Vice President in the Merchant Banking Group. Mr. deVeer has also worked at J.P. Morgan and Co., both in the Special Investment Group of J.P. Morgan Investment Management, Inc. and the Investment Banking Division of J.P. Morgan Securities Inc. Mr. deVeer received a BA from Yale University and an MBA from Stanford University's Graduate School of Business.

Mitchell Goldstein Mr. Goldstein joined Ares Management in May 2005 and serves as a Senior Partner in the Private Debt Group of Ares Management. He is a member of the Investment Committee of Ares Capital Management, the Ares Management Global Private Debt Group Investment Committee and the Investment Committee of ACE, Ares' European Private Debt business. Prior to joining Ares Management, Mr. Goldstein worked at Credit Suisse First Boston, where he was a Managing Director in the Financial Sponsors Group. At CSFB, Mr. Goldstein was responsible for providing investment banking services to private equity funds and hedge funds with a focus on M&A and restructurings as well as capital raisings, including high yield, bank debt, mezzanine debt, and IPOs. Mr. Goldstein joined CSFB in 2000 at the completion of the merger with Donaldson, Lufkin & Jenrette. From 1998 to 2000, Mr. Goldstein was at Indosuez Capital, where he was a member of the Investment Committee and a Principal, responsible for originating, structuring and executing leveraged transactions across a broad range of products and asset classes. From 1993 to 1998, Mr. Goldstein worked at Bankers Trust, where he was responsible for financing and advising clients in various industries including media and telecommunications, consumer products, automotive and healthcare.

Mr. Goldstein graduated summa cum laude from the State University of New York at Binghamton with a BS in Accounting, received an MBA from Columbia University's Graduate School of Business and is a Certified Public Accountant.

John Kissick Mr. Kissick has been with Ares Management since its founding in 1997 and serves as a Senior Advisor to the Capital Markets Group of Ares Management and as a member of the Investment Committee of Ares Capital Management and all Ares funds. He is also a Senior Partner in the Private Equity Group of Ares Management. Prior to Ares, Mr. Kissick was a co-founder of Apollo Management, L.P. in 1990 and was a member of Apollo's original six-member management team. Together with Antony Ressler, Mr. Kissick oversaw and led the activities of Apollo Management, L.P., and Lion Advisors, L.P., an affiliate of Apollo Management L.P., from 1990 until 1997, with a focus on

Table of Contents

high yield bonds, leveraged loans and other fixed income assets. Prior to 1990, Mr. Kissick served as a Senior Executive Vice President of Drexel Burnham Lambert, where he began in 1975, eventually heading its Corporate Finance Department. Mr. Kissick serves on the boards of the Cedars-Sinai Medical Center in Los Angeles, the Stanford University Graduate School of Business and Athletic Department as well as Mentor LA, which helps economically disadvantaged children graduate from high school through a variety of mentoring and other programs. Mr. Kissick graduated from Yale University with a BA in Economics and with highest honors from the Stanford Business School with an MBA in Finance.

David Sachs Mr. Sachs has been with Ares Management since its founding in 1997 and serves as a member of the Investment Committee of Ares Capital Management and all Ares funds. He is also a Senior Advisor to the Capital Markets Group of Ares Management. From 1994 until 1997, Mr. Sachs was a principal of Onyx Partners, Inc. specializing in merchant banking and related capital raising activities in the private equity and mezzanine debt markets. From 1990 to 1994, Mr. Sachs was employed by Taylor & Co., an investment manager providing investment advisory and consulting services to members of the Bass Family of Fort Worth, Texas. From 1984 to 1990, Mr. Sachs was with Columbia Savings and Loan Association, most recently as Executive Vice President, responsible for all asset-liability management as well as running the Investment Management Department. Mr. Sachs serves on the board of directors of Terex Corporation. Mr. Sachs graduated from Northwestern University with a BS in Industrial Engineering and Management Science.

Michael L. Smith Mr. Smith joined Ares Management in May 2004 and serves as a Senior Partner in the Private Debt Group of Ares Management. He is a member of the Investment Committee of Ares Capital Management, the Ares Management Global Private Debt Group Investment Committee and the Investment Committee of ACE, Ares' European Private Debt business. Prior to joining Ares Management, Mr. Smith was a Partner at RBC Capital Partners, a division of Royal Bank of Canada, which led the firm's middle market financing and principal investment business. Mr. Smith joined RBC in October 2001 from Indosuez Capital, where he was a Vice President in the Merchant Banking Group. Previously, Mr. Smith worked at Kenter, Glastris & Company, a private equity investment firm specializing in leveraged management buyouts, and at Salomon Brothers Inc., in their Debt Capital Markets Group and Financial Institutions Group. Mr. Smith received a BS in Business Administration, *cum laude*, from the University of Notre Dame and a Masters in Management from Northwestern University's Kellogg Graduate School of Management.

Kenneth Gordon Watters Mr. Watters joined Ares Management in 2007 and serves as a Senior Partner in the Private Debt Group, primarily responsible for Ares' private debt middle market financing business in Europe, ACE, and a member of the Investment Committee of all Ares European Credit Funds. Mr. Watters is also a member of the Investment Committee of Ares Capital Management, the Ares Management Global Private Debt Group Investment Committee and the Investment Committee of ACE, Ares' European Private Debt business. Previously, Mr. Watters was with Barclays where he served as the Head of the middle market Financial Sponsors Group over which he had responsibility for a one-hundred person staff across various teams within the U.K. and Europe. Mr. Watters completed his banking undergraduate at Strathclyde University and shortly thereafter completed his B.A. (Hons) in Finance at Edinburgh, Napier University. Additionally, Mr. Watters is a Chartered Banker.

BOARD LEADERSHIP STRUCTURE

Our board of directors monitors and performs an oversight role with respect to the business and affairs of the Company, including with respect to investment practices and performance, compliance with regulatory requirements and the services, expenses and performance of service providers to the Company. Among other things, our board of directors approves the appointment of our investment adviser, administrator and officers, reviews and monitors the services and activities

Table of Contents

performed by our investment adviser, administrator and officers and approves the engagement, and reviews the performance of, our independent public accounting firm.

Under the Company's bylaws, our board of directors may designate a chairman to preside over the meetings of the board of directors and meetings of the stockholders and to perform such other duties as may be assigned to him by the board. We do not have a fixed policy as to whether the chairman of the board should be an independent director and believe that our flexibility to select our chairman and reorganize our leadership structure from time to time is in the best interests of the Company and its stockholders.

Presently, Mr. Rosenthal serves as the chairman of our board of directors. Mr. Rosenthal is an "interested person" of the Company as defined in Section 2(a)(19) of the Investment Company Act because he is on the investment committee of our investment adviser and is a member of APMC, the indirect parent of Ares Management, the managing member of our investment adviser. We believe that Mr. Rosenthal's history with the Company, familiarity with the Ares investment platform and extensive experience in the management of private equity and debt investments qualifies him to serve as the chairman of our board of directors. Moreover, we believe that the Company is best served through its existing leadership structure with Mr. Rosenthal as chairman of our board of directors, as Mr. Rosenthal's relationship with the Company's investment adviser provides an effective bridge between the board and our investment adviser thus ensuring an open dialogue between the board and our investment adviser and that both groups act with a common purpose.

The independent directors have designated a lead independent director whose duties include, among other things, chairing executive sessions of the independent directors, acting as a liaison between the independent directors and the chairman of the board of directors and between the independent directors and management, facilitating communication among the independent directors and the Company's counsel, reviewing and commenting on board and committee meeting agendas and calling additional meetings of the independent directors as appropriate. In August 2010, the board of directors designated and appointed Mr. Siegel as the lead independent director and Mr. Siegel has served as lead independent director since that time.

We believe that board leadership structures must be evaluated on a case by case basis and that our existing board leadership structure is appropriate. However, we continually re-examine our corporate governance policies on an ongoing basis to ensure that they continue to meet the Company's needs.

BOARD'S ROLE IN RISK OVERSIGHT

Our board of directors performs its risk oversight function primarily through (a) its two standing committees, which report to the entire board of directors and are comprised solely of independent directors and (b) monitoring by our Chief Compliance Officer in accordance with our compliance policies and procedures.

As described below in more detail under "Committees of the Board of Directors," the audit committee and the nominating and governance committee assist the board of directors in fulfilling its risk oversight responsibilities. The audit committee's risk oversight responsibilities include overseeing the Company's accounting and financial reporting processes, the Company's systems of internal controls regarding finance and accounting and audits of the Company's financial statements and discussing with management the Company's major financial risk exposures and the steps management has taken to monitor and control such exposures, including the Company's risk assessment and risk management policies. The nominating and governance committee's risk oversight responsibilities include selecting, researching and nominating directors for election by our stockholders, developing and recommending to the board a set of corporate governance principles and overseeing the evaluation of the board and its committees. Both the audit committee and the nominating and governance committee consist solely of independent directors.

Table of Contents

Our board of directors also performs its risk oversight responsibilities with the assistance of the Chief Compliance Officer. Our Chief Compliance Officer prepares a written report annually discussing the adequacy and effectiveness of the compliance policies and procedures of the Company and certain of its service providers. The Chief Compliance Officer's report, which is reviewed by our board of directors, addresses at a minimum (a) the operation of the compliance policies and procedures of the Company and certain of its service providers since the last report; (b) any material changes to such policies and procedures since the last report; (c) any recommendations for material changes to such policies and procedures as a result of the Chief Compliance Officer's annual review and (d) any compliance matter that has occurred since the date of the last report about which the board of directors would reasonably need to know to oversee the Company's compliance activities and risks. In addition, the Chief Compliance Officer meets separately in executive session with the independent directors at least once each year.

We believe that our board's role in risk oversight is effective and appropriate given the extensive regulation to which we are already subject as a BDC. Specifically, as a BDC we must comply with certain regulatory requirements that control the levels of risk in our business and operations. For example, our ability to incur indebtedness is limited such that our asset coverage must equal at least 200% immediately after each time we incur indebtedness, we generally have to invest at least 70% of our total assets in "qualifying assets," and we are not generally permitted to invest in any portfolio company in which Ares or any of its affiliates currently has an investment. See "Regulation." In addition, we have elected to be treated as a RIC under Subchapter M of the Code. As a RIC we must, among other things, meet certain income source and asset diversification requirements. See "Certain Material U.S. Federal Income Tax Considerations."

We believe that the extent of our board's (and its committees') role in risk oversight complements our board's leadership structure because it allows our independent directors, through the two fully independent board committees, a lead independent director, executive sessions with the Chief Compliance Officer, auditor and independent valuation providers and otherwise, to exercise oversight of risk without any conflict that might discourage critical review.

We believe that board roles in risk oversight must be evaluated on a case by case basis and that our existing board role in risk oversight is appropriate. However, we continually re-examine the manner in which the board administers its oversight function on an ongoing basis to ensure that it continues to meet the Company's needs.

COMMITTEES OF THE BOARD OF DIRECTORS

Our board of directors has established an audit committee and a nominating and governance committee. We do not have a compensation committee because our executive officers do not receive any direct compensation from us. During 2009, the board of directors held 21 formal meetings, the audit committee held five formal meetings and the nominating and governance committee held four formal meetings. We encourage, but do not require, the directors to attend our annual meeting of stockholders.

Audit Committee

The members of the audit committee are Ms. Bates and Messrs. Coltharp and Siegel, each of whom is independent for purposes of the Investment Company Act and The NASDAQ Global Select Market's corporate governance regulations. Mr. Coltharp serves as chairman of the audit committee. The board of directors has adopted a charter for the audit committee, which is available on our website at www.arescapitalcorp.com. The audit committee is responsible for approving our independent accountants, reviewing with our independent accountants the plans and results of the audit engagement, approving professional services provided by our independent accountants, reviewing the independence of our independent accountants and reviewing the adequacy of our internal accounting controls. The

Table of Contents

audit committee is also responsible for aiding our board of directors in fair value pricing debt and equity securities that are not publicly traded or for which current market values are not readily available. The audit committee also currently receives input from independent valuation firms that have been engaged at the direction of the board to value certain portfolio investments. In addition, the audit committee is responsible for discussing with management the Company's major financial risk exposures and the steps management has taken to monitor and control such exposures, including the Company's risk assessment and risk management policies.

Nominating and Governance Committee

The members of the nominating and governance committee are Messrs. O'Bryan, Penske and Siegel, each of whom is independent for purposes of the Investment Company Act and The NASDAQ Global Select Market's corporate governance regulations. Mr. Penske serves as chairman of the nominating and governance committee. Our board of directors has adopted a charter for the nominating and governance committee, which is available on our website at www.arescapitalcorp.com. The nominating and governance committee is responsible for selecting, researching and nominating directors for election by our stockholders, selecting nominees to fill vacancies on the board or a committee of the board, developing and recommending to the board a set of corporate governance principles and overseeing the evaluation of the board and its committees.

The nominating and governance committee may consider recommendations for nomination of directors from our stockholders. Nominations made by stockholders must be delivered to or mailed (setting forth the information required by our bylaws) and received at our principal executive offices not earlier than 150 days nor fewer than 120 days in advance of the first anniversary of the date on which we first mailed our proxy materials for the previous year's annual meeting of stockholders; *provided*, *however*, that if the date of the annual meeting has changed by more than 30 days from the prior year, the nomination must be received not earlier than the 150th day prior to the date of such annual meeting nor later than the later of (a) the 120th day prior to the date of such annual meeting or (b) the 10th day following the day on which public announcement of such meeting date is first made.

Director Qualifications. The nominating and governance committee seeks candidates who possess the background, skills and expertise to make a significant contribution to the board of directors, the Company and its stockholders. In considering possible candidates for election as a director, the nominating and governance committee takes into account, in addition to such other factors as it deems relevant, the desirability of selecting directors who:

are accomplished in their respective fields, with superior credentials and recognition;

have relevant expertise and experience upon which to be able to offer advice and guidance to management;

have sufficient time available to devote to the affairs of the Company;

are able to work with the other members of the board of directors and contribute to the success of the Company;

can represent the long-term interests of the Company's stockholders as a whole; and

are selected such that the board of directors represents a range of backgrounds and experience.

Compensation Committee

We do not have a compensation committee because our executive officers do not receive any direct compensation from us.

Table of Contents

BENEFICIAL OWNERSHIP OF OUR DIRECTORS

The following table sets forth the dollar range of our equity securities based on the closing price of our common stock on September 30, 2010 and the number of shares beneficially owned by each of our directors as of December 31, 2009. We are not part of a "family of investment companies," as that term is defined in the Investment Company Act.

Aggregate Dollar Range of Equity Securities
in Ares Capital(1)(2)
\$50,001-\$100,000
\$50,001-\$100,000
Over \$100,000
None
Over \$100,000
Over \$100,000
Over \$100,000
Over \$100,000
None

- (1)
 The dollar ranges are as follows: none, \$1-\$10,000, \$10,001-\$50,000, \$50,001-\$100,000 or over \$100,000. The dollar range of our equity securities beneficially owned is calculated based on the closing sales price of our common stock as reported on The NASDAQ Global Select Market as of September 30, 2010.
- (2) Beneficial ownership determined in accordance with Rule 16a-1(a)(2) under the Exchange Act.
- As of September 30, 2010, to the best of our knowledge, except as listed above, none of the independent directors, nor any of their immediate family members, had any interest in us, our investment adviser or any person or entity directly or indirectly controlling, controlled by or under common control with us or our investment adviser.

138

Table of Contents

COMPENSATION TABLE

The following table shows information regarding the compensation received by our directors, none of whom is our employee, for the fiscal year ended December 31, 2009. No compensation is paid by us to directors who are or are being treated as "interested persons." No information has been provided with respect to our executive officers who are not directors, since our executive officers do not receive any direct compensation from us.

	Fees	Earned or		
Name	Paid in Cash(1)		Total	
Independent Directors				
Ann Torre Bates(2)		None		None
Douglas E. Coltharp	\$	133,000	\$	133,000
Frank E. O'Bryan	\$	117,500	\$	117,500
Gregory W. Penske	\$	62,500	\$	62,500
Eric B. Siegel	\$	130,000	\$	130,000
Interested Directors				
Michael J. Arougheti		None		None
Antony P. Ressler(3)		None		None
Robert L. Rosen(4)		None		None
Bennett Rosenthal		None		None

- (1) For a discussion of the independent directors' compensation, see below.
- (2) Ms. Bates became a director in April 2010.
- (3) Mr. Ressler became a director in April 2010.
- (4)
 While Mr. Rosen did not receive any compensation from us for the fiscal year ended December 31, 2009, he did receive \$117,500 from Ares Management for such period in connection with his service as our director.

The independent directors receive an annual fee of \$100,000. They also receive \$2,500 plus reimbursement of reasonable out-of-pocket expenses incurred in connection with attending each board meeting and receive \$1,000 plus reimbursement of reasonable out-of-pocket expenses incurred in connection with attending each committee meeting. In addition, the chairman of the audit committee receives an annual fee of \$5,000 and each chairman of any other committee receives an annual fee of \$2,000 for his additional services in these capacities. The lead independent director receives an additional annual fee of \$10,000. In addition, we purchase directors' and officers' liability insurance on behalf of our directors and officers. Independent directors have the option to receive their directors' fees paid in shares of our common stock issued at a price per share equal to the greater of net asset value or the market price at the time of payment.

Table of Contents

PORTFOLIO MANAGERS

The following individuals function as portfolio managers primarily responsible for the day-to-day management of our portfolio. The portfolio managers are comprised of (a) the underwriting committee, whose primary responsibility is to recommend investments for approval to the Investment Committee of Ares Capital Management and (b) members of the Investment Committee of Ares Capital Management who are not otherwise on the underwriting committee.

Name	Position	Length of Service with Ares (years)	Principal Occupation(s) During Past 5 Years
Michael J. Arougheti	President and Director of the Company	6	Mr. Arougheti has served as President of the Company since May 2004 and a director of the Company since February 2009. He is a Senior Partner in the Private Debt Group of Ares Management. He serves as a member of the Executive Committee of APMC, which indirectly controls Ares Management. Mr. Arougheti also serves as a member of the Investment Committee of Ares Capital Management, the Ares Management Global Private Debt Group Investment Committee and the Investment Committee of ACE, Ares' European Private Debt business.
Eric B. Beckman	Senior Partner in Private Debt Group	12	Mr. Beckman joined Ares Management in 1998 and serves as a Senior Partner in the Private Debt Group of Ares Management. He is a member of the Investment Committee of Ares Capital Management, the Ares Management Global Private Debt Group Investment Committee and the Investment Committee of ACE. Before joining the Private Debt Group, Mr. Beckman served as a Senior Partner of the Private Equity Group focusing on mezzanine and special situation investments.
R. Kipp deVeer	Senior Partner in Private Debt Group	6	Mr. deVeer joined Ares Management in May 2004 and serves as a Senior Partner in the Private Debt Group. He is a member of the Investment Committee of Ares Capital Management, the Ares Management Global Private Debt Group Investment Committee and the Investment Committee of ACE.
		140	

Table of Contents

Name	Position	Length of Service with Ares (years)	Principal Occupation(s) During Past 5 Years
Mitchell Goldstein	Senior Partner in Private Debt Group	5	Mr. Goldstein joined Ares Management in May 2005 and serves as a Senior Partner in the Private Debt Group of Ares Management. He is a member of the Investment Committee of Ares Capital Management, the Ares Management Global Private Debt Group Investment Committee and the Investment Committee of ACE. Prior to joining Ares Management, Mr. Goldstein worked at Credit Suisse First Boston, where he was a Managing Director in the Financial Sponsors Group. Mr. Goldstein joined CSFB in 2000 at the completion of the merger with Donaldson Lufkin and Jenrette.
John Kissick	Senior Partner in Private Equity Group	13	Mr. Kissick serves as a Senior Partner in the Private Equity Group of Ares Management. Mr. Kissick is a Senior Advisor to the Capital Markets Group of Ares Management and serves on the Investment Committee of Ares Capital Management and all Ares funds.
Bennett Rosenthal	Chairman of the board of directors of the Company; Senior Partner in Private Equity Group	13	Mr. Rosenthal has served as Chairman of the Company's board of directors since 2004. He has been with Ares Management since 1998 and is a Senior Partner in the Private Equity Group. He is a member of the Executive Committee of APMC, which indirectly controls Ares Management. Mr. Rosenthal also serves on the Investment Committee of Ares Capital Management.
David Sachs	Senior Advisor to Capital Markets Group	13 141	Mr. Sachs serves as a Senior Advisor to the Capital Markets Group of Ares. Mr. Sachs serves on the Investment Committee of Ares Capital Management and all Ares funds.

Table of Contents

Name	Position	Length of Service with Ares (years)	Principal Occupation(s) During Past 5 Years
Michael L. Smith	Senior Partner in Private Debt Group	6	Mr. Smith joined Ares Management in May 2004 and serves as a Senior Partner in the Private Debt Group of Ares Management. He is a member of the Investment Committee of Ares Capital Management, the Ares Management Global Private Debt Group Investment Committee and the Investment Committee of ACE.
Kenneth Gordon Watters	Senior Partner in Private Debt Group	3	Mr. Watters joined Ares Management in 2007 and serves as a Senior Partner in the Private Debt Group and a member of the Investment Committee of all Ares European Credit Funds. Mr. Watters is also a member of the Investment Committee of Ares Capital Management, the Ares Management Global Private Debt Group Investment Committee and the Investment Committee of ACE. Previously, Mr. Watters was with Barclays where he served as the Head of the middle market Financial Sponsors Group over which he had responsibility for a one hundred person staff across various teams within the U.K. and Europe.

None of the individuals listed above is primarily responsible for the day-to-day management of the portfolio of any other account, except that Messrs. Kissick, Rosenthal and Sachs are each Senior Partners of Ares with significant responsibilities for other Ares managed funds, which as of June 30, 2010 had approximately \$37 billion (including the Company) of committed capital under management used to calculate Ares' advisory fees related to such funds, and Mr. Watters is a Managing Director of the Private Debt Group, which as of June 30, 2010 had approximately \$13 billion (including the Company) of committed capital under management used to calculate advisory fees related to such funds, a member of the Investment Committee of all Ares European Credit Funds and also a member of the Investment Committee of Ares Capital Management, the Ares Management Global Private Debt Group Investment Committee and the Investment Committee of ACE. See "Risk Factors Risks Relating to Our Business There are significant potential conflicts of interest that could impact our investment returns."

Each of Messrs. Arougheti, Beckman, deVeer, Goldstein and Smith is equally responsible for deal origination, execution and portfolio management. Mr. Arougheti, as our President, spends a greater amount of his time on corporate and administrative activities in his role as an officer.

As of June 30, 2010, each of Messrs. Beckman, deVeer, Goldstein and Smith was a full-time employee of Ares Capital Management and receives a fixed salary for the services he provides to us. Each will also receive an annual amount that is equal to a fixed percentage of any incentive fee received by Ares Capital Management from us for a fiscal year. None of the portfolio managers receives any direct compensation from us.

Table of Contents

The following table sets forth the dollar range of our equity securities based on the closing price of our common stock on September 30, 2010 and the number of shares beneficially owned by each of the portfolio managers described above as of December 31, 2009 unless otherwise indicated below.

Name	Aggregate Dollar Range of Equity Securities in Ares Capital(1)
Michael J. Arougheti	Over \$1,000,000(2)
Eric B. Beckman	Over \$1,000,000
R. Kipp deVeer	\$100,001 - \$500,000
Mitchell Goldstein	\$500,001 - \$1,000,000
John Kissick	None(2)
Bennett Rosenthal	None(2)
David Sachs	\$100,001 - \$500,000(2)
Michael L. Smith	Over \$1,000,000
Kenneth Gordon Watters	None(3)

- (1) Dollar ranges are as follows: none, \$1-\$10,000, \$10,001-\$50,000, \$50,001-\$100,000, \$100,001-\$500,000, \$500,001-\$1,000,000 or over \$1,000,000.
- Ares Investments LLC ("Ares Investments"), whose managing member is APMC, owned 2,859,882 shares of our common stock as of December 31, 2009. Each of the members of APMC (which include Messrs. Arougheti, Kissick, Rosenthal and Sachs or vehicles controlled by them) disclaims beneficial ownership of all shares of Ares Capital common stock owned by Ares Investments, except to the extent of any indirect pecuniary interest therein. The shares of our common stock held by Ares Investments and its subsidiary, Ares Investments Holdings LLC ("Ares Investments Holdings"), have been pledged in the ordinary course to secure indebtedness under a credit facility under which Ares Investments and Ares Investments Holdings are co-borrowers with Ares Management, an indirect subsidiary of APMC.
- (3)

 Mr. Watters became a portfolio manager on April 15, 2010. Accordingly, the dollar range of equity securities in Ares Capital is based on the number of equity securities beneficially owned by Mr. Watters as of September 30, 2010.

INVESTMENT ADVISORY AND MANAGEMENT AGREEMENT

Management Services

Ares Capital Management serves as our investment adviser and is registered as an investment adviser under the Advisers Act. Subject to the overall supervision of our board of directors, the investment adviser manages the day-to-day operations of, and provides investment advisory and management services to, Ares Capital. Under the terms of the investment advisory and management agreement, Ares Capital Management:

determines the composition of our portfolio, the nature and timing of the changes to our portfolio and the manner of implementing such changes;

identifies, evaluates and negotiates the structure of the investments we make (including performing due diligence on our prospective portfolio companies);

closes and monitors the investments we make: and

determines the investments and other assets that we purchase, retain or sell.

Ares Capital Management was initially formed to provide investment advisory services to us and it has not previously provided investment advisory services to anyone else. However, its services to

Table of Contents

us under the investment advisory and management agreement are not exclusive, and it is free to furnish similar services to other entities.

The sole member of Ares Capital Management is Ares Management, a global alternative asset manager and SEC registered investment adviser. Ares funds, including funds managed by Ares Management, had, as of June 30, 2010, approximately \$37 billion of total committed capital under management.

Management Fee

Pursuant to the investment advisory and management agreement with Ares Capital Management and subject to the overall supervision of our board of directors, Ares Capital Management provides investment advisory services to us. For providing these services, Ares Capital Management receives a fee from us, consisting of two components a base management fee and an incentive fee. Ares Capital Management has committed to defer up to \$15 million in base management and incentive fees for each of the first two years following the Allied Acquisition if certain earnings targets are not met.

The base management fee is calculated at an annual rate of 1.5% based on the average value of our total assets (other than cash or cash equivalents but including assets purchased with borrowed funds) at the end of the two most recently completed calendar quarters. The base management fee is payable quarterly in arrears.

The incentive fee has two parts. One part is calculated and payable quarterly in arrears based on our pre-incentive fee net investment income for the quarter. Pre-incentive fee net investment income means interest income, dividend income and any other income (including any other fees such as commitment, origination, structuring, diligence and consulting fees or other fees that we receive from portfolio companies but excluding fees for providing managerial assistance) accrued during the calendar quarter, minus operating expenses for the quarter (including the base management fee, any expenses payable under the administration agreement, and any interest expense and dividends paid on any outstanding preferred stock, but excluding the incentive fee). Pre-incentive fee net investment income includes, in the case of investments with a deferred interest feature such as market discount, debt instruments with payment-in-kind interest, preferred stock with payment-in-kind dividends and zero coupon securities, accrued income that we have not yet received in cash. The investment adviser is not under any obligation to reimburse us for any part of the incentive fee it received that was based on accrued interest that we never actually receive.

Pre-incentive fee net investment income does not include any realized capital gains, realized capital losses or unrealized capital appreciation or depreciation. Because of the structure of the incentive fee, it is possible that we may pay an incentive fee in a quarter where we incur a loss. For example, if we receive pre-incentive fee net investment income in excess of the hurdle rate (as defined below) for a quarter, we will pay the applicable incentive fee even if we have incurred a loss in that quarter due to realized and unrealized capital losses.

Pre-incentive fee net investment income, expressed as a rate of return on the value of our net assets (defined as total assets less indebtedness and before taking into account any incentive fees payable during the period) at the end of the immediately preceding calendar quarter, is compared to a fixed "hurdle rate" of 2% per quarter. If market interest rates rise, we may be able to invest our funds in debt instruments that provide for a higher return, which would increase our pre-incentive fee net investment income and make it easier for our investment adviser to surpass the fixed hurdle rate and receive an incentive fee based on such net investment income. Our pre-incentive fee net investment income used to calculate this part of the incentive fee is also included in the amount of our total assets (other than cash and cash equivalents but including assets purchased with borrowed funds) used to calculate the 1.5% base management fee.

Table of Contents

We pay the investment adviser an incentive fee with respect to our pre-incentive fee net investment income in each calendar quarter as follows:

no incentive fee in any calendar quarter in which the pre-incentive fee net investment income does not exceed the hurdle rate:

100% of our pre-incentive fee net investment income with respect to that portion of such pre-incentive fee net investment income, if any, that exceeds the hurdle rate but is less than 2.5% in any calendar quarter. We refer to this portion of our pre-incentive fee net investment income (which exceeds the hurdle rate but is less than 2.5%) as the "catch-up" provision. The catch-up is meant to provide our investment adviser with 20% of the pre-incentive fee net investment income as if a hurdle rate did not apply if this net investment income exceeds 2.5% in any calendar quarter; and

20% of the amount of our pre-incentive fee net investment income, if any, that exceeds 2.50% in any calendar quarter.

These calculations are adjusted for any share issuances or repurchases during the quarter.

The following is a graphical representation of the calculation of the income-related portion of the incentive fee:

Quarterly Incentive Fee Based on Net Investment Income

Pre-incentive fee net investment income (expressed as a percentage of the value of net assets)

Percentage of pre-incentive fee net investment income allocated to income-related portion of incentive fee

These calculations will be appropriately pro rated for any period of less than three months and adjusted for any share issuances or repurchases during the current quarter.

The second part of the incentive fee (the "Capital Gains Fee"), is determined and payable in arrears as of the end of each calendar year (or upon termination of the investment advisory and management agreement, as of the termination date) and is calculated at the end of each applicable year by subtracting (a) the sum of our cumulative aggregate realized capital losses and aggregate unrealized capital depreciation from (b) our cumulative aggregate realized capital gains, in each case calculated from October 8, 2004. If such amount is positive at the end of such year, then the Capital Gains Fee for such year is equal to 20% of such amount, less the aggregate amount of Capital Gains Fees paid in all prior years. If such amount is negative, then there is no Capital Gains Fee for such year.

The cumulative aggregate realized capital gains are calculated as the sum of the differences, if positive, between (a) the net sales price of each investment in our portfolio when sold and (b) the accreted or amortized cost basis of such investment.

The cumulative aggregate realized capital losses are calculated as the sum of the amounts by which (a) the net sales price of each investment in our portfolio when sold is less than (b) the accreted or amortized cost basis of such investment.

Table of Contents

The aggregate unrealized capital depreciation is calculated as the sum of the differences, if negative, between (a) the valuation of each investment in our portfolio as of the applicable Capital Gains Fee calculation date and (b) the accreted or amortized cost basis of such investment.

We defer cash payment of any incentive fee otherwise earned by the investment adviser if during the most recent four full calendar quarter period ending on or prior to the date such payment is to be made the sum of (a) the aggregate distributions to our stockholders and (b) the change in net assets (defined as total assets less indebtedness and before taking into account any incentive fees payable during the period) is less than 8.0% of our net assets at the beginning of such period. These calculations were appropriately pro rated during the first three calendar quarters following October 8, 2004 and are adjusted for any share issuances or repurchases.

Examples of Quarterly Incentive Fee Calculation

Example 1 Income Related Portion of Incentive Fee(1):

Assumptions

Hurdle rate(2) = 2.00% Management fee(3) = 0.375% Other expenses (legal, accounting, custodian, transfer agent, etc.)(4) = 0.20%

- The hypothetical amount of pre-incentive fee net investment income shown is based on a percentage of total net assets. In addition, the example assumes that during the most recent four full calendar quarter period ending on or prior to the date the payment set forth in the example is to be made, the sum of (a) our aggregate distributions to our stockholders and (b) our change in net assets (defined as total assets less indebtedness and before taking into account any incentive fees payable during the period) is at least 8% of our net assets at the beginning of such period (as adjusted for any share issuances or repurchases).
- (2) Represents a quarter of the 8.0% annualized hurdle rate.
- (3) Represents a quarter of the 1.5% annualized management fee.
- (4) Excludes offering expenses.

Alternative 1

Additional Assumptions

Investment income (including interest, dividends, fees, etc.) = 1.25%
Pre-incentive fee net investment income
(investment income (management fee + other expenses)) = 0.675%
Pre-incentive fee net investment income does not exceed the hurdle rate,
therefore there is no incentive fee.

Alternative 2

Additional Assumptions

Investment income (including interest, dividends, fees, etc.) = 2.70%

Pre-incentive fee net investment income

(investment income - (management fee + other expenses)) = 2.125%

Pre-incentive fee net investment income exceeds hurdle rate, therefore there is an incentive fee.

Incentive Fee

- $100\% \times$ "Catch-Up" + the greater of 0% **AND** ($20\% \times$ (pre-incentive fee net investment
 - income 2.50%)
- $= (100\% \times (2.125\% 2.00\%)) + 0\%$
- $= 100\% \times 0.125\%$
- = 0.125%

146

Table of Contents

Alternative 3

Additional Assumptions

```
Investment income (including interest, dividends, fees, etc.) = 3.50%
```

Pre-incentive fee net investment income

(investment income - (management fee + other expenses)) = 2.925%

Pre-incentive fee net investment income exceeds hurdle rate, therefore there is an incentive fee.

```
Incentive Fee = 100% × "Catch-Up" + the greater of 0% AND (20% × (pre-incentive fee net investment income - 2.50%)

= (100% × (2.50% - 2.00%)) + (20% × (2.925% - 2.50%))

= 0.50% + (20% × 0.425%)
```

= 0.50% + 0.085%

= 0.585%

Example 2 Capital Gains Portion of Incentive Fee:

Alternative 1:

Assumptions

Year 1: \$20 million investment made in Company A ("Investment A"), and \$30 million investment made in Company B ("Investment B")

Year 2: Investment A is sold for \$50 million and fair market value ("FMV") of Investment B determined to be \$32 million

Year 3: FMV of Investment B determined to be \$25 million

Year 4: Investment B sold for \$31 million

The capital gains portion of the incentive fee, if any, would be:

Year 1: None (No sales transactions)

Year 2: \$6 million (20% multiplied by \$30 million realized capital gains on sale of Investment A)

Year 3: None; \$5 million (20% multiplied by (\$30 million realized cumulative capital gains less \$5 million cumulative capital depreciation)) less \$6 million (previous Capital Gains Fee paid in Year 2)

Year 4: \$200,000; \$6.2 million (20% multiplied by \$31 million cumulative realized capital gains) less \$6 million (Capital Gains Fee paid in Year 2)

Alternative 2

Assumptions

Year 1: \$20 million investment made in Company A ("Investment A"), \$30 million investment made in Company B ("Investment B") and \$25 million investment made in Company C ("Investment C")

Year 2: Investment A sold for \$50 million, FMV of Investment B determined to be \$25 million and FMV of Investment C determined to be \$25 million

Year 3: FMV of Investment B determined to be \$27 million and Investment C sold for \$30 million

Year 4: FMV of Investment B determined to be \$35 million

Year 5: Investment B sold for \$20 million

The capital gains portion of the incentive fee, if any, would be:

Year 1: None (No sales transactions)

Year 2: \$5 million (20% multiplied by \$25 million (\$30 million realized capital gains on Investment A less \$5 million unrealized capital depreciation on Investment B))

Year 3: \$1.4 million (\$6.4 million (20% multiplied by \$32 million (\$35 million cumulative realized capital gains less \$3 million unrealized capital depreciation)) less \$5 million (Capital Gains Fee paid in Year 2))

Year 4: None (No sales transactions)

Table of Contents

Year 5: None (\$5 million (20% multiplied by \$25 million (cumulative realized capital gains of \$35 million less realized capital losses of \$10 million)) less \$6.4 million (cumulative Capital Gains Fee paid in Year 2 and Year 3))

For the three and six months ended June 30, 2010, we incurred \$11.7 million and \$20.1 million, respectively, in base management fees and \$15.0 million and \$23.1 million, respectively, in incentive management fees related to pre-incentive fee net investment income. For the three and six months ended June 30, 2010, we accrued no incentive management fees related to net realized capital gains. As of June 30, 2010, \$26.7 million was unpaid and included in "management and incentive fees payable" in the accompanying consolidated balance sheet.

For the year ended December 31, 2009, we incurred \$30.4 million in base management fees, \$33.3 million in incentive management fees related to pre-incentive fee net investment income and no incentive management fees related to realized capital gains.

For the year ended December 31, 2008, we incurred \$30.5 million in base management fees, \$31.7 million in incentive management fees related to pre-incentive fee net investment income and no incentive management fees related to realized capital gains.

Payment of our Expenses

The services of all investment professionals and staff of the investment adviser, when and to the extent engaged in providing investment advisory and management services, and the compensation and routine overhead expenses of such personnel allocable to such services, are provided and paid for by Ares Capital Management (not including services provided to any of our portfolio companies like IHAM, pursuant to separate contractual agreements). We bear all other costs and expenses of our operations and transactions, including those relating to: rent; organization; calculation of our net asset value (including the cost and expenses of any independent valuation firm); expenses incurred by Ares Capital Management payable to third parties, including agents, consultants or other advisers, in monitoring our financial and legal affairs and in monitoring our investments and performing due diligence on our prospective portfolio companies; interest payable on indebtedness, if any, incurred to finance our investments; offerings of our common stock and other securities; investment advisory and management fees; administration fees; fees payable to third parties, including agents, consultants or other advisers, relating to, or associated with, evaluating and making investments; transfer agent and custodial fees; registration fees; listing fees; taxes; independent directors' fees and expenses; costs of preparing and filing reports or other documents with the SEC; the costs of any reports, proxy statements or other notices to stockholders, including printing costs; to the extent we are covered by any joint insurance policies, our allocable portion of the insurance premiums for such policies; direct costs and expenses of administration, including auditor and legal costs; and all other expenses incurred by us or Ares Operations in connection with administering our business, such as our allocable portion of overhead under the administration agreement, including our allocable portion of the salary and cost of our officers (including our chief compliance officer, chief financial officer, secretary and treasurer) and their respective staffs (including travel).

Duration, Termination and Amendment

Our board of directors approved the continuation of the investment advisory and management agreement on May 3, 2010. Unless terminated earlier, the investment advisory and management agreement will continue in effect until June 1, 2011 and will renew for successive annual periods thereafter if approved annually by our board of directors or by the affirmative vote of the holders of a majority of our outstanding voting securities, including, in either case, approval by a majority of our directors who are not "interested persons." The investment advisory and management agreement will automatically terminate in the event of its assignment. The investment advisory and management agreement may be terminated by either party without penalty upon 60 days' written notice to the other.

Table of Contents

A discussion regarding the basis for our board of directors' approval of the continuation of the investment advisory and management agreement for 2009 is available in our annual report on Form 10-K for the fiscal year ended December 31, 2009.

Conflicts of interest may arise if our investment adviser seeks to change the terms of our investment advisory and management agreement, including, for example, the amount of the management fee or the incentive fee or other terms for compensation. Any material change to the investment advisory and management agreement must be submitted to stockholders for approval under the Investment Company Act and we may from time to time decide it is appropriate to seek stockholder approval to change the terms of the agreement. See "Risk Factors Risks Relating to Our Business We are dependent upon Ares Capital Management's key personnel for our future success and upon their access to Ares' investment professionals."

Indemnification

The investment advisory and management agreement provides that, absent willful misfeasance, bad faith or gross negligence in the performance of its duties or by reason of the reckless disregard of its duties and obligations, Ares Capital Management, its members and their respective officers, managers, partners, agents, employees, controlling persons, members and any other person or entity affiliated with it are entitled to indemnification from us for any damages, liabilities, costs and expenses (including reasonable attorneys' fees and amounts reasonably paid in settlement) arising from the rendering of Ares Capital Management's services under the investment advisory and management agreement or otherwise as our investment adviser.

Organization of the Investment Adviser

Ares Capital Management is a Delaware limited liability company that is registered as an investment adviser under the Advisers Act. The principal executive offices of Ares Capital Management are located at 2000 Avenue of the Stars, 12th Floor, Los Angeles, California 90067.

ADMINISTRATION AGREEMENT

We are also party to a separate administration agreement with Ares Operations, an affiliate of our investment adviser. Our board of directors approved the continuation of our administration agreement on May 3, 2010, which extended the term of the agreement until June 1, 2011. Pursuant to the administration agreement, Ares Operations furnishes us with office equipment and clerical, bookkeeping and record keeping services at our office facilities. Under the administration agreement, Ares Operations also performs, or oversees the performance of, our required administrative services, which include, among other things, providing assistance in accounting, legal, compliance, operations, technology, and investor relations, being responsible for the financial records that we are required to maintain and preparing reports to our stockholders and reports filed with the SEC. In addition, Ares Operations assists us in determining and publishing our net asset value, oversees the preparation and filing of our tax returns and the printing and dissemination of reports to our stockholders, and generally oversees the payment of our expenses and the performance of administrative and professional services rendered to us by others. Payments under the administration agreement are equal to an amount based upon our allocable portion of Ares Operations' overhead in performing its obligations under the administration agreement, including our allocable portion of the cost of our officers (including our chief compliance officer, chief financial officer, secretary and treasurer) and their respective staffs. The administration agreement may be terminated by either party without penalty upon 60 days' written notice to the other party.

For the three and six months ended June 30, 2010, we incurred \$2.4 million and \$3.6 million, respectively, in administrative fees. As of June 30, 2010, \$2.4 million was unpaid and included in

Table of Contents

"accounts payable and accrued expenses" in the accompanying consolidated balance sheet. For the year ended December 31, 2009, we incurred \$4.0 million in administrative fees under the administration agreement. For the year ended December 31, 2008, we incurred \$2.7 million in administrative fees under the administration agreement. For the year ended December 31, 2007, we incurred \$1.0 million in administrative fees under the administration agreement.

Indemnification

The administration agreement provides that, absent willful misfeasance, bad faith or negligence in the performance of its duties or by reason of the reckless disregard of its duties and obligations, Ares Operations, its members and their respective officers, managers, partners, agents, employees, controlling persons, members and any other person or entity affiliated with it are entitled to indemnification from us for any damages, liabilities, costs and expenses (including reasonable attorneys' fees and amounts reasonably paid in settlement) arising from the rendering of Ares Operations' services under the administration agreement or otherwise as our administrator.

CERTAIN RELATIONSHIPS AND RELATED TRANSACTIONS

We are party to an investment advisory and management agreement with Ares Capital Management, whose sole member is Ares Management, an entity in which certain members of our senior management and our chairman of the board have indirect ownership and financial interests. Certain members of our senior management also serve as principals of other investment managers affiliated with Ares Management that may in the future manage investment funds with investment objectives similar to ours. In addition, certain of our executive officers and directors and the members of the investment committee of our investment adviser, Ares Capital Management, serve or may serve as officers, directors or principals of entities that operate in the same or related line of business as we do or of investment funds managed by our affiliates. Accordingly, we may not be given the opportunity to participate in certain investments made by investment funds managed by advisers affiliated with Ares Management, including Ares Capital Management. However, our investment adviser and other members of Ares intend to allocate investment opportunities in a fair and equitable manner that meets our investment objective and strategies so that we are not disadvantaged in relation to any other client. See "Risk Factors Risks Relating to Our Business There are significant potential conflicts of interest that could impact our investment returns."

Ares Capital Management has committed to defer up to \$15 million in base management and incentive fees for each of the first two years following the Allied Acquisition if certain earnings targets are not met.

Pursuant to the terms of the administration agreement, Ares Operations currently provides us with the administrative services necessary to conduct our day-to-day operations. Ares Management is the sole member of and controls Ares Operations.

Our portfolio company, IHAM, is party to the IHAM administration agreement with Ares Operations, pursuant to which Ares Operations provides IHAM with the facilities and administrative services necessary for the operations of IHAM. Under the IHAM administration agreement, IHAM reimburses Ares Operations for the costs associated with such services, including Ares Operations' allocable portion of overhead and the cost of its officers and respective staff in performing its obligations under the IHAM administration agreement. Prior to entering into the IHAM administration agreement, IHAM was party to a services agreement with Ares Capital Management, pursuant to which Ares Capital Management provided similar services.

We rent office space directly from a third party pursuant to a lease that expires on February 27, 2011. In addition, we have entered into a sublease agreement with Ares Management whereby Ares Management subleases approximately 25% of certain office space for a fixed rent equal to 25% of the basic annual rent payable by us under this lease, plus certain additional costs and expenses. For the years ended December 31, 2009, 2008 and 2007, such amounts payable to us totaled \$0.7 million, \$0.3 million and \$0.3 million, respectively. Further, IHAM reimburses us for a portion of our total rent, plus certain additional costs and expenses, which corresponds to the amount of office space used by IHAM. For the year ended December 31, 2009, such amounts payable to us totaled \$0.4 million. We recently entered into a new office lease pursuant to which we will lease new office facilities from a third party and start to pay rent on the new office space in the first quarter of 2011. We also entered into separate subleases with Ares Management and IHAM, pursuant to which Ares Management and IHAM will sublease approximately 15% and 20%, respectively, of the new office space, for a fixed rent equal to 15% and 20%, respectively, of the basic annual rent payable by us under the new office lease, plus certain additional costs and expenses.

We have also entered into a license agreement with Ares pursuant to which Ares has agreed to grant us a non-exclusive, royalty-free license to use the name "Ares." Under this agreement, we will have a right to use the Ares name for so long as Ares Capital Management remains our investment adviser. Other than with respect to this limited license, we will have no legal right to the "Ares" name.

Table of Contents

This license agreement will remain in effect for so long as the investment advisory and management agreement with Ares Capital Management is in effect and Ares Capital Management remains our investment adviser. Like the investment advisory and management agreement, the license agreement may also be terminated by either party without penalty upon 60 days' written notice to the other.

In connection with our initial public offering, our investment adviser paid to underwriters, on our behalf, an additional sales load of approximately \$2.5 million. This amount accrued interest at a variable rate that adjusted quarterly equal to the three-month LIBOR plus 2% per annum. We repaid this amount in full, plus accrued and unpaid interest, in February 2006.

CONTROL PERSONS AND PRINCIPAL STOCKHOLDERS

To our knowledge, as of September 29, 2010, there were no persons that owned 25% or more of our outstanding voting securities and no person would be deemed to control us, as such term is defined in the Investment Company Act.

The following table sets forth, as of September 29, 2010 (unless otherwise noted), the number of shares of our common stock beneficially owned by each of our current directors and executive officers, all directors and executive officers as a group and certain beneficial owners, according to information furnished to us by such persons or publicly available filings.

Beneficial ownership is determined in accordance with the rules of the SEC and includes voting or investment power with respect to the securities. Ownership information for those persons who beneficially own 5% or more of our shares of common stock is based upon Schedule 13D, Schedule 13G, Form 13F or other filings by such persons with the SEC and other information obtained from such persons. To our knowledge, as of September 29, 2010, there were no persons that owned 5% or more of our shares of common stock.

The address for each of the directors and executive officers is c/o Ares Capital Corporation, 2000 Avenue of the Stars, 12th Floor, Los Angeles, California 90067.

	Amount and Nature of	
	Beneficial	Percent of
Name of Beneficial Owner	Ownership	Class(1)
Directors and Executive Officers:		
Interested Directors		
Michael J. Arougheti	153,679(2)	*
Antony P. Ressler	1,300,000(2)	*
Robert L. Rosen	7,500	*
Bennett Rosenthal	None(2)	
Independent Directors		
Ann Torre Bates	6,513	*
Douglas E. Coltharp	4,500	*
Frank E. O'Bryan	12,400	*
Gregory W. Penske	None	
Eric B. Siegel	22,388	*
Executive Officers Who Are Not Directors		
Joshua M. Bloomstein	None	
Richard S. Davis	72,093	*
Merritt S. Hooper	None	
Daniel F. Nguyen	None	
Karen A. Tallman	25,000	*
Michael D. Weiner	9,302(2)	*
All Directors and Executive Officers as a Group (15 persons)	1,613,375(2)	*

Represents less than 1%.

(1) Based on 192,167,337 shares of common stock outstanding as of September 29, 2010.

Ares Investments Holdings, which is indirectly controlled by APMC, owned 2,859,882 shares of our common stock as of September 29, 2010. Each of the members of APMC (which includes Messrs. Arougheti, Ressler, Rosenthal and Weiner or vehicles controlled by them) disclaims beneficial ownership of all shares of our common stock owned by Ares Investments Holdings, except to the extent of any indirect pecuniary interest therein. The shares of our common stock held by Ares Investments Holdings have been pledged in the ordinary course to secure indebtedness under a credit facility under which Ares Investments Holdings and its parent, Ares Investments, are co-borrowers with Ares Management, an indirect subsidiary of Ares Partners Management Company LLC.

DETERMINATION OF NET ASSET VALUE

The net asset value per share of our outstanding shares of common stock is determined quarterly by dividing the value of total assets minus liabilities by the total number of shares outstanding.

Investments for which market quotations are readily available are typically valued at such market quotations. In order to validate market quotations, we look at a number of factors to determine if the quotations are representative of fair value, including the source and nature of the quotations. Debt and equity securities that are not publicly traded or whose market price is not readily available (*i.e.*, substantially all of our investments) are valued at fair value as determined in good faith by our board of directors, based on the input of our management and audit committee and independent valuation firms that have been engaged at the direction of the board to assist in the valuation of each portfolio investment without a readily available market quotation at least once during a trailing 12-month period. Effective January 1, 2008, the Company adopted ASC 820-10 (previously SFAS No. 157, Fair Value Measurements), which expands the application of fair value accounting for investments (see Note 9 to the consolidated financial statements for the period ended December 31, 2009). ASC 820-10 determines fair value to be the price that would be received for an investment in a current sale, which assumes an orderly transaction between market participants on the measurement date.

The valuation process is conducted at the end of each fiscal quarter, with approximately 50% (based on value) of our valuations of portfolio companies without readily available market quotations subject to review by an independent valuation firm each quarter.

As part of the valuation process, we may take into account the following types of factors, if relevant, in determining the fair value of our investments: the enterprise value of a portfolio company (an estimate of the total fair value of the portfolio company's debt and equity), the nature and realizable value of any collateral, the portfolio company's ability to make payments and its earnings and discounted cash flow, the markets in which the portfolio company does business, a comparison of the portfolio company's securities to publicly traded securities, changes in the interest rate environment and the credit markets generally that may affect the price at which similar investments may be made in the future and other relevant factors. When an external event such as a purchase transaction, public offering or subsequent equity sale occurs, we use the pricing indicated by the external event to corroborate our valuation.

Because there is not a readily available market value for most of the investments in our portfolio, we value substantially all of our portfolio investments at fair value as determined in good faith by our board of directors, based on the input of our management and audit committee and independent valuation firms under a valuation policy and a consistently applied valuation process. Due to the inherent uncertainty of determining the fair value of investments that do not have a readily available market value, the fair value of our investments may fluctuate from period to period. Additionally, the fair value of our investments may differ significantly from the values that would have been used had a ready market existed for such investments and may differ materially from the values that we may ultimately realize. Further, such investments are generally subject to legal and other restrictions on resale or otherwise are less liquid than publicly traded securities. If we were required to liquidate a portfolio investment in a forced or liquidation sale, we may realize significantly less than the value at which we have previously recorded it.

In addition, changes in the market environment and other events that may occur over the life of the investments may cause the gains or losses ultimately realized on these investments to be different than would be realized based on the valuations currently assigned. For example, during 2008 and much of 2009, the state of the economy in the U.S. and abroad had deteriorated. See "Risk Factors" Risks Relating to Our Investments. Price declines and illiquidity in the corporate debt

Table of Contents

markets have adversely affected, and may in the future adversely affect, the fair value of our portfolio investments, reducing our net asset value through increased net unrealized depreciation."

With respect to investments for which market quotations are not readily available, our board of directors undertakes a multi-step valuation process each quarter, as described below:

Our quarterly valuation process begins with each portfolio company or investment being initially valued by the investment professionals responsible for the portfolio investment in conjunction with our portfolio management team.

Preliminary valuations are reviewed and discussed with the entire investment professional and management team, and then valuation recommendations are presented to the board of directors.

The audit committee of our board of directors reviews these preliminary valuations, as well as the input of independent valuation firms with respect to the valuations of approximately 50% (based on value) of our portfolio companies without readily available market quotations.

The board of directors discusses valuations and determines the fair value of each investment in our portfolio without a readily available market quotation in good faith based on the input of our management and audit committee and independent valuation firms.

DIVIDEND REINVESTMENT PLAN

We have adopted a dividend reinvestment plan that provides for reinvestment of any distributions we declare in cash on behalf of our stockholders, unless a stockholder elects to receive cash as provided below. As a result, if our board of directors authorizes, and we declare, a cash dividend, then our stockholders who have not "opted out" of our dividend reinvestment plan will have their cash dividends automatically reinvested in additional shares of our common stock, rather than receiving the cash dividends.

No action is required on the part of a registered stockholder to have their cash dividend reinvested in shares of our common stock. A registered stockholder may elect to receive an entire cash dividend in cash by notifying Computershare Trust Company, N.A., the plan administrator and an affiliate of our transfer agent and registrar, in writing so that such notice is received by the plan administrator no later than the record date fixed by the board of directors for dividends to stockholders. The plan administrator will set up an account for shares acquired through the dividend reinvestment plan for each stockholder who has not elected to receive dividends in cash and hold such shares in non-certificated form. Upon request by a stockholder participating in the dividend reinvestment plan, received in writing no later than 10 days prior to the record date, the plan administrator will, instead of crediting fractional shares to the participant's account, issue a check for any fractional share.

Those stockholders whose shares are held by a broker or other financial intermediary may receive dividends in cash by notifying their broker or other financial intermediary of their election.

While we generally use primarily newly issued shares to implement the dividend reinvestment plan (especially if our shares are trading at a premium to net asset value), we may purchase shares in the open market in connection with our obligations under the dividend reinvestment plan. In particular, if our shares are trading at a significant enough discount to net asset value and we are otherwise permitted under applicable law to purchase such shares, we intend to purchase shares in the open market in connection with our obligations under our dividend reinvestment plan. The number of shares to be issued to a stockholder is determined by dividing the total dollar amount of the dividend payable to such stockholder by the market price per share of our common stock at the close of regular trading on The NASDAQ Global Select Market on the valuation date fixed by the board of directors for such dividend. Market price per share on that date will be the closing price for such shares on The NASDAQ Global Select Market or, if no sale is reported for such day, at the average of their reported bid and asked prices. The number of shares of our common stock to be outstanding after giving effect to payment of the dividend cannot be established until the value per share at which additional shares will be issued has been determined and elections of our stockholders have been tabulated.

There are no brokerage charges or other charges to stockholders who participate in the dividend reinvestment plan. The plan administrator's fees under the plan are paid by us. If a participant elects by notice to the plan administrator in advance of termination to have the plan administrator sell part or all of the shares held by the plan administrator in the participant's account and remit the proceeds to the participant, the plan administrator is authorized to deduct a \$15 transaction fee plus a \$0.12 per share fee from the proceeds.

Stockholders whose cash dividends are reinvested in shares of our common stock are subject to the same U.S. federal, state and local tax consequences as are stockholders who elect to receive their dividends in cash. A stockholder's basis for determining gain or loss upon the sale of stock received in a dividend from us will be equal to the total dollar amount of the dividend payable to the stockholder. Any stock received on reinvestment of a cash dividend will have a new holding period for tax purposes commencing on the day following the day on which the shares are credited to the U.S. stockholder's account.

Table of Contents

Participants may terminate their accounts under the dividend reinvestment plan by notifying the plan administrator via its website at *www.computershare.com/investor*, by filling out the transaction request form located at bottom of their statement and sending it to the plan administrator at P.O Box 43078, Providence, RI 02940-3078 or by calling the plan administrator's hotline at 1-800-426-5523.

The dividend reinvestment plan may be terminated by us upon notice in writing mailed to each participant at least 30 days prior to any record date for the payment of any dividend by us. All correspondence concerning the dividend reinvestment plan should be directed to the plan administrator via the Internet at *www.computershare.com/investor*, by mail at P.O Box 43078, Providence, RI 02940-3078 or by telephone at 1-800-426-5523.

Additional information about the dividend reinvestment plan may be obtained by contacting the plan administrator via the Internet at *www.computershare.com/investor*, by mail at P.O Box 43078, Providence, RI 02940-3078 or by telephone at 1-800-426-5523.

CERTAIN MATERIAL U.S. FEDERAL INCOME TAX CONSIDERATIONS

The following discussion is a general summary of certain material U.S. federal income tax considerations applicable to us and to an investment in shares of our preferred stock or common stock. This summary does not purport to be a complete description of the income tax considerations applicable to such an investment. For example, we have not described tax consequences that we assume to be generally known by investors or certain considerations that may be relevant to certain types of holders subject to special treatment under U.S. federal income tax laws, including stockholders subject to the alternative minimum tax, tax-exempt organizations, insurance companies, dealers in securities, pension plans and trusts, and financial institutions. This summary assumes that investors hold our preferred stock or common stock as capital assets (within the meaning of the Code). The discussion is based upon the Code, temporary and final U.S. Treasury regulations, and administrative and judicial interpretations, each as of the date of this prospectus and all of which are subject to change, possibly retroactively, which could affect the continuing validity of this discussion. We have not sought and will not seek any ruling from the Internal Revenue Service (the "IRS") regarding the offerings pursuant to this prospectus and any accompanying prospectus supplement. This summary does not discuss any aspects of U.S. estate or gift tax or foreign, state or local tax. It does not discuss the special treatment under U.S. federal income tax laws that could result if we invested in tax-exempt securities or certain other investment assets. It also does not discuss the tax aspects of common or preferred stock sold in units with the other securities being registered.

This summary does not discuss the consequences of an investment in our subscription rights, debt securities or warrants representing rights to purchase shares of our preferred stock, common stock or debt securities or as units in combination with such securities. The U.S. federal income tax consequences of such an investment will be discussed in a relevant prospectus supplement. In addition, we may issue preferred stock with terms resulting in U.S. federal income taxation of holders with respect to such preferred stock in a manner different from as set forth in this summary. In such instances, such differences will be discussed in a relevant prospectus supplement.

A "U.S. stockholder" is a beneficial owner of shares of our preferred stock or common stock that is for U.S. federal income tax purposes:

a citizen or individual resident of the United States;

a corporation, or other entity treated as a corporation for U.S. federal income tax purposes, created or organized in or under the laws of the United States or any state thereof or the District of Columbia;

a trust, if a court within the United States has primary supervision over its administration and one or more U.S. persons have the authority to control all of its substantial decisions, or the trust has a valid election in effect under applicable U.S. Treasury regulations to be treated as a U.S. person; or

an estate, the income of which is subject to U.S. federal income taxation regardless of its source.

A "non-U.S. stockholder" is a beneficial owner of shares of our preferred stock or common stock that is not a U.S. stockholder, nor a partnership for U.S. federal income tax purposes.

If a partnership (including an entity treated as a partnership for U.S. federal income tax purposes) holds shares of our preferred stock or common stock, the tax treatment of a partner in the partnership will generally depend upon the status of the partner and the activities of the partnership. A prospective stockholder that is a partnership holding shares of our preferred stock or common stock or a partner of such a partnership should consult his, her or its tax advisers with respect to the purchase, ownership and disposition of shares of our preferred stock or common stock.

Table of Contents

Tax matters are very complicated and the tax consequences to an investor of an investment in our shares will depend on the facts of his, her or its particular situation. We encourage investors to consult their own tax advisers regarding the specific consequences of such an investment, including tax reporting requirements, the applicability of U.S. federal, state, local and foreign tax laws, eligibility for the benefits of any applicable tax treaty and the effect of any possible changes in the tax laws.

ELECTION TO BE TAXED AS A RIC

As a BDC, we have elected to be treated as a RIC under Subchapter M of the Code. As a RIC, we generally will not pay corporate-level U.S. federal income taxes on any ordinary income or capital gains that we distribute to our stockholders as dividends. To qualify as a RIC, we must, among other things, meet certain income source and asset diversification requirements (as described below). In addition, we must distribute to our stockholders, for each taxable year, generally an amount equal to at least 90% of our "investment company taxable income," as defined by the Code (the "Annual Distribution Requirement"). See "Risk Factors" Risks Relating to Our Business We may be subject to certain corporate-level taxes regardless of whether we continue to qualify as a RIC."

TAXATION AS A RIC

If we:

qualify as a RIC; and

satisfy the Annual Distribution Requirement;

then we will not be subject to U.S. federal income tax on the portion of our investment company taxable income and net capital gain (generally, net long-term capital gain in excess of net short-term capital loss) we distribute (or are deemed to distribute) to stockholders. We will be subject to U.S. federal income tax at the regular corporate rates on any income or capital gain not distributed (or deemed distributed) to our stockholders.

We will be subject to a 4% nondeductible U.S. federal excise tax on certain undistributed income unless we distribute in a timely manner an amount at least equal to the sum of (1) 98% of our ordinary income for each calendar year, (2) 98% of our capital gain net income for the one-year period ending October 31 in that calendar year and (3) any income recognized, but not distributed, in preceding years (collectively, the "Excise Tax Avoidance Requirement"). We have in the past, and can be expected to pay in the future, such excise tax on a portion of our income.

To qualify as a RIC for U.S. federal income tax purposes, we generally must, among other things:

qualify to be treated as a BDC at all times during each taxable year;

derive in each taxable year at least 90% of our gross income from (a) dividends, interest, payments with respect to certain securities loans, gains from the sale of stock or other securities or other income derived with respect to our business of investing in such stock or securities or (b) net income derived from an interest in a "qualified publicly traded partnership, or "QPTP" (collectively, the "90% Income Test"); and

diversify our holdings so that at the end of each quarter of the taxable year:

at least 50% of the value of our assets consists of cash, cash equivalents, U.S. Government securities, securities of other RICs and other securities that, with respect to any issuer, do not represent more than 5% of the value of our assets or more than 10% of the outstanding voting securities of the issuer; and

Table of Contents

no more than 25% of the value of our assets is invested in the securities, other than U.S. Government securities or securities of other RICs, of (i) one issuer, (ii) two or more issuers that are controlled, as determined under applicable tax rules, by us and that are engaged in the same or similar or related trades or businesses or (iii) securities of one or more QPTPs (collectively, the "Diversification Tests").

We may be required to recognize taxable income in circumstances in which we do not receive cash, such as income from hedging or foreign currency transactions. For example, if we hold debt obligations that are treated under applicable tax rules as having original issue discount (such as debt instruments with payment-in-kind interest or, in certain cases, increasing interest rates or issued with warrants), we must include in income each year a portion of the original issue discount that accrues over the life of the obligation, regardless of whether cash representing such income is received by us in the same taxable year. Because any original issue discount or other amounts accrued will be included in our investment company taxable income for the year of accrual, we may be required to make a distribution to our stockholders in order to satisfy the Annual Distribution Requirement and the Excise Tax Avoidance Requirement, even though we will not have received any corresponding cash amount.

Furthermore, a portfolio company in which we invest may face financial difficulty that requires us to work-out, modify or otherwise restructure our investment in the portfolio company. Any such restructuring may result in unusable capital losses and future non-cash income. Any such restructuring may also result in our recognition of a substantial amount of non-qualifying income for purposes of the 90% Income Test, such as cancellation of indebtedness income in connection with the work-out of a leveraged investment or the receipt of other non-qualifying income.

In addition, certain of our investment practices may be subject to special and complex U.S. federal income tax provisions that may, among other things, (a) disallow, suspend or otherwise limit the allowance of certain losses or deductions, (b) convert lower taxed long-term capital gain into higher taxed short-term capital gain or ordinary income, (c) convert an ordinary loss or a deduction into a capital loss (the deductibility of which is more limited), (d) adversely affect the time as to when a purchase or sale of stock or securities is deemed to occur and (e) adversely alter the characterization of certain complex financial transactions. We will monitor our transactions and may make certain tax elections in order to mitigate the effect of these provisions.

Gain or loss recognized by us from warrants acquired by us as well as any loss attributable to the lapse of such warrants generally will be treated as capital gain or loss. Such gain or loss generally will be long-term or short-term, depending on how long we held a particular warrant.

Our investment in non-U.S. securities may be subject to non-U.S. income, withholding and other taxes. In that case, our yield on those securities would be decreased. Stockholders will generally not be entitled to claim a credit or deduction with respect to non-U.S. taxes paid by us.

If we purchase shares in a "passive foreign investment company" (a "PFIC"), we may be subject to U.S. federal income tax on a portion of any "excess distribution" or gain from the disposition of such shares even if such income is distributed as a taxable dividend by us to our stockholders. Additional charges in the nature of interest may be imposed on us in respect of deferred taxes arising from such distributions or gains. If we invest in a PFIC and elect to treat the PFIC as a "qualified electing fund" under the Code (a "QEF"), in lieu of the foregoing requirements, we will be required to include in income each year a portion of the ordinary earnings and net capital gain of the QEF, even if such income is not distributed to us. Alternatively, we can elect to mark-to-market at the end of each taxable year our shares in a PFIC; in this case, we will recognize as ordinary income any increase in the value of such shares, and as ordinary loss any decrease in such value to the extent it does not exceed prior increases included in income. Under either election, we may be required to recognize in a year income in excess of our distributions from PFICs and our proceeds from dispositions of PFIC stock

Table of Contents

during that year, and such income will nevertheless be subject to the Annual Distribution Requirement and will be taken into account for purposes of the 4% excise tax.

Under Section 988 of the Code, gains or losses attributable to fluctuations in exchange rates between the time we accrue income, expenses or other liabilities denominated in a foreign currency and the time we actually collect such income or pay such expenses or liabilities are generally treated as ordinary income or loss. Similarly, gains or losses on foreign currency forward contracts and the disposition of debt denominated in a foreign currency, to the extent attributable to fluctuations in exchange rates between the acquisition and disposition dates, are also treated as ordinary income or loss.

If we borrow money, we may be prevented by loan covenants from declaring and paying dividends in certain circumstances. Limits on our payment of dividends may prevent us from meeting the Annual Distribution Requirement, and may, therefore, jeopardize our qualification for taxation as a RIC, or subject us to the 4% excise tax.

Even if we are authorized to borrow funds and to sell assets in order to satisfy distribution requirements, under the Investment Company Act, we are not permitted to make distributions to our stockholders while our debt obligations and senior securities are outstanding unless certain "asset coverage" tests are met. This may also jeopardize our qualification for taxation as a RIC or subject us to the 4% excise tax.

Moreover, our ability to dispose of assets to meet our distribution requirements may be limited by (1) the illiquid nature of our portfolio and (2) other requirements relating to our status as a RIC, including the Diversification Tests. If we dispose of assets to meet the Annual Distribution Requirement, the Diversification Tests, or the Excise Tax Avoidance Requirement, we may make such dispositions at times that, from an investment standpoint, are not advantageous.

Some of the income and fees that we recognize, such as management fees or income recognized in a work-out or restructuring of a portfolio investment, may not satisfy the 90% Income Test. In order to ensure that such income and fees do not disqualify us as a RIC for a failure to satisfy the 90% Income Test, we may be required to recognize such income and fees through one or more entities treated as U.S. corporations for U.S. federal income tax purposes. While we would expect that recognizing such income through such corporations will assist us in satisfying the 90% Income Test, no assurance can be given that this structure will be respected for U.S. federal income tax purposes, which could result in our disqualification as a RIC. Even if the structure is respected, such corporations will be required to pay U.S. corporate income tax on their earnings, which ultimately will reduce the yield on such income and fees.

If we fail to satisfy the Annual Distribution Requirement or otherwise fail to qualify as a RIC in any taxable year, we will be subject to tax in that year on all of our taxable income, regardless of whether we make any distributions to our stockholders. In that case, all of our income will be subject to corporate-level U.S. federal income tax, reducing the amount available to be distributed to our stockholders. In contrast, assuming we qualify as a RIC, our corporate-level U.S. federal income tax should be substantially reduced or eliminated. See "Election to be Taxed as a RIC" above and "Risk Factors" Risks Relating to Our Business. We may be subject to certain corporate-level taxes regardless of whether we continue to qualify as a RIC."

Capital Loss Carry-Forwards and Unrealized Losses

As a RIC, we are permitted to carry forward a net capital loss from any year to offset our capital gain, if any, realized during the eight years following the year of the loss. A capital loss carryforward is treated as a short-term capital loss in the year to which it is carried. If future capital gain is offset by carried-forward capital losses, such future capital gain is not subject to fund-level U.S.

Table of Contents

federal income tax, regardless of whether they are distributed to stockholders. Accordingly, we do not expect to distribute any such offsetting capital gain. A RIC cannot carry back or carry forward any net operating losses.

It is expected that transactions we have undertaken, including the Allied Acquisition, have resulted in a limitation on our ability to use both our own and Allied Capital's capital loss carryforwards and, potentially, to use unrealized capital losses inherent in the tax basis of our own pre-acquisition assets and Allied Capital's assets we acquired. These limitations, imposed by Section 382 of the Code, are imposed on an annual basis. Losses in excess of the limitation may be carried forward, subject to the overall eight-year limitation. The Section 382 limitation applied to our and Allied Capital's losses generally will equal the product of the net asset value of each corporation immediately prior to the Allied Acquisition, respectively, and the "long-term tax-exempt rate," published by the IRS, in effect at such time. As of April 2010, the month during which the Allied Acquisition was consummated, the long-term tax-exempt rate was 4.03%. Additionally, under Section 384 of the Code, we may also be prohibited from using Allied Capital's loss carryforwards and unrealized losses against any of our unrealized gains at the time of the Allied Acquisition, to the extent such gains are realized within five years following the Allied Acquisition. While our ability to utilize losses in the future depends upon a variety of factors that cannot be known in advance, because capital loss carryforwards generally expire eight taxable years following recognition, substantially all of our and Allied Capital's losses may become permanently unavailable. Future transactions we enter into may further limit our ability to utilize losses.

As of June 30, 2010, for U.S. federal income tax purposes, we had capital loss carryforwards of approximately \$170 million and net unrealized losses of approximately \$1.5 billion.

Finally, in addition to the other limitations on the use of losses, pursuant to Section 381 of the Code, only a portion of our capital gain net income for the taxable year of the Allied Acquisition (disregarding capital loss carryforwards) can be reduced by Allied Capital's capital loss carryforwards (as otherwise limited under Sections 382 and 384 of the Code, as described above), with such portion equal to the total capital gain net income for such taxable year multiplied by the fraction of the taxable year that remains following the Allied Acquisition.

TAXATION OF U.S. STOCKHOLDERS

Whether an investment in the shares of our preferred stock or common stock is appropriate for a U.S. stockholder will depend upon that person's particular circumstances. An investment in the shares of our preferred stock or common stock by a U.S. stockholder may have adverse tax consequences. The following summary generally describes certain U.S. federal income tax consequences of an investment in shares of our preferred stock and common stock by taxable U.S. stockholders and not by U.S. stockholders that are generally exempt from U.S. federal income taxation. U.S. stockholders should consult their own tax advisors before investing in shares of our preferred stock or common stock.

Distributions by us generally are taxable to U.S. stockholders as ordinary income or long-term capital gain. Distributions of our investment company taxable income (which is, generally, our ordinary income excluding net capital gain) will be taxable as ordinary income to U.S. stockholders (under current law, taxed at a maximum rate of 35% for taxable years beginning before January 1, 2011, and increasing to 39.5% thereafter) to the extent of our current and accumulated earnings and profits, whether paid in cash or reinvested in additional shares of our common stock. Distributions of our net capital gain (which is generally our net long-term capital gain in excess of net short-term capital loss) properly designated by us as "capital gain dividends" will be taxable to a U.S. stockholder as long-term capital gain (under current law, taxed at a maximum rate of 15% for taxable years beginning before January 1, 2011, and increasing to 28%, thereafter) in the case of individuals, trusts or estates. This is

Table of Contents

true regardless of the U.S. stockholder's holding period for his, her or its preferred stock or common stock and regardless of whether the dividend is paid in cash or reinvested in additional common stock. Distributions in excess of our earnings and profits first will reduce a U.S. stockholder's adjusted tax basis in such stockholder's preferred stock or common stock and, after the adjusted basis is reduced to zero, will constitute capital gain to such U.S. stockholder. We have made distributions in excess of our earnings and profits and expect to continue to do so in the future.

A portion of our ordinary income dividends, but not capital gain dividends, paid to corporate U.S. stockholders may, if certain conditions are met, qualify for the 70% dividends received deduction to the extent that we have received dividends from certain corporations during the taxable year. We expect only a small portion of our dividends to qualify for this deduction.

In general, for taxable years beginning before January 1, 2011, "qualified dividend income" realized by non-corporate U.S. stockholders is taxable at the same rate as net capital gain. Generally, qualified dividend income is dividend income attributable to certain U.S. and foreign corporations, as long as certain holding period requirements as met. After this date, all dividend income generally will be taxed at the same rate as ordinary income. As long as certain requirements are met, our dividends paid to non-corporate U.S. stockholders attributable to qualified dividend income can be treated by such U.S. stockholders as qualified dividend income. Only a small portion of our dividends may be treated as qualified dividend income.

Although we currently intend to distribute any of our net capital gain at least annually, we may in the future decide to retain some or all of our net capital gain, but designate the retained amount as a "deemed distribution." In that case, among other consequences, we will pay tax on the retained amount, each U.S. stockholder will be required to include his, her or its share of the deemed distribution in income as if it had been actually distributed to the U.S. stockholder, and the U.S. stockholder will be entitled to claim a credit equal to his, her or its allocable share of the tax paid thereon by us. The amount of the deemed distribution net of such tax will be added to the U.S. stockholder's tax basis for his, her or its preferred stock or common stock.

Since we expect to pay tax on any retained net capital gain at our regular corporate tax rate, and since that rate currently is in excess of the maximum rate currently payable by individuals on net capital gain, the amount of tax that individual stockholders will be treated as having paid and for which they will receive a credit would exceed the tax they owe on the retained net capital gain. Such excess generally may be claimed as a credit against the U.S. stockholder's other U.S. federal income tax obligations or may be refunded to the extent it exceeds a stockholder's liability for U.S. federal income tax. A U.S. stockholder that is not subject to U.S. federal income tax or otherwise is not required to file a U.S. federal income tax return would be required to file a U.S. federal income tax return on the appropriate form in order to claim a refund for the taxes we paid. In order to utilize the deemed distribution approach, we must provide written notice to our stockholders prior to the expiration of 60 days after the close of the relevant taxable year. We cannot treat any of our investment company taxable income as a "deemed distribution."

We will be subject to the alternative minimum tax, also referred to as "AMT," but any items that are treated differently for AMT purposes must be apportioned between us and our stockholders and this may affect U.S. stockholders' AMT liabilities. Although regulations explaining the precise method of apportionment have not yet been issued, such items will generally be apportioned in the same proportion that dividends paid to each stockholder bear to our taxable income (determined without regard to the dividends paid deduction), unless a different method for a particular item is warranted under the circumstances.

For purposes of determining (1) whether the Annual Distribution Requirement is satisfied for any year and (2) the amount of dividends paid for that year, we may, under certain circumstances, elect to treat a dividend that is paid during the following taxable year as if it had been paid during the

Table of Contents

taxable year in question. If we make such an election, the U.S. stockholder will still be treated as receiving the dividend in the taxable year in which the distribution is made. However, any dividend declared by us in October, November or December of any calendar year, payable to stockholders of record on a specified date in such a month and actually paid during January of the following year, will be treated as if it had been received by our U.S. stockholders on December 31 of the year in which the dividend was declared.

We have the ability to declare a large portion of a dividend in shares of our stock. As long as a portion of such dividend is paid in cash (which portion can be as low as 10% for our taxable years ending on or before December 31, 2011) and certain requirements are met, the entire distribution will be treated as a dividend for U.S. federal income tax purposes. As a result, our stockholders will be taxed on 100% of the dividend in the same manner as a cash dividend, even though most of the dividend was paid in shares of our stock. In general, any dividend on shares of our preferred stock will be taxable as a dividend, regardless of whether any portion is paid in stock.

If an investor purchases shares of our preferred stock or common stock shortly before the record date of a distribution, the price of the shares will include the value of the distribution and the investor will be subject to tax on the distribution even though it represents a return of his, her or its investment. We have built-up or have the potential to build up large amounts of unrealized gain which, when realized and distributed, could have the effect of a taxable return of capital to stockholders.

A U.S. stockholder generally will recognize taxable gain or loss if the U.S. stockholder sells or otherwise disposes of his, her or its shares of our preferred stock or common stock. The amount of gain or loss will be measured by the difference between such stockholder's adjusted tax basis in the stock sold and the amount of the proceeds received in exchange. Any gain arising from such sale or disposition generally will be treated as long-term capital gain or loss if the stockholder has held his, her or its shares for more than one year. Otherwise, it would be classified as short-term capital gain or loss. However, any capital loss arising from the sale or disposition of shares of our preferred stock or common stock held for six months or less will be treated as long-term capital loss to the extent of the amount of capital gain dividends received, or undistributed capital gain deemed received, with respect to such shares. In addition, all or a portion of any loss recognized upon a disposition of shares of our preferred stock or common stock may be disallowed if substantially identical stock or securities are purchased (whether through reinvestment of distributions or otherwise) within 30 days before or after the disposition.

For taxable years beginning before January 1, 2011, in general, U.S. stockholders that are individuals, trusts or estates are subject to a maximum U.S. federal income tax rate of 15% on their net capital gain (generally, the excess of net long-term capital gain over net short-term capital loss for a taxable year, including a long-term capital gain derived from an investment in our shares). Such rate is lower than the maximum rate on ordinary income currently payable by individuals. Corporate U.S. stockholders currently are subject to U.S. federal income tax on net capital gain at the maximum 35% rate that also applies to ordinary income. Non-corporate U.S. stockholders with net capital losses for a year (i.e., capital loss in excess of capital gain) generally may deduct up to \$3,000 of such losses against their ordinary income each year; any net capital losses of a non-corporate U.S. stockholder in excess of \$3,000 generally may be carried forward and used in subsequent years as provided in the Code. Corporate stockholders generally may not deduct any net capital losses for a year, but may carry back such losses for three years or carry forward such losses for five years.

We will send to each of our U.S. stockholders, after the end of each calendar year, a notice providing, on a per share and per distribution basis, the amounts includible in such U.S. stockholder's taxable income for such year as ordinary income and as long-term capital gain. In addition, the U.S. federal tax status of each year's distributions generally will be reported to the IRS (including the

Table of Contents

amount of dividends, if any, eligible for the 15% maximum rate). Distributions may also be subject to additional state, local and foreign taxes depending on a U.S. stockholder's particular situation.

Under recently enacted legislation, for taxable years beginning after December 31, 2012, non-corporate U.S. stockholders generally will be subject to a 3.8% tax on their "net investment income," which ordinarily includes taxable distributions from us and taxable gain on the disposition of our preferred stock or common stock.

We may be required to withhold U.S. federal income tax ("backup withholding"), currently at a rate of 28%, from all taxable distributions to any non-corporate U.S. stockholder (1) who fails to furnish us with a correct taxpayer identification number or a certificate that such stockholder is exempt from backup withholding or (2) with respect to whom the IRS notifies us that such stockholder has failed to properly report certain interest and dividend income to the IRS and to respond to notices to that effect. An individual's taxpayer identification number is his or her social security number. Any amount withheld under backup withholding is allowed as a credit against the U.S. stockholder's U.S. federal income tax liability and may entitle such stockholder to a refund, provided that proper information is timely provided to the IRS. The rate of backup withholding is set to increase to 36% for amounts distributed or paid after December 31, 2010.

For taxable years beginning after December 31, 2012, a U.S. withholding tax at a 30% rate will be imposed on dividends and proceeds of sale in respect of our preferred stock and common stock received by U.S. stockholders who own their stock through foreign accounts or foreign intermediaries if certain disclosure requirements related to U.S. accounts or ownership are not satisfied. We will not pay any additional amounts in respect to any amounts withheld.

Under U.S. Treasury regulations, if a stockholder recognizes a loss with respect to shares of \$2 million or more for a non-corporate stockholder or \$10 million or more for a corporate stockholder in any single taxable year (or a greater loss over a combination of years), the stockholder must file with the IRS a disclosure statement on Form 8886. Direct stockholders of portfolio securities in many cases are excepted from this reporting requirement, but under current guidance, stockholders of a RIC are not excepted. Future guidance may extend the current exception from this reporting requirement to stockholders of most or all RICs. The fact that a loss is reportable under these regulations does not affect the legal determination of whether the taxpayer's treatment of the loss is proper. Significant monetary penalties apply to a failure to comply with this reporting requirement. States may also have a similar reporting requirement. Stockholders should consult their own tax advisors to determine the applicability of these regulations in light of their individual circumstances.

TAXATION OF NON-U.S. STOCKHOLDERS

Whether an investment in shares of our preferred stock or common stock is appropriate for a non-U.S. stockholder will depend upon that person's particular circumstances. An investment in shares of our preferred stock or common stock by a non-U.S. stockholder may have adverse tax consequences and, accordingly, may not be appropriate for a non-U.S. stockholder. Non-U.S. stockholders should consult their own tax advisors before investing in our preferred stock or common stock.

Distributions of our investment company taxable income to non-U.S. stockholders will be subject to withholding of U.S. federal income tax at a 30% rate (or such lower rate as is provided by an applicable income tax treaty) to the extent of our current and accumulated earnings and profits unless an exception applies. If the distributions are effectively connected with a U.S. trade or business of the non-U.S. stockholder, or, if an income tax treaty applies, are attributable to a permanent establishment in the United States of the non-U.S. stockholder, distributions will be subject to U.S. federal income tax at the rates applicable to U.S. persons. In that case, we will not be required to withhold U.S. federal income tax if the non-U.S. stockholder complies with applicable certification and

Table of Contents

disclosure requirements. Special certification requirements apply to a non-U.S. stockholder that is a foreign trust and such entities are urged to consult their own tax advisors.

Actual or deemed distributions of our net capital gain (which is generally our net long-term capital gain in excess of net short-term capital loss) to a non-U.S. stockholder, and gains recognized by a non-U.S. stockholder upon the sale of our preferred stock or common stock, will not be subject to withholding of U.S. federal income tax and generally will not be subject to U.S. federal income tax (a) unless the distributions or gains, as the case may be, are effectively connected with a U.S. trade or business of the non-U.S. stockholder and, if an income tax treaty applies, are attributable to a permanent establishment maintained by the non-U.S. stockholder in the United States or (b) the non-U.S. stockholder is an individual, has been present in the United States for 183 days or more during the taxable year, and certain other conditions are satisfied.

If we distribute our net capital gain in the form of deemed rather than actual distributions (which we may do in the future), a non-U.S. stockholder will be entitled to a U.S. federal income tax credit or tax refund equal to the non-U.S. stockholder's allocable share of the tax we pay on the capital gain deemed to have been distributed. In order to obtain the refund, the non-U.S. stockholder must obtain a U.S. taxpayer identification number and file a U.S. federal income tax return even if the non-U.S. stockholder would not otherwise be required to obtain a U.S. taxpayer identification number or file a U.S. federal income tax return. For a corporate non-U.S. stockholder, distributions (both actual and deemed), and gains recognized upon the sale of our preferred stock or common stock that are effectively connected with a U.S. trade or business may, under certain circumstances, be subject to an additional "branch profits tax" at a 30% rate (or at a lower rate if provided for by an applicable income tax treaty).

We have the ability to declare a large portion of a dividend in shares of our stock. As long as a portion of such dividend is paid in cash (which portion can be as low as 10% for our taxable years ending on or before December 31, 2011) and certain requirements are met, the entire distribution will be treated as a dividend for U.S. federal income tax purposes. As a result, our non-U.S. stockholders will be taxed on 100% of the dividend in the same manner as a cash dividend, even though most of the dividend was paid in shares of our stock. In general, any dividend on shares of our preferred stock will be taxable as a dividend, regardless of whether any portion is paid in stock.

A non-U.S. stockholder who is a non-resident alien individual, and who is otherwise subject to withholding of U.S. federal income tax, may be subject to information reporting and backup withholding of U.S. federal income tax on dividends unless the non-U.S. stockholder provides us or the dividend paying agent with an IRS Form W-8BEN (or an acceptable substitute form) or otherwise meets documentary evidence requirements for establishing that it is a non-U.S. stockholder or otherwise establishes an exemption from backup withholding.

With respect to payments made after December 31, 2012, a withholding tax of 30% will be imposed on dividends from, and the gross proceeds of a disposition of, our preferred stock or common stock paid to certain foreign entities unless various information reporting requirements are satisfied. Such withholding tax will generally apply to non-U.S. financial institutions, which is generally defined for this purpose as any non-U.S. entity that (i) accepts deposits in the ordinary course of a banking or similar business, (ii) is engaged in the business of holding financial assets for the account of others, or (iii) is engaged or holds itself out as being engaged primarily in the business of investing, reinvesting, or trading in securities, partnership interests, commodities, or any interest in such assets. Non-U.S. stockholders are encouraged to consult their tax advisors regarding the implications of this legislation on their investment in our common stock.

Table of Contents

FAILURE TO QUALIFY AS A RIC

If we were unable to qualify for treatment as a RIC, we would be subject to tax on all of our taxable income at regular corporate rates. We would not be able to deduct distributions to stockholders nor would we be required to make distributions for tax purposes. Distributions would generally be taxable to our stockholders as ordinary dividend income eligible for the 15% maximum rate (for taxable years beginning before January 1, 2011) to the extent of our current and accumulated earnings and profits. Subject to certain limitations under the Code, corporate U.S. stockholders would be eligible for the dividends-received deduction. Distributions in excess of our current and accumulated earnings and profits would be treated first as a return of capital to the extent of the stockholder's tax basis, and any remaining distributions would be treated as a capital gain. If we were to fail to meet the RIC requirements for more than two consecutive years and then to seek to requalify as a RIC, we would be required to recognize gain to the extent of any unrealized appreciation in our assets unless we made a special election to pay corporate-level tax on any such unrealized appreciation recognized during the succeeding 10-year period.

POSSIBLE LEGISLATIVE OR OTHER ACTIONS AFFECTING TAX CONSIDERATIONS

Prospective investors should recognize that the present U.S. federal income tax treatment of an investment in us may be modified by legislative, judicial or administrative action at any time, and that any such action may affect investments and commitments previously made. The rules dealing with U.S. federal income taxation are constantly under review by persons involved in the legislative process and by the IRS and the U.S. Treasury Department, resulting in revisions of regulations and revised interpretations of established concepts as well as statutory changes. For example, legislation has been introduced that would renew exemptions, under certain conditions, for distributions to non-U.S. stockholders attributable to our net interest income and net short-term capital gain. Revisions in U.S. federal tax laws and interpretations thereof could adversely affect the tax consequences of an investment in us.

Table of Contents

DESCRIPTION OF SECURITIES

This prospectus contains a summary of the common stock, preferred stock, subscription rights, debt securities and warrants. These summaries are not meant to be a complete description of each security. However, this prospectus and the accompanying prospectus supplement will contain the material terms and conditions for each security.

Any of the securities described herein and in a prospectus supplement may be issued separately or as part of a unit consisting of two or more securities, which may or may not be separable from one another.

DESCRIPTION OF OUR CAPITAL STOCK

The following description is based on relevant portions of the Maryland General Corporation Law and on our charter and bylaws. This summary is not necessarily complete, and we refer you to the Maryland General Corporation Law and our charter and bylaws for a more detailed description of the provisions summarized below.

STOCK

Our authorized stock consists of 300,000,000,000 shares of stock, par value \$0.001 per share, all of which are currently designated as common stock. Our common stock trades on The NASDAQ Global Select Market under the symbol "ARCC." On September 30, 2010, the last reported sales price of our common stock on The NASDAQ Global Select Market was \$15.65 per share. There are no outstanding options or warrants to purchase our stock. No stock has been authorized for issuance under any equity compensation plans. Under Maryland law, our stockholders generally are not personally liable for our indebtedness or obligations.

Under our charter, our board of directors is authorized to classify and reclassify any unissued shares of stock into other classes or series of stock and authorize the issuance of shares of stock without obtaining stockholder approval. As permitted by the Maryland General Corporation Law, our charter provides that the board of directors, without any action by our stockholders, may amend the charter from time to time to increase or decrease the aggregate number of shares of stock or the number of shares of stock of any class or series that we have authority to issue.

Common Stock

All shares of our common stock have equal rights as to earnings, assets, dividends and voting and, when they are issued, will be duly authorized, validly issued, fully paid and nonassessable. Distributions may be paid to the holders of our common stock if, as and when authorized by our board of directors and declared by us out of funds legally available therefor. Shares of our common stock have no preemptive, exchange, conversion or redemption rights and are freely transferable, except where their transfer is restricted by federal and state securities laws or by contract.

In the event of a liquidation, dissolution or winding up of the Company, each share of our common stock would be entitled to share ratably in all of our assets that are legally available for distribution after we pay off all indebtedness and other liabilities and subject to any preferential rights of holders of our preferred stock, if any preferred stock is outstanding at such time.

Each share of our common stock is entitled to one vote on all matters submitted to a vote of stockholders, including the election of directors. Except as provided with respect to any other class or series of stock, the holders of our common stock will possess exclusive voting power. There is no cumulative voting in the election of directors, which means that holders of a majority of the outstanding shares of common stock can elect all of our directors, and holders of less than a majority of such shares will be unable to elect any director.

Table of Contents

The following are our outstanding classes of capital stock as of September 29, 2010:

		(3)	(4)
		Amount Held by	Amount Outstanding
		Registrant	Exclusive of Amount
(1)	(2)	or for its	Shown Under
Title of Class	Amount Authorized	Account	Column (3)
Common Stock	300,000,000		192,167,337
Preferred Stock			

Our charter authorizes our board of directors to classify and reclassify any unissued shares of stock into other classes or series of stock, including preferred stock. Prior to issuance of shares of each class or series, the board of directors is required by Maryland law and by our charter to set the terms, preferences, conversion or other rights, voting powers, restrictions, limitations as to dividends or other distributions, qualifications and terms or conditions of redemption for each class or series. Thus, our board of directors could authorize the issuance of shares of our preferred stock with terms and conditions that could have the effect of delaying, deferring or preventing a transaction or a change in control that might involve a premium price for holders of our common stock or otherwise be in their best interest.

You should note, however, that any issuance of preferred stock must comply with the requirements of the Investment Company Act. The Investment Company Act requires, among other things, that (a) immediately after issuance and before any dividend or other distribution is made with respect to our common stock and before any purchase of common stock is made, such preferred stock together with all other indebtedness and senior securities must not exceed an amount equal to 50% of our total assets after deducting the amount of such dividend, distribution or purchase price, as the case may be and (b) the holders of shares of preferred stock, if any are issued, must be entitled as a class to elect two directors at all times and to elect a majority of the directors if dividends on such preferred stock are in arrears by two years or more. Certain matters under the Investment Company Act require the separate vote of the holders of any issued and outstanding preferred stock. For example, holders of preferred stock would vote separately from the holders of common stock on a proposal to cease operations as a BDC. We believe that the availability for issuance of preferred stock may provide us with increased flexibility in structuring future financings and acquisitions.

LIMITATION ON LIABILITY OF DIRECTORS AND OFFICERS; INDEMNIFICATION AND ADVANCE OF EXPENSES

Maryland law permits a Maryland corporation to include in its charter a provision limiting the liability of its directors and officers to the corporation and its stockholders for money damages except for liability resulting from (a) actual receipt of an improper benefit or profit in money, property or services or (b) active and deliberate dishonesty established by a final judgment as being material to the cause of action. Our charter contains such a provision, which eliminates directors' and officers' liability to the maximum extent permitted by Maryland law, subject to the requirements of the Investment Company Act.

Our charter authorizes us to obligate ourselves, and our bylaws obligate us, to the maximum extent permitted by Maryland law and subject to the requirements of the Investment Company Act, to indemnify any present or former director or officer or any individual who, while a director or officer and at our request, serves or has served another corporation, real estate investment trust, partnership, joint venture, trust, employee benefit plan or other enterprise as a director, officer, partner or trustee, from and against any claim or liability to which that person may become subject or which that person may incur by reason of his or her service in that capacity and to pay or reimburse their reasonable expenses in advance of final disposition of a proceeding. The charter and bylaws also permit us to

Table of Contents

indemnify and advance expenses to any person who served a predecessor of us in any of the capacities described above and any of our employees or agents or any employees or agents of our predecessor. In accordance with the Investment Company Act, we will not indemnify any person for any liability to that such person would be subject by reason of such person's willful misfeasance, bad faith, gross negligence or reckless disregard of the duties involved in the conduct of his or her office.

In addition to the indemnification provided for in our bylaws, we have entered into indemnification agreements with each of our current directors and certain of our officers and with members of our investment adviser's investment committee and we intend to enter into indemnification agreements with each of our future directors, members of our investment committee and certain of our officers. The indemnification agreements attempt to provide these directors, officers and other persons the maximum indemnification permitted under Maryland law and the Investment Company Act. The agreements provide, among other things, for the advancement of expenses and indemnification for liabilities which such person may incur by reason of his or her status as a present or former director or officer or member of our investment adviser's investment committee in any action or proceeding arising out of the performance of such person's services as a present or former director or officer or member of our investment adviser's investment committee.

Maryland law requires a corporation (unless its charter provides otherwise, which our charter does not) to indemnify a director or officer who has been successful, on the merits or otherwise, in the defense of any proceeding to which he or she is made or threatened to be made a party by reason of his or her service in that capacity. Maryland law permits a corporation to indemnify its present and former directors and officers, among others, against judgments, penalties, fines, settlements and reasonable expenses actually incurred by them in connection with any proceeding to which they may be made or are threatened to be made a party by reason of their service in those or other capacities unless it is established that (a) the act or omission of the director or officer was material to the matter giving rise to the proceeding and (i) was committed in bad faith or (ii) was the result of active and deliberate dishonesty, (b) the director or officer actually received an improper personal benefit in money, property or services or (c) in the case of any criminal proceeding, the director or officer had reasonable cause to believe that the act or omission was unlawful. However, under Maryland law, a Maryland corporation may not indemnify for an adverse judgment in a suit by or in the right of the corporation or for a judgment of liability on the basis that a personal benefit was improperly received, unless in either case a court orders indemnification, and then only for expenses. In addition, Maryland law permits a corporation to advance reasonable expenses to a director or officer upon the corporation's receipt of (x) a written affirmation by the director or officer of his or her good faith belief that he or she has met the standard of conduct necessary for indemnification by the corporation and (y) a written undertaking by him or her or on his or her behalf to repay the amount paid or reimbursed by the corporation if it is ultimately determined that the standard of conduct was not met.

PROVISIONS OF THE MARYLAND GENERAL CORPORATION LAW AND OUR CHARTER AND BYLAWS

The Maryland General Corporation Law and our charter and bylaws contain provisions that could make it more difficult for a potential acquiror to acquire us by means of a tender offer, proxy contest or otherwise. These provisions are expected to discourage certain coercive takeover practices and inadequate takeover bids and to encourage persons seeking to acquire control of us to negotiate first with our board of directors. We believe that the benefits of these provisions outweigh the potential disadvantages of discouraging any such acquisition proposals because, among other things, the negotiation of such proposals may improve their terms.

Table of Contents

Classified Board of Directors

Our board of directors is divided into three classes of directors serving staggered three-year terms, with the term of office of only one of the three classes expiring each year. A classified board may render a change in control of us or removal of our incumbent management more difficult. We believe, however, that the longer time required to elect a majority of a classified board of directors helps to ensure the continuity and stability of our management and policies.

Election of Directors

Our charter and bylaws provide that the affirmative vote of the holders of a majority of the outstanding shares of stock entitled to vote in the election of directors will be required to elect a director. Pursuant to the charter, our board of directors may amend the bylaws to alter the vote required to elect directors.

Number of Directors; Vacancies; Removal

Our charter provides that the number of directors will be set only by the board of directors in accordance with our bylaws. Our bylaws provide that a majority of our entire board of directors may at any time increase or decrease the number of directors. However, unless our bylaws are amended, the number of directors may never be less than four nor more than eleven. Our charter sets forth our election, subject to certain requirements, to be subject to the provision of Subtitle 8 of Title 3 of the Maryland General Corporation Law regarding the filling of vacancies on the board of directors. Accordingly, except as may be provided by the board of directors in setting the terms of any class or series of preferred stock, any and all vacancies on the board of directors may be filled only by the affirmative vote of a majority of the remaining directors in office, even if the remaining directors do not constitute a quorum, and any director elected to fill a vacancy will serve for the remainder of the full term of the directorship in which the vacancy occurred and until a successor is elected and qualifies, subject to any applicable requirements of the Investment Company Act.

Our charter provides that a director may be removed only for cause, as defined in our charter, and then only by the affirmative vote of at least two-thirds of the votes entitled to be cast generally in the election of directors.

Action by Stockholders

Under the Maryland General Corporation Law and our charter, stockholder action can be taken only at an annual or special meeting of stockholders or by unanimous written or electronically transmitted consent instead of a meeting. These provisions, combined with the requirements of our bylaws regarding the calling of a stockholder-requested special meeting of stockholders discussed below, may have the effect of delaying consideration of a stockholder proposal until the next annual meeting.

Advance Notice Provisions for Stockholder Nominations and Stockholder Proposals

Our bylaws provide that with respect to an annual meeting of stockholders, nominations of individuals for election to the board of directors and the proposal of business to be considered by stockholders may be made only (a) pursuant to our notice of the meeting, (b) by or at the direction of the board of directors or (c) by a stockholder who is a stockholder of record both at the time of giving the advance notice required by the bylaws and at the time of the meeting, who is entitled to vote at the meeting in the election of each individual so nominated or on any such other business and who has complied with the advance notice procedures of the bylaws. With respect to special meetings of stockholders, only the business specified in our notice of the meeting may be brought before the meeting. Nominations of individuals for election to the board of directors at a special meeting may be made only (a) by or at the direction of the board of directors or (b) provided that the special meeting

Table of Contents

has been called in accordance with the bylaws for the purpose of electing directors, by a stockholder who is a stockholder of record both at the time of giving the advance notice required by the bylaws and at the time of the meeting, who is entitled to vote at the meeting in the election of each individual so nominated and who has complied with the advance notice provisions of the bylaws.

The purpose of requiring stockholders to give us advance notice of nominations and other business is to afford our board of directors a meaningful opportunity to consider the qualifications of the proposed nominees and the advisability of any other proposed business and, to the extent deemed necessary or desirable by our board of directors, to inform stockholders and make recommendations about such qualifications or business, as well as to provide a more orderly procedure for conducting meetings of stockholders. Although our bylaws do not give our board of directors any power to disapprove stockholder nominations for the election of directors or proposals recommending certain action, they may have the effect of precluding a contest for the election of directors or the consideration of stockholder proposals if proper procedures are not followed and of discouraging or deterring a third party from conducting a solicitation of proxies to elect its own slate of directors or to approve its own proposal without regard to whether consideration of such nominees or proposals might be harmful or beneficial to us and our stockholders.

Calling of Special Meetings of Stockholders

Our bylaws provide that special meetings of stockholders may be called by our board of directors and certain of our officers. Additionally, our bylaws provide that, subject to the satisfaction of certain procedural and informational requirements by the stockholders requesting the meeting, a special meeting of stockholders will be called by the secretary of the corporation to act on any matter that may properly be considered at a meeting of stockholders upon the written request of stockholders entitled to cast not less than a majority of all the votes entitled to be cast at such meeting.

Approval of Extraordinary Corporate Action; Amendment of Charter and Bylaws

Under Maryland law, a Maryland corporation generally cannot dissolve, amend its charter, merge, sell all or substantially all of its assets, engage in a share exchange or engage in similar transactions outside the ordinary course of business, unless approved by the affirmative vote of stockholders entitled to cast at least two-thirds of the votes entitled to be cast on the matter. See "Risk Factors Risks Relating to Offerings Pursuant to this Prospectus Provisions of the Maryland General Corporation Law and of our charter and bylaws could deter takeover attempts and have an adverse impact on the price of our common stock." However, a Maryland corporation may provide in its charter for approval of these matters by a lesser percentage, but not less than a majority of all of the votes entitled to be cast on the matter. Our charter generally provides for approval of charter amendments and extraordinary transactions by the stockholders entitled to cast at least a majority of the votes entitled to be cast on the matter. Our charter also provides that certain charter amendments and any proposal for our conversion, whether by merger or otherwise, from a closed-end company to an open-end company or any proposal for our liquidation or dissolution requires the approval of the stockholders entitled to cast at least 80 percent of the votes entitled to be cast on such matter. However, if such amendment or proposal may be approved by a majority of the votes entitled to be cast on such a matter. The "continuing directors" are defined in our charter as our current directors as well as those directors whose nomination for election by the stockholders or whose election by the directors to fill vacancies is approved by a majority of the continuing directors then on the board of directors.

Our charter and bylaws provide that the board of directors will have the exclusive power to adopt, alter or repeal any provision of our bylaws and to make new bylaws.

Table of Contents

No Appraisal Rights

Except with respect to appraisal rights arising in connection with the Maryland Control Share Acquisition Act discussed below, as permitted by the Maryland General Corporation Law, our charter provides that stockholders will not be entitled to exercise appraisal rights unless a majority of our board of directors determines that such rights will apply, with respect to all or any classes or series of stock, to one or more transactions occurring after the date of such determination in connection with which stockholders would otherwise be entitled to exercise appraisal rights.

Control Share Acquisitions

The Control Share Acquisition Act provides that control shares of a Maryland corporation acquired in a control share acquisition have no voting rights except to the extent approved by a vote of two-thirds of the votes entitled to be cast on the matter. Shares owned by the acquiror, by officers or by employees who are directors of the corporation are excluded from shares entitled to vote on the matter. Control shares are voting shares of stock which, if aggregated with all other shares of stock owned by the acquiror or in respect of which the acquiror is able to exercise or direct the exercise of voting power (except solely by virtue of a revocable proxy), would entitle the acquiror to exercise voting power in electing directors within one of the following ranges of voting power:

one-tenth or more but less than one-third;

one-third or more but less than a majority; or

a majority or more of all voting power.

The requisite stockholder approval must be obtained each time an acquiror crosses one of the thresholds of voting power set forth above. Control shares do not include shares the acquiring person is then entitled to vote as a result of having previously obtained stockholder approval. A control share acquisition means the acquisition of control shares, subject to certain exceptions.

A person who has made or proposes to make a control share acquisition may compel the board of directors of the corporation to call a special meeting of stockholders to be held within 50 days of demand to consider the voting rights of the shares. The right to compel the calling of a special meeting is subject to the satisfaction of certain conditions, including an undertaking to pay the expenses of the meeting. If no request for a meeting is made, the corporation may itself present the question at any stockholders meeting.

If voting rights are not approved at the meeting or if the acquiring person does not deliver an acquiring person statement as required by the statute, then the corporation may repurchase for fair value any or all of the control shares, except those for which voting rights have previously been approved. The right of the corporation to repurchase control shares is subject to certain conditions and limitations, including, as provided in our bylaws, compliance with the Investment Company Act, which will prohibit any such repurchase other than in limited circumstances. Fair value is determined, without regard to the absence of voting rights for the control shares, as of the date of the last control share acquisition by the acquiror or of any meeting of stockholders at which the voting rights of the shares are considered and not approved. If voting rights for control shares are approved at a stockholders meeting and the acquiror becomes entitled to vote a majority of the shares entitled to vote, all other stockholders may exercise appraisal rights. The fair value of the shares as determined for purposes of appraisal rights may not be less than the highest price per share paid by the acquiror in the control share acquisition.

The Control Share Acquisition Act does not apply (a) to shares acquired in a merger, consolidation or share exchange if the corporation is a party to the transaction or (b) to acquisitions approved or exempted by the charter or bylaws of the corporation.

Table of Contents

Our bylaws contain a provision exempting from the Control Share Acquisition Act any and all acquisitions by any person of our shares of stock. Such provision could also be amended or eliminated at any time in the future. However, we will amend our bylaws to be subject to the Control Share Acquisition Act only if the board of directors determines that it would be in our best interests based on our determination that our being subject to the Control Share Acquisition Act does not conflict with the Investment Company Act.

Business Combinations

Under Maryland law, "business combinations" between a Maryland corporation and an interested stockholder or an affiliate of an interested stockholder are prohibited for five years after the most recent date on which the interested stockholder becomes an interested stockholder. These business combinations include a merger, consolidation, share exchange or, in circumstances specified in the statute, an asset transfer or issuance or reclassification of equity securities. An interested stockholder is defined as:

any person who beneficially owns 10% or more of the voting power of the corporation's outstanding voting stock; or

an affiliate or associate of the corporation who, at any time within the two-year period prior to the date in question, was the beneficial owner of 10% or more of the voting power of the then outstanding stock of the corporation.

A person is not an interested stockholder under this statute if the board of directors approved in advance the transaction by which such person otherwise would have become an interested stockholder. However, in approving a transaction, the board of directors may provide that its approval is subject to compliance, at or after the time of approval, with any terms and conditions determined by the board.

After the five-year prohibition, any business combination between the corporation and an interested stockholder generally must be recommended by the board of directors of the corporation and approved by the affirmative vote of at least:

80% of the votes entitled to be cast by holders of outstanding shares of voting stock of the corporation; and

two-thirds of the votes entitled to be cast by holders of voting stock of the corporation other than shares held by the interested stockholder with whom or with whose affiliate the business combination is to be effected or held by an affiliate or associate of the interested stockholder.

These super-majority vote requirements do not apply if the corporation's common stockholders receive a minimum price, as defined under Maryland law, for their shares in the form of cash or other consideration in the same form as previously paid by the interested stockholder for its shares.

The statute permits various exemptions from its provisions, including business combinations that are exempted by the board of directors before the time that the interested stockholder becomes an interested stockholder. Our board of directors has adopted a resolution that any business combination between us and any other person is exempted from the provisions of the Business Combination Act, provided that the business combination is first approved by the board of directors, including a majority of the directors who are not "interested persons" of the Company as defined in Section 2(a)(19) of the Investment Company Act. This resolution, however, may be altered or repealed in whole or in part at any time. If this resolution is repealed, or the board of directors does not otherwise approve a business combination, the statute may discourage others from trying to acquire control of us and increase the difficulty of consummating any offer.

Table of Contents

Conflict with the Investment Company Act

Our bylaws provide that, if and to the extent that any provision of the Maryland General Corporation Law, including the Control Share Acquisition Act (if we amend our bylaws to be subject to such act) and the Business Combination Act, or any provision of our charter or bylaws conflicts with any provision of the Investment Company Act, the applicable provision of the Investment Company Act will control.

SALES OF COMMON STOCK BELOW NET ASSET VALUE

At our 2010 Annual Stockholders Meeting, subject to certain determinations required to be made by our board of directors, our stockholders approved our ability to sell or otherwise issue shares of our common stock, not exceeding 25% of our then outstanding common stock, at a price below the then current net asset value per share during a period beginning on June 7, 2010 and expiring on the earlier of the one-year anniversary of the date of the 2010 Annual Stockholders Meeting and the date of our 2011 Annual Stockholders Meeting, which is expected to be held in May 2011.

In order to sell shares of common stock pursuant to this authorization, no further authorization from our stockholders has to be solicited, but a majority of our directors who have no financial interest in the sale and a majority of our independent directors must (a) find that the sale is in our best interests and in the best interests of our stockholders and (b) in consultation with any underwriter or underwriters of the offering, make a good faith determination as of a time either immediately prior to the first solicitation by us or on our behalf of firm commitments to purchase such shares of common stock, or immediately prior to the issuance of such common stock, that the price at which such shares of common stock are to be sold is not less than a price which closely approximates the market value of those shares of common stock, less any distributing commission or discount.

Any offering of common stock below its net asset value per share will be designed to raise capital for investment in accordance with our investment objective.

In making a determination that an offering of common stock below its net asset value per share is in our and our stockholders' best interests, our board of directors will consider a variety of factors including:

the effect that an offering below net asset value per share would have on our stockholders, including the potential dilution to the net asset value per share of our common stock our stockholders would experience as a result of the offering;

the amount per share by which the offering price per share and the net proceeds per share are less than our most recently determined net asset value per share;

the relationship of recent market prices of par common stock to net asset value per share and the potential impact of the offering on the market price per share of our common stock;

whether the estimated offering price would closely approximate the market value of shares of our common stock;

the potential market impact of being able to raise capital during the current financial market difficulties;

the nature of any new investors anticipated to acquire shares of our common stock in the offering;

the anticipated rate of return on and quality, type and availability of investments; and

the leverage available to us.

Our board of directors will also consider the fact that sales of shares of common stock at a discount will benefit our investment adviser as the investment adviser will earn additional investment management fees on the proceeds of such offerings, as it would from the offering of any other of our securities or from the offering of common stock at premium to net asset value per share.

We will not sell shares of our common stock under this prospectus or an accompanying prospectus supplement pursuant to the Stockholder Approval without first filing a new post-effective amendment to the registration statement if the cumulative dilution to our net asset value per share

Table of Contents

from offerings under the registration statement, as amended by this post-effective amendment, exceeds 15%. This would be measured separately for each offering pursuant to the registration statement, as amended by this post-effective amendment, by calculating the percentage dilution or accretion to aggregate net asset value from that offering and then summing the percentage from each offering. For example, if our most recently determined net asset value per share at the time of the first offering is \$15.00 and we have 30 million shares of common stock outstanding, the sale of 6 million shares of common stock at net proceeds to us of \$7.50 per share (a 50% discount) would produce dilution of 8.33%. If we subsequently determined that our net asset value per share increased to \$15.75 on the then 36 million shares of common stock outstanding and then made an additional offering, we could, for example, sell approximately an additional 7.2 million shares of common stock at net proceeds to us of \$9.45 per share, which would produce dilution of 6.67%, before we would reach the aggregate 15% limit.

Sales by us of our common stock at a discount from net asset value per share pose potential risks for our existing stockholders whether or not they participate in the offering, as well as for new investors who participate in the offering. Any sale of common stock at a price below net asset value per share would result in an immediate dilution to existing common stockholders who do not participate in such sale on at least a pro-rata basis. See "Risk Factors Risks Relating to Offerings Pursuant to this Prospectus The net asset value per share of our common stock may be diluted if we sell shares of our common stock in one or more offerings at prices below the then current net asset value per share of our common stock or securities to subscribe for or convertible into shares of our common stock."

The following three headings and accompanying tables explain and provide hypothetical examples on the impact of an offering of our common stock at a price less than net asset value per share on three different types of investors:

existing stockholders who do not purchase any shares in the offering;

existing stockholders who purchase a relatively small amount of shares in the offering or a relatively large amount of shares in the offering; and

new investors who become stockholders by purchasing shares in the offering.

Impact On Existing Stockholders Who Do Not Participate in the Offering

Our current stockholders who do not participate in an offering below net asset value per share or who do not buy additional shares in the secondary market at the same or lower price as we obtain in the offering (after expenses and commissions) face the greatest potential risks. These stockholders will experience an immediate dilution in the net asset value of the shares of common stock they hold and their net asset value per share. These stockholders will also experience a disproportionately greater decrease in their participation in our earnings and assets and their voting power than the increase we will experience in our assets, potential earning power and voting interests due to such offering. These stockholders may also experience a decline in the market price of their shares, which often reflects to some degree announced or potential increases and decreases in net asset value per share. This decrease could be more pronounced as the size of the offering and level of discounts increases. Further, if current stockholders do not purchase any shares to maintain their percentage interest, regardless of whether such offering is above or below the then current net asset value, their voting power will be diluted.

The following chart illustrates the level of net asset value dilution that would be experienced by a nonparticipating stockholder in three different hypothetical offerings of different sizes and levels of discount from net asset value per share. It is not possible to predict the level of market price decline that may occur.

Table of Contents

The examples assume that the issuer has 30 million shares outstanding, \$600 million in total assets and \$150 million in total liabilities. The current net asset value and net asset value per share are thus \$450 million and \$15.00. The chart illustrates the dilutive effect on Stockholder A of (a) an offering of 1.5 million shares of common stock (5% of the outstanding shares) at \$14.25 per share after offering expenses and commissions (a 5% discount from net asset value), (b) an offering of 3 million shares of common stock (10% of the outstanding shares) at \$13.50 per share after offering expenses and commissions (a 10% discount from net asset value) and (c) an offering of 6 million shares of common stock (20% of the outstanding shares) at \$12.00 per share after offering expenses and commissions (a 20% discount from net asset value). The prospectus supplement pursuant to which any discounted offering is made will include a chart based on the actual number of shares of common stock in such offering and the actual discount to the most recently determined net asset value. It is not possible to predict the level of market price decline that may occur.

		Example 1 5% Offering at 5% Discount		Example 2 10% Offering at 10% Discount		Example 3 20% Offering at 20% Discount	
	Prior to Sale Below NAV	Following Sale	% Change	Following Sale	% Change	Following Sale	% Change
Offering Price							
Price per Share to Public		\$15.00		\$14.21		\$12.63	
Net Proceeds per Share to Issuer		\$14.25		\$13.50		\$12.00	
Decrease to Net Asset Value							
Total Shares Outstanding	30,000,000	31,500,000	5.00%	33,000,000	10.00%	36,000,000	20.00%
Net Asset Value per Share	\$15.00	\$14.96	(0.24)%	\$14.86	(0.91)%	\$14.50	(3.33)%
Dilution to Nonparticipating Stockholder							
Shares Held by Stockholder A	30,000	30,000	0.00%	30,000	0.00%	30,000	0.00%
Percentage Held by Stockholder A	0.10%	0.10%(1)	(4.76)%	0.09%	(9.09)%	0.08%	(16.67)%
Total Net Asset Value Held by Stockholder A	\$450,000	\$448,929	(0.24)%	\$445,909	(0.91)%	\$435,000	(3.33)%
Total Investment by Stockholder A (Assumed to Be \$15.00 per Share)	\$450,000	\$450,000		\$450,000		\$450,000	
Total Dilution to Stockholder A (Total Net Asset Value Less Total Investment)		\$(1,071)		\$(4,091)		\$(15,000)	
Investment per Share Held by Stockholder A (Assumed to be \$15.00 per Share on Shares Held Prior to Sale)	\$15.00	\$15.00	0.00%	\$15.00	0.00%	\$15.00	0.00%
Net Asset Value per Share Held by Stockholder A		\$14.96		\$14.86		\$14.50	
Dilution per Share Held by Stockholder A (Net Asset Value							
per Share Less Investment per Share)		\$(0.04)		\$(0.14)		\$(0.50)	
Percentage Dilution to Stockholder A (Dilution per Share							
Divided by Investment per Share)			(0.24)%		(0.91)%		(3.33)%

(1)

To be carried out to the third decimal place.

Impact On Existing Stockholders Who Do Participate in the Offering

Our existing stockholders who participate in an offering below net asset value per share or who buy additional shares in the secondary market at the same or lower price as we obtain in the offering (after expenses and commissions) will experience the same types of net asset value dilution as the nonparticipating stockholders, although at a lower level, to the extent they purchase less than the same percentage of the discounted offering as their interest in shares of our common stock immediately prior to the offering. The level of net asset value dilution will decrease as the number of shares such stockholders purchase increases. Existing stockholders who buy more than such percentage will experience net asset value dilution but will, in contrast to existing stockholders who purchase less than their proportionate share of the offering, experience accretion in net asset value per share over their investment per share and will also experience a disproportionately greater increase in their participation

in our earnings and assets and their voting power than our increase in assets, potential earning power and voting interests due to such offering. The level of accretion will increase as the excess number of shares such stockholder purchases increases. Even a stockholder who over-participates will, however, be subject to the risk that we may make additional discounted offerings in which such stockholder does not participate, in which case such a stockholder will experience net asset value dilution as described above in such subsequent offerings. These stockholders may also experience a decline in the market price of their shares, which often reflects to some degree announced or potential increases and decreases in net asset value per share. This decrease could be more pronounced as the size of the offering and level of discounts increases.

The following chart illustrates the level of dilution and accretion in the hypothetical 20% discount offering from the prior chart (Example 3) for a stockholder that acquires shares equal to (a) 50% of its proportionate share of the offering (*i.e.*, 3,000 shares, which is 0.05% of an offering of 6 million shares) rather than its 0.10% proportionate share and (b) 150% of such percentage (i.e. 9,000 shares, which is 0.15% of an offering of 6 million shares rather than its 0.10% proportionate share). The prospectus supplement pursuant to which any discounted offering is made will include a chart for these examples based on the actual number of shares in such offering and the actual discount from the most recently determined net asset value per share. It is not possible to predict the level of market price decline that may occur.

		50% Partici	•	150% Participation		
	Prior to Sale Below NAV	Following Sale	% Change	Following Sale	% Change	
Offering Price		2.00	g-	2000	g-	
Price per Share to Public		\$12.63		\$12.63		
Net Proceeds per Share to Issuer		\$12.00		\$12.00		
Decrease/Increase to Net Asset Value						
Total Shares Outstanding	30,000,000	36,000,000	20%	36,000,000	20%	
Net Asset Value per Share	\$15.00	\$14.50	(3.33)%	\$14.50	(3.33)%	
Dilution/Accretion to Participating Stockholder Shares						
Held by Stockholder A	30,000	33,000	10%	39,000	30%	
Percentage Held by Stockholder A	0.10%	0.09%	(8.33)%	0.11%	8.33%	
Total Net Asset Value Held by Stockholder A	\$450,000	\$478,500	6.33%	\$565,500	25.67%	
Total Investment by Stockholder A (Assumed to be						
\$15.00 per Share on Shares Held Prior to Sale)		\$487,895		\$563,684		
Total Dilution/Accretion to Stockholder A (Total Net						
Asset Value Less Total Investment)		\$(9,395)		\$1,816		
Investment per Share Held by Stockholder A (Assumed						
to Be \$15.00 on Shares Held Prior to Sale)	\$15.00	\$14.78	(1.44)%	\$14.45	(3.64)%	
Net Asset Value per Share Held by Stockholder A		\$14.50		\$14.50		
Dilution/Accretion per Share Held by Stockholder A (Net						
Asset Value per Share Less Investment per Share)		\$(0.28)		\$0.05	0.40%	
Percentage Dilution/Accretion to Stockholder A (Dilution						
per Share Divided by Investment per Share)			(1.96)%		0.32%	

Impact On New Investors

Investors who are not currently stockholders and who participate in an offering of shares of our common stock below net asset value, but whose investment per share is greater than the resulting net asset value per share due to selling compensation and expenses paid by the Company, will experience an immediate decrease, although small, in the net asset value of their shares and their net asset value per share compared to the price they pay for their shares. Investors who are not currently stockholders and who participate in an offering of shares of our common stock below net asset value per share and whose investment per share is also less than the resulting net asset value per share due to selling compensation and expenses paid by the Company being significantly less than the discount per share, will experience an immediate increase in the net asset value of their shares and their net

Table of Contents

asset value per share compared to the price they pay for their shares. These investors will experience a disproportionately greater participation in our earnings and assets and their voting power than our increase in assets, potential earning power and voting interests due to such offering. These investors will, however, be subject to the risk that we may make additional discounted offerings in which such new stockholder does not participate, in which case such new stockholder will experience dilution as described above in such subsequent offerings. These investors may also experience a decline in the market price of their shares, which often reflects to some degree announced or potential increases and decreases in net asset value per share. This decrease could be more pronounced as the size of the offering and level of discounts increases.

The following chart illustrates the level of dilution or accretion for new investors that would be experienced by a new investor in the same hypothetical 5%, 10% and 20% discounted offerings as described in the first chart above. The illustration is for a new investor who purchases the same percentage (0.10%) of the shares in the offering as Stockholder A in the prior examples held immediately prior to the offering. The prospectus supplement pursuant to which any discounted offering is made will include a chart for these examples based on the actual number of shares in such offering and the actual discount from the most recently determined net asset value per share. It is not possible to predict the level of market price decline that may occur.

	Prior to	Example 1 5% Offering at 5% Discount		Example 2 10% Offering at 10% Discount		Example 3 20% Offering at 20% Discount	
	Sale Below NAV	Following Sale	% Change	Following Sale	% Change	Following Sale	% Change
Offering Price							
Price per Share to Public		\$15.00		\$14.21		\$12.63	
Net Proceeds per Share to Issuer		\$14.25		\$13.50		\$12.00	
Decrease/Increase to Net Asset Value							
Total Shares Outstanding	30,000,000	31,500,000	5%	33,000,000	10%	36,000,000	20%
Net Asset Value per Share	\$15.00	\$14.96	(0.24)%	\$14.86	(0.91)%	\$14.50	(3.33)%
Dilution/Accretion to New Investor A							
Shares Held by Investor A	0	1,500		3,000		6,000	
Percentage Held by Investor A	0.00%	0.00%		0.01%		0.02%	
Total Net Asset Value Held by Investor A	\$0	\$22,446		\$44,591		\$87,000	
Total Investment by Investor A (At Price to Public)		\$22,500		\$42,632		\$75,789	
Total Dilution/Accretion to Investor A (Total Net Asset							
Value Less Total Investment)		\$(54)		\$1,959		\$11,211	
Investment per Share Held by Investor A	\$0	\$15.00		\$14.21		\$12.63	
Net Asset Value per Share Held by Investor A		\$14.96		\$14.86		\$14.50	
Dilution/Accretion per Share Held by Investor A (Net Asset							
Value per Share Less Investment per Share)		\$(0.04)		\$0.65		\$1.87	
Percentage Dilution/Accretion to Investor A (Dilution per							
Share Divided by Investment per Share)			(0.24)%		4.60%		14.79%
180							

ISSUANCE OF WARRANTS OR SECURITIES TO SUBSCRIBE FOR OR CONVERTIBLE INTO SHARES OF OUR COMMON STOCK

At our 2009 Annual Stockholders Meeting, our stockholders approved our ability to sell or otherwise issue warrants or securities to subscribe for or convertible into shares of our common stock, not exceeding 25% of our then outstanding common stock, at an exercise or conversion price that, at the date of issuance, will not be less than the greater of the market value per share of our common stock and the net asset value per share of our common stock. The authorization granted to sell or authorize issue warrants or securities to subscribe for or convertible into shares of our common stock has no expiration. Any exercise of warrants or securities to subscribe for or convertible into shares of our common stock at an exercise or conversion price that is below net asset value at the time of such exercise or conversion would result in an immediate dilution to existing common stockholders. This dilution would include reduction in net asset value as a result of the proportionately greater decrease in the stockholders' interest in our earnings and assets and their voting interest than the increase in our assets resulting from such offering.

As a result of obtaining this authorization, in order to sell or otherwise issue such securities, (a) the exercise, conversion or subscription rights in such securities must expire by their terms within 10 years, (b) with respect to any warrants, options or rights to subscribe or convert to our common stock that are issued along with other securities, such warrants, options or rights must not be separately transferable, (c) the exercise or conversion price of such securities must not be less than the greater of the market value per share of our common stock and the net asset value per share of our common stock at the date of issuance of such securities, (d) the issuance of such securities must be approved by a majority of the board of directors who have no financial interest in the transaction and a majority of the non-interested directors on the basis that such issuance is in the best interests of the Company and its stockholders and (e) the number of shares of our common stock that would result from the exercise or conversion of such securities and all other securities convertible, exercisable or exchangeable into shares of our common stock outstanding at the time of issuance of such securities must not exceed 25% of our outstanding common stock at such time.

We could also sell shares of common stock below net asset value per share in certain other circumstances, including through subscription rights issued in rights offerings. See "Description of Our Subscription Rights" and "Risk Factors Risks Relating to Offerings Pursuant to this Prospectus Your interest in us may be diluted if you do not fully exercise your subscription rights in any rights offering. In addition, if the subscription price is less than our net asset value per share, then you will experience an immediate dilution of the aggregate net asset value of your shares."

DESCRIPTION OF OUR PREFERRED STOCK

In addition to shares of common stock, our charter authorizes the issuance of preferred stock. If we offer preferred stock under this prospectus, we will issue an appropriate prospectus supplement. We may issue preferred stock from time to time in one or more classes or series, without stockholder approval. Prior to issuance of shares of each class or series, our board of directors is required by Maryland law and by our charter to set the terms, preferences, conversion or other rights, voting powers, restrictions, limitations as to dividends or other distributions, qualifications and terms or conditions of redemption for each class or series. Any such an issuance must adhere to the requirements of the Investment Company Act, Maryland law and any other limitations imposed by law.

The Investment Company Act currently requires, among other things, that (a) immediately after issuance and before any distribution is made with respect to common stock, the liquidation preference of the preferred stock, together with all other senior securities, must not exceed an amount equal to 50% of our total assets (taking into account such distribution), (b) the holders of shares of preferred stock, if any are issued, must be entitled as a class to elect two directors at all times and to elect a majority of the directors if dividends on the preferred stock are in arrears by two years or more and (c) such class of stock have complete priority over any other class of stock as to distribution of assets and payment of dividends, which dividends shall be cumulative.

For any series of preferred stock that we may issue, our board of directors will determine and the articles supplementary and the prospectus supplement relating to such series will describe:

the designation and number of shares of such series;

the rate and time at which, and the preferences and conditions under which, any dividends will be paid on shares of such series, as well as whether such dividends are participating or non-participating;

any provisions relating to convertibility or exchangeability of the shares of such series, including adjustments to the conversion price of such series;

the rights and preferences, if any, of holders of shares of such series upon our liquidation, dissolution or winding up of our affairs;

the voting powers, if any, of the holders of shares of such series;

any provisions relating to the redemption of the shares of such series;

any limitations on our ability to pay dividends or make distributions on, or acquire or redeem, other securities while shares of such series are outstanding;

any conditions or restrictions on our ability to issue additional shares of such series or other securities;

if applicable, a discussion of certain U.S. federal income tax considerations; and

any other relative powers, preferences and participating, optional or special rights of shares of such series, and the qualifications, limitations or restrictions thereof.

All shares of preferred stock that we may issue will be identical and of equal rank except as to the particular terms thereof that may be fixed by our board of directors, and all shares of each series of preferred stock will be identical and of equal rank except as to the dates from which dividends, if any, thereon will be cumulative.

DESCRIPTION OF OUR SUBSCRIPTION RIGHTS

GENERAL

We may issue subscription rights to our stockholders to purchase common stock. Subscription rights may be issued independently or together with any other offered security and may or may not be transferable by the person purchasing or receiving the subscription rights. In connection with a subscription rights offering to our stockholders, we would distribute certificates evidencing the subscription rights and a prospectus supplement to our stockholders on the record date that we set for receiving subscription rights in such subscription rights offering.

The applicable prospectus supplement would describe the following terms of subscription rights in respect of which this prospectus is being delivered:

the period of time the offering would remain open (which shall be open a minimum number of days such that all record holders would be eligible to participate in the offering and shall not be open longer than 120 days);

the title of such subscription rights;

the exercise price for such subscription rights (or method of calculation thereof);

the ratio of the offering (which, in the case of transferable rights, will require a minimum of three shares to be held of record before a person is entitled to purchase an additional share);

the number of such subscription rights issued to each stockholder;

the extent to which such subscription rights are transferable and the market on which they may be traded if they are transferable;

if applicable, a discussion of certain U.S. federal income tax considerations applicable to the issuance or exercise of such subscription rights;

the date on which the right to exercise such subscription rights shall commence, and the date on which such right shall expire (subject to any extension);

the extent to which such subscription rights include an over-subscription privilege with respect to unsubscribed securities and the terms of such over-subscription privilege;

any termination right we may have in connection with such subscription rights offering; and

any other terms of such subscription rights, including exercise, settlement and other procedures and limitations relating to the transfer and exercise of such subscription rights.

EXERCISE OF SUBSCRIPTION RIGHTS

Each subscription right would entitle the holder of the subscription right to purchase for cash such amount of shares of common stock at such exercise price as shall in each case be set forth in, or be determinable as set forth in, the prospectus supplement relating to the subscription rights offered thereby. Subscription rights may be exercised at any time up to the close of business on the expiration date for such subscription rights set forth in the prospectus supplement. After the close of business on the expiration date, all unexercised subscription rights would become void.

Subscription rights may be exercised as set forth in the prospectus supplement relating to the subscription rights offered thereby. Upon receipt of payment and the subscription rights certificate properly completed and duly executed at the corporate trust office of the subscription rights agent or any other office indicated in the prospectus supplement we will forward, as soon as practicable, the shares of common stock purchasable upon such exercise. To the extent permissible under applicable law, we may determine to offer any unsubscribed offered securities directly to persons other than stockholders, to or through agents, underwriters or dealers or through a combination of such methods, as set forth in the applicable prospectus supplement.

Table of Contents

DESCRIPTION OF OUR WARRANTS

The following is a general description of the terms of the warrants we may issue from time to time. Particular terms of any warrants we offer will be described in the prospectus supplement relating to such warrants.

We may issue warrants to purchase shares of our common stock, preferred stock or debt securities. Such warrants may be issued independently or together with shares of common stock, preferred stock or debt securities and may be attached or separate from such securities. We will issue each series of warrants under a separate warrant agreement to be entered into between us and a warrant agent. The warrant agent will act solely as our agent and will not assume any obligation or relationship of agency for or with holders or beneficial owners of warrants.

A prospectus supplement will describe the particular terms of any series of warrants we may issue, including the following:

the title of such warrants;
the aggregate number of such warrants;
the price or prices at which such warrants will be issued;
the currency or currencies, including composite currencies, in which the price of such warrants may be payable;
if applicable, the designation and terms of the securities with which the warrants are issued and the number of warrants issued with each such security or each principal amount of such security;
in the case of warrants to purchase debt securities, the principal amount of debt securities purchasable upon exercise of one warrant and the price at which and the currency or currencies, including composite currencies, in which this principal amount of debt securities may be purchased upon such exercise;
in the case of warrants to purchase common stock or preferred stock, the number of shares of common stock or preferred stock, as the case may be, purchasable upon exercise of one warrant and the price at which and the currency or currencies, including composite currencies, in which these shares may be purchased upon such exercise;
the date on which the right to exercise such warrants shall commence and the date on which such right will expire;
whether such warrants will be issued in registered form or bearer form;
if applicable, the minimum or maximum amount of such warrants which may be exercised at any one time;
if applicable, the date on and after which such warrants and the related securities will be separately transferable;
information with respect to book-entry procedures, if any;

the terms of the securities issuable upon exercise of the warrants;

if applicable, a discussion of certain U.S. federal income tax considerations; and

any other terms of such warrants, including terms, procedures and limitations relating to the exchange and exercise of such warrants.

Table of Contents

We and the warrant agent may amend or supplement the warrant agreement for a series of warrants without the consent of the holders of the warrants issued thereunder to effect changes that are not inconsistent with the provisions of the warrants and that do not materially and adversely affect the interests of the holders of the warrants.

Prior to exercising their warrants, holders of warrants will not have any of the rights of holders of the securities purchasable upon such exercise, including, in the case of warrants to purchase debt securities, the right to receive principal, premium, if any, or interest payments, on the debt securities purchasable upon exercise or to enforce covenants in the applicable indenture or, in the case of warrants to purchase common stock or preferred stock, the right to receive dividends, if any, or payments upon our liquidation, dissolution or winding up or to exercise any voting rights.

Under the Investment Company Act, we may generally only offer warrants provided that (a) the warrants expire by their terms within ten years, (b) the exercise or conversion price is not less than the current market value at the date of issuance, (c) our stockholders authorize the proposal to issue such warrants, and our board of directors approves such issuance on the basis that the issuance is in the best interests of Ares Capital and its stockholders and (d) if the warrants are accompanied by other securities, the warrants are not separately transferable unless no class of such warrants and the securities accompanying them has been publicly distributed. The Investment Company Act also provides that the amount of our voting securities that would result from the exercise of all outstanding warrants, as well as options and rights, at the time of issuance may not exceed 25% of our outstanding voting securities.

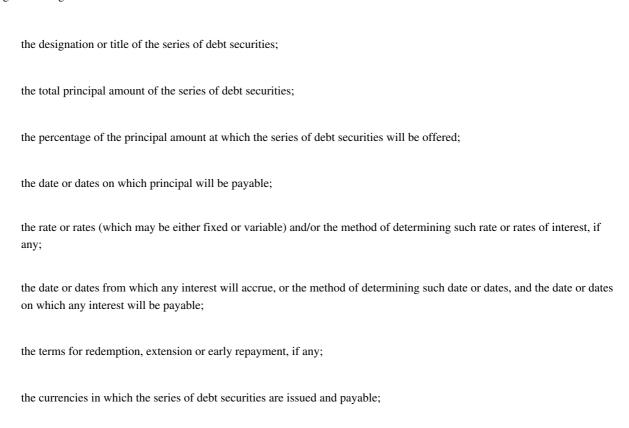
DESCRIPTION OF OUR DEBT SECURITIES

We may issue debt securities in one or more series. The specific terms of each series of debt securities will be described in the particular prospectus supplement relating to that series. The prospectus supplement may or may not modify the general terms found in this prospectus and will be filed with the SEC. For a complete description of the terms of a particular series of debt securities, you should read both this prospectus and the prospectus supplement relating to that particular series.

As required by federal law for all bonds and notes of companies that are publicly offered, the debt securities are governed by a document called an "indenture." An indenture is a contract between us and U.S. Bank National Association, a financial institution acting as trustee on your behalf, and is subject to and governed by the Trust Indenture Act of 1939, as amended. The trustee has two main roles. First, the trustee can enforce your rights against us if we default. There are some limitations on the extent to which the trustee acts on your behalf, described in the second paragraph under "Events of Default Remedies if an Event of Default Occurs." Second, the trustee performs certain administrative duties for us.

Because this section is a summary, it does not describe every aspect of the debt securities and the indenture. We urge you to read the indenture because it, and not this description, defines your rights as a holder of debt securities. For example, in this section, we use capitalized words to signify terms that are specifically defined in the indenture. Some of the definitions are repeated in this prospectus, but for the rest you will need to read the indenture. We have filed the form of the indenture with the SEC. See "Available Information" for information on how to obtain a copy of the indenture.

The prospectus supplement, which will accompany this prospectus, will describe the particular series of debt securities being offered, including, among other things:



whether the amount of payments of principal, premium or interest, if any, on a series of debt securities will be determined with reference to an index, formula or other method (which could be based on one or more currencies, commodities, equity

indices or other indices) and how these amounts will be determined;
the place or places, if any, other than or in addition to the City of New York, of payment, transfer, conversion and/or exchange of the debt securities;
the denominations in which the offered debt securities will be issued;
the provision for any sinking fund;
any restrictive covenants;

Table of Contents

any Events of Default;

whether the series of debt securities are issuable in certificated form:

any provisions for defeasance or covenant defeasance;

if applicable, U.S. federal income tax considerations relating to original issue discount;

whether and under what circumstances we will pay additional amounts in respect of any tax, assessment or governmental charge and, if so, whether we will have the option to redeem the debt securities rather than pay the additional amounts (and the terms of this option):

any provisions for convertibility or exchangeability of the debt securities into or for any other securities;

whether the debt securities are subject to subordination and the terms of such subordination;

the listing, if any, on a securities exchange; and

any other terms.

The debt securities may be secured or unsecured obligations. Unless the prospectus supplement states otherwise, principal (and premium, if any) and interest, if any, will be paid by us in immediately available funds.

We are permitted, under specified conditions, to issue multiple classes of indebtedness if our asset coverage, as defined in the Investment Company Act, is at least equal to 200% immediately after each such issuance. In addition, while any indebtedness and senior securities remain outstanding, we must make provisions to prohibit the distribution to our stockholders or the repurchase of such securities or shares unless we meet the applicable asset coverage ratios at the time of the distribution or repurchase. Specifically, we may be precluded from declaring dividends or repurchasing shares of our common stock unless our asset coverage is at least 200%. We may also borrow amounts up to 5% of the value of our total assets for temporary or emergency purposes without regard to asset coverage. For a discussion of the risks associated with leverage, see "Risk Factors Risks Relating to Our Business Regulations governing our operation as a BDC affect our ability to, and the way in which we, raise additional capital."

GENERAL

The indenture provides that any debt securities proposed to be sold under this prospectus and the attached prospectus supplement ("offered debt securities") and any debt securities issuable upon the exercise of warrants or upon conversion or exchange of other offered securities ("underlying debt securities"), may be issued under the indenture in one or more series.

For purposes of this prospectus, any reference to the payment of principal of or premium or interest, if any, on debt securities will include additional amounts if required by the terms of the debt securities.

The indenture does not limit the amount of debt securities that may be issued thereunder from time to time. Debt securities issued under the indenture, when a single trustee is acting for all debt securities issued under the indenture, are called the "indenture securities." The indenture also provides that there may be more than one trustee thereunder, each with respect to one or more different series of indenture securities. See "Resignation of Trustee" below. At a time when two or more trustees are acting under the indenture, each with respect to only certain series, the term "indenture securities" means the one or more series of debt securities with respect to which each respective trustee is acting. In the event that there is more than one trustee under the indenture, the powers and trust obligations

Table of Contents

of each trustee described in this prospectus will extend only to the one or more series of indenture securities for which it is trustee. If two or more trustees are acting under the indenture, then the indenture securities for which each trustee is acting would be treated as if issued under separate indentures.

The indenture does not contain any provisions that give you protection in the event we issue a large amount of debt or we are acquired by another entity.

We refer you to the prospectus supplement for information with respect to any deletions from, modifications of or additions to the Events of Default or our covenants that are described below, including any addition of a covenant or other provision providing event risk or similar protection.

We have the ability to issue indenture securities with terms different from those of indenture securities previously issued and, without the consent of the holders thereof, to reopen a previous issue of a series of indenture securities and issue additional indenture securities of that series unless the reopening was restricted when that series was created.

We expect that we will usually issue debt securities in book entry only form represented by global securities.

CONVERSION AND EXCHANGE

If any debt securities are convertible into or exchangeable for other securities, the prospectus supplement will explain the terms and conditions of the conversion or exchange, including the conversion price or exchange ratio (or the calculation method), the conversion or exchange period (or how the period will be determined), if conversion or exchange will be mandatory or at the option of the holder or us, provisions for adjusting the conversion price or the exchange ratio and provisions affecting conversion or exchange in the event of the redemption of the underlying debt securities. These terms may also include provisions under which the number or amount of other securities to be received by the holders of the debt securities upon conversion or exchange would be calculated according to the market price of the other securities as of a time stated in the prospectus supplement.

PAYMENT AND PAYING AGENTS

We will pay interest to the person listed in the applicable trustee's records as the owner of the debt security at the close of business on a particular day in advance of each due date for interest, even if that person no longer owns the debt security on the interest due date. That day, usually about two weeks in advance of the interest due date, is called the "record date." Because we will pay all the interest for an interest period to the holders on the record date, holders buying and selling debt securities must work out between themselves the appropriate purchase price. The most common manner is to adjust the sales price of the debt securities to prorate interest fairly between buyer and seller based on their respective ownership periods within the particular interest period. This prorated interest amount is called "accrued interest."

Payments on Global Securities

We will make payments on a global security in accordance with the applicable policies of the depositary as in effect from time to time. Under those policies, we will make payments directly to the depositary, or its nominee, and not to any indirect holders who own beneficial interests in the global security. An indirect holder's right to those payments will be governed by the rules and practices of the depositary and its participants.

Table of Contents

Payments on Certificated Securities

We will make payments on a certificated debt security as follows. We will pay interest that is due on an interest payment date by check mailed on the interest payment date to the holder at his or her address shown on the trustee's records as of the close of business on the regular record date. We will make all payments of principal and premium, if any, by check at the office of the applicable trustee in New York, NY and/or at other offices that may be specified in the prospectus supplement or in a notice to holders against surrender of the debt security.

Alternatively, if the holder asks us to do so, we will pay any amount that becomes due on the debt security by wire transfer of immediately available funds to an account at a bank in New York City, on the due date. To request payment by wire, the holder must give the applicable trustee or other paying agent appropriate transfer instructions at least 15 business days before the requested wire payment is due. In the case of any interest payment due on an interest payment date, the instructions must be given by the person who is the holder on the relevant regular record date. Any wire instructions, once properly given, will remain in effect unless and until new instructions are given in the manner described above.

Payment When Offices Are Closed

If any payment is due on a debt security on a day that is not a business day, we will make the payment on the next day that is a business day. Payments made on the next business day in this situation will be treated under the indenture as if they were made on the original due date, except as otherwise indicated in the attached prospectus supplement. Such payment will not result in a default under any debt security or the indenture, and no interest will accrue on the payment amount from the original due date to the next day that is a business day.

Book-entry and other indirect holders should consult their banks or brokers for information on how they will receive payments on their debt securities.

EVENTS OF DEFAULT

You will have rights if an Event of Default occurs in respect of the debt securities of your series and is not cured, as described later in this subsection.

The term "Event of Default" in respect of the debt securities of your series means any of the following (unless the prospectus supplement relating to such debt securities states otherwise):

We do not pay the principal of, or any premium on, a debt security of the series on its due date, and do not cure this default within 5 days.

We do not pay interest on a debt security of the series when due, and such default is not cured within 30 days.

We do not deposit any sinking fund payment in respect of debt securities of the series on its due date, and do not cure this default within 5 days.

We remain in breach of a covenant in respect of debt securities of the series for 60 days after we receive a written notice of default stating we are in breach. The notice must be sent by either the trustee or holders of at least 25% of the principal amount of debt securities of the series.

We file for bankruptcy or certain other events of bankruptcy, insolvency or reorganization occur and remain undischarged or unstayed for a period of 60 days.

On the last business day of each of twenty-four consecutive calendar months, we have an asset coverage of less than 100%.

Table of Contents

Any other Event of Default in respect of debt securities of the series described in the applicable prospectus supplement occurs.

An Event of Default for a particular series of debt securities does not necessarily constitute an Event of Default for any other series of debt securities issued under the same or any other indenture. The trustee may withhold notice to the holders of debt securities of any default, except in the payment of principal, premium or interest, if it considers the withholding of notice to be in the best interests of the holders.

Remedies if an Event of Default Occurs

If an Event of Default has occurred and has not been cured, the trustee or the holders of at least 25% in principal amount of the debt securities of the affected series may declare the entire principal amount of all the debt securities of that series to be due and immediately payable. This is called a declaration of acceleration of maturity. In certain circumstances, a declaration of acceleration of maturity may be canceled by the holders of a majority in principal amount of the debt securities of the affected series.

The trustee is not required to take any action under the indenture at the request of any holders unless the holders offer the trustee reasonable protection from expenses and liability (called an "indemnity"). (Section 315 of the Trust Indenture Act of 1939) If reasonable indemnity is provided, the holders of a majority in principal amount of the outstanding debt securities of the relevant series may direct the time, method and place of conducting any lawsuit or other formal legal action seeking any remedy available to the trustee. The trustee may refuse to follow those directions in certain circumstances. No delay or omission in exercising any right or remedy will be treated as a waiver of that right, remedy or Event of Default.

Before you are allowed to bypass your trustee and bring your own lawsuit or other formal legal action or take other steps to enforce your rights or protect your interests relating to the debt securities, the following must occur:

You must give your trustee written notice that an Event of Default has occurred and remains uncured.

The holders of at least 25% in principal amount of all outstanding debt securities of the relevant series must make a written request that the trustee take action because of the default and must offer reasonable indemnity to the trustee against the cost and other liabilities of taking that action.

The trustee must not have taken action for 60 days after receipt of the above notice and offer of indemnity.

The holders of a majority in principal amount of the debt securities must not have given the trustee a direction inconsistent with the above notice during that 60 day period.

However, you are entitled at any time to bring a lawsuit for the payment of money due on your debt securities on or after the due date.

Holders of a majority in principal amount of the debt securities of the affected series may waive any past defaults other than:

the payment of principal, any premium or interest; or

in respect of a covenant that cannot be modified or amended without the consent of each holder.

Table of Contents

Book-entry and other indirect holders should consult their banks or brokers for information on how to give notice or direction to or make a request of the trustee and how to declare or cancel an acceleration of maturity.

Each year, we will furnish to each trustee a written statement of certain of our officers certifying that to their knowledge we are in compliance with the indenture and the debt securities, or else specifying any default.

MERGER OR CONSOLIDATION

Under the terms of the indenture, we are generally permitted to consolidate or merge with another entity. We are also permitted to sell all or substantially all of our assets to another entity. However, unless the prospectus supplement relating to certain debt securities states otherwise, we may not take any of these actions unless all the following conditions are met:

Where we merge out of existence or sell our assets, the resulting entity must agree to be legally responsible for our obligations under the debt securities.

Immediately after giving effect to such transaction, no Default or Event of Default shall have happened and be continuing.

Under the indenture, no merger or sale of assets may be made if as a result any of our property or assets or any property or assets of one of our subsidiaries, if any, would become subject to any mortgage, lien or other encumbrance unless either (a) the mortgage, lien or other encumbrance could be created pursuant to the limitation on liens covenant in the indenture without equally and ratably securing the indenture securities or (b) the indenture securities are secured equally and ratably with or prior to the debt secured by the mortgage, lien or other encumbrance.

We must deliver certain certificates and documents to the trustee.

We must satisfy any other requirements specified in the prospectus supplement relating to a particular series of debt securities.

MODIFICATION OR WAIVER

There are three types of changes we can make to the indenture and the debt securities issued thereunder.

Changes Requiring Your Approval

First, there are changes that we cannot make to your debt securities without your specific approval. The following is a list of those types of changes:

change the stated maturity of the principal of or interest on a debt security;

reduce any amounts due on a debt security;

reduce the amount of principal payable upon acceleration of the maturity of a security following a default;

adversely affect any right of repayment at the holder's option;

change the place (except as otherwise described in the prospectus or prospectus supplement) or currency of payment on a debt security;

impair your right to sue for payment;

Table of Contents

adversely affect any right to convert or exchange a debt security in accordance with its terms;

modify the subordination provisions in the indenture in a manner that is adverse to holders of the debt securities;

reduce the percentage of holders of debt securities whose consent is needed to modify or amend the indenture;

reduce the percentage of holders of debt securities whose consent is needed to waive compliance with certain provisions of the indenture or to waive certain defaults;

modify any other aspect of the provisions of the indenture dealing with supplemental indentures, modification and waiver of past defaults, changes to the quorum or voting requirements or the waiver of certain covenants; and

change any obligation we have to pay additional amounts.

Changes Not Requiring Approval

The second type of change does not require any vote by the holders of the debt securities. This type is limited to clarifications and certain other changes that would not adversely affect holders of the outstanding debt securities in any material respect. We also do not need any approval to make any change that affects only debt securities to be issued under the indenture after the change takes effect.

Changes Requiring Majority Approval

Any other change to the indenture and the debt securities would require the following approval:

If the change affects only one series of debt securities, it must be approved by the holders of a majority in principal amount of that series.

If the change affects more than one series of debt securities issued under the same indenture, it must be approved by the holders of a majority in principal amount of all of the series affected by the change, with all affected series voting together as one class for this purpose.

The holders of a majority in principal amount of all of the series of debt securities issued under an indenture, voting together as one class for this purpose, may waive our compliance with some of our covenants in that indenture. However, we cannot obtain a waiver of a payment default or of any of the matters covered by the bullet points included above under " Changes Requiring Your Approval."

Further Details Concerning Voting

When taking a vote, we will use the following rules to decide how much principal to attribute to a debt security:

For original issue discount securities, we will use the principal amount that would be due and payable on the voting date if the maturity of these debt securities were accelerated to that date because of a default.

For debt securities whose principal amount is not known (for example, because it is based on an index), we will use a special rule for that debt security described in the prospectus supplement.

Table of Contents

For debt securities denominated in one or more foreign currencies, we will use the U.S. dollar equivalent.

Debt securities will not be considered outstanding, and therefore not eligible to vote, if we have deposited or set aside in trust money for their payment or redemption. Debt securities will also not be eligible to vote if they have been fully defeased as described later under "Defeasance Full Defeasance."

We will generally be entitled to set any day as a record date for the purpose of determining the holders of outstanding indenture securities that are entitled to vote or take other action under the indenture. If we set a record date for a vote or other action to be taken by holders of one or more series, that vote or action may be taken only by persons who are holders of outstanding indenture securities of those series on the record date and must be taken within eleven months following the record date.

Book-entry and other indirect holders should consult their banks or brokers for information on how approval may be granted or denied if we seek to change the indenture or the debt securities or request a waiver.

DEFEASANCE

The following provisions will be applicable to each series of debt securities unless we state in the applicable prospectus supplement that the provisions of covenant defeasance and full defeasance will not be applicable to that series.

Covenant Defeasance

Under current United States federal tax law, we can make the deposit described below and be released from some of the restrictive covenants in the indenture under which the particular series was issued. This is called "covenant defeasance." In that event, you would lose the protection of those restrictive covenants but would gain the protection of having money and government securities set aside in trust to repay your debt securities. If applicable, you also would be released from the subordination provisions described under "Indenture Provisions Subordination" below. In order to achieve covenant defeasance, we must do the following:

If the debt securities of the particular series are denominated in U.S. dollars, we must deposit in trust for the benefit of all holders of such debt securities a combination of money and United States government or United States government agency notes or bonds that will generate enough cash to make interest, principal and any other payments on the debt securities on their various due dates.

We must deliver to the trustee a legal opinion of our counsel confirming that, under current U.S. federal income tax law, we may make the above deposit without causing you to be taxed on the debt securities any differently than if we did not make the deposit and just repaid the debt securities ourselves at maturity.

We must deliver to the trustee a legal opinion of our counsel stating that the above deposit does not require registration by us under the Investment Company Act, as amended, and a legal opinion and officers' certificate stating that all conditions precedent to covenant defeasance have been complied with.

If we accomplish covenant defeasance, you can still look to us for repayment of the debt securities if there were a shortfall in the trust deposit or the trustee is prevented from making payment. For example, if one of the remaining Events of Default occurred (such as our bankruptcy) and the debt securities became immediately due and payable, there might be a shortfall. Depending on the event causing the default, you may not be able to obtain payment of the shortfall.

Table of Contents

Full Defeasance

If there is a change in U.S. federal tax law, as described below, we can legally release ourselves from all payment and other obligations on the debt securities of a particular series (called "full defeasance") if we put in place the following other arrangements for you to be repaid:

If the debt securities of the particular series are denominated in U.S. dollars, we must deposit in trust for the benefit of all holders of such debt securities a combination of money and United States government or United States government agency notes or bonds that will generate enough cash to make interest, principal and any other payments on the debt securities on their various due dates.

We must deliver to the trustee a legal opinion confirming that there has been a change in current U.S. federal tax law or an IRS ruling that allows us to make the above deposit without causing you to be taxed on the debt securities any differently than if we did not make the deposit and just repaid the debt securities ourselves at maturity. Under current U.S. federal tax law, the deposit and our legal release from the debt securities would be treated as though we paid you your share of the cash and notes or bonds at the time the cash and notes or bonds were deposited in trust in exchange for your debt securities and you would recognize gain or loss on the debt securities at the time of the deposit.

We must deliver to the trustee a legal opinion of our counsel stating that the above deposit does not require registration by us under the Investment Company Act, as amended, and a legal opinion and officers' certificate stating that all conditions precedent to defeasance have been complied with.

If we ever did accomplish full defeasance, as described above, you would have to rely solely on the trust deposit for repayment of the debt securities. You could not look to us for repayment in the unlikely event of any shortfall. Conversely, the trust deposit would most likely be protected from claims of our lenders and other creditors if we ever became bankrupt or insolvent. If applicable, you would also be released from the subordination provisions described later under "Indenture Provisions Subordination."

FORM, EXCHANGE AND TRANSFER OF CERTIFICATED REGISTERED SECURITIES

Holders may exchange their certificated securities, if any, for debt securities of smaller denominations or combined into fewer debt securities of larger denominations, as long as the total principal amount is not changed.

Holders may exchange or transfer their certificated securities, if any, at the office of their trustee. We have appointed the trustee to act as our agent for registering debt securities in the names of holders transferring debt securities. We may appoint another entity to perform these functions or perform them ourselves.

Holders will not be required to pay a service charge to transfer or exchange their certificated securities, if any, but they may be required to pay any tax or other governmental charge associated with the transfer or exchange. The transfer or exchange will be made only if our transfer agent is satisfied with the holder's proof of legal ownership.

If we have designated additional transfer agents for your debt security, they will be named in your prospectus supplement. We may appoint additional transfer agents or cancel the appointment of any particular transfer agent. We may also approve a change in the office through which any transfer agent acts.

If any certificated securities of a particular series are redeemable and we redeem less than all the debt securities of that series, we may block the transfer or exchange of those debt securities during

Table of Contents

the period beginning 15 days before the day we mail the notice of redemption and ending on the day of that mailing, in order to freeze the list of holders to prepare the mailing. We may also refuse to register transfers or exchanges of any certificated securities selected for redemption, except that we will continue to permit transfers and exchanges of the unredeemed portion of any debt security that will be partially redeemed.

RESIGNATION OF TRUSTEE

Each trustee may resign or be removed with respect to one or more series of indenture securities provided that a successor trustee is appointed to act with respect to these series. In the event that two or more persons are acting as trustee with respect to different series of indenture securities under the indenture, each of the trustees will be a trustee of a trust separate and apart from the trust administered by any other trustee.

INDENTURE PROVISIONS SUBORDINATION

Upon any distribution of our assets upon our dissolution, winding up, liquidation or reorganization, the payment of the principal of (and premium, if any) and interest, if any, on any indenture securities denominated as subordinated debt securities is to be subordinated to the extent provided in the indenture in right of payment to the prior payment in full of all Senior Indebtedness (as defined below), but our obligation to you to make payment of the principal of (and premium, if any) and interest, if any, on such subordinated debt securities will not otherwise be affected. In addition, no payment on account of principal (or premium, if any), sinking fund or interest, if any, may be made on such subordinated debt securities at any time unless full payment of all amounts due in respect of the principal (and premium, if any), sinking fund and interest on Senior Indebtedness has been made or duly provided for in money or money's worth.

In the event that, notwithstanding the foregoing, any payment by us is received by the trustee in respect of subordinated debt securities or by the holders of any of such subordinated debt securities before all Senior Indebtedness is paid in full, the payment or distribution must be paid over to the holders of the Senior Indebtedness or on their behalf for application to the payment of all the Senior Indebtedness remaining unpaid until all the Senior Indebtedness has been paid in full, after giving effect to any concurrent payment or distribution to the holders of the Senior Indebtedness. Subject to the payment in full of all Senior Indebtedness upon this distribution by us, the holders of such subordinated debt securities will be subrogated to the rights of the holders of the Senior Indebtedness to the extent of payments made to the holders of the Senior Indebtedness out of the distributive share of such subordinated debt securities.

By reason of this subordination, in the event of a distribution of our assets upon our insolvency, certain of our senior creditors may recover more, ratably, than holders of any subordinated debt securities. The indenture provides that these subordination provisions will not apply to money and securities held in trust under the defeasance provisions of the indenture.

Senior Indebtedness is defined in the indenture as the principal of (and premium, if any) and unpaid interest on:

our indebtedness (including indebtedness of others guaranteed by us), whenever created, incurred, assumed or guaranteed, for money borrowed (other than indenture securities issued under the indenture and denominated as subordinated debt securities), unless in the instrument creating or evidencing the same or under which the same is outstanding it is provided that this indebtedness is not senior or prior in right of payment to the subordinated debt securities, and

renewals, extensions, modifications and refinancings of any of this indebtedness.

Table of Contents

If this prospectus is being delivered in connection with the offering of a series of indenture securities denominated as subordinated debt securities, the accompanying prospectus supplement will set forth the approximate amount of our Senior Indebtedness outstanding as of a recent date.

THE TRUSTEE UNDER THE INDENTURE

U.S. Bank National Association will serve as the trustee under the indenture.

CERTAIN CONSIDERATIONS RELATING TO FOREIGN CURRENCIES

Debt securities denominated or payable in foreign currencies may entail significant risks. These risks include the possibility of significant fluctuations in the foreign currency markets, the imposition or modification of foreign exchange controls and potential illiquidity in the secondary market. These risks will vary depending upon the currency or currencies involved and will be more fully described in the applicable prospectus supplement.

BOOK-ENTRY DEBT SECURITIES

The Depository Trust Company ("DTC") will act as securities depository for the debt securities. The debt securities will be issued as fully registered securities registered in the name of Cede & Co. (DTC's partnership nominee) or such other name as may be requested by an authorized representative of DTC. One fully-registered certificate will be issued for the debt securities, in the aggregate principal amount of such issue, and will be deposited with DTC.

DTC is a limited-purpose trust company organized under the New York Banking Law, a "banking organization" within the meaning of the New York Banking Law, a member of the Federal Reserve System, a "clearing corporation" within the meaning of the New York Uniform Commercial Code, and a "clearing agency" registered pursuant to the provisions of Section 17A of the Securities Exchange Act of 1934. DTC holds and provides asset servicing for over 3.5 million issues of U.S. and non-U.S. equity, corporate and municipal debt issues, and money market instruments from over 100 countries that DTC's participants ("Direct Participants") deposit with DTC. DTC also facilitates the post-trade settlement among Direct Participants of sales and other securities transactions in deposited securities through electronic computerized book-entry transfers and pledges between Direct Participants' accounts. This eliminates the need for physical movement of securities certificates. Direct Participants include both U.S. and non-U.S. securities brokers and dealers, banks, trust companies, clearing corporations, and certain other organizations. DTC is a wholly owned subsidiary of The Depository Trust & Clearing Corporation ("DTCC").

DTCC is the holding company for DTC, National Securities Clearing Corporation and Fixed Income Clearing Corporation, all of which are registered clearing agencies. DTCC is owned by the users of its regulated subsidiaries. Access to the DTC system is also available to others such as both U.S. and non-U.S. securities brokers and dealers, banks, trust companies and clearing corporations that clear through or maintain a custodial relationship with a Direct Participant, either directly or indirectly ("Indirect Participants"). DTC has Standard & Poor's highest rating: AAA. The DTC Rules applicable to its participants are on file with the SEC. More information about DTC can be found at www.dtcc.com and www.dtc.com.

Purchases of debt securities under the DTC system must be made by or through Direct Participants, which will receive a credit for the debt securities on DTC's records. The ownership interest of each actual purchaser of each security ("Beneficial Owner") is in turn to be recorded on the Direct and Indirect Participants' records. Beneficial Owners will not receive written confirmation from DTC of their purchase. Beneficial Owners are, however, expected to receive written confirmations providing details of the transaction, as well as periodic statements of their holdings, from the Direct or Indirect Participant through which the Beneficial Owner entered into the transaction. Transfers of

Table of Contents

ownership interests in the debt securities are to be accomplished by entries made on the books of Direct and Indirect Participants acting on behalf of Beneficial Owners. Beneficial Owners will not receive certificates representing their ownership interests in debt securities, except in the event that use of the book-entry system for the debt securities is discontinued.

To facilitate subsequent transfers, all debt securities deposited by Direct Participants with DTC are registered in the name of DTC's partnership nominee, Cede & Co. or such other name as may be requested by an authorized representative of DTC. The deposit of debt securities with DTC and their registration in the name of Cede & Co. or such other DTC nominee do not effect any change in beneficial ownership. DTC has no knowledge of the actual Beneficial Owners of the debt securities; DTC's records reflect only the identity of the Direct Participants to whose accounts such debt securities are credited, which may or may not be the Beneficial Owners. The Direct and Indirect Participants will remain responsible for keeping account of their holdings on behalf of their customers.

Conveyance of notices and other communications by DTC to Direct Participants, by Direct Participants to Indirect Participants, and by Direct Participants and Indirect Participants to Beneficial Owners will be governed by arrangements among them, subject to any statutory or regulatory requirements as may be in effect from time to time.

Redemption notices shall be sent to DTC. If less than all of the debt securities within an issue are being redeemed, DTC's practice is to determine by lot the amount of the interest of each Direct Participant in such issue to be redeemed.

Neither DTC nor Cede & Co. (nor such other DTC nominee) will consent or vote with respect to the debt securities unless authorized by a Direct Participant in accordance with DTC's Procedures. Under its usual procedures, DTC mails an Omnibus Proxy to us as soon as possible after the record date. The Omnibus Proxy assigns Cede & Co.'s consenting or voting rights to those Direct Participants to whose accounts the debt securities are credited on the record date (identified in a listing attached to the Omnibus Proxy).

Redemption proceeds, distributions, and dividend payments on the debt securities will be made to Cede & Co., or such other nominee as may be requested by an authorized representative of DTC. DTC's practice is to credit Direct Participants' accounts upon DTC's receipt of funds and corresponding detail information from us or the trustee on the payment date in accordance with their respective holdings shown on DTC's records. Payments by Participants to Beneficial Owners will be governed by standing instructions and customary practices, as is the case with securities held for the accounts of customers in bearer form or registered in "street name," and will be the responsibility of such Participant and not of DTC nor its nominee, the trustee, or us, subject to any statutory or regulatory requirements as may be in effect from time to time. Payment of redemption proceeds, distributions, and dividend payments to Cede & Co. (or such other nominee as may be requested by an authorized representative of DTC) is the responsibility of us or the trustee, but disbursement of such payments to Direct Participants will be the responsibility of DTC, and disbursement of such payments to the Beneficial Owners will be the responsibility of Direct and Indirect Participants.

DTC may discontinue providing its services as securities depository with respect to the debt securities at any time by giving reasonable notice to us or to the trustee. Under such circumstances, in the event that a successor securities depository is not obtained, certificates are required to be printed and delivered. We may decide to discontinue use of the system of book-entry-only transfers through DTC (or a successor securities depository). In that event, certificates will be printed and delivered to DTC.

The information in this section concerning DTC and DTC's book-entry system has been obtained from sources that we believe to be reliable, but we take no responsibility for the accuracy thereof.

REGULATION

We have elected to be regulated as a BDC under the Investment Company Act and have elected to be treated as a RIC under Subchapter M of the Code. As with other companies regulated by the Investment Company Act, a BDC must adhere to certain substantive regulatory requirements. The Investment Company Act contains prohibitions and restrictions relating to transactions between BDCs and their affiliates (including any investment advisers or sub-advisers), principal underwriters and certain affiliates of those affiliates or underwriters. Among other things, we cannot invest in any portfolio company in which any of the funds managed by Ares currently has an investment (although we may co-invest on a concurrent basis with other funds managed by Ares, subject to compliance with existing regulatory guidance, applicable regulations and our allocation procedures). Some of these co-investments would only be permitted pursuant to an exemptive order from the SEC. We have applied for an exemptive order from the SEC that would permit us to co-invest with funds managed by Ares Capital Management. Any such order will be subject to certain terms and conditions. There is no assurance that the application for exemptive relief will be granted by the SEC. Accordingly, we cannot assure you that we will be permitted to co-invest with funds managed by Ares. See "Risk Factors Risks Relating to Our Business We may not replicate Ares' historical success and our ability to enter into transactions with Ares and our other affiliates is restricted."

The Investment Company Act also requires that a majority of our directors be persons other than "interested persons," as that term is defined in the Investment Company Act. In addition, the Investment Company Act provides that we may not change the nature of our business so as to cease to be, or to withdraw our election as, a BDC unless that change is approved by a majority of our outstanding voting securities. Under the Investment Company Act, the vote of holders of a majority of outstanding voting securities means the vote of the holders of the lesser of: (a) 67% or more of the outstanding shares of our common stock present at a meeting or represented by proxy if holders of more than 50% of the shares of our common stock are present or represented by proxy or (b) more than 50% of the outstanding shares of our common stock.

We may invest up to 100% of our assets in securities acquired directly from issuers in privately negotiated transactions. With respect to such securities, we may, for the purpose of public resale, be deemed an "underwriter" as that term is defined in the Securities Act. Our intention is to not write (sell) or buy put or call options to manage risks associated with the publicly traded securities of our portfolio companies, except that we may enter into hedging transactions to manage the risks associated with interest rate and currency fluctuations. However, we may purchase or otherwise receive warrants to purchase the common stock of our portfolio companies in connection with acquisition financing or other investment. Similarly, in connection with an acquisition, we may acquire rights to require the issuers of acquired securities or their affiliates to repurchase them under certain circumstances. We also do not intend to acquire securities issued by any investment company that exceed the limits imposed by the Investment Company Act. Under these limits, we generally cannot acquire more than 3% of the voting stock of any investment company (as defined in the Investment Company Act), invest more than 5% of the value of our total assets in the securities of one investment company or invest more than 10% of the value of our total assets in the securities of investment companies in the aggregate. With regard to that portion of our portfolio invested in securities issued by investment companies, it should be noted that such investments might subject our stockholders to additional expenses. None of these are fundamental policies, and they may be changed without stockholder approval.

QUALIFYING ASSETS

A BDC must have been organized and have its principal place of business in the United States and must be operated for the purpose of making investments in the types of securities described in (1), (2) or (3) below. Thus, under the Investment Company Act, a BDC may not acquire any asset other than assets of the type listed in Section 55(a) of the Investment Company Act, which are referred to as

Table of Contents

qualifying assets, unless, at the time the acquisition is made, qualifying assets represent at least 70% of the company's total assets. The principal categories of qualifying assets relevant to our business are the following:

- (1)

 Securities purchased in transactions not involving any public offering from the issuer of such securities, which issuer (subject to certain limited exceptions):
 - (a)

 is an eligible portfolio company, or from any person who is, or has been during the preceding 13 months, an affiliated person of an eligible portfolio company, or from any other person, subject to such rules as may be prescribed by the SEC. An eligible portfolio company is defined in the Investment Company Act as any issuer that:
 - (i) is organized under the laws of, and has its principal place of business in, the United States;
 - (ii) is not an investment company (other than a small business investment company wholly owned by the BDC) or a company that would be an investment company but for certain exclusions under the Investment Company Act; and
 - (iii) does not have any class of securities listed on a national securities exchange;
 - (b) is a company that meets the requirements of (a)(i) and (ii) above, but is not an eligible portfolio company because it has issued a class of securities on a national securities exchange, if:
 - (i) at the time of the purchase, we own at least 50% of the (x) greatest number of equity securities of such issuer and securities convertible into or exchangeable for such securities; and (y) the greatest amount of debt securities of such issuer, held by us at any point in time during the period when such issuer was an eligible portfolio company; and
 - (ii) we are one of the 20 largest holders of record of such issuer's outstanding voting securities; or
 - is a company that meets the requirements of (a)(i) and (ii) above, but is not an eligible portfolio company because it has issued a class of securities on a national securities exchange, if the aggregate market value of such company's outstanding voting and non-voting common equity is less than \$250.0 million.
- (2) Securities of any eligible portfolio company that we control.
- Securities purchased in a private transaction from a U.S. issuer that is not an investment company or from an affiliated person of the issuer, or in transactions incident thereto, if the issuer is in bankruptcy and subject to reorganization or if the issuer, immediately prior to the purchase of its securities was unable to meet its obligations as they came due without material assistance other than conventional lending or financing arrangements.
- (4)

 Securities of an eligible portfolio company purchased from any person in a private transaction if there is no ready market for such securities and we already own 60% of the outstanding equity of the eligible portfolio company.

(5)

Securities received in exchange for or distributed on or with respect to securities described in (1) through (4) above, or pursuant to the exercise of warrants or rights relating to such securities.

(6)

Cash, cash items, U.S. Government securities or high-quality debt securities maturing in one year or less from the time of investment.

MANAGERIAL ASSISTANCE TO PORTFOLIO COMPANIES

In order to count portfolio securities as qualifying assets for the purpose of the 70% test discussed above under "Qualifying Assets," the BDC must either control the issuer of the securities or must offer to make available to the issuer of the securities (other than small and solvent companies described above) significant managerial assistance; except that, where the BDC purchases such securities in conjunction with one or more other persons acting together, one of the other persons in the group may make available such managerial assistance (as long as the BDC itself does not make available significant managerial assistance solely in this fashion). Making available managerial assistance means, among other things, exercising control over the management or policies of the portfolio company or any arrangement whereby the BDC, through its directors, officers or employees, offers to provide, and, if the offer is accepted, does so provide, significant guidance and counsel concerning the management, operations or business objectives and policies of a portfolio company.

TEMPORARY INVESTMENTS

Pending investment in other types of "qualifying assets," as described above, our investments may consist of cash, cash items, U.S. Government securities or high-quality debt securities maturing in one year or less from the time of investment, which we refer to, collectively, as "temporary investments," so that 70% of our assets are qualifying assets. Typically, we will invest in U.S. Treasury bills or in repurchase agreements, provided that such agreements are fully collateralized by cash or securities issued by the U.S. Government or its agencies. A repurchase agreement involves the purchase by an investor, such as us, of a specified security and the simultaneous agreement by the seller to repurchase it at an agreed-upon future date and at a price which is greater than the purchase price by an amount that reflects an agreed-upon interest rate. There is no percentage restriction on the proportion of our assets that may be invested in such repurchase agreements. However, if more than 25% of our total assets constitute repurchase agreements from a single counterparty, we may not meet the diversification tests in order to qualify as a RIC. Thus, we do not intend to enter into repurchase agreements with a single counterparty in excess of this limit. Our investment adviser will monitor the creditworthiness of the counterparties with which we enter into repurchase agreement transactions.

INDEBTEDNESS AND SENIOR SECURITIES

We are permitted, under specified conditions, to issue multiple classes of indebtedness and one class of stock senior to our common stock if our asset coverage, as defined in the Investment Company Act, is at least equal to 200% immediately after each such issuance. In addition, while any indebtedness and senior securities remain outstanding, we must make provisions to prohibit any distribution to our stockholders or the repurchase of such securities or shares unless we meet the applicable asset coverage ratios at the time of the distribution or repurchase. Specifically, we may be precluded from declaring dividends or repurchasing shares of our common stock unless our asset coverage is at least 200%. We may also borrow amounts up to 5% of the value of our total assets for temporary or emergency purposes without regard to asset coverage. For a discussion of the risks associated with leverage, see "Risk Factors Risks Relating to Our Business Regulations governing our operation as a BDC affect our ability to, and the way in which we, raise additional capital."

CODE OF ETHICS

We and Ares Capital Management have each adopted a code of ethics pursuant to Rule 17j-1 under the Investment Company Act that establishes procedures for personal investments and restricts certain personal securities transactions. Personnel subject to each code may invest in securities for their personal investment accounts, including securities that may be purchased or held by us, so long as such investments are made in accordance with the code's requirements. Our code of ethics is filed as an

exhibit to our registration statement of which this prospectus is a part. For information on how to obtain a copy of the code of ethics, see "Available Information."

PROXY VOTING POLICIES AND PROCEDURES

SEC-registered advisers that have the authority to vote (client) proxies (which authority may be implied from a general grant of investment discretion) are required to adopt policies and procedures reasonably designed to ensure that the adviser votes proxies in the best interests of its clients. Registered advisers also must maintain certain records on proxy voting. In most cases, we invest in securities that do not generally entitle it to voting rights in its portfolio companies. When we do have voting rights, we delegate the exercise of such rights to Ares Capital Management. Ares Capital Management's proxy voting policies and procedures are summarized below:

In determining how to vote, officers of our investment adviser consult with each other and other investment professionals of Ares, taking into account our and our investors' interests as well as any potential conflicts of interest. Our investment adviser consults with legal counsel to identify potential conflicts of interest. Where a potential conflict of interest exists, our investment adviser may, if it so elects, resolve it by following the recommendation of a disinterested third party, by seeking the direction of the independent directors of the Company or, in extreme cases, by abstaining from voting. While our investment adviser may retain an outside service to provide voting recommendations and to assist in analyzing votes, our investment adviser will not delegate its voting authority to any third party.

An officer of Ares Capital Management keeps a written record of how all such proxies are voted. Our investment adviser retains records of (a) proxy voting policies and procedures, (b) all proxy statements received (or it may rely on proxy statements filed on the SEC's EDGAR system in lieu thereof), (c) all votes cast, (d) investor requests for voting information and (e) any specific documents prepared or received in connection with a decision on a proxy vote. If it uses an outside service, our investment adviser may rely on such service to maintain copies of proxy statements and records, so long as such service will provide a copy of such documents promptly upon request.

Our investment adviser's proxy voting policies are not exhaustive and are designed to be responsive to the wide range of issues that may be subject to a proxy vote. In general, our investment adviser votes our proxies in accordance with these guidelines unless: (a) it has determined otherwise due to the specific and unusual facts and circumstances with respect to a particular vote, (b) the subject matter of the vote is not covered by these guidelines, (c) a material conflict of interest is present or (d) we find it necessary to vote contrary to our general guidelines to maximize stockholder value or the best interests of Ares Capital. In reviewing proxy issues, our investment adviser generally uses the following guidelines:

Elections of Directors: In general, our investment adviser will vote in favor of the management-proposed slate of directors. If there is a proxy fight for seats on a portfolio company's board of directors, or our investment adviser determines that there are other compelling reasons for withholding our vote, it will determine the appropriate vote on the matter. Our investment adviser may withhold votes for directors when it (a) believes a direct conflict of interest exists between the interests of the director and the stockholders, (b) concludes that the actions of the director are unlawful, unethical or negligent or (c) believes the board is entrenched in or dealing inadequately with performance problems, and/or acting with insufficient independence between the board and management. Finally, our investment adviser may withhold votes for directors of non-U.S. issuers where there is insufficient information about the nominees disclosed in the proxy statement.

Appointment of Auditors: We believe that a portfolio company remains in the best position to choose its independent auditors and our investment adviser will generally support management's recommendation in this regard.

Table of Contents

Changes in Capital Structure: Changes in a portfolio company's charter or bylaws may be required by state or federal regulation. In general, our investment adviser will cast our votes in accordance with the management on such proposals. However, our investment adviser will consider carefully any proposal regarding a change in corporate structure that is not required by state or federal regulation.

Corporate Restructurings, Mergers and Acquisitions: We believe proxy votes dealing with corporate reorganizations are an extension of the investment decision. Accordingly, our investment adviser will analyze such proposals on a case-by-case basis and vote in accordance with its perception of our interests.

Proposals Affecting Stockholder Rights: We will generally vote in favor of proposals that give stockholders a greater voice in the affairs of a portfolio company and oppose any measure that seeks to limit such rights. However, when analyzing such proposals, our investment adviser will balance the financial impact of the proposal against any impairment of stockholder rights as well as of our investment in the portfolio company.

Corporate Governance: We recognize the importance of good corporate governance. Accordingly, our investment adviser will generally favor proposals that promote transparency and accountability within a portfolio company.

Anti-Takeover Measures: Our investment adviser will evaluate, on a case-by-case basis, any proposals regarding anti-takeover measures to determine the measure's likely effect on stockholder value dilution.

Stock Splits: Our investment adviser will generally vote with management on stock split matters.

Limited Liability of Directors: Our investment adviser will generally vote with management on matters that could adversely affect the limited liability of directors.

Social and Corporate Responsibility: Our investment adviser will review proposals related to social, political and environmental issues to determine whether they may adversely affect stockholder value. Our investment adviser may abstain from voting on such proposals where they do not have a readily determinable financial impact on stockholder value.

Stockholders may obtain information regarding how we voted proxies with respect to our portfolio securities during the twelve-month period ended June 30, 2009 free of charge by making a written request for proxy voting information to: Ares Capital Corporation, 2000 Avenue of the Stars, 12th Floor, Los Angeles, California 90067 or by calling us collect at (310) 401-4200.

PRIVACY PRINCIPLES

We are committed to maintaining the privacy of our stockholders and to safeguarding their non-public personal information. The following information is provided to help you understand what personal information we collect, how we protect that information and why, in certain cases, we may share information with select other parties.

Generally, we do not receive any non-public personal information relating to our stockholders, although certain non-public personal information of our stockholders may become available to us. The non-public personal information that we may receive falls into the following categories:

information we receive from stockholders, whether we receive it orally, in writing or electronically. This includes stockholders' communications to us concerning their investment;

Table of Contents

information about stockholders' transactions and history with us; or

other general information that we may obtain about stockholders, such as demographic and contact information such as a person's address.

We do not disclose any non-public personal information about our stockholders or former stockholders to anyone, except:

to our affiliates (such as our investment adviser and administrator) and their employees that have a legitimate business need for the information;

to our service providers (such as our accountants, attorneys, custodians, transfer agent, underwriters and proxy solicitors) and their employees, as is necessary to service recordholder accounts or otherwise provide the applicable services;

to comply with court orders, subpoenas, lawful discovery requests, or other legal or regulatory requirements; or

as allowed or required by applicable law or regulation.

When the Company shares non-public stockholder personal information referred to above, the information is made available for limited business purposes and under controlled circumstances designed to protect our stockholders' privacy. The Company does not permit use of stockholder information for any non-business or marketing purpose, nor does the Company permit third parties to rent, sell, trade or otherwise release or disclose information to any other party.

The Company's service providers, such as its adviser, administrator, and transfer agent, are required to maintain physical, electronic, and procedural safeguards to protect stockholder non-public personal information; to prevent unauthorized access or use; and to dispose of such information when it is no longer required.

Personnel of our affiliates may access stockholder information only for business purposes. The degree of access is based on the sensitivity of the information and on personnel need for the information to service a stockholder's account or comply with legal requirements.

If a stockholder ceases to be a stockholder, we will adhere to the privacy policies and practices as described above. We may choose to modify our privacy policies at any time. Before we do so, we will notify stockholders and provide a description of our privacy policy.

In the event of a corporate change in control resulting from, for example, a sale to, or merger with, another entity, or in the event of a sale of assets, we reserve the right to transfer stockholders' non-public personal information to the new party in control or the party acquiring assets.

OTHER

We have designated a chief compliance officer and established a compliance program pursuant to the requirements of the Investment Company Act. We are periodically examined by the SEC for compliance with the Investment Company Act.

We are required to provide and maintain a bond issued by a reputable fidelity insurance company to protect us against larceny and embezzlement. Furthermore, as a BDC, we are prohibited from protecting any director or officer against any liability to the Company or our stockholders arising from willful misfeasance, bad faith, gross negligence or reckless disregard of the duties involved in the conduct of such person's office.

Table of Contents

Compliance with the Sarbanes-Oxley Act of 2002 and The NASDAQ Global Select Market Corporate Governance Regulations

The Sarbanes-Oxley Act of 2002 (the "Sarbanes-Oxley Act") imposes a wide variety of regulatory requirements on publicly-held companies and their insiders. Many of these requirements affect us. The Sarbanes-Oxley Act has required us to review our policies and procedures to determine whether we comply with the Sarbanes-Oxley Act and the regulations promulgated thereunder. We will continue to monitor our compliance with all future regulations that are adopted under the Sarbanes-Oxley Act and will take actions necessary to ensure that we are in compliance therewith.

In addition, The NASDAQ Global Select Market has adopted various corporate governance requirements as part of its listing standards. We believe we are in compliance with such corporate governance listing standards. We will continue to monitor our compliance with all future listing standards and will take actions necessary to ensure that we are in compliance therewith.

CUSTODIAN, TRANSFER AND DIVIDEND PAYING AGENT AND REGISTRAR

Our securities are held under a custody agreement by U.S. Bank National Association. The address of the custodian is Corporate Trust Services, One Federal Street, 3rd Floor, Boston, MA 02110. Computershare Investor Services, LLC acts as our transfer agent, dividend paying agent and registrar. The principal business address of Computershare is 250 Royall Street, Canton, Massachusetts 02021, telephone number: (312) 588-4993.

BROKERAGE ALLOCATION AND OTHER PRACTICES

Since we generally acquire and dispose of our investments in privately negotiated transactions, we infrequently use brokers in the normal course of business.

Subject to policies established by our board of directors, the investment adviser, Ares Capital Management, is primarily responsible for the execution of the publicly traded securities portion of our portfolio transactions and the allocation of brokerage commissions. The investment adviser does not expect to execute transactions through any particular broker or dealer, but seeks to obtain the best net results for the Company, taking into account such factors as price (including the applicable brokerage commission or dealer spread), size of order, difficulty of execution, and operational facilities of the firm and the firm's risk and skill in positioning blocks of securities.

While the investment adviser generally seeks reasonably competitive trade execution costs, we will not necessarily pay the lowest spread or commission available. Subject to applicable legal requirements, the investment adviser may select a broker based partly upon brokerage or research services provided to the investment adviser and us and any other clients. In return for such services, we may pay a higher commission than other brokers would charge if the investment adviser determines in good faith that such commission is reasonable in relation to the services provided.

We have not paid any brokerage commissions during the three most recent fiscal years.

PLAN OF DISTRIBUTION

We may offer, from time to time, in one or more offerings or series, up to \$1,500,000,000 of our common stock, preferred stock, debt securities, subscription rights to purchase shares of our common stock or warrants representing rights to purchase shares of our common stock, preferred stock or debt securities, separately or as units comprised of any combination of the foregoing, in one or more underwritten public offerings, at-the-market offerings, negotiated transactions, block trades, best efforts or a combination of these methods. We may sell the securities through underwriters or dealers, directly to one or more purchasers, including existing stockholders in a rights offering, through agents or through a combination of any such methods of sale. In the case of a rights offering, the applicable prospectus supplement will set forth the number of shares of our common stock issuable upon the exercise of each right and the other terms of such rights offering. Any underwriter or agent involved in the offer and sale of the securities will be named in the applicable prospectus supplement. A prospectus supplement or supplements will also describe the terms of the offering of the securities, including: the purchase price of the securities and the proceeds we will receive from the sale; any over-allotment options under which underwriters may purchase additional securities from us; any agency fees or underwriting discounts and other items constituting agents' or underwriters' compensation; the public offering price; any discounts or concessions allowed or re-allowed or paid to dealers; and any securities exchange or market on which the securities may be listed. Only underwriters named in the prospectus supplement will be underwriters of the securities offered by the prospectus supplement.

The distribution of the securities may be effected from time to time in one or more transactions at a fixed price or prices, which may be changed, at prevailing market prices at the time of sale, at prices related to such prevailing market prices, or at negotiated prices, provided, however, that the offering price per share of our common stock, less any underwriting commissions or discounts, must equal or exceed the net asset value per share of our common stock at the time of the offering except (a) in connection with a rights offering to our existing stockholders, (b) with the consent of the majority of our common stockholders or (c) under such circumstances as the SEC may permit. The price at which securities may be distributed may represent a discount from prevailing market prices.

In connection with the sale of the securities, underwriters or agents may receive compensation from us or from purchasers of the securities, for whom they may act as agents, in the form of discounts, concessions or commissions. Underwriters may sell the securities to or through dealers and such dealers may receive compensation in the form of discounts, concessions or commissions from the underwriters and/or commissions from the purchasers for whom they may act as agents. Underwriters, dealers and agents that participate in the distribution of the securities may be deemed to be underwriters under the Securities Act, and any discounts and commissions they receive from us and any profit realized by them on the resale of the securities may be deemed to be underwriting discounts and commissions under the Securities Act. Any such underwriter or agent will be identified and any such compensation received from us will be described in the applicable prospectus supplement. The maximum aggregate commission or discount to be received by any member of FINRA or independent broker-dealer will not be greater than 8% of the gross proceeds of the sale of securities offered pursuant to this prospectus and any applicable prospectus supplement. We may also reimburse the underwriter or agent for certain fees and legal expenses incurred by it.

Any underwriter may engage in over-allotment, stabilizing transactions, short-covering transactions and penalty bids in accordance with Regulation M under the Exchange Act. Over-allotment involves sales in excess of the offering size, which create a short position. Stabilizing transactions permit bids to purchase the underlying security so long as the stabilizing bids do not exceed a specified maximum price. Syndicate-covering or other short-covering transactions involve purchases of the securities, either through exercise of the over-allotment option or in the open market after the distribution is completed, to cover short positions. Penalty bids permit the underwriters to

Table of Contents

reclaim a selling concession from a dealer when the securities originally sold by the dealer are purchased in a stabilizing or covering transaction to cover short positions. Those activities may cause the price of the securities to be higher than it would otherwise be. If commenced, the underwriters may discontinue any of the activities at any time.

Any underwriters that are qualified market makers on the NASDAQ Global Market may engage in passive market making transactions in our common stock on the NASDAQ Global Market in accordance with Regulation M under the Exchange Act, during the business day prior to the pricing of the offering, before the commencement of offers or sales of our common stock. Passive market makers must comply with applicable volume and price limitations and must be identified as passive market makers. In general, a passive market maker must display its bid at a price not in excess of the highest independent bid for such security; if all independent bids are lowered below the passive market maker's bid, however, the passive market maker's bid must then be lowered when certain purchase limits are exceeded. Passive market making may stabilize the market price of the securities at a level above that which might otherwise prevail in the open market and, if commenced, may be discontinued at any time.

We may sell securities directly or through agents we designate from time to time. We will name any agent involved in the offering and sale of securities and we will describe any commissions we will pay the agent in the prospectus supplement. Unless the prospectus supplement states otherwise, our agent will act on a best-efforts basis for the period of its appointment.

Unless otherwise specified in the applicable prospectus supplement, each class or series of securities will be a new issue with no trading market, other than our common stock, which is traded on The NASDAQ Global Select Market. We may elect to list any other class or series of securities on any exchanges, but we are not obligated to do so. We cannot guarantee the liquidity of the trading markets for any securities.

Under agreements that we may enter, underwriters, dealers and agents who participate in the distribution of shares of our securities may be entitled to indemnification by us against certain liabilities, including liabilities under the Securities Act, or contribution with respect to payments that the agents or underwriters may make with respect to these liabilities. Underwriters, dealers and agents may engage in transactions with, or perform services for, us in the ordinary course of business.

If so indicated in the applicable prospectus supplement, we will authorize underwriters or other persons acting as our agents to solicit offers by certain institutions to purchase our securities from us pursuant to contracts providing for payment and delivery on a future date. Institutions with which such contracts may be made include commercial and savings banks, insurance companies, pension funds, investment companies, educational and charitable institutions and others, but in all cases such institutions must be approved by us. The obligations of any purchaser under any such contract will be subject to the condition that the purchase of our securities shall not at the time of delivery be prohibited under the laws of the jurisdiction to which such purchaser is subject. The underwriters and such other agents will not have any responsibility in respect of the validity or performance of such contracts. Such contracts will be subject only to those conditions set forth in the prospectus supplement, and the prospectus supplement will set forth the commission payable for solicitation of such contracts.

We may enter into derivative transactions with third parties, or sell securities not covered by this prospectus to third parties in privately negotiated transactions. If the applicable prospectus supplement indicates, in connection with those derivatives, the third parties may sell securities covered by this prospectus and the applicable prospectus supplement, including in short sale transactions. If so, the third party may use securities pledged by us or borrowed from us or others to settle those sales or to close out any related open borrowings of stock, and may use securities received from us in settlement of those derivatives to close out any related open borrowings of stock. The third parties in

Table of Contents

such sale transactions will be underwriters and, if not identified in this prospectus, will be identified in the applicable prospectus supplement.

In order to comply with the securities laws of certain states, if applicable, our securities offered hereby will be sold in such jurisdictions only through registered or licensed brokers or dealers.

LEGAL MATTERS

The legality of the securities offered hereby will be passed upon for the Company by Proskauer Rose LLP, Los Angeles, California and Venable LLP, Baltimore, Maryland. Certain legal matters in connection with the offering will be passed upon for the underwriters, if any, by the counsel named in the prospectus supplement.

INDEPENDENT REGISTERED PUBLIC ACCOUNTING FIRM

KPMG LLP, located at 355 South Grand Avenue, Los Angeles, California 90071, is the independent registered public accounting firm of the Company.

KPMG LLP, located at 2001 M Street, NW, Washington, D.C. 20036, was the independent registered public accounting firm of Allied Capital Corporation.

AVAILABLE INFORMATION

We have filed with the SEC a registration statement on Form N-2, together with all amendments and related exhibits, under the Securities Act, with respect to the securities offered by this prospectus. The registration statement contains additional information about us and the securities being offered by this prospectus.

We file with or submit to the SEC annual, quarterly and current periodic reports, proxy statements and other information meeting the informational requirements of the Exchange Act. This information is available free of charge by calling us collect at (310) 201-4200 or on our website at www.arescapitalcorp.com. Information contained on our website is not incorporated into this document and you should not consider such information to be part of this document. You also may inspect and copy these reports, proxy statements and other information, as well as the registration statement and related exhibits and schedules, at the Public Reference Room of the SEC at 100 F Street, N.E., Washington, D.C. 20549, the SEC's Northeast Regional Office at 3 World Financial Center, Suite 400, New York, NY 10281 and the SEC's Midwest Regional Office at 175 W. Jackson Blvd., Suite 900, Chicago, IL 60604. Such information is also available from the EDGAR database on the SEC's web site at http://www.sec.gov. You also can obtain copies of such information, after paying a duplicating fee, by sending a request by e-mail to publicinfo@sec.gov or by writing the SEC's Public Reference Branch, Office of Consumer Affairs and Information Services, Securities and Exchange Commission, Washington, D.C. 20549. You may obtain information on the operation of the SEC's Public Reference Room by calling the SEC at (202) 551-8090 or (800) SEC-0330.

Table of Contents

INDEX TO CONSOLIDATED FINANCIAL STATEMENTS

ARES	CA	API'	ΓΑΙ
AILLO		11 1.	

Audited Annual Financial Statements	
Report of Independent Registered Public Accounting Firm	<u>F-2</u>
Consolidated Balance Sheets as of December 31, 2009 and 2008	<u>F-3</u>
Consolidated Statement of Operations for the years ended December 31, 2009, 2008 and 2007	F-4 F-5
Consolidated Schedules of Investments as of December 31, 2009 and 2008	<u>F-5</u>
Consolidated Statement of Stockholders' Equity for the years ended December 31, 2009, 2008 and 2007	<u>F-31</u>
Consolidated Statement of Cash Flows for the years ended December 31, 2009, 2008 and 2007	<u>F-32</u>
Notes to Consolidated Financial Statements	<u>F-33</u>
Interim Financial Statements	
Consolidated Balance Sheet as of June 30, 2010 (unaudited) and December 31, 2009	<u>F-61</u>
Consolidated Statement of Operations for the three and six months ended June 30, 2010 (unaudited) and June 30, 2009 (unaudited)	<u>F-62</u>
Consolidated Schedule of Investments as of June 30, 2010 (unaudited) and December 31, 2009	<u>F-63</u>
Consolidated Statement of Stockholders' Equity for the six months ended June 30, 2010 (unaudited)	F-108
Consolidated Statement of Cash Flows for the three and six months ended June 30, 2010 (unaudited) and June 30, 2009 (unaudited)	F-109
Notes to Consolidated Financial Statements (unaudited)	F-110
ALLIED CAPITAL	
Audited Annual Financial Statements	
Report of Independent Registered Public Accounting Firm	F-138
Consolidated Balance Sheets as of December 31, 2009 and 2008	F-139
Consolidated Statement of Operations for the years ended December 31, 2009, 2008 and 2007	F-140
Consolidated Statement of Changes in Net Assets for the years ended December 31, 2009, 2008 and 2007	<u>F-141</u>
Consolidated Statement of Cash Flows for the years ended December 31, 2009, 2008 and 2007	<u>F-142</u>
Consolidated Statement of Investments as of December 31, 2009	<u>F-143</u>
Consolidated Statement of Investments as of December 31, 2008	<u>F-152</u>
Notes to Consolidated Financial Statements	<u>F-165</u>
Schedule 12-14 Investments in and Advances to Affiliates for the year ended December 31, 2009	<u>F-201</u>
Interim Financial Statements	
Consolidated Balance Sheet as of March 31, 2010 (unaudited) and December 31, 2009	<u>F-205</u>
Consolidated Statement of Operations for the three months ended March 31, 2010 (unaudited) and March 31, 2009 (unaudited)	<u>F-206</u>
Consolidated Statement of Changes in Net Assets for the three months ended March 31, 2010 (unaudited) and March 31, 2009	
(unaudited)	<u>F-207</u>
Consolidated Statement of Cash Flows for the three months ended March 31, 2010 (unaudited) and March 31, 2009 (unaudited)	<u>F-208</u>
Consolidated Statement of Investments as of March 31, 2010 (unaudited)	F-209
Consolidated Statement of Investments as of December 31, 2009	<u>F-218</u>
Notes to Consolidated Financial Statements (unaudited)	<u>F-227</u>
F-1	

Table of Contents

Report of Independent Registered Public Accounting Firm

The Board of Directors and Stockholders Ares Capital Corporation:

We have audited the accompanying consolidated balance sheets of Ares Capital Corporation (and subsidiaries) (the Company) as of December 31, 2009 and 2008, including the consolidated schedule of investments as of December 31, 2009 and 2008, and the related consolidated statements of operations, stockholders' equity, and cash flows for each of the years in the three-year period ended December 31, 2009. These consolidated financial statements are the responsibility of the Company's management. Our responsibility is to express an opinion on these consolidated financial statements based on our audits.

We conducted our audits in accordance with the standards of the Public Company Accounting Oversight Board (United States). Those standards require that we plan and perform the audit to obtain reasonable assurance about whether the financial statements are free of material misstatement. An audit includes examining, on a test basis, evidence supporting the amounts and disclosures in the financial statements. An audit also includes assessing the accounting principles used and significant estimates made by management, as well as evaluating the overall financial statement presentation. We believe that our audits provide a reasonable basis for our opinion.

In our opinion, the consolidated financial statements referred to above present fairly, in all material respects, the financial position of Ares Capital Corporation (and subsidiaries) as of December 31, 2009 and 2008, and the results of their operations and their cash flows for each of the years in the three-year period ended December 31, 2009, in conformity with U.S. generally accepted accounting principles.

As explained in note 9 to the consolidated financial statements, the accompanying consolidated financial statements include investments valued at \$2.17 billion (172% of net assets), whose fair values have been estimated by the Board of Directors and management in the absence of readily determinable fair values. Such estimates are based on financial and other information provided by management of its portfolio companies, pertinent market and industry data, as well as input from independent valuation firms. These investments are valued in accordance with Statement of Financial Accounting Standards No. 157, Fair Value Measurements, (SFAS 157) (included in FASB ASC 820, Fair Value Measurements and Disclosures), which requires the Company to assume that the portfolio investments are sold in a principal market to market participants. The Company has considered its principal market as the market in which the Company exits its portfolio investments with the greatest volume and level of activity. SFAS 157 specifies a hierarchy of valuation techniques based on whether the inputs to these valuation techniques are observable or unobservable. \$2.17 billion of investments at December 31, 2009 are valued based on unobservable inputs. Because such valuations, and particularly valuations of private investments and private companies, are inherently uncertain, they may fluctuate significantly over short periods of time. These determinations of fair value could differ materially from the values that would have been utilized had a ready market for these investments existed.

Los Angeles, California February 24, 2010

Table of Contents

ARES CAPITAL CORPORATION AND SUBSIDIARIES

CONSOLIDATED BALANCE SHEETS

(dollar amounts in thousands, except per share data)

		As	of	
	De	cember 31, 2009	D	ecember 31, 2008
ASSETS				
Investments at fair value (amortized cost of \$2,376,384 and \$2,267,593, respectively)				
Non-controlled/non-affiliate investments	\$	1,568,423	\$	1,477,492
Non-controlled affiliate company investments		276,351		329,326
Controlled affiliate company investments		327,040		166,159
Total investments at fair value		2,171,814		1,972,977
Cash and cash equivalents		99,227		89,383
Receivable for open trades				3
Interest receivable		28,019		17,547
Other assets		14,455		11,423
Total assets	\$	2,313,515	\$	2,091,333
		, ,	Ċ	, ,
LIABILITIES				
Debt	\$	969,465	\$	908,786
Dividend payable	Ψ	,,,,,,,	Ψ	40,804
Management and incentive fees payable		66,495		32,989
Payable for open trades		489		52,505
Accounts payable and other liabilities		16,533		10,006
Interest and facility fees payable		2,645		3,869
Total liabilities		1,055,627		996,454
		-,,		,,,,,,,,,,,,,,,,,,,,,,,,,,,,,,,,,,,,,,,
Commitments and contingencies (Note 7)				
STOCKHOLDERS' EQUITY				
Common stock, par value \$.001 per share, 300,000,000				
and 200,000,000 common shares authorized,				
respectively, 109,944,674 and 97,152,820 common				
shares issued and outstanding, respectively		110		97
Capital in excess of par value		1,490,458		1,395,958
Accumulated undistributed net investment income		3,143		(7,637)
Accumulated net realized gain on sale of investments		(31,115)		(124)
Net unrealized depreciation on investments		(204,708)		(293,415)
•				
Total stockholders' equity		1,257,888		1,094,879
		-,,,,,,,,		-,,,
Total liabilities and stockholders' equity	\$	2,313,515	\$	2,091,333
roun mannines and stockholders equity	Ψ	2,313,313	Ψ	2,071,000
NET ASSETS PER SHARE	\$	11.44	\$	11.27
NET ASSETS FER SHAKE	Ф	11.44	Ф	11.27

See accompanying notes to consolidated financial statements.

Table of Contents

ARES CAPITAL CORPORATION AND SUBSIDIARIES

CONSOLIDATED STATEMENT OF OPERATIONS

(dollar amounts in thousands, except per share data)

	For the Year Ende December 3 2009		For the Year Ended December 31, 2008	Ye	For the ar Ended cember 31, 2007
INVESTMENT INCOME:					
From non-controlled/non-affiliate company investments:					
Interest from investments	\$ 188,1	26	\$ 169,519	\$	135,145
Capital structuring service fees	5,4	29	16,421		12,474
Dividend income	1,1	.62	1,621		1,880
Interest from cash & cash equivalents	2	265	1,625		2,946
Management fees	1	13			
Other income	6,4	84	3,244		1,054
Total investment income from non-controlled/non-affiliate company investments	201,5	579	192,430		153,499
From non-controlled affiliate company investments:					
Interest from investments	21,8	866	28,532		21,413
Capital structuring service fees			1,821		2,635
Dividend income	2	285	825		1,224
Management fees	1,4	43	750		750
Other income	3	377	847		381
Total investment income from non-controlled affiliate company investments	23,9	71	32,775		26,403
From controlled affiliate company investments:			,,,,,		.,
Interest from investments	15,0	74	10,420		5,870
Capital structuring service fees		94	3,000		2,89
Dividend income	2,3	-	133		12
Management fees		42	1,628		4:
Other income		21	75		30
Total investment income from controlled affiliate company investments	19,7	22	15,256		8,97
Total investment income	245,2	272	240,461		188,873
EXPENSES:					
Incentive management fees	33,3	32	31,748		23,522
Base management fees	30,4	-09	30,463		23,531
Interest and credit facility fees	24,2	262	36,515		36,889
Professional fees	7,8	320	5,990		4,90
Professional fees related to Allied Acquisition	4,9	39			
Administrative	4,0	009	2,701		997
Insurance	1,3	666	1,271		1,08
Depreciation	ϵ	572	503		410
Directors fees	5	14	337		280
Other	3,9	67	3,693		3,133
Total expenses	111,2	290	113,221		94,750
NET INVESTMENT INCOME BEFORE INCOME TAXES	133,9		127,240		94,123
ncome tax expense, including excise tax	5	576	248		(826
NET INVESTMENT INCOME	133,4	06	126,992		94,949
	,				. ,

REALIZED AND UNREALIZED NET GAINS (LOSSES) ON INVESTMENTS AND

FOREIGN CURRENCIES:						
Net realized gains (losses):						
Non-controlled/non-affiliate company investments		(17,010)		5,200		2,754
Non-controlled affiliate company investments		(15,478)		1,357		
Controlled affiliate company investment		(13,680)				3,808
Foreign currency transactions		205		(186)		(18)
Net realized gains (losses)		(45,963)		6,371		6,544
Net unrealized gains (losses):						
Non-controlled/non-affiliate company investments		60,339		(168,570)		(3,388)
Non-controlled affiliate company investments		21,361		(82,457)		(34,497)
Controlled affiliate company investments		7,194		(21,797)		27,231
Foreign currency transactions		(187)		6		(7)
Net unrealized gains (losses)		88,707		(272,818)		(10,661)
Net realized and unrealized gains (losses) from investments and foreign currencies		42,744		(266,447)		(4,117)
REALIZED GAIN ON EXTINGUISHMENT OF DEBT		26,543				
REALIZED GAIN ON EXTINGUISHMENT OF DEDT		20,545				
NET INCREASE (DEODE LOE) IN OTROCKHOLDERG FOLLTW DEGLI TRICE FROM						
NET INCREASE (DECREASE) IN STOCKHOLDERS' EQUITY RESULTING FROM	ф /	202 (02	ф	(120, 455)	ф	00.022
OPERATIONS	\$ 2	202,693	\$	(139,455)	\$	90,832
BASIC AND DILUTED EARNINGS PER COMMON SHARE (see Note 4)	\$	1.99	\$	(1.56)	\$	1.34
WEIGHTED AVERAGE SHARES OF COMMON STOCK OUTSTANDING (see						
Note 4)	101.	719,800		89,666,243		67,676,498
,	,	,		,,		, ,

See accompanying notes to consolidated financial statements.

Table of Contents

ARES CAPITAL CORPORATION AND SUBSIDIARIES CONSOLIDATED SCHEDULE OF INVESTMENTS

As of December 31, 2009

(dollar amounts in thousands, except per unit data)

Company(1)	Industry	Investment	Interest(5)(10)	Acquisition Date	Amortized Cost	Fair Value	Fair Value Per Unit	Percentage of Net Assets
Healthcare Services	•							
American Renal Associates, Inc.	Dialysis provider	Senior secured loan (\$902 par due 12/2010)	8.50% (Libor + 5.00%/D)	12/14/2005	\$ 902	\$ 902	\$ 1.00(3)(15)
		Senior secured loan (\$10,389 par due 12/2011)	8.50% (Libor + 5.00%/Q)	12/14/2005	10,389	10,389	\$ 1.00(3)(15)
Capella Healthcare, Inc.	Acute care hospital operator	Junior secured loan (\$12,500 par due 2/2016)	13.00%	2/29/2008	12,500	12,500	\$ 1.00	
		Junior secured loan (\$30,000 par due 2/2016)	13.00%	2/29/2008	30,000	30,000	\$ 1.00(2)	
CT Technologies Intermediate Holdings, Inc. and CT Technologies Holdings, LLC(6)	Healthcare analysis services	Preferred stock (7,427 shares)	14.00% PIK	6/15/2007	8,467	8,043	\$ 950.00(4)	
Holdings, ELE(0)		Common stock (9,679 shares)		6/15/2007	4,000	8,114	\$ 840.00	
		Common stock (1,546 shares)		6/15/2007				
DSI Renal, Inc.	Dialysis provider	Senior secured revolving loan (\$2 par due 3/2011)	7.25% (Base Rate + 4.00%/M)	4/4/2006	2	2	\$ 0.95	
		Senior secured revolving loan (\$132 par due 3/2011)	7.25% (Base Rate + 4.00%/M)	4/4/2006	132	126	\$ 0.95	
		Senior secured revolving loan (\$20 par due 3/2011)	7.25% (Base Rate + 4.00%/M)	4/4/2006	20	19	\$ 0.95	
		Senior secured revolving loan (\$7,392 par due 3/2011)	7.25% (Base Rate + 4.00%/M)	4/4/2006	7,392	7,022	\$ 0.95	
		Senior secured revolving loan (\$122 par due 3/2011)	7.25% (Base Rate + 4.00%/M)	4/4/2006	122	116	\$ 0.95	
		Senior secured loan (\$339 par due 3/2013)	7.25% (Base Rate + 4.00%/Q)	4/4/2006	237	322	\$ 0.95	
		Senior secured loan (\$44 par due 3/2013)	7.25% (Base Rate + 4.00%/Q)	4/4/2006	31	42	\$ 0.95	
		Senior secured loan (\$16,960 par due 3/2013)	7.25% (Base Rate + 4.00%/Q)	4/4/2006	12,323	16,112	\$ 0.95	
		Senior subordinated loan (\$66,552 par due 4/2014)	16.00% PIK	4/4/2006	66,215	63,220	\$ 0.95(4)	
		Senior subordinated loan (\$14,285 par due	16.00% PIK	4/4/2006	14,211	13,571	\$ 0.95(3)(4)

		4/2014)					
GG Merger Sub I, Inc.	Drug testing services	Senior secured loan (\$11,330 par due 12/2014)	4.26% (Libor + 4.00%/Q)	12/14/2007	10,919	10,197 \$	0.90(2)
		Senior secured loan (\$12,000 par due 12/2014)	4.26% (Libor + 4.00%/Q)	12/14/2007	11,460	10,800 \$	0.90(3)
HCP Acquisition Holdings, LLC(7)	Healthcare compliance advisory services	Class A units (10,044,176 units)		6/26/2008	10,044	4,256 \$	0.72
Heartland Dental Care, Inc.	Dental services	Senior subordinated loan (\$32,717 par due 8/2013)	11.00% Cash, 3.25% PIK	7/31/2008	32,717	32,717 \$	1.00(4)
Magnacare Holdings, Inc., Magnacare Administrative Services, LLC, and Magnacare, LLC	Healthcare professional provider	Senior subordinated loan (\$4,670 par due 1/2013)	12.75% Cash, 2.00% PIK	2/9/2009	3,363	4,670 \$	1.00(4)
			F-5				

Company(1) MPBP Holdings, Inc., Cohr Holdings, Inc. and MPBP Acquisition Co., Inc.	Industry Healthcare equipment services	Investment Senior secured loan (\$997 par due 1/2013)	Interest(5)(10)	Acquisition Date 1/31/2007	Amortized Cost 489	Fair Value 628	Fair Value Per Unit \$ 0.63	Percentage of Net Assets
co., nic.		Junior secured loan (\$20,000 par due 1/2014)	6.48% (Libor + 6.25%/B)	1/31/2007	20,049	5,000	\$ 0.25	
		Junior secured loan (\$12,000 par due 1/2014)	6.48% (Libor + 6.25%/B)	1/31/2007	12,000	3,000	\$ 0.25(3)	
		Common stock (50,000 shares)		1/31/2007	5,000			
MWD Acquisition Sub, Inc.	Dental services	Junior secured loan (\$5,000 par due 5/2012)	6.48% (Libor + 6.25%/M)	5/3/2007	5,000	4,350	\$ 0.87(3)	
on	Radiation oncology care provider	Senior secured loan (\$3,068 par due 6/2012)	3.75% (Libor + 3.50%/M)	8/18/2006	3,068	2,761	\$ 0.90(3)	
		Senior subordinated loan (\$32,642 par due 8/2013)	11.00% Cash, 1.50% PIK	8/18/2006	32,664	29,378	\$ 0.90(4)	
		Common stock (857,143 shares)		8/18/2006	3,000	3,000	\$ 3.50	
Passport Health Communications, Inc., Passport Holding Corp. and Prism Holding Corp.	Healthcare technology provider	Senior secured loan (\$12,660 par due 5/2014)	10.50% (Libor + 7.50%/M)	5/9/2008	12,660	12,660	\$ 1.00(2)(1	5)
сыр.		Senior secured loan (\$11,686 par due 5/2014)	10.50% (Libor + 7.50%/M)	5/9/2008	11,686	11,686	\$ 1.00(3)(1	5)
		Series A preferred stock (1,594,457 shares)		7/30/2008	9,900	9,900	\$ 6.21	
		Common stock (16,106 shares)		7/30/2008	100	100	\$ 6.21	
PG Mergersub, Inc.	Provider of patient surveys, management reports and national databases for the integrated healthcare delivery system	Senior subordinated loan (\$4,000 par due 3/2016)	12.50%	3/12/2008	3,938	4,000	\$ 1.00	
		Preferred stock (333 shares)		3/12/2008	333	333 167	\$ 1,000.00	
		Common stock (16,667 shares)		3/12/2008	167			
The Schumacher Group of Delaware, Inc.	Outsourced physician service provider	Junior secured loan (\$5,229 par due 7/2013)	11.13% Cash, 1.00% PIK	7/18/2008	5,229	5,229	\$ 1.00(4)	
,	·	Junior secured loan (\$30,909 par due 7/2013)	11.13% Cash, 1.00% PIK	7/18/2008	30,943	30,909	\$ 1.00(2)(4	1)
Univita Health, Inc.	Outsourced services provider	Senior subordinated loan (\$20,500 par due 12/2014)	15.00%	12/22/2009	20,500	20,500	\$ 1.00	

VOTC Acquisition Corp.	Radiation oncology care provider	Senior secured loan (\$17,417 par due 7/2012)	11.00% Cash, 2.00% PIK	6/30/2008	17,417	17,417	\$ 1.00(4)	
	1	Preferred stock (3,888,222 shares)		7/14/2008	8,748	3,800	\$ 0.98	
					438,337	397,958		31.64%
Financial								
Carador PLC(6)(8)(9)	Investment company	Ordinary shares (7,110,525 shares)		12/15/2006	9,033	2,489	\$ 0.35	
CIC EL L D(0)	T	T ' ' 1		0/7/2007	41	41	¢ 40 505 00	
CIC Flex, LP(9)	Investment partnership	Limited partnership units (0.69 unit)		9/7/2007	41	41	\$ 40,505.00	
Covestia Capital	Investment	Limited partnership		6/17/2008	1,059	1,059		
Partners, LP(9)	partnership	interest (47% interest)						
Finalish Financial	I	C i	1 000/ DHZ	12/21/2006	72.022	£4.000	¢ 0.75(4)	
Firstlight Financial Corporation(6)(9)	Investment company	Senior subordinated loan (\$73,077 par due 12/2016)	1.00% PIK	12/31/2006	73,032	54,808	\$ 0.75(4)	
		12/2010)	F-6					

Company(1)	Industry	Investment Common stock (10,000 shares) Common stock (30,000 shares)	Interest(5)(10)	Acquisition Date 12/31/2006 12/31/2006	Amortized Cost 10,000 30,000	Fair Value	Fair Value Per Un		rcentage of Net Assets
Ivy Hill Asset Management, LP	Investment manager	Member interest		6/15/2009	37,176	48,321			
Ivy Hill Middle Market Credit Fund, Ltd.(7)(8)(9)	Investment company	Class B deferrable interest notes (\$40,000 par due 11/2018) Subordinated notes (\$15,681 par due 11/2018)	6.28% (Libor + 6.00%/Q) 18.70%	11/20/2007 11/20/2007	40,000 15,681	36,800 14,583		92 93	
Imperial Capital Group, LLC and Imperial Capital Private	Investment banking services	Common units (2,526 units)		5/10/2007	3	3	\$ 1.	.00	
Opportunities, LP(6)(9)		Common units (315 units)		5/10/2007					
		Common units (7,710 units)		5/10/2007	14,997	18,400	\$ 2,386.	.51	
		Limited partnership interest (80% interest)		5/10/2007	6,094	5,663			
Partnership Capital Growth Fund I, LP(9)	Investment partnership	Limited partnership interest (25% interest)		6/16/2006	3,045	3,045			
Senior Secured Loan Fund LLC	Investment partnership	Subordinated certificates (\$172,796 par due 12/2015)	16.23%	10/30/2009	165,000	165,000	\$ 0.	95	
Trivergance Capital Partners, LP(9)	Investment partnership	Limited partnership interest (100% interest)		6/5/2008	2,016	2,016			
VSC Investors LLC(9)	Investment company	Membership interest (4.63% interest)		1/24/2008	648	648			
					407,825	352,876			28.05%
T1 4									
Education Campus Management Corp. and Campus Management Acquisition	Education software developer	Senior secured loan (\$3,256 par due 8/2013)	10.00% Cash, 3.00% PIK	2/8/2008	3,256	3,256	\$ 1.	00(4)(16)	
Corp.(6)		Senior secured loan (\$30,269 par due	10.00% Cash, 3.00% PIK	2/8/2008	30,269	30,269	\$ 1.	00(2)(4)(16)	
		8/2013) Senior secured loan (\$8,961 par due	10.00% Cash, 3.00% PIK	2/8/2008	8,961	8,961	\$ 1.	.00(16)(4)	
		8/2013) Preferred stock (493,147 shares)	8.00% PIK	2/8/2008	9,668	13,750	\$ 27.	88(4)	
ELC Acquisition Corporation	Developer, manufacturer and retailer of	Senior secured loan (\$162 par due 11/2012)	3.48% (Libor + 3.25%/M)	11/30/2006	162	157	\$ 0.	97(3)	

	educational products	Junior secured loan (\$8,333 par due 11/2013)	7.23% (Libor + 7.00%/M)	11/30/2006	8,333	8,167	\$ 0.98(3)
Instituto de Banca y Comercio, Inc. Leeds IV Advisors, Inc.(8)	Private school operator	Senior secured loan (\$11,700 par due 3/2014)	8.50% (Libor + 6.00%/Q)	3/15/2007	11,700	11,700	\$ 1.00(3)(15)
,(0)		Senior subordinated loan (\$30,877 par due 6/2014)	13.00% Cash, 3.00% PIK	6/4/2008	30,877	30,877	\$ 1.00
		Preferred stock (165,811 shares)		6/4/2008	788	2,124	\$ 12.81
		Preferred stock (140,577 shares)		3/31/2009	668	1,801	\$ 12.81
		Common stock (214,286 shares)		6/4/2008	54	2,745	\$ 12.81
		Common stock (140,577 shares)		3/31/2009	35	1,801	\$ 12.81
			F-7				

Company(1) JTC Education Holdings, Inc.	Industry Postsecondary school operator	Investment Senior secured loan (\$31,250 par due 12/2014)	Interest(5)(10) 12.50% (Libor + 9.50%/M)	Acquisition Date 12/31/2009	Amortized Cost 31,250	Fair Value 31,250	Fair Value Per Unit \$ 1.00(15)	Percentage of Net Assets
Lakeland Finance, LLC	Private school operator	Junior secured loan (\$2,423 par due 12/2012) Junior secured loan	11.50% 11.50%	12/13/2005 12/13/2005	2,423 24,231	2,423 24,231		
R3 Education, Inc.	Medical school	(\$24,231 par due 12/2012) Senior secured loan	9.00% (Libor +	4/24/2009	791	1,101	\$ 1.39(15)	
(formerly known as Equinox EIC Partners, LLC and MUA Management Company)(7)(8)	operator	(\$791 par due 6/2010)	6.00%/M)	4/24/2007	721	1,101	ψ 1.3 <i>7</i> (13)	
		Senior secured loan (\$7,275 par due 12/2012)	9.00% (Libor + 6.00%/M)	4/3/2007	7,275	10,127	\$ 1.39(3)(1	5)
		Senior secured loan (\$5,041 par due 4/2013) Senior secured loan (\$14,113 par due 12/2012) Preferred stock (8,800 shares) Warrants to purchase	13.00% PIK	12/8/2009	1,244	3,186	\$ 0.63	
			9.00% (Libor + 6.00%/M)	9/21/2007	14,113	19,646	\$ 1.39(15)	
					2,200	1,100	\$ 125.00	
		27,890 shares Common membership interest (26.27% interest)		9/21/2007	15,800	11,515		
					204,098	220,187		17.50%
Services Other American Residential Services, LLC	Plumbing, heating and air-conditioning services	Junior secured loan (\$20,608 par due 4/2015)	10.00% Cash, 2.00% PIK	4/17/2007	20,608	20,195	\$ 0.98(2)(4)
Diversified Collection Services, Inc.	Collections services	Senior secured loan (\$10,529 par due 2/2011)	9.50% (Libor + 6.75%/M)	2/2/2005	9,280	10,529	\$ 1.00(2)(1	5)
		Senior secured loan (\$3,747 par due	9.50% (Libor + 6.75%/M)	2/2/2005	3,747	3,747	\$ 1.00(3)(1	5)
		2/2011) Senior secured loan (\$1,931 par due	13.75% (Libor + 11.00%/M)	2/2/2005	1,931	1,931	\$ 1.00(2)(1	5)
		8/2011) Senior secured loan (\$7,492 par due	13.75% (Libor + 11.00%/M)	2/2/2005	7,492	7,492	\$ 1.00(3)(1	5)
		8/2011) Preferred stock (14,927 shares) Common stock (114,004 shares)		5/18/2006	169	269		
				2/2/2005	295	402	\$ 3.53	
GCA Services Group, Inc.	Custodial services	Senior secured loan (\$13,255 par due 12/2011)	12.00%	12/15/2006	13,171	13,255	\$ 1.00	

		Senior secured loan (\$14,768 par due 12/2011)	12.00%	12/15/2006	14,765	14,768	\$ 1.00(2)
		Senior secured loan (\$9,866 par due 12/2011)	12.00%	12/15/2006	9,866	9,866	\$ 1.00(3)
Growing Family, Inc. and GFH Holdings, LLC	Photography services	Senior secured loan (\$11,188 par due 8/2011)		3/16/2007	11,188	2,238	\$ 0.20(4)(14)
		Senior secured loan (\$372 par due 8/2011)		3/16/2007	372	74	\$ 0.20(4)(14)
		Senior secured revolving loan (\$2,500 par due 8/2011)		3/16/2007	1,513	303	\$ 0.20(4)(14)
		Senior secured loan (\$3,575 par due 8/2011)		3/16/2007	3,575	715	\$ 0.20(4)(14)
		Senior secured loan (\$147 par due 8/2011)		3/16/2007	147	29	\$ 0.20(4)(14)
		Common stock (552,430 shares)		3/16/2007	872		

Company(1) NPA Acquisition, LLC	Industry Powersport vehicle auction operator	Investment Junior secured loan (\$12,000 par due 2/2013)	Interest(5)(10) 6.98% (Libor + 6.75%/M)	Acquisition Date 8/23/2006	Amortized Cost 12,000	Fair Value 12,000	V	Fair alue r Unit 1.00(3)	Percentage of Net Assets
		Common units (1,709 units)		8/23/2006	1,000	2,570	\$ 1,	503.80	
PODS Funding Corp.	Storage and warehousing provider	Senior subordinated loan (\$25,125 par due 6/2015)	15.00%	12/23/2009	25,125	25,125	\$	1.00	
		Subordinated loan (\$6,500 par due 12/2015)	16.64%	12/23/2009	5,079	5,070	\$	0.78	
Web Services Company, LLC	Laundry service and equipment provider	Senior secured loan (\$4,938 par due 8/2014)	7.00% (Base Rate + 3.75%/Q)	6/15/2009	4,607	4,938	\$	1.00(3)	
	p. 0 / 1.0 /	Senior subordinated loan (\$18,219 par due 8/2016)	11.50% Cash, 2.50% PIK	8/29/2008	18,219	17,308	\$	0.95(4)	
		Senior subordinated loan (\$25,804 par due 8/2016)	11.50% Cash, 2.50% PIK	8/29/2008	25,804	24,513	\$	0.95(2)(4)	
					190,825	177,337			14.10%
Restaurants and Food Services									
ADF Capital, Inc. & ADF Restaurant Group, LLC	Restaurant owner and operator	Senior secured revolving loan (\$3,592 par due 11/2012)	6.50% (Libor + 3.00% Cash, 0.50% PIK/S)	11/27/2006	2,010	2,010	\$	0.56(4)(15)	
		Senior secured revolving loan (\$1,408 par due 11/2012)	6.50% (Base Rate + 2.50%/Q)	11/27/2006	1,408	1,408	\$	1.00(4)(15)	
		Senior secured loan (\$23,574 par due 11/2013)	12.50% (Libor + 6.50% Cash, 3.00% PIK/Q)	11/27/2006	23,580	23,574	\$	1.00(2)(4)(1:	5)
		Senior secured loan (\$11,049 par due 11/2013)	12.50% (Libor + 6.50% Cash, 3.00% PIK/Q)	11/27/2006	11,049	11,049	\$	1.00(3)(4)(1	5)
		Promissory note (\$13,105 par due 11/2016)	12.00% PIK	6/1/2006	13,093	13,105	\$	1.00(4)	
		Warrants to purchase 0.61 shares		6/1/2006		2,719			
Encanto Restaurants, Inc.(8)	Restaurant owner and operator	Junior secured loan (\$20,997 par due 8/2013)	7.50% Cash, 3.50% PIK	8/16/2006	20,997	19,947	\$	0.95(2)(4)	
	operato.	Junior secured loan (\$3,999 par due 8/2013)	7.50% Cash + 3.50% PIK	8/16/2006	3,999	3,799	\$	0.95(3)(4)	
OTG Management, Inc.	Airport restaurant operator	Senior secured loan (\$16,149 par due 6/2013)	20.500% (Libor + 11.00% Cash, 6.50% PIK/M)	6/19/2008	16,149	16,149	\$	1.00(4)(15)	
		Warrants to purchase up to 88,991 shares of common stock Warrants to purchase up to 9 shares of common stock				1,102			

Vistar Corporation and Wellspring Distribution Corp.	Food service distributor	Senior subordinated loan (\$43,625 par due 5/2015) Senior subordinated loan (\$30,000 par due 5/2015) Class A non-voting common stock (1,366,120 shares)	13.50%	5/23/2008 5/23/2008 5/23/2008	43,625 30,000 7,500	41,444 28,500 4,050	\$ 0.95 0.95(2) 2.96	
					152 110	160.076		10.100
					173,410	168,856		13.42%
Beverage, Food and Tobacco								
3091779 Nova Scotia Inc.(8)	Baked goods manufacturer	Senior secured revolving loan (\$5,485 par due 1/2010)	8.00%	11/2/2007	1,385	1,494	\$ 0.27(4)(12)	
		Senior secured revolving loan (\$1,016 par due 1/2010)	8.00%	11/2/2007	1,016	969	\$ 0.95	
			F-9					

Company(1)	Industry	Investment	Interest(5)(10)	Acquisition Date	Amortized Cost	Fair Value	Fair Value Per Unit	Percentage of Net Assets
		Junior secured loan (\$14,386 par due 1/2010) Warrants to purchase 57,545 shares	10.00% Cash, 4.00% PIK	11/2/2007	15,147	10,292	\$ 0.72(4)(12	2)
Apple & Eve, LLC and US Juice Partners, LLC(6)	Juice manufacturer	Senior secured revolving loan (\$10,000 par due 10/2013)	12.00% (Libor + 9.00%/M)	10/5/2007	3,000	3,000	\$ 0.30(15)	
ranies, EEC(0)		Senior secured loan (\$17,963 par due 10/2013)	12.00% (Libor + 9.00%/M)	10/5/2007	17,963	17,963	\$ 1.00(15)	
		Senior secured loan (\$15,937 par due 10/2013) Senior units	12.00% (Libor + 9.00%/M)	10/5/2007	15,937 5,000	15,937 5,000	\$ 1.00(3)(15 \$ 100.00	5)
Best Brands	Baked goods	(50,000 units) Senior secured loan	7.48% (Libor +	2/15/2008	324	324	\$ 1.00(4)	
Corporation	manufacturer	(\$324 par due 12/2012)	7.25%/M)				,,	
		Senior secured loan (\$13,034 par due 12/2012)	7.48% (Libor + 7.25%/M)	2/15/2008	11,035	13,034	\$ 1.00(2)(4)	
		Junior secured loan (\$28,692 par due 6/2013)	12.00% Cash, 4.00% PIK	12/14/2006	28,112	28,692	\$ 1.00(4)	
		Junior secured loan (\$11,733 par due 6/2013)	12.00% Cash, 4.00% PIK	12/14/2006	11,733	11,733	\$ 1.00(2)(4)	
		Junior secured loan (\$8,611 par due 6/2013)	12.00% Cash, 4.00% PIK	12/14/2006	8,531	8,611	\$ 1.00(3)(4)	
Bumble Bee Foods, LLC and BB Co-Invest LP		Common stock (4,000 shares)		11/18/2008	4,000	6,760	\$ 1,690.00	
Charter Baking Company, Inc.	Baked goods manufacturer	Senior subordinated loan (\$5,883 par due 2/2013)	13.00% PIK	2/6/2008	5,883	5,883	\$ 1.00(4)	
		Preferred stock (6,258 shares)		9/1/2006	2,500	1,725	\$ 275.64	
					131,566	131,417		10.45%
Retail Apogee Retail, LLC	For-profit thrift retailer	Senior secured loan (\$1,859 par due	5.23% (Libor + 5.00%/M)	3/27/2007	1,859	1,747	\$ 0.94	
		3/2012) Senior secured loan (\$2,969 par due	5.23% (Libor + 5.00%/M)	3/27/2007	2,969	2,791	\$ 0.94(2)	
		3/2012) Senior secured loan (\$26,670 par due	5.23% (Libor + 5.00%/M)	3/27/2007	26,670	25,070	\$ 0.94(2)	
		3/2012) Senior secured loan (\$11,670 par due	5.23% (Libor + 5.00%/M)	3/27/2007	11,670	10,970	\$ 0.94(3)	
		3/2012) Senior secured loan (\$11,069 par due 9/2012)	12.00% Cash, 4.00% PIK	5/28/2008	11,069	11,069	\$ 1.00(4)	

		Senior secured loan (\$11,411 par due 9/2012)	12.00% Cash, 4.00% PIK	5/28/2008	11,411	11,411	\$ 1.00(4)
Dufry AG(8)	Retail newstand operator	Common stock (39,056 shares)		3/28/2008	3,000	2,638	\$ 0.44
Savers, Inc. and SAI Acquisition Corporation	For-profit thrift retailer	Senior subordinated loan (\$5,524 par due 8/2014)	10.00% Cash, 2.00% PIK	8/8/2006	5,524	5,524	\$ 1.00(4)
		Senior subordinated loan (\$20,323 par due 8/2014)	10.00% Cash, 2.00% PIK	8/8/2006	20,323	20,323	\$ 1.00(2)(4)
		Common stock (1,170,182 shares)		8/8/2006	4,500	5,840	\$ 4.95
Things Remembered, Inc. and TRM Holdings Corporation	Personalized gifts retailer	Senior secured loan (\$11 par due 9/2012)	5.50% Cash, 1.00% PIK Option	9/28/2006	11	9	\$ 0.84(3)(4)
Corporation		Senior secured loan (\$3,626 par due 9/2012)	5.50% Cash, 1.00% PIK Option	9/28/2006	3,624	2,901	\$ 0.80(3)(4)
		Senior secured loan (\$68 par due 9/2012)	5.50% Cash, 1.00% PIK Option	9/28/2006	68	55	\$ 0.80(4)
		Senior secured loan (\$18 par due 9/2012)	5.50% Cash, 1.00% PIK Option	9/28/2006	18	14	\$ 0.80(3)
		Senior secured loan (\$28,402 par due 9/2012)	5.50% Cash, 1.00% PIK Option	9/28/2006	28,388	22,722	\$ 0.80
			F-10				

Company(1)	Industry	Investment Senior secured loan (\$7,303 par due 9/2012) Preferred stock (73 shares) Preferred stock	Interest(5)(10) 5.50% Cash, 1.00% PIK Option	Acquisition Date 9/28/2006 3/19/2009 9/28/2006	Amortized Cost 7,300	Fair Value 5,843	Fair Value Per Unit \$ 0.80(3)	Percentage of Net Assets
		(80 shares) Warrants to purchase 859 shares of		3/19/2009	1,500			
		preferred shares Common stock (800 shares)		9/28/2006	200			
					140,404	128,927		10.25%
Business Services								
Booz Allen Hamilton, Inc.	Strategy and technology consulting services	Senior secured loan (\$741 par due 7/2015)	7.50% (Libor + 4.50%/S)	7/31/2008	727	741	\$ 1.00(3)(15)	
		Senior subordinated loan (\$250 par due 7/2016)	11.00% Cash, 2.00% PIK	7/31/2008	245	250	\$ 1.00(4)	
		Senior subordinated loan (\$12,400 par due 7/2016)	11.00% Cash, 2.00% PIK	7/31/2008	12,296	12,400	\$ 1.00(2)(4)	
Investor Group Services, LLC(6)	Financial services	Limited liability company membership interest (10.00% interest)		6/22/2006		500		
Pillar Holdings LLC and PHL Holding Co.(6)	Mortgage services	Senior secured revolving loan (\$3,750 par due 11/2013)	5.78% (Libor + 5.50%/B)	11/20/2007	1,313	1,313	\$ 0.35	
		Senior secured loan (\$16,752 par due 11/2013)	5.78% (Libor + 5.50%/B)	11/20/2007	16,752	16,752	\$ 1.00(2)	
		Senior secured loan (\$10,456 par due 11/2013)	5.78% (Libor + 5.50%/B)	11/20/2007	10,456	10,456	\$ 1.00(3)	
		Senior secured loan (\$1,875 par due 5/2014)	14.50%	7/31/2008	1,875	1,875	\$ 1.00	
		Senior secured loan (\$5,500 par due 5/2014)	14.50%	7/31/2008	5,500	5,500	\$ 1.00(2)	
		Common stock (84.78 shares)		11/20/2007	3,768	7,818	\$ 92,208.00	
Primis Marketing Group, Inc. and Primis Holdings, LLC(6)	Database marketing services	Senior subordinated loan (\$10,222 par due 2/2013)		8/24/2006	10,222	511	\$ 0.05(4)(14)	
		Preferred units		8/24/2006	3,600			
		(4,000 units) Common units (4,000,000 units)		8/24/2006	400			
				2/8/2007	26,526	26,526	\$ 1.00(4)	

Prommis Solutions, LLC, E-Default Services, LLC, Statewide Tax and Title Services, LLC & Statewide Publishing Services, LLC (formerly known as MR Processing Holding Corp.)	Bankruptcy and foreclosure processing services	Senior subordinated loan (\$26,526 par due 2/2014)	11.50% Cash, 2.00% PIK				
0 17		Senior subordinated loan (\$26,630 par due 2/2014)	11.50% Cash, 2.00% PIK	2/8/2007	26,630	26,630	\$ 1.00(2)(4)
		Preferred stock (30,000 shares)		4/11/2006	3,000	6,221	\$ 207.37
R2 Acquisition Corp.	Marketing services	Common stock (250,000 shares)		5/29/2007	250	250	\$ 1.00
Summit Business Media, LLC	Business media consulting services	Junior secured loan (\$11,078 par due 7/2014)	F-11	8/3/2007	10,018	554	\$ 0.05(3)(4)(14)

Company(1)	Industry	Investment	Interest(5)(10)	Acquisition Date	Cost	Fair Value	Va	air due Unit	Percentage of Net Assets
VSS-Tranzact Holdings, LLC(6)	Management consulting services	Common membership interest (8.51% interest)		10/26/2007	10,000	7,850			
					143,578	126,147			10.03%
Manufacturing									
Arrow Group Industries, Inc.	Residential and outdoor shed manufacturer	Senior secured loan (\$5,616 par due 4/2010)	5.25% (Libor + 5.00%/Q)	3/28/2005	5,653	4,437	\$	0.79(3)	
Emerald Performance Materials, LLC	Polymers and performance materials manufacturer	Senior secured loan (\$536 par due 5/2011)	8.25% (Libor + 4.25%/M)	5/16/2006	536	531	\$	0.99(3)(15))
		Senior secured loan (\$8,392 par due 5/2011)	8.25% (Libor + 4.25%/M)	5/16/2006	8,392	8,308	\$	0.99(3)(15))
		Senior secured loan (\$626 par due 5/2011)	8.50% (Base Rate + 5.25%/M)	5/16/2006	626	620	\$	0.99(3)	
		Senior secured loan (\$1,604 par due 5/2011)	10.00% (Libor + 6.00%/M)	5/16/2006	1,604	1,556	\$	0.97(3)(15))
		Senior secured loan (\$4,937 par due 5/2011)	13.00% Cash, 3.00% PIK	5/16/2006	4,937	4,838	\$	0.98(2)(4)	
Reflexite Corporation(7)	Developer and manufacturer of high-visibility reflective products	Senior subordinated loan (\$16,785 par due 11/2014)	12.50% Cash, 5.50% PIK	2/26/2008	16,785	16,785	\$	1.00(4)	
	products	Common stock (1,821,860 shares)		3/28/2006	27,435	24,595	\$	13.50	
Saw Mill PCG Partners LLC	Precision components manufacturer	Common units (1,000 units)		2/2/2007	1,000				
UL Holding Co., LLC	Petroleum product manufacturer	Senior secured loan (\$2978 par due 12/2012)	14.00%	2/13/2009	2,978	2,829	\$	0.95(2)	
	manuracturer	Senior secured loan (\$993 par due 12/2012)	14.00%	2/13/2009	993	943	\$	0.95(3)	
		Senior secured loan (\$848 par due 12/2012)	14.00%	2/13/2009	848	805	\$	0.95(3)	
		Senior secured loan (\$2,130 par due 12/2012)	9.15% (Libor + 8.88%/Q)	2/13/2009	2,130	2,023	\$	0.95	
		Senior secured loan (\$2,130 par due 12/2012)	14.00%	2/13/2009	2,130	2,023	\$	0.95	
		Senior secured loan (\$848 par due 12/2012)	9.15% (Libor + 8.88%/Q)	2/13/2009	848	805	\$	0.95(3)	
		Senior secured loan (\$10,918 par due 12/2012)	9.15% (Libor + 8.88%/Q)	2/13/2009	10,918	10,372	\$	0.95(3)	
		Common units (50,000 units)		4/25/2008	500	500	\$	10.00	

		Common units		4/25/2008				
		(50,000 units)						
Universal Trailer Corporation(6)	Livestock and specialty trailer manufacturer	Common stock (74,920 shares)		10/8/2004	7,930			
					96,243	81,970		6.52%
Consumer Products Non-Durable								
Blacksmith Brands Holdings, Inc. and Blacksmith Brands, Inc.	Consumer products and personal care manufacturer	Senior secured loan (\$32,500 par due 12/2014)	12.50% (Base Rate + 8.50%/Q)	10/23/2009	32,500	32,500 \$	1.00(15)	
Innovative Brands, LLC	Consumer products and personal care manufacturer	Senior secured loan (\$8,881 par due 9/2011)	15.50%	10/12/2006	8,881	8,881 \$	1.00(2)	
		Senior secured loan (\$8,198 par due 9/2011)	15.50%	10/12/2006	8,198	8,198 \$	1.00(3)	
			F-12					

Company(1) Making Memories Wholesale, Inc.(6)	Industry Scrapbooking branded products manufacturer	Investment Senior secured loan (\$9,750 par due 8/2014)	Interest(5)(10) 10.00% (Base Rate + 5.50%/Q)	Acquisition Date 8/21/2009	Amortized Cost 7,770	Fair Value 9,750	V	Fair Value or Unit 1.00(15)	Percentage of Net Assets
	manufacturer	Senior secured loan (\$5,138 par due 8/2014) Common stock (100 shares)	15.00% (7.50% Cash, 7.50% PIK/Q)	8/21/2009 8/21/2009	4,062	514	\$	0.10(4)	
The Thymes, LLC(7)	Cosmetic products manufacturer	Preferred stock (6,283 shares)	8.00% PIK	6/21/2007	6,785	6,107	\$	972.06(4)	
		(5,400 shares)		0/21/2007					
					68,196	65,950			5.24%
Aerospace & Defense AP Global Holdings, Inc.	Safety and security equipment manufacturer	Senior secured loan (\$7,414 par due 10/2013)	4.74% (Libor + 4.50%/M)	11/8/2007	7,295	6,969	\$	0.94(3)	
ILC Industries, Inc.	Industrial products provider	Junior secured loan (\$12,000 par due 6/2014)	11.50%	6/27/2006	12,000	12,000	\$	1.00(3)	
Thermal Solutions LLC and TSI Group, Inc.	Thermal management and electronics packaging manufacturer	Senior secured loan (\$462 par due 3/2011)	4.00% (Libor + 3.75%/Q)	3/28/2005	462	444	\$	0.96(3)	
		Senior secured loan (\$2,732 par due 3/2012)	4.50% (Libor + 4.25%/Q)	3/28/2005	2,732	2,486	\$	0.91(3)	
		Senior subordinated loan (\$2,747 par due 3/2013)	11.50% Cash, 2.50% PIK	3/21/2006	2,747	2,554	\$	0.93(4)	
		Senior subordinated loan (\$2,165 par due 3/2013)	11.50% Cash, 2.75% PIK	3/28/2005	2,165	2,013	\$	0.93(4)	
		Senior subordinated loan (\$3,418 par due 3/2013)	11.50% Cash, 2.75% PIK	3/28/2005	3,418	3,178		0.93(4)	
		Preferred stock (71,552 shares)		3/28/2005	716	529		7.39	
		Common stock (1,460,246 shares)		3/28/2005	15	11	\$	0.01	
Wyle Laboratories, Inc. and Wyle Holdings, Inc.	Provider of specialized engineering, scientific and technical services	Junior secured loan (\$16,000 par due 1/2015)	15.00%	1/17/2008	16,000	16,000	\$	1.00(2)	
		Junior secured loan (\$12,000 par due 1/2015)	15.00%	1/17/2008	12,000	12,000	\$	1.00(3)	
		Senior preferred stock (775 shares)	8.00% PIK	1/17/2008	96	80	\$	103.24(4)	
		C		1/17/2008	2,004	1,600	\$	0.99	

61,650

59,864

Common stock (1,616,976 shares)

					,	*		
Printing, Publishing and Media								
Canon Communications LLC	Print publications services	Junior secured loan (\$11,968 par due 11/2011)	13.75% (Libor + 8.75% Cash, 2.00% PIK/Q)	5/25/2005	11,957	9,574	\$ 0.80(2)(4)(15)	
		Junior secured loan (\$12,197 par due 11/2011)	13.75% (Libor + 8.75% Cash, 2.00% PIK/Q)	5/25/2005	12,190	9,757	\$ 0.80(3)(4)(15)	
LVCG Holdings LLC(7)	Commercial printer	Membership interests (56.53% interest)		10/12/2007	6,600	330		
National Print Group, Inc.	Printing management services	Senior secured revolving loan (\$3,926 par due 3/2012)	9.00% (Libor + 6.00%/S)	3/2/2006	1,428	771	\$ 0.20(15)	
		Senior secured revolving loan (\$183 par due 3/2012)	9.00% (Libor + 5.00%/M)	3/2/2006	183	99	\$ 0.54(15)	
			F-13					

4.76%

Company(1)	Industry	Investment Senior secured loan (\$7,119 par due 3/2012) Senior secured loan	Interest(5)(10) 16.00% (Libor + 9.00% Cash, 4.00% PIK/Q) 16.00% (Base	Acquisition Date 3/2/2006	Amortized Cost 7,024	Fair Value 3,844	Pe	Fair Value er Unit 0.54(3)(15)(4 0.54(3)(15)(4	
		(\$1,071 par due 3/2012)	Rate + 8.00% Cash, 4.00% PIK/M)						
		Preferred stock (9,344 shares)		3/2/2006	2,000				
The Teaching Company, LLC and The Teaching Company Holdings, Inc.(11)	Education publications provider	Senior secured loan (\$18,000 par due 9/2012)	10.50%	9/29/2006	18,000	18,000	\$	1.00(2)(11)	
,		Senior secured loan (\$10,000 par due 9/2012)	10.50%	9/29/2006	10,000	10,000	\$	1.00(3)(11)	
		Preferred stock (29,969 shares)	8.00%	9/29/2006	2,997	3,872	\$	129.20	
		Common stock (15,393 shares)		9/29/2006	3	4	\$	0.26	
					73,453	56,829			4.52%
Telecommunications									
American Broadband Communications, LLC and American Broadband Holding Company	Broadband communication services	Senior subordinated loan (\$31,902 par due 11/2014)	18.00% (10.00% Cash, 8.00% PIK/Q)	2/8/2008	31,902	31,902	\$	1.00(2)(4)	
Company		Senior subordinated loan (\$8,050 par due 11/2014) Warrants to purchase 166 shares	18.00% (10.00% Cash, 8.00% PIK/Q)	11/7/2007 11/7/2007	8,050	8,050	\$	1.00(4)	
					39,952	39,952			3.18%
Environmental Services					·	ŕ			
AWTP, LLC	Water treatment services	Junior secured loan (\$4,755 par due 12/2012)		12/23/2005	4,755	1,902		0.40(14)	
		Junior secured loan (\$2,086 par due 12/2012)		12/23/2005	2,086	834		0.40(3)(14)	
		Junior secured loan (\$4,755 par due 12/2012)		12/23/2005	4,755	1,902		0.40(14)	
		Junior secured loan (\$2,086 par due 12/2012)		12/23/2005	2,086	834	\$	0.40(3)(14)	
Mactec, Inc.	Engineering and environmental services	Class B-4 stock (16 shares)		11/3/2004					
		Class C stock (5,556 shares)		11/3/2004		150	\$	27.00	
Sigma International Group, Inc.	Water treatment parts	Junior secured loan (\$917 par due	16.00% (Libor + 8.00%/Q)	11/6/2007	917	642	\$	0.70(15)	

	manufacturer	10/2013) Junior secured loan (\$2,750 par due 10/2013)	16.00% (Libor + 8.00%/Q)	11/1/2007	2,750	1,925	\$ 0.70(15)	
		Junior secured loan (\$1,833 par due 10/2013)	16.00% (Libor + 8.00%/Q)	10/11/2007	1,833	1,283	\$ 0.70(15)	
		Junior secured loan (\$2,000 par due 10/2013)	16.00% (Libor + 8.00%/Q)	11/6/2007	2,000	1,400	\$ 0.70(3)(15)	
		Junior secured loan (\$6,000 par due 10/2013)	16.00% (Libor + 8.00%/Q)	11/1/2007	6,000	4,200	\$ 0.70(3)(15)	
		Junior secured loan (\$4,000 par due 10/2013)	16.00% (Libor + 8.00%/Q)	10/11/2007	4,000	2,800	\$ 0.70(3)(15)	
Waste Pro USA, Inc.		Preferred Class A common stock (611,615 shares)	14.00% PIK	11/9/2006	12,263	13,263	\$ 21.69(4)	
Wastequip, Inc.(6)	Waste management equipment manufacturer	Senior subordinated loan (\$13,121 par due 2/2015)	10.00% Cash, 2.50% PIK	2/5/2007	13,030	1,968	\$ 0.15(4)	
	manuracturer	Common stock (13,889 shares)		2/2/2007	1,389			
					57,864	33,103		2.63%

Company(1) Computers and Electronics	Industry	Investment	Interest(5)(10)	Acquisition Date	Amortized Cost	Fair Value	Fair Value Per Unit	Percentage of Net Assets
RedPrairie Corporation	Software manufacturer	Junior secured loan (\$3,300 par due 1/2013)	6.78% (Libor + 6.50%/Q)	7/13/2006	3,300	3,135	\$ 0.95(2)	
		Junior secured loan (\$12,000 par due 1/2013)	6.78% (Libor + 6.50%/Q)	7/13/2006	12,000	11,400	\$ 0.95(3)	
TZ Merger Sub, Inc.	Computers and Electronics	Senior secured loan (\$4,818 par due 7/2015)	7.50% (Libor + 4.50%/Q)	6/15/2009	4,711	4,818	\$ 1.00(3)(1	5)
X-rite, Incorporated	Artwork software manufacturer	Junior secured loan (\$3,074 par due 7/2013)	14.38% (Libor + 11.38%/Q)	7/6/2006	3,074	3,074	\$ 1.00(15)	
		Junior secured loan (\$7,685 par due 7/2013)	14.38% (Libor + 11.38%/Q)	7/6/2006	7,685	7,685	\$ 1.00(3)(1	5)
		Junior secured loan (\$42 par due 7/2013)	14.38% (Base Rate + 10.38%/Q)	7/6/2006	42	42	\$ 1.00(15)	
		Junior secured loan (\$105 par due 7/2013)	14.38% (Base Rate + 10.38%/Q)	7/6/2006	105	105	\$ 1.00(3)(1	5)
					30,917	30,259		2.41%
Cargo Transport The Kenan Advantage	Fuel	Senior secured loan	2.98% (Libor +	12/15/2005	2,400	2,304	\$ 0.96(3)(4)
Group, Inc.	transportation provider	(\$2,400 par due 12/2011)	2.75%/M)	12,10,2000	2,.00	2,50.	ψ 0.20(ε)(.	,
	provider	Senior subordinated loan (\$26,125 par due 12/2013)	9.50% Cash, 3.50% PIK	12/15/2005	26,125	25,603	\$ 0.98(2)(4)
		Preferred stock (10,984 shares)	8.00% PIK	12/15/2005	1,454	1,932	\$ 175.89(4)	
		Common stock (30,575 shares)		12/15/2005	31	41	\$ 1.34	
					30,010	29,880		2.38%
Harlik Chal								
Health Clubs Athletic Club Holdings, Inc.	Premier health club operator	Senior secured loan (\$1,750 par due 10/2013)	4.73% (Libor + 4.50%/M)	10/11/2007	1,750	1,540	\$ 0.88(2)(1	3)
		Senior secured loan (\$1,000 par due 10/2013)	4.73% (Libor + 4.50%/M)	10/11/2007	1,000	880	\$ 0.88(2)(1	3)
		Senior secured loan (\$17 par due 10/2013)	6.75% (Base Rate + 3.50%/Q)	10/11/2007	17	15	\$ 0.87(2)(1	3)
		Senior secured loan (\$16 par due 10/2013)	6.75% (Base Rate + 3.50%/Q)	10/11/2007	16	14	\$ 0.88(3)(1	3)
		Senior secured loan (\$11,484 par due 10/2013)	4.73% (Libor + 4.50%/M)	10/11/2007	11,484	10,106	\$ 0.88(3)(1	3)
		Senior secured loan (\$12,483 par due 10/2013)	6.75% (Base Rate + 3.50%/Q)	10/11/2007	12,483	10,985	\$ 0.88(2)(1	3)

					26,750	23,540			1.87%
Containers-Packaging									
Industrial Container	Industrial	Senior secured	5.75% (Base	6/21/2006	950	922	\$	0.06	
Services, LLC(6)	container	revolving loan	Rate + 2.50%/M)	0/21/2000	750	722	Ψ	0.00	
Services, EEC(0)	manufacturer,	(\$15,696 par due	Rate (2.50 /0/141)						
	reconditioner and	9/2011)							
	servicer	7/2011)							
	Servicer	Senior secured loan	4.23% (Libor +	6/21/2006	322	312	\$	0.97(2)	
		(\$322 par due	4.00%/M)	0/21/2000	322	312	Ψ	0.57(2)	
		9/2011)	1.00 /0/111)						
		Senior secured loan	4.23% (Libor +	6/21/2006	134	130	\$	0.97(2)	
		(\$134 par due	4.00%/M)	0,21,2000	10.	100	Ψ	0.57(2)	
		9/2011)	1.00 /0/111)						
		Senior secured loan	4.23% (Libor +	6/21/2006	4,926	4,778	\$	0.97(3)	
		(\$4,926 par due	4.00%/M)	0,21,2000	.,,,20	.,,,,	Ψ	0.57(0)	
		9/2011)	,						
		Senior secured loan	4.23% (Libor +	6/21/2006	2,052	1,991	\$	0.97(3)	
		(\$2,052 par due	4.00%/M)		_,	-,	-	313 / (2)	
		9/2011)	,						
		Senior secured loan	4.25% (Libor +	6/21/2006	268	260	\$	0.97(2)	
		(\$268 par due	4.00%/M)						
		9/2011)	, ,						
		Senior secured loan	4.25% (Libor +	6/21/2006	4,105	3,982	\$	0.97(3)	
		(\$4,105 par due	4.00%/M)					. ,	
		9/2011)	,						
		Senior secured loan	5.75% (Base	6/21/2006	27	26	\$	0.97(2)	
		(\$27 par due 9/2011)	Rate + 2.50%/M)						
		-	F-15						

Table of Contents

(1)

Company(1)	Industry	Investment Senior secured loan	Interest(5)(10) 5.75% (Base	Acquisition Date 6/21/2006	Amortized Cost 410	Fair Value 398	V: I	Cair alue Per Unit 0.97(3)	Percentage of Net Assets
		(\$410 par due 9/2011) Common stock (1,800,000 shares)	Rate + 2.50%/M)	9/29/2005	1,800	8,550	\$	4.75	
					14,994	21,349			1.70%
C									
Grocery Planet Organic Health Corp.(8)	Organic grocery store operator	Junior secured loan (\$876 par due 7/2013)	15.00% (Libor + 12.00%/Q)	7/3/2007	874	832	\$	0.95(15)	
		Junior secured loan (\$10,436 par due 7/2013)	15.00% (Libor + 12.00%/Q)	7/3/2007	10,414	9,914	\$	0.95(3)(15)	
		Senior subordinated loan (\$12,724 par due	13.00% Cash, 4.00% PIK	7/3/2007	12,572	9,416	\$	0.74(4)	
		7/2012)							
					23,863	20,162			1.60%
Consumer Products Durable									
Direct Buy Holdings, Inc. and Direct Buy Investors,	Membership-based buying club franchisor and	Senior secured loan (\$23 par due 11/2012)	6.75% (Libor + 5.00%/M)	12/14/2007	22	19	\$	0.85(2)(15)	
LP(6)	operator	Senior secured loan (\$2,099 par due 11/2012)	6.75% (Libor + 5.00%/M)	12/14/2007	2,030	1,784	\$	0.85(2)(15)	
		Partnership interests (19.31% interest)		11/30/2007	10,000	3,000			
					12,052	4,803			0.38%
					12,032	4,603			0.38%
Housing Building Materials									
HB&G Building Products	Synthetic and wood product manufacturer	Senior subordinated loan (\$8,956 par due 3/2011)		10/8/2004	8,991	448	\$	0.05(2)(4)(14	4)
		Warrants to purchase 4,464 shares		10/8/2004	653				
		Common stock (2,743 shares)		10/8/2004	753 10,397	448			0.04%
					·				0.0470
					\$2,376,384	\$2,171,814			

Other than our investments in HCP Acquisition Holdings, LLC, Ivy Hill Asset Management, LP., Ivy Hill Middle Market Credit Fund, Ltd., LVCG Holdings, LLC, Making Memories Wholesale, Inc., Reflexite Corporation, Senior Secured Loan Fund, LLC and The Thymes, LLC, we do not "Control" any of our portfolio companies, as defined in the Investment Company Act. In general, under the Investment Company Act, we would "Control" a portfolio company if we owned more than 25% of its outstanding voting securities and/or had the power to exercise control over the management or policies of such portfolio company. All of our portfolio company investments are subject to legal restrictions on sales which as of

December 31, 2009 represented 173% of the Company's net assets.

- These assets are owned by the Company's wholly owned subsidiary Ares Capital CP, are pledged as collateral for the CP Funding Facility and, as a result, are not directly available to the creditors of the Company to satisfy any obligations of the Company other than Ares Capital CP's obligations under the CP Funding Facility (see Note 8 to the consolidated financial statements). Unless otherwise noted, as of December 31, 2009, all other investments were pledged as collateral for the Revolving Credit Facility (see Note 8 to the consolidated financial statements).
- (3)
 Pledged as collateral for the ARCC CLO. Unless otherwise noted, as of December 31, 2009, all other investments were pledged as collateral for the Revolving Credit Facility (see Note 8 to the consolidated financial statements).
- (4) Has a payment-in-kind interest feature (see Note 2 to the consolidated financial statements).
- (5) Investments without an interest rate are non-income producing at December 31, 2009.
- (6)
 As defined in the Investment Company Act, we are an "Affiliated Person" of this portfolio company because we own 5% or more of the portfolio company's outstanding voting securities or we have the power to exercise control over the management or policies of such portfolio company (including through a

F-16

Table of Contents

(7)

(8)

(9)

(10)

management agreement). Transactions during the period for the year ended December 31, 2009 in which the issuer was an Affiliated company (but not a portfolio company that we "Control") are as follows (in thousands):

								Capita ructuri					r	Net ealized	un	Net realized
		R	ede	emptions	Sales	In	terest	service	Div	idend	o	ther		gains		gains
Company	Pu	rchases	(cost)	(cost)	ir	come	fees	Inc	come	ine	come	((losses)	(losses)
Apple & Eve, LLC and US Juice Partners, LLC	\$	7,500	\$	15,019	\$ 9,800	\$	5,335	\$	\$		\$	37	\$		\$	12,283
Carador, PLC	\$		\$		\$	\$		\$	\$	285	\$		\$		\$	(1,778)
Campus Management Corp. and Campus																
Management Acquisition Corp.	\$		\$	2,953	\$ 15,000	\$	6,518	\$	\$		\$	90	\$	(482)	\$	442
CT Technologies Intermediate Holdings, Inc.																
and CT Technologies Holdings, LLC	\$		\$		\$	\$	1,040	\$	\$		\$	9	\$		\$	2,052
Direct Buy Holdings, Inc. and Direct Buy																
Investors LP	\$		\$	152	\$	\$	147	\$	\$		\$		\$	6	\$	(3,218)
Firstlight Financial Corporation	\$		\$		\$	\$	2,936	\$	\$		\$	1,442	\$		\$	(11,055)
Imperial Capital Group, LLC	\$	5,210	\$		\$	\$		\$	\$		\$		\$		\$	2,972
Industrial Container Services, LLC	\$	7,517	\$	12,621	\$	\$	709	\$	\$		\$	153	\$		\$	(341)
Investor Group Services, LLC	\$		\$	750	\$	\$		\$	\$		\$	26	\$		\$	
Making Memories Wholesale, Inc.	\$		\$		\$	\$		\$	\$		\$		\$		\$	(240)
Pillar Holdings LLC and PHL Holding Co.	\$		\$	3,179	\$	\$	2,874	\$	\$		\$	33	\$		\$	2,551
Primis Marketing Group, Inc. and Primis																
Holdings, LLC	\$		\$		\$	\$		\$	\$		\$		\$		\$	(511)
R3 Education, Inc.	\$	24,000	\$	31,600	\$	\$	697	\$	\$		\$	29	\$		\$	87
VSS-Tranzact Holdings, LLC	\$		\$		\$	\$		\$	\$		\$		\$		\$	1,850
Wastequip, Inc.	\$		\$		\$	\$	1,535	\$	\$		\$		\$		\$	(5,787)
Wear Me Apparel, LLC	\$		\$	34,110	\$	\$	75	\$	\$		\$		\$	(15,002)	\$	22,055

As defined in the Investment Company Act, we are an "Affiliated Person" of this portfolio company because we own 5% or more of the portfolio company's outstanding voting securities or we have the power to exercise control over the management or policies of such portfolio company (including through a management agreement). In addition, as defined in the Investment Company Act, we "Control" this portfolio company because we own more than 25% of the portfolio company's outstanding voting securities or we have the power to exercise control over the management or policies of such portfolio company (including through a management agreement). Transactions during the period for the year ended December 31, 2009 in which the issuer was both an Affiliated company and a portfolio company that we Control are as follows (in thousands):

	Capital structuring								ı	Net realized	un	Net realized					
C C				emption				iterest			vidend	_			gains		gains
Company	Pı	ırchases	((cost)	(cost)	11	icome	fees	Ir	icome	ın	come		(losses)	(losses)
HCP Acquisition																	
Holdings, LLC	\$	1,495	\$		\$	18	\$		\$	\$		\$		\$		\$	(3,721)
Ivy Hill Asset																	
Management, LP	\$	37,406	\$		\$	236	\$		\$	\$	2,391	\$		\$	494	\$	19,145
Ivy Hill Middle Market Credit																	
Fund, Ltd.	\$		\$		\$	131	\$	5,742	\$	\$		\$	1,265	\$		\$	1,284
LVCG Holdings, LLC	\$		\$		\$		\$		\$	\$		\$	66	\$		\$	(8,170)
Making Memories																	
Wholesale, Inc.	\$		\$	199	\$	14,224	\$	518	\$	\$		\$	5	\$	(14,173)	\$	12,822
R3 Education, Inc.	\$	15,613	\$	6,050	\$		\$	651	\$	\$		\$	17	\$		\$	(3,696)
Reflexite Corporation	\$	7,800	\$		\$	2,000	\$	2,830	\$ 194	\$		\$	71	\$		\$	(10,925)
Senior Secured Loan																	
Fund, LLC	\$	165,000	\$		\$		\$	4,831	\$	\$		\$	640	\$		\$	
The Thymes, LLC	\$		\$		\$		\$	502	\$	\$		\$		\$		\$	455

Non-U.S. company or principal place of business outside the U.S. and as a result is not a qualifying asset under Section 55(a) of the Investment Company Act. Under the Investment Company Act, we may not acquire any non-qualifying asset unless, at the time such acquisition is made, qualifying assets represent at least 70% of our total assets.

Non-registered investment company.

A majority of the variable rate loans to our portfolio companies bear interest at a rate that may be determined by reference to either Libor or an alternate Base Rate (commonly based on the Federal Funds Rate or the Prime Rate), at the borrower's option, which reset annually (A), semi-annually (S),

quarterly (Q), bi-monthly (B), monthly (M) or daily (D). For each such loan, we have provided the interest rate in effect at December 31, 2009.

- In addition to the interest earned based on the stated interest rate of this security, we are entitled to receive an additional interest amount of 2.50% on \$18.4 million aggregate principal amount of the portfolio company's senior term debt previously syndicated by us.
- (12) Principal amount denominated in Canadian dollars has been translated into U.S. dollars (see Note 2 to the consolidated financial statements).
- In addition to the interest earned based on the stated interest rate of this security, we are entitled to receive an additional interest amount of 2.50% on \$25.0 million aggregate principal amount of the portfolio company's senior term debt previously syndicated by us.
- (14) Loan was on non-accrual status as of December 31, 2009.
- (15) Loan includes interest rate floor feature.
- (16)
 In addition to the interest earned based on the stated interest rate of this security, we are entitled to receive an additional interest amount of 2.98% on \$15.0 million aggregate principal amount of the portfolio company's senior term debt previously syndicated by us.

See accompanying notes to consolidated financial statements.

F-17

Table of Contents

ARES CAPITAL CORPORATION AND SUBSIDIARIES CONSOLIDATED SCHEDULE OF INVESTMENTS

As of December 31, 2008

(dollar amounts in thousands, except per unit data)

Company(1)	Industry	Investment	Interest(5)(10)	Initial Acquisition Date	Amortized Cost	Fair Value	Fair Value Per Unit	Percentage of Net
Company(1) Healthcare Services	Industry	Investment	interest(5)(10)	Date	Cost	vaiue	rer Unit	Assets
American Renal Associates, Inc.	Dialysis provider	Senior secured loan (\$1,443 par due 12/2010)	4.72% (Libor + 3.25%/Q)	12/14/2005	\$ 1,443	\$ 1,399	\$ 0.97(3)	
		Senior secured loan (\$180 par due 12/2010)	5.00% (Base Rate + 1.75%/D)	12/14/2005	180	175	\$ 0.97(3)	
		Senior secured loan (\$5,705 par due 12/2011)	4.72% (Libor + 3.25%/Q)	12/14/2005	5,705	5,534	\$ 0.97(3)	
		Senior secured loan (\$34 par due 12/2011)	5.00% (Base Rate + 1.75%/D)	12/14/2005	34	33	\$ 0.97(3)	
		Senior secured loan (\$262 par due 12/2011)	4.72% (Libor + 3.25%/Q)	12/14/2005	262	254	\$ 0.97(3)	
		Senior secured loan (\$2,620 par due 12/2011)	7.30% (Libor + 3.25% /Q)	12/14/2005	2,620	2,541	\$ 0.97(3)	
Capella Healthcare, Inc.	Acute care hospital operator	Junior secured loan (\$70,000 par due 2/2016)	13.00%	2/29/2008	70,000	63,000	\$ 0.90	
		Junior secured loan (\$25,000 par due 2/2016)	13.00%	2/29/2008	25,000	22,500	\$ 0.90(2)	
CT Technologies Intermediate Holdings, Inc. and CT Technologies Holdings, LLC(6)	Healthcare analysis services	Preferred stock (7,427 shares)	14.00% PIK	6/15/2007	7,427	7,427	\$ 1,000.00(4)	
Holdings, LLC(0)		Common stock (9,679 shares)		6/15/2007	4,000	5,382	\$ 556.05	
		Common stock (1,546 shares)		6/15/2007			\$	
DSI Renal, Inc.	Dialysis provider	Senior secured revolving loan (\$142 par due 3/2013)	6.25% (Base Rate + 3.00%/D)	4/4/2006	142	127	\$ 0.89	
		Senior secured revolving loan (\$3,520 par due 3/2013)	3.47% (Libor + 3.00%/M)	4/4/2006	3,520	3,168	\$ 0.90	
		Senior secured revolving loan (\$1,120 par due 3/2013)	3.47% (Libor + 3.00%/M)	4/4/2006	1,120	1,008	\$ 0.90	
		Senior secured revolving loan (\$1,152 par due 3/2013)	4.50% (Libor + 3.00%/Q)	4/4/2006	1,152	1,037	\$ 0.90	
		Senior secured revolving loan (\$1,600 par due	4.50% (Libor + 3.00%/Q)	4/4/2006	1,600	1,440	\$ 0.90	

		3/2013) Senior subordinated note (\$29,589 par due	12.00% Cash, 2.00% PIK	4/4/2006	29,658	21,896	\$ 0.74(4)
		4/2014) Senior subordinated note (\$26,927 par due 4/2014)	12.00% Cash, 2.00% PIK	4/4/2006	26,971	19,847	\$ 0.73(2)(4)
		Senior subordinated note (\$12,211 par due 4/2014)	12.00% Cash, 2.00% PIK	4/4/2006	12,231	9,036	\$ 0.74(3)(4)
GG Merger Sub I, Inc.	Drug testing services	Senior secured loan (\$23,330 par due 12/2014)	7.09% (Libor + 4.00%/S)	12/14/2007	22,426	18,938	\$ 0.81
HCP Acquisition Holdings, LLC(7)	Healthcare compliance advisory services	Class A units (8,566,824 units)		6/26/2008	8,567	6,500	\$ 0.76
Heartland Dental Care, Inc.	Dental services	Senior subordinated note (\$40,217 par due 8/2013)	11.00% Cash, 3.25% PIK	7/31/2008	40,217	40,217	\$ 1.00(4)
MPBP Holdings, Inc., Cohr Holdings, Inc. and MPBP Acquisition Co., Inc.	Healthcare equipment services	Junior secured loan (\$20,000 par due 1/2014)	9.19% (Libor + 6.25%/S)	1/31/2007	20,000	7,000	\$ 0.35
		Junior secured loan (\$12,000 par due 1/2014)	9.19% (Libor + 6.25%/S)	1/31/2007	12,000	4,200	\$ 0.35(3)
			F-18				

Company(1)	Industry	Investment	Interest(5)(10)	Initial Acquisition Date	Amortized Cost	Fair Value	Fair Value Per Unit	Percentage of Net Assets
		Common stock (50,000 shares)		1/31/2007	5,000		\$	
MWD Acquisition Sub, Inc.	Dental services	Junior secured loan (\$5,000 par due 5/2012)	8.13% (Libor + 6.25%/M)	5/3/2007	5,000	4,250	\$ 0.85(3)	
OnCURE Medical Corp.	Radiation oncology care	Senior subordinated note (\$32,176 par due	11.00% Cash, 1.50% PIK	8/18/2006	32,176	28,935	\$ 0.90(4)	
	provider	8/2013) Senior secured loan (\$3,083 par due	4.75% (Libor + 3.50%/M)	8/18/2006	3,083	3,000	\$ 0.97(3)	
		8/2009) Common stock (857,143 shares)		8/18/2006	3,000	2,713	\$ 3.17	
Passport Health Communications, Inc., Passport Holding Corp. and Prism Holding Corp.	Healthcare technology provider	Senior secured loan (\$12,935 par due 5/2014)	10.50% (Libor + 7.50%/S)	5/9/2008	12,935	12,671	\$ 0.98(15)	
сыр.		Senior secured loan (\$11,940 par due 5/2014)	10.50% (Libor + 7.50%/S)	5/9/2008	11,940	11,701	\$ 0.98(3)(15)
		Series A preferred stock (1,594,457 shares)		7/30/2008	9,900	9,902	\$ 6.21	
		Common stock (16,106 shares)		7/30/2008	100	100	\$ 6.21	
PG Mergersub, Inc.	Provider of patient surveys, management reports and national databases for the integrated healthcare	Senior subordinated loan (\$5,000 par due 3/2016)	12.50%	3/12/2008	4,901	4,750	\$ 0.95	
	delivery system	Preferred stock		3/12/2008	333	333	\$ 1,000.00	
		(333 shares) Common stock (16,667 shares)		3/12/2008	167	167	\$ 10.00	
The Schumacher Group of Delaware, Inc.	Outsourced physician service provider	Senior subordinated loan (\$35,849 par due 7/2012)	11.00% Cash, 2.50% PIK	7/18/2008	35,849	35,849	\$ 1.00(4)	
Triad Laboratory Alliance, LLC	Laboratory services	Senior subordinated note (\$15,354 par due 12/2012)	12.00% Cash, 1.75% PIK	12/21/2005	15,354	14,894	\$ 0.97(4)	
		Senior secured loan (\$2,473 par due 12/2011)	4.71% (Libor + 3.25%/Q)	12/21/2005	2,473	2,201	\$ 0.89(3)	
VOTC Acquisition Corp.	Radiation oncology care	Senior secured loan (\$3,068 par due 7/2012)	11.00% Cash, 2.00% PIK	6/30/2008	3,068	3,068	\$ 1.00(4)	
	provider 7	Senior secured loan (\$14,000 par due 7/2012)	11.00% Cash, 2.00% PIK	6/30/2008	14,000	14,000	\$ 1.00(4)	
		Series E preferred shares (3,888,222 shares)		7/14/2008	8,749	6,561	\$ 1.69	

					464,303	397,754		36.33%
F1					404,303	391,134		30.33%
Education Campus Management Corp. and Campus Management Acquisition Corp.(6)	Education software developer	Senior secured revolving loan (\$2,309 par due 8/2013)	13.00%	2/8/2008	2,309	2,309	\$ 1.00	
1		Senior secured loan (\$19,924 par due 8/2013)	13.00%	2/8/2008	19,924	19,924	\$ 1.00	
		Senior secured loan (\$25,108 par due 8/2013)	13.00%	2/8/2008	25,108	25,108	\$ 1.00(2)	
		Senior secured loan (\$12,019 par due 8/2013)	13.00%	2/8/2008	12,019	12,019	\$ 1.00	
		Preferred stock (493,147 shares)	8.00% PIK	2/8/2008	8,952	12,000	\$ 24.33(4)	
ELC Acquisition Corporation	Developer, manufacturer and retailer of educational products	Senior secured loan (\$242 par due 11/2012)	5.45% (Libor + 3.25%/Q)	11/30/2006	243	219	\$ 0.90(3)	
		Junior secured loan (\$8,333 par due 11/2013)	7.47% (Libor + 7.00%/M)	11/30/2006	8,333	7,500	\$ 0.90(3)	
			F-19					

Table of Contents

Company(1)	Industry	Investment	Interest(5)(10)	Initial Acquisition Date	Amortized Cost	Fair Value	Fair Value Per Unit	Percentage of Net Assets
Instituto de Banca y	Private school	Senior secured	5.00% (Libor +	3/15/2007	1,643	1,643	\$ 1.00	110000
Comercio, Inc.(8)	operator	revolving loan (\$1,643 par due 3/2014)	3.00%/Q)	3/13/2007	1,043	,		
		Senior secured loan (\$7,500 par due 3/2014)	8.42% (Libor + 5.00%/Q)	3/15/2007	7,500	7,500	\$ 1.00	
		Senior secured loan (\$7,266 par due 3/2014)	8.42% (Libor + 5.00%/Q)	3/15/2007	7,266	7,266	\$ 1.00	
		Senior secured loan (\$4,987 par due 3/2014)	8.42% (Libor + 5.00%/Q)	3/15/2007	4,987	4,987	\$ 1.00(2)	
		Senior secured loan (\$11,820 par due 3/2014)	8.42% (Libor + 5.00%/Q)	3/15/2007	11,820	11,820	\$ 1.00(3)	
		Senior subordinated loan (\$19,641 par due 6/2014)	10.50% Cash, 3.50% PIK	6/4/2008	19,641	19,641	\$ 1.00(4)	
		Promissory note (\$429 par due 9/2015)	6.00%	6/4/2008	429	1,714	\$ 4.00	
		Preferred stock (214,286 shares)		6/4/2008	1,018	4,072	\$ 19.00	
		Common stock (214,286 shares)		6/4/2008	54	214	\$ 1.00	
Lakeland Finance, LLC	Private school operator	Senior secured note (\$18,000 par due 12/2012)	11.50%	12/13/2005	18,000	16,920	\$ 0.94	
		Senior secured note (\$15,000 par due 12/2012)	11.50%	12/13/2005	15,000	14,100	\$ 0.94(2)	
R3 Education, Inc. (formerly known as Equinox EIC Partners, LLC and MUA Management Company, Ltd.)(7)(8)	Medical school operator	Senior secured revolving loan (\$3,850 par due 12/2012)	8.25% (Base Rate + 5.00%/D)	4/3/2007	3,850	3,773	\$ 0.98	
1 2/ /////		Senior secured revolving loan (\$1,250 par due 12/2012)	8.25% (Base Rate + 5.00%/D)	4/3/2007	1,250	1,225	\$ 0.98	
		Senior secured loan (\$3,024 par due 12/2012)	6.46% (Libor + 6.00%/M)	4/3/2007	3,024	2,963	\$ 0.98(2)	
		Senior secured loan (\$14,113 par due 12/2012)	6.46% (Libor + 6.00%/M)	9/21/2007	14,113	13,830	\$ 0.98(2)	
		Senior secured loan (\$7,350 par due 12/2012)	9.09% (Libor + 6.00%/S)	4/3/2007	7,350	7,203	\$ 0.98(3)	
		Common membership interest (26.27% interest)		9/21/2007	15,800	20,785		
		Preferred stock (800 shares)			200	200	\$ 250.00	

209,833 218,935 20.00%

Restaurants and Food Services

ADF Capital, Inc. & ADF Restaurant Group, LLC	Restaurant owner and operator	Senior secured revolving loan (\$1,381 par due 11/2013)	5.75% (Base Rate + 2.50%/D)	11/27/2006	1,381	1,313	\$ 0.95
		Senior secured revolving loan (\$2,005 par due 11/2013)	6.61% (Libor + 3.00% Cash, 0.50% PIK/S)	11/27/2006	2,005	1,905	\$ 0.95(4)
		Senior secured loan (\$2 par due 11/2012)	12.00% (Base Rate + 7.5%/D)	11/27/2006	2	2	\$ 1.00
		Senior secured loan (\$1 par due 11/2012)	12.00% (Base Rate + 7.5%/D)	11/27/2006	1	1	\$ 1.00(3)
		Senior secured loan (\$22,656 par due 11/2012)	11.61% (Libor + 7.50% Cash, 1.00% PIK/S)	11/27/2006	22,912	21,520	\$ 0.94(4)
		Senior secured loan (\$992 par due 11/2012)	11.61% (Libor + 7.50% Cash, 1.00% PIK/S)	11/27/2006	992	942	\$ 0.95(2)(4)
		Senior secured loan (\$11,081 par due 11/2012)	11.61% (Libor + 7.50% Cash, 1.00% PIK/S) F-20	11/27/2006	11,075	10,529	\$ 0.95(3)(4)

Company(1)	Industry	Investment Promissory note (\$12,079 par due 11/2016) Warrants to purchase 0.61 shares	Interest(5)(10) 10.00% PIK	Initial Acquisition Date 6/1/2006	Amortized Cost 12,067	Fair Value 12,067	Fair Value Per Unit \$ 1.00(4)	Percentage of Net Assets
Encanto Restaurants, Inc.(8)	Restaurant owner and operator	Junior secured loan (\$21,184 par due 8/2013) Junior secured loan (\$4,035 par due 8/2013)	7.50% Cash, 3.50% PIK 7.50% Cash, 3.50% PIK	8/16/2006 8/16/2006	21,184	19,084 3,635	` ` ` `	
OTG Management, Inc.	Airport restaurant operator	Junior secured loan (\$15,312 par due 6/2013) Warrants to purchase up to 9 shares of common stock	18.00% (Libor + 11.00% Cash, 4.00% PIK/M)	6/19/2008	15,312	15,312	\$ 1.00(4)(1 \$	5)
Vistar Corporation and Wellspring Distribution Corp.	Food service distributor	Senior subordinated loan (\$48,625 par due 5/2015)	13.50%	5/23/2008	48,625	46,680		
		Senior subordinated loan (\$25,000 par due 5/2015) Class A non-voting common stock (1,366,120 shares)	13.50%	5/23/2008 5/23/2008	25,000 7,500	24,000 3,500	` ,	
					172,091	160,490		14.66%
Beverage, Food and Tobacco								
3091779 Nova Scotia Inc.(8)	Baked goods manufacturer	Junior secured loan (Cdn\$14,058 par due 11/2012) Warrants to purchase 57,545 shares	11.50% Cash, 1.50% PIK	11/2/2007	14,904	10,961	\$ 0.74(4)(1 \$	2)
Apple & Eve, LLC and US Juice Partners, LLC(6)	Juice manufacturer	Senior secured revolving loan (\$8,000 par due	7.90% (Libor + 6.00%/M)	10/5/2007	8,000	6,400	\$ 0.80	
		10/2013) Senior secured loan (\$10,637 par due 10/2013)	6.47% (Libor + 6.00%/M)	10/5/2007	10,637	8,509	\$ 0.80	
		Senior secured loan (\$19,976 par due 10/2013)	6.47% (Libor + 6.00%/M)	10/5/2007	19,976	15,981	\$ 0.80(2)	
		Senior secured loan (\$10,805 par due 10/2013)	6.47% (Libor + 6.00%/M)	10/5/2007	10,805	8,644		
		Senior units (50,000 units)		10/5/2007	5,000	2,500	\$ 50.00	
Best Brands Corporation	Baked goods manufacturer	Senior secured loan (\$10,971 par due 12/2012)	10.43% (Libor + 4.50% Cash, 4.50% PIK/M)	2/15/2008	9,501	9,326	\$ 0.86(4)	
		Junior secured loan (\$4,319 par due 6/2013)	10.00% Cash, 8.00% PIK	12/14/2006	4,307	3,883	\$ 0.90(4)	

	Junior secured loan (\$26,400 par due 6/2013)	10.00% Cash, 8.00% PIK	12/14/2006	26,308	23,729	\$ 0.90(2)(4)	
	Junior secured loan (\$12,201 par due 6/2013)	10.00% Cash, 8.00% PIK	12/14/2006	12,164	10,969	\$ 0.90(3)(4)	
	Senior subordinated loan (\$40,706 par due 11/2018)	16.25% (12.00% Cash, 4.25% Optional PIK)	11/18/2008	40,706	40,706	\$ 1.00(4)	
	Common stock (4,000 shares)		11/18/2008	4,000	4,000	\$ 1,000.00	
anufacturer	Senior subordinated note (\$5,547 par due 2/2013)	12.00% PIK	2/6/2008	5,547	5,547	\$ 1.00(2)(4)	
	Preferred stock (6,258 shares)		9/1/2006	2,500	2,500	\$ 399.49	
				174,355	153,655		14.03%

Company(1)	Industry	Investment	Interest(5)(10)	Initial Acquisition Date	Amortized Cost	Fair Value	Fair Value Per Unit	Percentage of Net Assets
Services Other American Residential Services, LLC	Plumbing, heating and air-conditioning services	Junior secured loan (\$20,201 par due 4/2015)	10.00% Cash, 2.00% PIK	4/17/2007	20,201	18,180	\$ 0.90(2)(4)
Diversified Collection Services, Inc.	Collections services	Senior secured loan (\$11,809 par due 8/2011)	8.50% (Libor + 5.75%/M)	2/2/2005	9,715	11,219	\$ 0.95	
		Senior secured loan (\$4,203 par due 8/2011)	8.50% (Libor + 5.75%/M)	2/2/2005	4,209	3,993	\$ 0.95(3)	
		Senior secured loan (\$1,837 par due 2/2011)	11.25% (Libor + 8.50%/M)	2/2/2005	1,837	1,653	\$ 0.90(2)	
		Senior secured loan (\$7,125 par due 8/2011)	11.25% (Libor + 8.50%/M)	2/2/2005	7,125	6,412	\$ 0.90(3)	
		Preferred stock (14,927 shares)		5/18/2006	169	109	\$ 7.30	
		Common stock (114,004 shares)		2/2/2005	295	414	\$ 3.63	
GCA Services Group, Inc.	Custodial services	Senior secured loan (\$25,000 par due 12/2011)	12.00%	12/15/2006	25,000	25,000	\$ 1.00(2)	
		Senior secured loan (\$2,965 par due 12/2011)	12.00%	12/15/2006	2,965	2,965	\$ 1.00	
		Senior secured loan (\$11,186 par due 12/2011)	12.00%	12/15/2006	11,186	11,186	\$ 1.00(3)	
Growing Family, Inc. and GFH Holdings, LLC	Photography services	Senior secured revolving loan (\$1,513 par due 8/2011)	11.34% (Libor + 3.00% Cash, 4.00% PIK/Q)	3/16/2007	1,513	756	\$ 0.50(4)	
		Senior secured loan (\$11,188 par due 8/2011)	13.84% (Libor + 3.50% Cash, 6.00% PIK/Q)	3/16/2007	11,188	5,594	\$ 0.50(4)	
		Senior secured loan (\$372 par due 8/2011)	5.25% (Libor + 3.50% Cash, 6.00% PIK/Q)	3/16/2007	372	186	\$ 0.50	
		Senior secured loan (\$3,575 par due 8/2011)	16.34% (Libor + 6.00% Cash, 6.00% PIK/Q)	3/16/2007	3,575	1,788	\$ 0.50(4)	
		Senior secured loan (\$147 par due 8/2011)	15.50% (Libor + 6.00% Cash, 6.00% PIK/Q)	3/16/2007	147	74	\$ 0.50(4)	
		Common stock (552,430 shares)	0.00% 1111 Q)	3/16/2007	872		\$	
NPA Acquisition, LLC	Powersport vehicle auction operator	Junior secured loan (\$12,000 par due 2/2013)	8.58% (Libor + 6.75%/M)	8/23/2006	12,000	12,000	\$ 1.00(3)	
		Common units (1,709 shares)		8/23/2006	1,000	2,300	\$ 1,345.82	
Web Services Company, LLC	Laundry service and equipment provider	Senior subordinated loan (\$17,764 par due 8/2016)	11.50% Cash, 2.50% PIK	8/29/2008	17,764	17,231	\$ 0.97(4)	
	provider	Senior subordinated loan (\$25,160 par due 8/2016)	11.50% Cash, 2.50% PIK	8/29/2008	25,160	24,330	\$ 0.97(2)(4)

					156,293	145,390		13.28%
					•	,		
Financial								
Carador PLC(6)(8)(9)	Investment company	Ordinary shares (7,110,525 shares)		12/15/2006	9,033	4,266	\$ 0.60	
CIC Flex, LP(9)	Investment partnership	Limited partnership units (1 unit)		9/7/2007	28	28	\$ 28,000.00	
Covestia Capital Partners, LP(9)	Investment partnership	Limited partnership interest (47% interest)		6/17/2008	1,059	1,059		
Firstlight Financial Corporation(6)(9)	Investment company	Senior subordinated loan (\$69,910 par due 12/2016)	10.00% PIK	12/31/2006	69,910	62,919	\$ 0.90(4)	
		Common stock (10,000 shares)		12/31/2006	10,000	0	\$	
		Common stock (30,000 shares)		12/31/2006	30,000	0	\$	
			F-22					

Company(1)	Industry	Investment	Interest(5)(10)	Initial Acquisition Date	Amortized Cost	Fair Value	Fair Value Per Unit	Percentage of Net Assets
Ivy Hill Middle Market Credit Fund, Ltd. (7)(8)(9)	Investment company	Class B deferrable interest notes (\$40,000 par due 11/2018)	8.15% (Libor + 6.00%/Q)	11/20/2007	40,000	36,000	\$ 0.90	
		Subordinated notes (\$16,000 par due 11/2018)		11/20/2007	16,000	14,400	\$ 0.90	
Imperial Capital Group, LLC and Imperial Capital Private Opportunities, LP(6)(9)	Investment banking services	Limited partnership interest (80% interest)		5/10/2007	584	584	\$ 1.00	
		Common units (7,710 units)		5/10/2007	14,997	14,997	\$ 1,945.14	
		Common units (2,526 units)		5/10/2007	3	3	\$ 1.19	
		Common units (315 units)		5/10/2007			\$	
Partnership Capital Growth Fund I, LP(9)	Investment partnership	Limited partnership interest (25% interest)		6/16/2006	2,384	2,384		
Trivergance Capital Partners, LP(9)	Investment partnership	Limited partnership interest (100% interest)		6/5/2008	723	723		
VSC Investors LLC(9)	Investment company	Membership interest (4.63% interest)		1/24/2008	302	302		
					195,023	137,665		12.57%
Business Services Booz Allen Hamilton, Inc.	Strategy and technology consulting services	Senior secured loan (\$748 par due 7/2015)	7.50% (Libor + 4.50%/S)	7/31/2008	733	658	\$ 0.88(3)	
	301 1,000	Senior subordinated loan (\$22,400 par due 7/2016)	11.00% Cash, 2.00% PIK	7/31/2008	22,177	19,040	\$ 0.85(2)(4))
Investor Group Services, LLC(6)	Financial services	Senior secured revolving loan (\$750 par due	6.97% (Libor + 5.50%/Q)	6/22/2006	750	750	\$ 1.00	
		6/2011) Limited liability company membership interest (10.00% interest)		6/22/2006		500	\$ 5,000.00	
Pillar Holdings LLC and PHL Holding Co.(6)	Mortgage services	Senior secured revolving loan (\$375 par due 11/2013)	7.53% (Libor + 5.50%/B)	11/20/2007	375	375	\$ 1.00	
		Senior secured revolving loan (\$938 par due 11/2013)	7.53% (Libor + 5.50%/B)	11/20/2007	938	938	\$ 1.00	
		Senior secured loan (\$7,375 par due 5/2014)	14.50%	7/31/2008	7,375	7,375	\$ 1.00	

		Senior secured loan (\$18,709 par due 11/2013)	7.53% (Libor + 5.50%/B)	11/20/2007	18,709	18,709	\$ 1.00(2)	
		Senior secured loan (\$11,678 par due 11/2013)	7.53% (Libor + 5.50%/B)	11/20/2007	11,678	11,678	\$ 1.00(3)	
		Common stock (85 shares)		11/20/2007	3,768	5,267	\$ 61,964.71	
Primis Marketing Group, Inc. and Primis Holdings, LLC(6)	Database marketing services	Senior subordinated note (\$10,222 par due 2/2013)	11.00% Cash, 2.50% PIK	8/24/2006	10,222	1,022	\$ 0.10(4)(14)	
		Preferred units (4,000 units)		8/24/2006	3,600		\$	
		Common units (4,000,000 units)		8/24/2006	400		\$	

Company(1) Prommis Solutions, LLC, E-Default Services, LLC, Statewide Tax and Title Services, LLC & Statewide Publishing Services, LLC (formerly known as MR Processing Holding Corp.)	Industry Bankruptcy and foreclosure processing services	Investment Senior subordinated note (\$26,007 par due 2/2014) Senior subordinated	Interest(5)(10) 11.50% Cash, 2.00% PIK	Initial Acquisition Date 2/8/2007	Amortized Cost 26,007	Fair Value 24,713	Fair Value Per Unit \$ 0.95(4)	Percentage of Net Assets
		note (\$26,109 par due 2/2014) Preferred stock (30,000 shares)	2.00% PIK	4/11/2006	3,000	4,000	\$ 133.33	*)
R2 Acquisition Corp.	Marketing services	Common stock (250,000 shares)		5/29/2007	250	250	\$ 1.00	
Summit Business Media, LLC	Business media consulting services	Junior secured loan (\$10,000 par due 11/2013)	9.47% (Libor + 7.00%/M)	8/3/2007	10,000	6,000	\$ 0.60(3)	
VSS-Tranzact Holdings, LLC(6)	Management consulting services	Common membership interest (8.51% interest)		10/26/2007	10,000	6,000		
					156,091	132,085		12.06%
Retail Apogee Retail, LLC	For-profit thrift	Senior secured	7.25% (Base	3/27/2007	390	390	\$ 1.00	
	retailer	revolving loan (\$390 par due 3/2012) Senior secured loan (\$10,960 par due	Rate + 4.00%/D) 12.00% Cash, 4.00% PIK	5/28/2008	10,960	10,960	\$ 1.00(4)	
		11/2012) Senior secured loan (\$2,307 par due	8.71% (Libor + 5.25%/S)	3/27/2007	2,307	2,053	\$ 0.89	
		3/2012) Senior secured loan (\$24,637 par due	8.71% (Libor + 5.25%/S)	3/27/2007	24,637	21,927	\$ 0.89(2)	
		3/2012) Senior secured loan (\$11,790 par due	8.71% (Libor + 5.25%/S)	3/27/2007	11,790	10,493	\$ 0.89(3)	
		3/2012) Senior secured loan (\$4,876 par due 3/2012)	7.64% (Libor + 5.25%/Q)	3/27/2007	4,876	4,340	\$ 0.89	
Dufry AG(8)	Retail newstand operator	Common stock (39,056 shares)		3/28/2008	3,000	1,050	\$ 26.88	
Savers, Inc. and SAI Acquisition Corporation	For-profit thrift retailer	Senior subordinated note (\$6,000 par due 8/2014)	10.00% Cash, 2.00% PIK	8/8/2006	6,000	5,700	\$ 0.95(4)	
Corporation		Senior subordinated note (\$22,000 par due 8/2014)	10.00% Cash, 2.00% PIK	8/8/2006	22,000	20,900	\$ 0.95(2)(4	1)
		Common stock (1,170,182 shares)		8/8/2006	4,500	5,301	\$ 4.53	

Things Remembered, Inc. and TRM Holdings Corporation	Personalized gifts retailer	Senior secured loan (\$4,506 par due 9/2012)	7.00% (Base Rate + 3.75%/D)	9/28/2006	4,506	3,470 \$	0.77(3)
·		Senior secured loan (\$25,192 par due 9/2012)	15.00% (Base Rate + 9.75%/D)	9/28/2006	25,189	18,651 \$	0.74(2)
		Senior secured loan (\$3,095 par due 9/2012)	15.00% (Base Rate + 9.75%/D)	9/28/2006	3,094	2,291 \$	0.74
		Senior secured loan (\$7,273 par due 9/2012)	15.00% (Base Rate + 9.75%/D)	9/28/2006	7,273	5,385 \$	0.74(3)
		Preferred stock (80 shares)		9/28/2006	1,800	\$	
		Common stock (800 shares)		9/28/2006	200	\$	

10.31%

132,522 112,911

Company(1)	Industry	Investment	Interest(5)(10)	Initial Acquisition Date	Amortized Cost	Fair Value	Fair Value Per Unit	Percentage of Net Assets
Environmental Services	·		, , , ,					
AWTP, LLC	Water treatment services	Junior secured loan (\$402 par due 12/2012)	8.97% (Libor + 7.50% Cash, 1.00% PIK/Q)	12/23/2005	402	322		
		Junior secured loan (\$3,018 par due 12/2012)	8.97% (Libor + 7.50% Cash, 1.00% PIK/Q)	12/23/2005	3,018	2,414	\$ 0.80(3)(4)
		Junior secured loan (\$805 par due 12/2012)	11.48% (Libor + 7.50% Cash, 1.00% PIK/A)	12/23/2005	805	644	\$ 0.80(4)	
		Junior secured loan (\$6,036 par due 12/2012)	11.48% (Libor + 7.50% Cash, 1.00% PIK/A)	12/23/2005	6,036	4,829	\$ 0.80(3)(4)
		Junior secured loan (\$402 par due	9.35% (Libor + 7.50% Cash,	12/23/2005	402	322	\$ 0.80(4)	
		12/2012) Junior secured loan (\$3,018 par due 12/2012)	1.00% PIK/A) 9.35% (Libor + 7.50% Cash, 1.00% PIK/A)	12/23/2005	3,018	2,414	\$ 0.80(3)(4)
Mactec, Inc.	Engineering and environmental services	Class B-4 stock (16 shares)		11/3/2004			\$ 27.00	
	SCIVICES	Class C stock (5,556 shares)		11/3/2004		150	\$ 27.00	
Sigma International Group, Inc.	Water treatment parts manufacturer	Junior secured loan (\$1,833 par due 10/2013)	9.55% (Libor + 7.50%/Q)	10/11/2007	1,833	1,558	\$ 0.85(2)	
		Junior secured loan (\$4,000 par due 10/2013)	9.55% (Libor + 7.50%/Q)	10/11/2007	4,000	3,400	\$ 0.85(3)	
		Junior secured loan (\$2,750 par due 10/2013)	7.97% (Libor + 7.50/M)	11/1/2007	2,750	2,338	\$ 0.85(2)	
		Junior secured loan (\$6,000 par due 10/2013)	7.97% (Libor + 7.50/M)	11/1/2007	6,000	5,100	\$ 0.85(3)	
		Junior secured loan (\$917 par due 10/2013)	9.40% (Libor + 7.50%/M)	11/6/2007	917	779	\$ 0.85(2)	
		Junior secured loan (\$2,000 par due 10/2013)	9.40% (Libor + 7.50%/M)	11/6/2007	2,000	1,700	\$ 0.85(3)	
Waste Pro USA, Inc.	Waste management	Senior subordinated loan (\$25,000 par due	11.50%	11/9/2006	25,000	25,000	\$ 1.00(2)	
	services	11/2013) Preferred stock (15,000 shares)	10.00% PIK	11/9/2006	15,000	15,000	\$ 1,000.00(4)	
		Warrants to purchase 682,671 shares		11/9/2006		6,827	\$ 10.00	
Wastequip, Inc.(6)	Waste management equipment manufacturer	Senior subordinated loan (\$12,990 par due 2/2015)	10.00% Cash, 2.00% PIK	2/5/2007	12,990	7,715	\$ 0.59(4)	
		Common stock (13,889 shares)		2/2/2007	1,389	131	\$ 9.43	
					85,560	80,643		7.37%

Printing, Publishing and Media							
Canon Communications LLC	Print publications services	Junior secured loan (\$11,784 par due 11/2011)	13.00% (Base Rate + 9.75%/D)	5/25/2005	11,784	11,313	\$ 0.96(2)(15)
		Junior secured loan (\$12,009 par due 11/2011)	13.00% (Base Rate + 9.75%/D)	5/25/2005	12,009	11,529	\$ 0.96(3)(15)
Courtside Acquisition Corp.	Community newspaper publisher	Senior subordinated loan (\$34,295 par due 6/2014)	17.00% PIK	6/29/2007	34,295	3,430	\$ 0.10(4)(14)
LVCG Holdings LLC(7)	Commercial printer	Membership interests (56.53% interest)		10/12/2007	6,600	8,500	
National Print Group, Inc.	Printing management services	Senior secured revolving loan (\$2,736 par due 3/2012)	8.25% (Base Rate + 5.00%/D)	3/2/2006	2,736	2,462	\$ 0.90(15)
			F-25				

Company(1)	Industry	Investment	Interest(5)(10)	Initial Acquisition Date	Cost	Fair Value	V Per	alue r Unit	Percentage of Net Assets
		Senior secured loan (\$8,623 par due 3/2012) Preferred stock	7.50% (Base Rate + 4.25%/D)	3/2/2006 3/2/2006	8,623 2,000	7,761	\$ \$	0.90(3)(15)	
The Teaching Company, LLC and The Teaching Company	Education media provider	(9,344 shares) Senior secured loan (\$18,000 par due 9/2012)	11.70%	9/29/2006	18,000	17,100	\$	0.95(2)	
Holdings, Inc.(11)		Senior secured loan (\$10,000 par due	11.70%	9/29/2006	10,000	9,500	\$	0.95(3)	
		9/2012) Preferred stock (29,969 shares)		9/29/2006	2,997	3,996	\$	133.34	
		Common stock (15,393 shares)		9/29/2006	3	4	\$	0.26	
					109,047	75,595			6.90%
Manufacturing									
Arrow Group Industries, Inc.	Residential and outdoor shed manufacturer	Senior secured loan (\$5,616 par due 4/2010)	6.46% (Libor + 5.00%/Q)	3/28/2005	5,647	5,372	\$	0.96(3)(15)	
Emerald Performance Materials, LLC	Polymers and performance materials manufacturer	Senior secured loan (\$9,018 par due 5/2011)	8.25% (Libor + 4.25%/A)	5/16/2006	9,018	8,567	\$	0.95(3)(15)	
		Senior secured loan (\$626 par due 5/2011)	6.75% (Base Rate + 3.50%/D)	5/16/2006	626	595	\$	0.95(3)(15)	
		Senior secured loan (\$536 par due 5/2011)	8.25% (Libor + 4.25%/A)	5/16/2006	536	509	\$	0.95(3)(15)	
		Senior secured loan (\$1,523 par due 5/2011)	10.00% (Libor + 6.00%/A)	5/16/2006	1,523	1,447	\$	0.95(3)(15)	
		Senior secured loan (\$81 par due 5/2011)	10.00% (Libor + 6.00%/A)	5/16/2006	81	77	\$	0.95(3)(15)	
		Senior secured loan (\$4,537 par due 5/2011)	10.00% Cash, 3.00% PIK	5/16/2006	4,546	4,319	\$	0.95(2)(4)	
		Senior secured loan (\$241 par due 5/2011)	10.00% Cash, 3.00% PIK	5/16/2006	241	229	\$	0.95(2)(4)	
Qualitor, Inc.	Automotive aftermarket components	Senior secured loan (\$1,756 par due 12/2011)	5.46% (Libor + 4.00%/Q)	12/29/2004	1,752	1,664	\$	0.95(3)	
	supplier	Senior secured loan			5	5	\$	1.00(3)	
		(\$5 par due 12/2011) Junior secured loan (\$5,000 par due 6/2012)	8.46% (Libor + 7.00%/Q)	12/29/2004	5,000	4,750	\$	0.95(3)	
Reflexite Corporation(7)	Developer and manufacturer of high-visibility reflective	Senior subordinated loan (\$10,253 par due 2/2015)	11.00% Cash, 3.00% PIK	2/28/2008	10,253	10,253	\$	1.00(4)	
	products	Common stock (1,821,860 shares)		3/28/2006	27,435	35,500	\$	19.49	

Saw Mill PCG Partners LLC	Precision components manufacturer	Common units (1,000 units)		2/2/2007	1,000		\$	
UL Holding Co., LLC	Petroleum product manufacturer	Common units (50,000 units)		4/25/2008	500	750	\$ 15.00	
		Common units (50,000 units)		4/25/2008			\$	
Universal Trailer Corporation(6)	Livestock and specialty trailer manufacturer	Common stock (74,920 shares)		10/8/2004	7,930		\$	
					76,093	74,037		6.76%
Aerospace & Defense								
AP Global Holdings, Inc.	Safety and security equipment manufacturer	Senior secured loan (\$7,898 par due 10/2013)	4.97% (Libor + 4.50%/M)	11/8/2007	7,799	7,121	\$ 0.90(3)	
			F-26					

Company(1)	Industry	Investment	Interest(5)(10)	Initial Acquisition Date	Amortized Cost	Fair Value	Fair Value Per Unit		Percentage of Net Assets
ILC Industries, Inc.	Industrial products provider	Junior secured loan (\$12,000 par due 8/2012)	11.50%	6/27/2006	12,000	12,000	\$	1.00(3)	
Thermal Solutions LLC and TSI Group, Inc.	Thermal management and electronics packaging manufacturer	Senior secured loan (\$871 par due 3/2011)	3.92% (Libor + 3.50%/M)	3/28/2005	871	836	\$	0.96(3)	
		Senior secured loan (\$2,765 par due 3/2012)	4.42% (Libor + 4.00%/M)	3/28/2005	2,765	2,461	\$	0.89(3)	
		Senior subordinated notes (\$2,117 par due 9/2012)	11.50% Cash, 2.75% PIK	3/28/2005	2,117	2,043	\$	0.97(4)	
		Senior subordinated notes (\$3,342 par due 9/2012)	11.50% Cash, 2.75% PIK	3/28/2005	3,342	3,225	\$	0.96(2)(4)	
		Senior subordinated notes (\$2,679 par due 3/2013)	11.50% Cash, 2.50% PIK	3/21/2006	2,679	2,599	\$	0.97(2)(4)	
		Preferred stock (71,552 shares)		3/28/2005	716	716	\$	10.00	
		Common stock (1,460,246 shares)		3/28/2005	15	15	\$	0.01	
Wyle Laboratories, Inc. and Wyle Holdings, Inc.	Provider of specialized engineering, scientific and technical services	Junior secured loan (\$16,000 par due 7/2014)	8.96% (Libor + 7.50%/Q)	1/17/2008	16,000	15,200	\$	0.95	
		Junior secured loan (\$12,000 par due 7/2014)	8.96% (Libor + 7.50%/Q)	1/17/2008	12,000	11,400	\$	0.95(3)	
		Common stock (246,279 shares)		1/17/2008	2,100	1,680	\$	6.82	
Consumer					62,404	59,296			5.42%
Products Non-Durable Innovative Brands, LLC	Consumer	Senior secured loan	14.50%	10/12/2006	9,901	9,901	\$	1.00	
innovative Brands, EEC	products and personal care manufacturer	(\$9,901 par due 9/2011)	14.30 //	10/12/2000	7,701	7,701	Ψ	1.00	
		Senior secured loan (\$9,139 par due 9/2011)	14.50%	10/12/2006	9,139	9,139	\$	1.00(3)	
Making Memories Wholesale, Inc.(6)	Scrapbooking branded products manufacturer	Senior secured loan (\$21,509 par due 3/2011)	10.00% (Base Rate + 5.00%/D)	5/5/2005	11,953	12,087	\$	0.56(14)	
	manuracturer	Senior subordinated loan (\$10,465 par due 5/2012)	12.00% Cash, 4.00% PIK	5/5/2005	10,465		\$	(4)(1	4)
		Preferred stock (4,259 shares)		5/5/2005	3,759		\$		
Shoes for Crews, LLC	Safety footwear and slip-related mat	Senior secured revolving loan (\$1,000 par due	5.25% (Base Rate + 2.00%/D)	10/8/2004	1,000	1,000	\$	1.00	

	manufacturer	7/2010) Senior secured loan (\$572 par due 7/2010) Senior secured loan (\$88 par due 7/2010)	5.31% (Libor + 3.50%/S) 4.96% (Libor + 3.50%/Q)	10/8/2004 10/8/2004	572 88	572 88	\$ 1.00(3) 1.00(3)	
The Thymes, LLC(7)	Cosmetic products manufacturer	Preferred stock (6,283 shares) Common stock (5,400 shares)	8.00% PIK	6/21/2007	6,283	5,026	\$ 799.94(4)	
Wear Me Apparel, LLC(6)	Clothing manufacturer	Senior subordinated notes (\$23,985 par due 4/2013) Common stock (10,000 shares)	17.50% PIK	4/2/2007 4/2/2007	24,035 10,000	12,055	\$ 0.50(4)(14)	
					87,195	49,868		4.55%

Company(1) Telecommunications	Industry	Investment	Interest(5)(10)	Initial Acquisition Date	Amortized Cost	Fair Value	Fair Value Per Unit	Percentage of Net Assets
American Broadband Communications, LLC and American Broadband Holding Company	Broadband communication services	Senior subordinated loan (\$32,048 par due 11/2014)	10.00% Cash, 6.00% PIK	2/8/2008	32,048	32,048	\$ 1.00(4)	
Company		Senior subordinated loan (\$8,087 par due 11/2014) Warrants to purchase	10.00% Cash, 6.00% PIK	11/7/2007 11/7/2007	8,087	8,087	\$ 1.00(4) \$	
		170 shares		11///2007			Ψ	
					40,135	40,135		3.67%
C. T.								
Cargo Transport The Kenan Advantage Group, Inc.	Fuel transportation provider	Senior subordinated notes (\$25,266 par due	9.50% Cash, 3.50% PIK	12/15/2005	25,260	24,000	\$ 0.95(2)(4))
		12/2013) Senior secured loan (\$2,426 par due 12/2011)	4.46% (Libor + 3.00%/Q)	12/15/2005	2,425	2,183	\$ 0.90(3)	
		Preferred stock	8.00% PIK	12/15/2005	1,371	1,732	\$ 157.68(4)	
		(10,984 shares) Common stock (30,575 shares)		12/15/2005	31	41	\$ 1.34	
					29,087	27,956		2.55%
					25,007	21,,550		2.33 %
Containers-Packaging								
Industrial Container Services, LLC(6)	Industrial container manufacturer, reconditioner and servicer	Senior secured revolving loan (\$1,198 par due 9/2011)	5.75% (Base Rate + 2.50%/D)	6/21/2006	1,198	1,198	\$ 1.00	
	servicei	Senior secured revolving loan (\$1,239 par due 9/2011)	4.47% (Libor + 4.00%/M)	6/21/2006	1,239	1,239	\$ 1.00	
		Senior secured loan (\$42 par due 9/2011)	4.47% (Libor + 4.00%/B)	9/30/2005	42	42	\$ 1.00(2)	
		Senior secured loan (\$516 par due 9/2011)	4.46% (Libor + 4.00%/M)	6/21/2006	516	516	\$ 1.00(2)	
		Senior secured loan (\$7,902 par due 9/2011)	4.46% (Libor + 4.00%/M)	6/21/2006	7,902	7,902	\$ 1.00(3)	
		Senior secured loan (\$85 par due 9/2011)	5.20% (Libor + 4.00%/M)	6/21/2006	85	85	\$ 1.00(2)	
		Senior secured loan (\$1,309 par due 9/2011)	5.20% (Libor + 4.00%/M)	6/21/2006	1,309	1,309	\$ 1.00(3)	
		Senior secured loan (\$263 par due 9/2011)	5.20% (Libor + 4.00%/M)	6/21/2006	263	263	\$ 1.00(2)	
		Senior secured loan (\$4,028 par due 9/2011)	5.20% (Libor + 4.00%/M)	6/21/2006	4,028	4,028	\$ 1.00(3)	
		Senior secured loan (\$105 par due 9/2011)	5.88% (Libor + 4.00%/M)	6/21/2006	105	105	\$ 1.00(2)	
		Senior secured loan (\$1,611 par due 9/2011)	5.88% (Libor + 4.00%/M)	6/21/2006	1,611	1,611	\$ 1.00(3)	

		10,2013)	F-28					
Health Clubs Athletic Club Holdings, Inc.(13)	Premier health club operator	Senior secured loan (\$1,000 par due 10/2013)	4.97% (Libor + 4.5%/M)	10/11/2007	1,000	880	\$ 0.88	
					26,142	24,612		2.25%
X-rite, Incorporated	Color management solutions provider	Junior secured loan (\$3,098 par due 7/2013) Junior secured loan (\$7,744 par due 7/2013)	13.63% (Libor + 10.38%/D) 13.63% (Libor + 10.38%/D)	7/6/2006 7/6/2006	3,098 7,744	3,098 7,744	1.00(15) 1.00(3)(15)	
	manufacturer	(\$3,300 par due 1/2013) Junior secured loan (\$12,000 par due 1/2013)	6.50%/Q) 9.21% (Libor + 6.50%/Q)	7/13/2006	12,000	10,800	0.90(3)	
Computers and Electronics RedPrairie Corporation	Software	Junior secured loan	9.21% (Libor +	7/13/2006	20,098 3,300	27,398 2,970	\$ 0.90(2)	2.50%
		(1,800,000 shares)						
		Common stock		9/29/2005	1,800	9,100	\$ 5.06	

Company(1)	Industry	Investment Senior secured loan (\$1,750 par due	Interest(5)(10) 8.88% (Libor + 4.5%/S)	Initial Acquisition Date 10/11/2007	Amortized Cost 1,750	Fair Value 1,540	Va Per	air alue Unit 0.88	Percentage of Net Assets
		10/2013) Senior secured loan (\$12,486 par due 10/2013)	5.01% (Libor + 4.5%/M)	10/11/2007	12,486	10,988	\$	0.88(2)	
		Senior secured loan (\$11,487 par due 10/2013)	5.01% (Libor + 4.5%/M)	10/11/2007	11,487	10,109	\$	0.88(3)	
		Senior secured loan (\$14 par due 10/2013)	6.75% (Base Rate + 3.50/D)	10/11/2007	14	12	\$	0.86(2)	
		Senior secured loan (\$13 par due 10/2013)	6.75% (Base Rate + 3.50/D)	10/11/2007	13	11	\$	0.85(3)	
					26,750	23,540			2.07%
Grocery	0 .	7 ' 11	(01g/ (1 '1)	7/2/2007	960	017	ф	0.05	
Planet Organic Health Corp.(8)	Organic grocery store operator	Junior secured loan (\$860 par due	6.01% (Libor + 5.50%/M)	7/3/2007	860	817	\$	0.95	
		7/2014) Junior secured loan (\$10,250 par due 7/2014)	6.01% (Libor + 5.50%/M)	7/3/2007	10,250	9,738	\$	0.95(3)	
		Senior subordinated loan (\$10,900 par due 7/2012)	11.00% Cash, 2.00% PIK	7/3/2007	10,900	9,845	\$	0.90(2)(4)	
					22,010	20,400			1.86%
Consumer Products Durable									
Direct Buy Holdings, Inc. and Direct Buy	Membership-based buying club franchisor and	Senior secured loan (\$2,281 par due 11/2012)	4.97% (Libor + 4.50%/B)	12/14/2007	2,189	1,861	\$	0.82	
Investors, LP(6)	operator	Partnership interests (19.31% interest)		11/30/2007	10,000	6,500			
					12,189	8,361			0.76%
Housing Building									
Materials HB&G Building Products	Synthetic and wood product manufacturer	Senior subordinated loan (\$8,956 par due	13.00% Cash, 6.00% PIK	10/8/2004	8,966	2,251	\$	0.25(2)(4)(14)
	manuracturer	3/2011) Common stock		10/8/2004	753		\$		
		(2,743 shares) Warrants to purchase 4,464 shares		10/8/2004	653		\$		
					10,372	2,251			0.00%
					\$ 2,267,593	\$1,972,977			

- Other than our investments in R3 Education, Inc., HCP Acquisition Holdings, LLC, Ivy Hill Middle Market Credit Fund, Ltd., LVCG Holdings LLC, Reflexite Corporation and The Thymes, LLC, we do not "Control" any of our portfolio companies, as defined in the Investment Company Act. In general, under the Investment Company Act, we would "Control" a portfolio company if we owned more than 25% of its outstanding voting securities and/or had the power to exercise control over the management or policies of such portfolio company. All of our portfolio company investments are subject to legal restrictions on sales which as of December 31, 2008 represented 180% of the Company's net assets.
- (2)

 These assets are owned by the Company's wholly owned subsidiary Ares Capital CP, are pledged as collateral for the CP Funding Facility and, as a result, are not directly available to the creditors of the Company to satisfy any obligations of the Company other than Ares Capital CP's obligations under the CP Funding Facility (see Note 8 to the consolidated financial statements).
- (3)
 Pledged as collateral for the ARCC CLO. Unless otherwise noted, all other investments are pledged as collateral for the Revolving Credit Facility (see Note 8 to the consolidated financial statements).
- (4) Has a payment-in-kind interest feature (see Note 2 to the consolidated financial statements).
- (5) Investments without an interest rate are non-income producing at December 31, 2008.
- As defined in the Investment Company Act, we are an "Affiliate" of this portfolio company because we own 5% or more of the portfolio company's outstanding voting securities or we have the power to exercise control over the management or policies of such portfolio company (including through a

F-29

Table of Contents

management agreement). Transactions during the period for the year ended December 31, 2008 in which the issuer was an Affiliate (but not a portfolio company that we "Control") are as follows (in thousands):

			Rede	emptions	Sales	Ir	iterest		apital ecturing	Div	idend	Ot	ther		Net alized	un	Net realized
Company	Pu	ırchases	(cost)	(cost)	ir	come	serv	vice fees	inc	ome	inc	ome	gain	s/losses	gai	ns/losses
Apple & Eve, LLC and US																	
Juice Partners, LLC	\$	11,500	\$	10,814	\$	\$	4,634	\$		\$		\$	43	\$	40	\$	(12,383)
Carador, PLC	\$		\$		\$	\$		\$		\$	825	\$		\$		\$	(3,479)
Campus Management Corp.																	
and Campus Management	_		_		_	_		_		_		_				_	
Acquisition Corp.	\$	69,193	\$	1,768	\$	\$	5,367	\$	1,540	\$		\$	112	\$		\$	3,048
CT Technologies Intermediate Holdings, Inc. and CT Technologies																	
Holdings, LLC	\$	4,719	\$	56,822	\$	\$	2,573	\$		\$		\$	340	\$	100	\$	1,382
Daily Candy, Inc.	\$		\$	11,872	\$ 10,806	\$	735	\$		\$		\$		\$	1,208	\$	
Direct Buy Holdings, Inc.																	
and Direct Buy Investors LP	\$		\$	219	\$	\$	192	\$		\$		\$		\$	9	\$	(3,828)
Firstlight Financial																	
Corporation	\$		\$		\$	\$	5,854	\$		\$		\$	750	\$		\$	(36,991)
Imperial Capital Group, LLC	\$	584	\$		\$	\$		\$		\$		\$		\$		\$	
Industrial Container																	
Services, LLC	\$	6,939	\$	16,677	\$	\$	1,710	\$		\$		\$	120	\$		\$	4,100
Investor Group																	
Services, LLC	\$	1,250	\$	1,500	\$	\$	24	\$		\$		\$	55	\$		\$	500
Making Memories		7 0 4 0	Φ.				100										(6.660)
Wholesale, Inc	\$	5,942	\$	1,114	\$	\$	199	\$		\$		\$		\$		\$	(6,668)
Pillar Holdings LLC and	ф	15 007	¢.	600	e 21 065	ф	2 404	d.	281	ф		ф	167	ф		ф	1.500
PHL Holding Co.	\$	15,807	\$	600	\$ 31,865	\$	3,404	\$	281	\$		\$	167	\$		\$	1,500
Primis Marketing																	
Group, Inc. and Primis Holdings, LLC	\$		\$		\$	\$		\$		\$		\$		\$		\$	(7,565)
Universal Trailer	Ф		Ф		φ	Ф		Ф		Ф		Ф		ф		Ф	(7,303)
Corporation	\$		\$		\$	\$		\$		\$		\$		\$		\$	(700)
VSS-Tranzact	φ		φ		ψ	φ		φ		φ		φ		φ		Φ	(700)
Holdings, LLC	\$		\$		\$	\$		\$		\$		\$		\$		\$	(4,000)
Wastequip, Inc.	\$		\$		\$	\$	1.424	\$		\$		\$		\$		\$	(3,318)
Wear Me Apparel, LLC	\$		\$		\$	\$	2,416	\$		\$		\$	13	\$		\$	(14,055)
ca. Me ripparet, EEC	Ψ		Ψ		Ψ	Ψ	2,110	Ψ		Ψ		Ψ	13	Ψ		Ψ	(11,000)

As defined in the Investment Company Act, we are an "Affiliate" of this portfolio company because we own 5% or more of the portfolio company's outstanding voting securities or we have the power to exercise control over the management or policies of such portfolio company (including through a management). In addition, as defined in the Investment Company Act, we "Control" this portfolio company because we own more than 25% of the portfolio company's outstanding voting securities or we have the power to exercise control over the management or policies of such portfolio company (including through a management agreement). Transactions during the period for the year ended December 31, 2008 in which the issuer was both an Affiliate and a portfolio company that we Control are as follows (in thousands):

Company	Pu	ırchases	Red	demptions (cost)	Sales (cost)	nterest ncome	str	Capital ructuring rvice fees	 idend come	 Other come	Net realized gains/losses	Net realized ins/losses
HCP Acquisition												
Holdings, LLC	\$	8,567	\$		\$	\$	\$		\$	\$	\$	\$ (2,067)
Ivy Hill Middle Market												
Credit Fund, Ltd.	\$		\$		\$	\$ 5,427	\$		\$	\$ 1,528	\$	\$ (5,600)
LVCG Holdings, LLC	\$		\$		\$	\$	\$		\$	\$ 100	\$	\$ (1,900)
R3 Education, Inc.	\$	62,600	\$	69,089	\$	\$ 3,521	\$	2,900	\$	\$ 65	\$	\$ 4,393
Reflexite Corporation	\$	10,239	\$		\$	\$ 928	\$	100	\$	\$ 10	\$	\$ (19,166)
The Thymes, LLC	\$		\$		\$ 1,450	\$ 544	\$		\$ 133	\$	\$	\$ (1,257)

Non-U.S. company or principal place of business outside the U.S. and as a result is not a qualifying asset under Section 55(a) of the Investment Company Act. Under the Investment Company Act, we may not acquire any non-qualifying asset unless, at the time such acquisition is made, qualifying assets represent at least 70% of our total assets.

(8)

(7)

Non-registered investment company.

- A majority of the variable rate loans to our portfolio companies bear interest at a rate that may be determined by reference to either Libor or an alternate Base Rate (commonly based on the Federal Funds Rate or the Prime Rate), at the borrower's option, which reset annually (A), semi-annually (S), quarterly (Q), bi-monthly (B), monthly (M) or daily (D). For each such loan, we have provided the interest rate in effect at December 31, 2008.
- In addition to the interest earned based on the stated interest rate of this security, we are entitled to receive an additional interest amount of 2.50% on \$22.2 million aggregate principal amount of the portfolio company's senior term debt previously syndicated by us.
- (12) Principal amount denominated in Canadian dollars has been translated into U.S. dollars (see Note 2 to the consolidated financial statements).
- In addition to the interest earned based on the stated interest rate of this security, we are entitled to receive an additional interest amount of 2.50% on \$25.0 million aggregate principal amount of the portfolio company's senior term debt previously syndicated by us.
- (14) Loan was on non-accrual status as of December 31, 2008.

See accompanying notes to consolidated financial statements.

F-30

Table of Contents

ARES CAPITAL CORPORATION AND SUBSIDIARIES

CONSOLIDATED STATEMENT OF STOCKHOLDERS' EQUITY

(dollar amounts in thousands, except per share data)

	Common S			Capital in Excess of	Un Ir	cumulated distributed Net ivestment	Accumulated Net Realized Gain on Sale of	Unre (Depre Appre		Total Stockholders'
D-1	Shares			Par Value		Income	Investments			Equity
Balance at December 31, 2006	52,036,527	\$	52	\$ 785,193	3	7,038	\$ 7,087	\$	(9,936)	\$ 789,434
Issuance of common stock from add-on offerings (net of offering and underwriting costs)	19,961,578		20	344,146						344,166
Shares issued in connection with dividend reinvestment plan	685,985		1	11,613						11,614
Net increase in stockholders' equity resulting from operations						94,949	6.544	(10,661)	90.832
Dividend declared (\$1.66 per share)						(97,864)	(13,631)		10,001)	(111,495)
Tax reclassification of stockholders' equity in accordance with generally accepted accounting						(>7,001)	(15,051)	,		(111,150)
principles				(4,353)	1	2,882	1,471			
Balance at December 31, 2007	72,684,090	\$	73	\$1,136,599	\$	7,005	\$ 1,471	\$ (20,597)	\$ 1,124,551
Issuance of common stock from transferable rights offering (net of offering and dealer manager costs) Shares issued in connection with dividend reinvestment	24,228,030		24	259,777						259,801
plan	240,700			2,922						2,922
Net decrease in stockholders' equity resulting from operations						126,992	6,371	(2	72,818)	(139,455)
Dividend declared (\$1.68 per share)						(145,098)	(7,842))		(152,940)
Tax reclassification of stockholders' equity in accordance with generally accepted accounting										
principles				(3,340)	1	3,464	(124))		
Balance at December 31, 2008	97,152,820	\$	97	\$1,395,958	\$	(7,637)	\$ (124)	\$ (2	93,415)	\$ 1,094,879
Issuance of common stock from August add-on offering (net of offering and underwriting costs)	12,439,908		13	109,073						109,086
Shares issued in connection with dividend reinvestment plan	351,946			4,025						4,025
Net increase in stockholders' equity resulting from operations						133,406	(19,420))	88,707	202,693
Dividend declared (\$1.47 per share)						(128,210)	(24,585)		,	(152,795)
Tax reclassification of stockholders' equity in accordance with generally accepted accounting principles				(18,598)	,	5,584	13,014			
Balance at December 31, 2009	109 944 674	\$	110	\$1,490,458	¢	3.143	\$ (31,115)	\ \$ \ (2	04 708)	\$ 1,257,888
Datance at December 31, 2007	102,277,074	Ψ	110	ψ 1, 1 ,0, 1 30	Ψ	3,173	Ψ (31,113)	, ψ (2	07,700)	Ψ 1,237,000

See accompanying notes to consolidated financial statements.

Table of Contents

ARES CAPITAL CORPORATION AND SUBSIDIARIES

CONSOLIDATED STATEMENT OF CASH FLOWS

(dollar amounts in thousands)

	For the Year Ended December 31, 2009	For the Year Ended December 31, 2008	For the Year Ended December 31, 2007
OPERATING ACTIVITIES:	, , , , , , , , , , , , , , , , , , , ,	, , , , , , , , , , , , , , , , , , , ,	, , , , , ,
Net increase (decrease) in stockholders' equity			
resulting from operations	\$ 202,693	\$ (139,455)	\$ 90,832
Adjustments to reconcile net increase (decrease) in			
stockholders' equity resulting from operations to			
net cash provided (used) by operating activities:			
Realized gain from extinguishment of debt	(26,543)		
Net realized losses (gains) from investment and			
foreign currency transactions	45,963	(6,557)	(6,544)
Net unrealized losses (gains) from investment and			
foreign currency transactions	(88,707)	272,818	10,661
Net accretion of discount on securities	(2,554)	(1,307)	(1,266)
Increase in accrued payment-in-kind dividends			
and interest	(40,761)	(32,816)	(16,231)
Amortization of debt issuance costs	4,198	2,210	1,858
Depreciation	672	503	410
Proceeds from sale and redemption of investments	461,808	497,285	725,181
Purchases of investments	(575,046)	(925,945)	(1,311,301)
Changes in operating assets and liabilities:			
Interest receivable	(8,165)	6,183	(13,609)
Other assets	(709)	(2,009)	(917)
Management and incentive fees payable	33,506	19,948	556
Accounts payable and accrued expenses	7,126	1,035	3,488
Interest and facility fees payable	(1,224)	(900)	2,725
Net provided (used) by operating activities	12,257	(309,007)	(514,157)
FINANCING ACTIVITIES:			
Net proceeds from issuance of common stock	109,086	259,801	344,166
Borrowings on debt	477,403	951,000	713,350
Repayments on credit facility payable	(392,136)		(513,000)
Credit facility financing costs	(7,192)		(875)
Dividends paid in cash	(189,574)		(99,882)
	(202,011)	(===,===)	(>>,==)
Net cash provided by financing activities	(2,413)	377,248	443,759
Net eash provided by intanentg activities	(2,413)	377,240	++3,737
CHANCE IN CACH AND CACH FOUNTAL ENTS	0.944	60.241	(70.200)
CHANGE IN CASH AND CASH EQUIVALENTS	9,844	68,241	(70,398)
CASH AND CASH EQUIVALENTS,	90 292	21 142	91,540
BEGINNING OF PERIOD	89,383	21,142	91,340
CAGILAND CAGILDOURY A DYMO THE CO			
CASH AND CASH EQUIVALENTS, END OF			
PERIOD	\$ 99,227	\$ 89,383	\$ 21,142
Supplemental Information:			
Interest paid during the period	\$ 19,963	\$ 34,421	\$ 31,752

Taxes paid during the period	\$ 818 \$	1,601 \$	1,272
Dividends declared during the period	\$ 152,795 \$	152,940 \$	111,495

See accompanying notes to consolidated financial statements.

F-32

Table of Contents

ARES CAPITAL CORPORATION AND SUBSIDIARIES

NOTES TO CONSOLIDATED FINANCIAL STATEMENTS

As of December 31, 2009

(dollar amounts in thousands, except per share data and as otherwise indicated)

1. ORGANIZATION

Ares Capital Corporation (the "Company" or "ARCC" or "we") is a specialty finance company that is a closed-end, non-diversified management investment company incorporated in Maryland. We have elected to be regulated as a business development company under the Investment Company Act of 1940 (the "Investment Company Act"). We were incorporated on April 16, 2004 and were initially funded on June 23, 2004. On October 8, 2004, we completed our initial public offering (the "IPO"). On the same date, we commenced substantial investment operations.

The Company has elected to be treated as a regulated investment company, or a "RIC", under Subchapter M of the Internal Revenue Code of 1986, as amended (the "Code") and operates in a manner so as to qualify for the tax treatment applicable to RICs. Our investment objective is to generate both current income and capital appreciation through debt and equity investments. We invest primarily in first and second lien senior loans and mezzanine debt, which in some cases includes an equity component like warrants, and, to a lesser extent, in equity investments in private middle market companies.

We are externally managed by Ares Capital Management LLC (the "investment adviser"), an affiliate of Ares Management LLC ("Ares Management"), an independent international investment management firm. Ares Operations LLC ("Ares Operations" or the "administrator"), an affiliate of Ares Management, provides the administrative services necessary for us to operate (the "Administration Agreement").

2. SIGNIFICANT ACCOUNTING POLICIES

Basis of Presentation

The accompanying consolidated financial statements have been prepared on the accrual basis of accounting in conformity with accounting principles generally accepted in the United States, and include the accounts of the Company and its wholly owned subsidiaries. The consolidated financial statements reflect all adjustments and reclassifications which, in the opinion of management, are necessary for the fair presentation of the results of the operations and financial condition as of and for the periods presented. All significant intercompany balances and transactions have been eliminated.

Cash and Cash Equivalents

Cash and cash equivalents include short-term, liquid investments in a money market fund. Cash and cash equivalents are carried at cost which approximates fair value.

Concentration of Credit Risk

The Company places its cash and cash equivalents with financial institutions and, at times, cash held in money market accounts may exceed the Federal Deposit Insurance Corporation insured limit.

Investments

Investment transactions are recorded on the trade date. Realized gains or losses are computed using the specific identification method. Investments for which market quotations are readily available are typically valued at such market quotations. In order to validate market quotations, we look at a number of factors to determine if the quotations are representative of fair value, including the source

Table of Contents

and nature of the quotations. Debt and equity securities that are not publicly traded or whose market prices are not readily available (i.e., substantially all of our investments) are valued at fair value as determined in good faith by our board of directors, based on the input of our management and audit committee and independent valuation firms that have been engaged at the direction of the board to assist in the valuation of each portfolio investment without a readily available market quotation at least once during a trailing 12 month period and under a valuation policy and a consistently applied valuation process. The valuation process is conducted at the end of each fiscal quarter, with approximately 50% (based on value) of our valuations of portfolio companies without readily available market quotations subject to review by an independent valuation firm each quarter.

As part of the valuation process, we may take into account the following types of factors, if relevant, in determining the fair value of our investments: the enterprise value of a portfolio company (an estimate of the total fair value of the portfolio company's debt and equity), the nature and realizable value of any collateral, the portfolio company's ability to make payments and its earnings and discounted cash flow, the markets in which the portfolio company does business, comparison of the portfolio company's securities to publicly traded securities, changes in the interest rate environment and the credit markets generally that may affect the price at which similar investments may be made in the future and other relevant factors. When an external event such as a purchase transaction, public offering or subsequent equity sale occurs, we use the pricing indicated by the external event to corroborate our valuation.

Because there is not a readily available market value for most of the investments in our portfolio, we value substantially all of our portfolio investments at fair value as determined in good faith by our board of directors, based on the input of our management and audit committee and independent valuation firms under a valuation policy and a consistently applied valuation process. Due to the inherent uncertainty of determining the fair value of investments that do not have a readily available market value, the fair value of our investments may fluctuate from period to period. Additionally, the fair value of our investments may differ significantly from the values that would have been used had a ready market existed for such investments and may differ materially from the values that we may ultimately realize. Further, such investments are generally subject to legal and other restrictions on resale or otherwise are less liquid than publicly traded securities. If we were required to liquidate a portfolio investment in a forced or liquidation sale, we may realize significantly less than the value at which we have recorded it.

In addition, changes in the market environment and other events that may occur over the life of the investments may cause the gains or losses ultimately realized on these investments to be different than the gains or losses that would be realized based on the valuations currently assigned.

With respect to investments for which market quotations are not readily available, our board of directors undertakes a multi-step valuation process each quarter, as described below:

Our quarterly valuation process begins with each portfolio company or investment being initially valued by the investment professionals responsible for the portfolio investment in conjunction with our portfolio management team.

Preliminary valuation conclusions are then documented and discussed by our management.

The audit committee of our board of directors reviews these preliminary valuations, as well as the input of independent valuation firms with respect to the valuations of approximately 50% (based on value) of our portfolio companies without readily available market quotations.

The board of directors discusses valuations and determines the fair value of each investment in our portfolio without a readily available market quotation in good faith based on the input of our management and audit committee and independent valuation firms.

Table of Contents

Effective January 1, 2008, the Company adopted Accounting Standards Codification ("ASC") 820-10 (previously Statement of Financial Accounting Standards No. 157, Fair Value Measurements ("SFAS 157")), which expands the application of fair value accounting for investments (see Note 9 to the consolidated financial statements).

Interest Income Recognition

Interest income, adjusted for amortization of premium and accretion of discount, is recorded on an accrual basis. Discounts and premiums on securities purchased are accreted/amortized over the life of the respective security using the effective yield method. The amortized cost of investments represents the original cost adjusted for the accretion of discounts and amortization of premiums.

Loans are generally placed on non-accrual status when principal or interest payments are past due 30 days or more or when there is reasonable doubt that principal or interest will be collected. Accrued interest is generally reversed when a loan is placed on non-accrual status. Interest payments received on non-accrual loans may be recognized as income or applied to principal depending upon management's judgment regarding collectability. Non-accrual loans are restored to accrual status when past due principal and interest is paid and, in management's judgment, are likely to remain current. The Company may make exceptions to this if the loan has sufficient collateral value and is in the process of collection. As of December 31, 2009, 2.51% of total investments at amortized cost (or 0.48% at fair value), were on non-accrual status. As of December 31, 2008, 4.4% of total investments at amortized cost or (1.6% at fair value), were placed on non-accrual status.

Payment-in-Kind Interest

The Company has loans in its portfolio that contain a payment-in-kind ("PIK") provision. The PIK interest, computed at the contractual rate specified in each loan agreement, is added to the principal balance of the loan and recorded as interest income. To maintain the Company's status as a RIC, this non-cash source of income must be paid out to stockholders in the form of dividends, even though the Company has not yet collected the cash. For the years ended December 31, 2009, 2008 and 2007, \$40,761, \$32,816 and \$16,231, respectively, in PIK income were recorded.

Capital Structuring Service Fees and Other Income

The Company's investment adviser seeks to provide assistance to our portfolio companies in connection with the Company's investments and in return the Company may receive fees for capital structuring services. These fees are generally only available to the Company as a result of the Company's underlying investments, are normally paid at the closing of the investments, are generally non-recurring and are recognized as revenue when earned upon closing of the investment. The services that the Company's investment adviser provides vary by investment, but generally consist of reviewing existing credit facilities, arranging bank financing, arranging equity financing, structuring financing from multiple lenders, structuring financing from multiple equity investors, restructuring existing loans, raising equity and debt capital, and providing general financial advice, which concludes upon closing of the investment. Any services of the above nature subsequent to the closing would generally generate a separate fee payable to the Company. In certain instances where the Company is invited to participate as a co-lender in a transaction and does not provide significant services in connection with the investment, a portion of loan fees paid to the Company in such situations will be deferred and amortized over the estimated life of the loan. The Company's investment adviser may also take a seat on the board of directors of a portfolio company, or observe the meetings of the board of directors without taking a formal seat.

Other income includes fees for asset management, consulting, loan guarantees, commitments and other services rendered by the Company to portfolio companies. Such fees are recognized as income when earned or the services are rendered.

Table of Contents

Foreign Currency Translation

The Company's books and records are maintained in U.S. dollars. Any foreign currency amounts are translated into U.S. dollars on the following basis:

- (1) Market value of investment securities, other assets and liabilities at the exchange rates prevailing at the end of the period.
- (2) Purchases and sales of investment securities, income and expenses at the rates of exchange prevailing on the respective dates of such transactions, income or expenses.

Results of operations based on changes in foreign exchange rates are separately disclosed in the statement of operations. Foreign security and currency translations may involve certain considerations and risks not typically associated with investing in U.S. companies and U.S. government securities. These risks include, but are not limited to, currency fluctuation and revaluations and future adverse political, social and economic developments, which could cause investments in foreign markets to be less liquid and prices more volatile than those of comparable U.S. companies or U.S. government securities.

Accounting for Derivative Instruments

The Company does not utilize hedge accounting and marks its derivatives to market through operations.

Offering Expenses

The Company's offering costs, excluding underwriter's fees, are charged against the proceeds from equity offerings when received. For the years ended December 31, 2009, 2008 and 2007, the Company incurred approximately \$806, \$1,414, and \$900 in offering costs, respectively.

Debt Issuance Costs

Debt issuance costs are being amortized over the life of the related credit facility using the straight line method, which closely approximates the effective yield method.

U.S. Federal Income Taxes

The Company has elected to be treated as a RIC under Subchapter M of the Code and operates in a manner so as to qualify for the tax treatment applicable to RICs. In order to qualify as a RIC, among other things, the Company is required to timely distribute to its stockholders at least 90% of investment company taxable income, as defined by the Code, for each year. The Company, among other things, has made and intends to continue to make the requisite distributions to its stockholders, which will generally relieve the Company from U.S. federal income taxes.

Depending on the level of taxable income earned in a tax year, we may choose to carry forward taxable income in excess of current year dividend distributions into the next tax year and pay a 4% excise tax on such income, as required. To the extent that the Company determines that its estimated current year annual taxable income will be in excess of estimated current year dividend distributions, the Company accrues excise tax, if any, on estimated excess taxable income as taxable income is earned. For the years ended December 31, 2009 and 2008, a net benefit of \$30 and \$100, respectively, were recorded for U.S. federal excise tax. For the year ended December 31, 2007, provisions of approximately \$100 was recorded for U.S. federal excise tax.

Certain of our wholly owned subsidiaries are subject to U.S. federal and state income taxes. For the year ended December 31, 2009 and 2008 we recorded a tax provision of approximately \$600 and \$100, respectively, for these subsidiaries. For the year ended December 31, 2007, we recorded a tax benefit of \$900 for these subsidiaries.

Table of Contents

Dividends

Dividends and distributions to common stockholders are recorded on the record date. The amount to be paid out as a dividend is determined by the board of directors each quarter and is generally based upon the earnings estimated by management. Net realized capital gains, if any, are generally distributed at least annually, although we may decide to retain such capital gains for investment.

We have adopted a dividend reinvestment plan that provides for reinvestment of any distributions we declare in cash on behalf of our stockholders, unless a stockholder elects to receive cash. As a result, if our board of directors authorizes, and we declare, a cash dividend, then our stockholders who have not opted out of our dividend reinvestment plan will have their cash dividends automatically reinvested in additional shares of our common stock, rather than receiving the cash dividend. While we generally use primarily newly issued shares to implement the plan (especially if our shares are trading at a premium to net asset value), we may purchase shares in the open market in connection with our obligations under the plan. In particular, if our shares are trading at a significant enough discount to net asset value and we are otherwise permitted under applicable law to purchase such shares, we intend to purchase shares in the open market in connection with our obligations under our dividend reinvestment plan.

Use of Estimates in the Preparation of Financial Statements

The preparation of financial statements in conformity with accounting principles generally accepted in the United States requires management to make estimates and assumptions that affect the reported amounts of actual and contingent assets and liabilities at the date of the financial statements and the reported amounts of income or loss and expenses during the reporting period. Actual results could differ from those estimates. Significant estimates include the valuation of investments.

New Accounting Pronouncements

In June 2009, the Financial Accounting Standards Board ("FASB") issued ASC 860 (previously SFAS No. 166, Accounting for Transfer of Financial Assets, which amends the guidance in SFAS No. 140, Accounting for Transfers and Servicing of Financial Assets and Extinguishments of Liabilities). It eliminates the concept of qualifying special-purpose entities ("QSPEs"), creates more stringent conditions for reporting a transfer of a portion of a financial asset as a sale, clarifies the derecognition criteria of the previous guidance, revises how retained interests are initially measured, and removes the guaranteed mortgage securitization recharacterization provisions. ASC 860 requires additional year-end and interim disclosures for public and nonpublic companies that are similar to the disclosures required by FSP FAS 140-4 and FIN 46(R)-8, Disclosures by Public Entities (Enterprises) about Transfers of Financial Assets and Interests in Variable Interest Entities.

ASC 860 is effective as of the beginning of a company's first fiscal year that begins after November 15, 2009 (January 1, 2010 for calendar year-end companies), and for subsequent interim and annual reporting periods. ASC 860's disclosure requirements must be applied to transfers that occurred before and after its effective date. Early adoption of ASC 860 is prohibited. We are currently evaluating the effect that the provisions of ASC 860 may have on our financial condition and results of operations.

In June 2009, FASB issued ASC 810 (previously SFAS No. 167, *Amendments to FASB Interpretation No. 46(R)*, which amends the guidance in FASB Interpretation No. ("FIN") 46(R), *Consolidation of Variable Interest Entities*). It requires reporting entities to evaluate former QSPEs for consolidation, changes the approach to determining the primary beneficiary of a variable interest entity (a "VIE") from a quantitative assessment to a qualitative assessment designed to identify a controlling financial interest, and increases the frequency of required reassessments to determine whether a company is the primary beneficiary of a VIE. It also clarifies, but does not significantly change, the characteristics that identify a VIE. ASC 810 requires additional year-end and interim disclosures for public and non-public companies that are similar to the disclosures required by FSP FAS 140-4 and FIN 46(R)-8. ASC 810 is

Table of Contents

effective as of the beginning of a company's first fiscal year that begins after November 15, 2009 (January 1, 2010 for calendar year-end companies), and for subsequent interim and annual reporting periods. All QSPE's and entities currently subject to FIN 46(R) will need to be reevaluated under the amended consolidation requirements as of the beginning of the first annual reporting period that begins after November 15, 2009. Early adoption of ASC 810 is prohibited. The FASB agreed at its January 27, 2010 meeting to issue an Accounting Standards Update to finalize its proposal to indefinitely defer ASC 810 for reporting enterprises' interests in entities that either have all of the characteristics of investments companies or for which it is industry practice to apply measurement principles for financial reporting purposes consistent with those that apply to investment companies. The provisions of ASC 810 will not have any impact on our financial condition or results of operations.

In June 2009, FASB issued ASC 2005, (previously SFAS NO. 168, *The FASB Accounting Standards Codification and the Hierarchy of Generally Accepted Accounting Principles ("GAAP") a replacement of FASB Statement No. 162 ("Codification")*). This Codification will become the source of authoritative U.S. GAAP recognized by FASB to be applied by nongovernmental entities. Once the Codification is in effect, all of its content will carry the same level of authority, effectively superseding SFAS No. 162, *The Hierarchy of Generally Accepted Accounting Principles*. In other words, the GAAP hierarchy will be modified to include only two levels of GAAP: authoritative and nonauthoritative. The Codification is not intended to change GAAP, but it will change the way GAAP is organized and presented. The Codification is effective for financial statements issued for interim and annual periods ending after September 15, 2009. In order to ease the transition to the Codification, the Company has provided the Codification cross-reference alongside the references to the standards issued and adopted prior to the adoption of the Codification.

In January 2010, the FASB issued ASU 2010-06, Fair Value Measurements and Disclosures (Topic 820), Improving Disclosures About Fair Value Measurements. ASU 2010-06 adds new requirements for disclosures about transfers into and out of Level 1 and 2 and separate disclosures about purchases, sales, issuances and settlements relating to Level 3 measurements. It also clarifies existing fair value disclosures about the level of disaggregation, entities will be required to provide fair value measurement disclosures for each class of assets and liabilities, and about inputs and valuation techniques used to measure fair value. ASU 2010-06 is effective for interim and annual reporting periods beginning after December 15, 2009, except for the disclosures about purchases, sales, issuances and settlements in the roll forward of activity in Level 3 fair value measurements. Those disclosures are effective for fiscal years beginning after December 15, 2010. Adoption of ASU 2010-06 is not expected to have a significant impact on the Company's financial condition and results of operations.

3. AGREEMENTS

Investment Advisory and Management Agreement

The Company is party to an investment advisory and management agreement (the "investment advisory and management agreement") with Ares Capital Management. Subject to the overall supervision of our board of directors, Ares Capital Management provides investment advisory services to the Company. For providing these services, Ares Capital Management receives a fee from us, consisting of two components a base management fee and an incentive fee. Ares Capital Management has committed to defer up to \$15 million in base management and incentive fees for each of the first two years following the Allied Acquisition if certain earnings targets are not met. We cannot assure you that the Allied Acquisition will be consummated.

The base management fee is calculated at an annual rate of 1.5% based on the average value of our total assets (other than cash or cash equivalents but including assets purchased with borrowed funds) at the end of the two most recently completed calendar quarters. The base management fee is payable quarterly in arrears.

Table of Contents

The incentive fee has two parts. One part is calculated and payable quarterly in arrears based on our pre-incentive fee net investment income for the quarter. Pre-incentive fee net investment income means interest income, dividend income and any other income (including any other fees such as commitment, origination, structuring, diligence and consulting fees or other fees that we receive from portfolio companies but excluding fees for providing managerial assistance) accrued during the calendar quarter, minus operating expenses for the quarter (including the base management fee, any expenses payable under the administration agreement, and any interest expense and dividends paid on any outstanding preferred stock, but excluding the incentive fee). Pre-incentive fee net investment income includes, in the case of investments with a deferred interest feature such as market discount, debt instruments with payment-in-kind interest, preferred stock with payment-in-kind dividends and zero coupon securities, accrued income that we have not yet received in cash. The investment adviser is not under any obligation to reimburse us for any part of the incentive fee it received that was based on accrued interest that we never actually receive.

Pre-incentive fee net investment income does not include any realized capital gains, realized capital losses or unrealized capital appreciation or depreciation. Because of the structure of the incentive fee, it is possible that we may pay an incentive fee in a quarter where we incur a loss. For example, if we receive pre-incentive fee net investment income in excess of the hurdle rate (as defined below) for a quarter, we will pay the applicable incentive fee even if we have incurred a loss in that quarter due to realized and unrealized capital losses.

Pre-incentive fee net investment income, expressed as a rate of return on the value of our net assets (defined as total assets less indebtedness and before taking into account any incentive fees payable during the period) at the end of the immediately preceding calendar quarter, is compared to a fixed "hurdle rate" of 2% per quarter. If market interest rates rise, we may be able to invest our funds in debt instruments that provide for a higher return, which would increase our pre-incentive fee net investment income and make it easier for our investment adviser to surpass the fixed hurdle rate and receive an incentive fee based on such net investment income. Our pre-incentive fee net investment income used to calculate this part of the incentive fee is also included in the amount of our total assets (other than cash and cash equivalents but including assets purchased with borrowed funds) used to calculate the 1.5% base management fee.

We pay the investment adviser an incentive fee with respect to our pre-incentive fee net investment income in each calendar quarter as follows:

no incentive fee in any calendar quarter in which the pre-incentive fee net investment income does not exceed the hurdle rate;

100% of our pre-incentive fee net investment income with respect to that portion of such pre-incentive fee net investment income, if any, that exceeds the hurdle rate but is less than 2.5% in any calendar quarter. We refer to this portion of our pre-incentive fee net investment income (which exceeds the hurdle rate but is less than 2.5%) as the "catch-up" provision. The catch-up is meant to provide our investment adviser with 20% of the pre-incentive fee net investment income as if a hurdle rate did not apply if this net investment income exceeds 2.5% in any calendar quarter; and

20% of the amount of our pre-incentive fee net investment income, if any, that exceeds 2.50% in any calendar quarter.

These calculations are adjusted for any share issuances or repurchases during the quarter.

F-39

Table of Contents

The second part of the incentive fee (the "Capital Gains Fee"), is determined and payable in arrears as of the end of each calendar year (or upon termination of the investment advisory and management agreement, as of the termination date) and is calculated at the end of each applicable year by subtracting (a) the sum of our cumulative aggregate realized capital losses and aggregate unrealized capital depreciation from (b) our cumulative aggregate realized capital gains, in each case calculated from October 8, 2004. If such amount is positive at the end of such year, then the Capital Gains Fee for such year is equal to 20% of such amount, less the aggregate amount of Capital Gains Fees paid in all prior years. If such amount is negative, then there is no Capital Gains Fee for such year.

The cumulative aggregate realized capital gains are calculated as the sum of the differences, if positive, between (a) the net sales price of each investment in our portfolio when sold and (b) the accreted or amortized cost basis of such investment.

The cumulative aggregate realized capital losses are calculated as the sum of the amounts by which (a) the net sales price of each investment in our portfolio when sold is less than (b) the accreted or amortized cost basis of such investment.

The aggregate unrealized capital depreciation is calculated as the sum of the differences, if negative, between (a) the valuation of each investment in our portfolio as of the applicable Capital Gains Fee calculation date and (b) the accreted or amortized cost basis of such investment.

We defer cash payment of any incentive fee otherwise earned by the investment adviser if during the most recent four full calendar quarter period ending on or prior to the date such payment is to be made the sum of (a) the aggregate distributions to our stockholders and (b) the change in net assets (defined as total assets less indebtedness and before taking into account any incentive fees payable during the period) is less than 8.0% of our net assets at the beginning of such period. These calculations were appropriately pro rated during the first three calendar quarters following October 8, 2004 and are adjusted for any share issuances or repurchases.

For the year ended December 31, 2009, we incurred \$30,409 in base management fees, \$33,332 in incentive management fees related to pre-incentive fee net investment income and no incentive management fees related to realized capital gains. As of December 31, 2009, \$66,495 was unpaid and included in "management and incentive fees payable" in the accompanying consolidated balance sheet, including \$49,019 of incentive management fees that had been previously deferred pursuant to the investment and advisory agreement. The payment of incentive management fees that were deferred as of December 31, 2009 pursuant to the investment advisory and management agreement, will be paid in the first quarter of 2010.

For the year ended December 31, 2008, we incurred \$30,463 in base management fees, \$31,748 in incentive management fees related to pre-incentive fee net investment income and no incentive management fees related to realized capital gains.

For the year ended December 31, 2007, we incurred \$23,531 in base management fees, \$23,522 in incentive management fees related to pre-incentive fee net investment income and no incentive management fees related to realized capital gains.

Administration Agreement

The Company is party to a separate administration agreement, referred to herein as the administration agreement, with our administrator, Ares Operations. Our board of directors approved the continuation of our administration agreement on May 4, 2009, which extended the term of the agreement until June 1, 2010. Pursuant to the administration agreement, Ares Operations furnishes us with office equipment and clerical, bookkeeping and record keeping services. Under the administration agreement, Ares Operations also performs, or oversees the performance of, our required administrative

F-40

Table of Contents

services, which include, among other things, being responsible for the financial records that we are required to maintain and preparing reports to our stockholders and reports filed with the SEC. In addition, Ares Operations assists us in determining and publishing our net asset value, oversees the preparation and filing of our tax returns and the printing and dissemination of reports to our stockholders, and generally oversees the payment of our expenses and the performance of administrative and professional services rendered to us by others. Payments under the administration agreement are equal to an amount based upon our allocable portion of Ares Operations' overhead in performing its obligations under the administration agreement, including our allocable portion of the cost of our officers (including our chief compliance officer, chief financial officer, secretary and treasurer) and their respective staffs. The administration agreement may be terminated by either party without penalty upon 60 days' written notice to the other party.

For the years ended December 31, 2009, 2008 and 2007, we incurred \$4,009, \$2,701 and \$997, respectively, in administrative fees. As of December 31, 2009, \$1,104 was unpaid and included in "accounts payable and accrued expenses" in the accompanying consolidated balance sheet.

4. EARNINGS PER SHARE

The following information sets forth the computations of basic and diluted net increase in stockholders' equity per share resulting from the years ended December 31, 2009, 2008 and 2007 (dollar amounts in thousands except share and per share data):

	2009	2008	2007
Numerator for basic and diluted net (decrease) increase in stockholders' equity			
resulting from operations per share:	\$ 202,693	\$ (139,455)	\$ 90,832
Denominator for basic and diluted net (decrease) increase in stockholders' equity			
resulting from operations per share:	101,719,800	89,666,243	67,676,498
Basic and diluted net (decrease) increase in stockholders' equity resulting from			
operations per share:	\$ 1.99	\$ (1.56)	\$ 1.34

In accordance with ASC 260-10 (previously SFAS No, 128, Earnings per Share), the weighted average shares of common stock outstanding used in computing basic and diluted net increase in stockholders' equity resulting from operations per share for the years ended December 31, 2008 and 2007 have been adjusted retroactively by a factor of 1.02% to recognize the bonus element associated with rights to acquire shares of common stock that we issued to stockholders of record as of March 24, 2008 in connection with a transferable rights offering.

5. INVESTMENTS

Under the Investment Company Act, we are required to separately identify non-controlled investments where we own more than 5% of a portfolio company's outstanding voting securities as "affiliated companies." In addition, under the Investment Company Act, we are required to separately identify investments where we own more than 25% of a portfolio company's outstanding voting securities as "control affiliated companies." We had no existing control relationship with any of the portfolio companies identified as "affiliated companies" or "control affiliated companies" prior to making the indicated investment.

Table of Contents

For the year ended December 31, 2009, the Company funded \$290.6 million aggregate principal amount of senior term debt, \$59.5 million aggregate principal amount of senior subordinated debt, \$165.0 million for the investment in the Senior Secured Loan Fund (see Note 12) and \$61.0 million of investments in equity securities.

In addition, for the year ended December 31, 2009, \$283.4 million aggregate principal amount of senior term debt, \$202.4 million of senior subordinated debt and \$29.4 of investments in equity securities were sold or redeemed.

As of December 31, 2009, investments and cash and cash equivalents consisted of the following:

	Am	Amortized Cost		Fair Value
Cash and cash				
equivalents	\$	99,227	\$	99,227
Senior term debt		1,152,462		1,072,149
Senior subordinated				
debt		658,787		595,668
Senior Secured Loan				
Fund		165,000		165,000
Equity securities		344,454		287,614
Collateralized debt				
obligations		55,681		51,383
Total	\$	2,475,611	\$	2,271,041

As of December 31, 2008, investments and cash and cash equivalents consisted of the following:

	Am	Amortized Cost		Fair Value
Cash and cash				
equivalents	\$	89,383	\$	89,383
Senior term debt		1,165,460		1,055,089
Senior subordinated				
debt		737,072		619,491
Equity securities		309,061		247,997
Collateralized debt				
obligations		56,000		50,400
Total	\$	2,356,976	\$	2,062,360

The amortized cost represents the original cost adjusted for the accretion of discounts and amortization of premiums on debt using the effective interest method.

Table of Contents

The industrial and geographic compositions of our portfolio at fair value at December 31, 2009 and December 31, 2008 were as follows:

	As of December 31,		
	2009	2008	
Industry			
Health Care	18.3%	20.2%	
Financial	16.2	7.0	
Education	10.1	11.1	
Other Services	8.2	7.4	
Restaurants	7.8	3.6	
Beverage/Food/Tobacco	6.1	12.3	
Retail	5.9	5.7	
Business Services	5.8	6.7	
Manufacturing	3.8	3.8	
Consumer Products	3.2	3.0	
Aerospace and Defense	2.8	3.0	
Printing/Publishing/Media	2.6	3.8	
Telecommunications	1.8	2.0	
Environmental Services	1.5	4.1	
Cargo Transport	1.4	1.4	
Computers/Electronics	1.4	1.2	
Health Clubs	1.1	1.2	
Containers/Packaging	1.0	1.4	
Grocery	0.9	1.0	
Homebuilding	0.1	0.1	
Total	100.0%	100.0%	

	As of December 31,			
	2009	2008		
Geographic Region				
West	24.8%	18.3%		
Mid-Atlantic	22.2	21.0		
Southeast	19.7	22.2		

19.7

100.0%

20.6

100.0%

 International
 10.4
 14.1

 Northeast
 3.2
 3.8

Midwest

Total

F-43

Table of Contents

6. INCOME TAXES

The following reconciles net increase in stockholders' equity resulting from operations to taxable income for the year ended December 31, 2009:

Net increase in stockholders' equity resulting from operations	\$ 202,693
Net unrealized gain on investments transactions not taxable	(88,707)
Other income not currently taxable	(2,314)
Other taxable income	7,650
Expenses not currently deductible	8,327
Other deductible expenses	(27,062)
Taxable income before deductions for distributions	\$ 100.587

During the year ended December 31, 2009, as a result of permanent book-to-tax differences primarily due to the recharacterization of distributions, differences in the book and tax basis of investments sold, dividends paid by portfolio companies to the Company in excess of portfolio company earnings and nondeductible federal taxes, the Company increased accumulated undistributed net investment income by \$5,584, increased accumulated net realized gain (loss) on sale of investments by \$13,014 and decreased capital in excess of par value by \$18,598. Aggregate stockholders' equity was not affected by this reclassification. As of December 31, 2009, the cost of investments for tax purposes was \$2,373,691 resulting in a gross unrealized appreciation and depreciation of \$86,994 and \$288,873, respectively.

For income tax purposes, dividends and distributions paid to stockholders are reported as ordinary income, non-taxable, capital gains, or a combination thereof. Dividends or distributions paid per common share for the year ended December 31, 2009 were taxable as follows (unaudited):

Ordinary income	\$ 146,224
Capital gains	
Return of capital	6,571
Total	\$ 152,795

The following reconciles net increase in stockholders' equity resulting from operations to taxable income for the year ended December 31, 2008:

Net increase in stockholders' equity resulting from operations	\$ (139,455)
Net unrealized loss on investments transactions not taxable	272,818
Other income not currently taxable	(1,008)
Other taxable income	1,351
Expenses not currently deductible	28,146
Other deductible expenses	(1,547)
Taxable income before deductions for distributions	\$ 160,305

During the year ended December 31, 2008, as a result of permanent book-to-tax differences primarily due to the recharacterization of distributions, differences in the book and tax basis of investments sold, dividends paid by portfolio companies to the Company in excess of portfolio company earnings and nondeductible federal taxes, the Company increased accumulated undistributed net investment income by \$3,464, decreased accumulated net realized gain (loss) on sale of investments by \$124 and decreased capital in excess of par value by \$3,340. Aggregate stockholders' equity was not affected by this reclassification. As of December 31, 2008, the cost of investments for tax purposes was

Table of Contents

\$2,263,858 resulting in a gross unrealized appreciation and depreciation of \$121,289 and \$413,370, respectively.

For income tax purposes, distributions paid to stockholders are reported as ordinary income, non-taxable, capital gains, or a combination thereof. Dividends paid per common share for the year ended December 31, 2008 were taxable as follows (unaudited):

Ordinary income	\$ 146,048
Capital gains	6,891
Return of capital	
Total	\$ 152,939

The following reconciles net increase in stockholders' equity resulting from operations to taxable income for the year ended December 31, 2007:

Net increase in stockholders' equity resulting from operations	\$ 90,832
Net unrealized loss on investments transactions not taxable	10,661
Other income not currently taxable	(1,429)
Other taxable income	1,221
Expenses not currently deductible	18
Other deductible expenses	(73)
Taxable income before deductions for distributions	\$ 101,230

During the year ended December 31, 2007, as a result of permanent book-to-tax differences primarily due to the recharacterization of distributions, differences in the book and tax basis of investments sold, dividends paid by portfolio companies to the Company in excess of portfolio company earnings and nondeductible federal taxes, the Company increased accumulated undistributed net investment income by \$2,882, increased accumulated net realized gain on sale of investments by \$1,471 and decreased capital in excess of par value by \$4,352. Aggregate stockholders' equity was not affected by this reclassification. As of December 31, 2007, the cost of investments for tax purposes was \$1,795,464 resulting in a gross unrealized appreciation and depreciation of \$55,305 and \$76,567, respectively.

For income tax purposes, distributions paid to stockholders are reported as ordinary income, non-taxable, capital gains, or a combination thereof. Dividends paid per common share for the year ended December 31, 2007 were taxable as follows (unaudited):

Ordinary income	\$ 106,600
Capital gains	4,895
Return of capital	
Total	\$ 111,495

Table of Contents

7. COMMITMENTS AND CONTINGENCIES

As of December 31, 2009 and 2008, the Company had the following commitments to fund various revolving senior secured and subordinated loans:

	As of December 31,			er 31,
		2009		2008
Total revolving commitments	\$	136,800	\$	419,000
Less: funded commitments		(37,200)		(139,600)
Total unfunded commitments		99,600		279,400
Less: commitments substantially at discretion of the Company		(4,000)		(32,400)
Less: unavailable commitments due to borrowing base or other contractual restrictions		(16,200)		(64,500)
Total net adjusted unfunded revolving commitments	\$	79,400	\$	182,500

Of the total commitments as of December 31, 2009, \$35,300 extend beyond the maturity date for our Revolving Credit Facility (as defined in Note 8). Included within the total commitments as of December 31, 2009 are commitments to issue up to \$31,900 in standby letters of credit through a financial intermediary on behalf of certain portfolio companies. Under these arrangements, the Company would be required to make payments to third parties if the portfolio companies were to default on their related payment obligations. As of December 31, 2009, the Company had \$15,800 in standby letters of credit issued and outstanding on behalf of the portfolio companies, of which no amounts were recorded as a liability. Of these letters of credit, \$5,700 expire in March 2010, \$100 expire in June 2010, \$3,300 expire in July 2010, \$200 expire in August 2010, \$5,100 expire in September 2010 and \$1,400 expire in December 2010.

As of December 31, 2009 and 2008, the Company was subject to subscription agreements to fund equity investments in private equity investment partnerships, substantially all at the discretion of the Company, as follows:

	As of December 31,			
		2009		2008
Total private equity commitments	\$	428,300	\$	428,300
Total unfunded private equity commitments	\$ 415,400 \$ 423,60			

8. BORROWINGS

In accordance with the Investment Company Act, with certain limited exceptions, we are only allowed to borrow amounts such that our asset coverage, as defined in the Investment Company Act, is at least 200% after such borrowing. As of December 31, 2009 our asset coverage for borrowed amounts was 230%.

F-46

Table of Contents

Our debt obligations consisted of the following as of December 31, 2009 and 2008:

	December 31, 2009					December 31, 2008					
	Ou	Outstanding		Available(1)	Οι	itstanding	Tot	al Available(1)			
Revolving Credit Facility	\$	474,144	\$	525,000	\$	114,300	\$	510,000			
CP Funding Facility		221,569		221,569		480,486		350,000			
CP Funding II Facility				200,000							
Debt Securitization		273,752		274,981		314,000		314,000			
	\$	969,465	\$	1,221,550	\$	908,786	\$	1,174,000			

(1) Subject to borrowing base and leverage restriction

The weighted average interest rate of all our debt obligations as of December 31, 2009 and December 31, 2008 was 2.05% and 3.03%, respectively.

CP Funding Facility

In October 2004, we formed Ares Capital CP Funding LLC ("Ares Capital CP"), a wholly owned subsidiary of the Company, through which we established a revolving facility (as amended, the "CP Funding Facility") that, as of December 31, 2009, allowed Ares Capital CP to issue up to \$350,000 (see Note 18) of variable funding certificates ("VFC"). As part of the CP Funding Facility, we are subject to limitations as to how borrowed funds may be used including restrictions on geographic concentrations, sector concentrations, loan size, payment frequency and status, average life, collateral interests and investment ratings as well as regulatory restrictions on leverage which may affect the amount of VFC that we may issue from time to time. There are also certain requirements relating to portfolio performance, including required minimum portfolio yield and limitations on delinquencies and charge offs, violation of which could result in the early amortization of the CP Funding Facility and limit further advances under the CP Funding Facility and in some cases could be an event of default. The CP Funding is also subject to a borrowing base that applies different advance rates to assets held in Ares Capital CP. Such limitations, requirements, and associated defined terms are as provided for in the documents governing the CP Funding Facility. As of December 31, 2009, there was \$221,569 outstanding under the CP Funding Facility and the Company continues to be in compliance with all of the limitations and requirements of the CP Funding Facility. As of December 31, 2008, there was \$114,300 outstanding under the CP Funding Facility.

On May 7, 2009, the Company and Ares Capital CP entered into an amendment that, among other things, converted the CP Funding Facility from a revolving facility to an amortized facility, extended the maturity from July 21, 2009 to May 7, 2012, reduced the availability from \$350,000 to \$225,000 (with a reduction in the outstanding balance required by each of December 31, 2010 and December 31, 2011) and decreased the advance rates applicable to certain types of eligible loans. In addition, the interest rate charged on the CP Funding Facility was increased from the commercial paper rate plus 2.50% to the commercial paper, Eurodollar or adjusted Eurodollar rate, as applicable, plus 3.50% (see Note 18) and the commitment fee requirement was removed. The Company paid a renewal fee of 1.25% of the total facility amount, or \$2.813.

As of December 31, 2009, the CP Funding Facility was secured by all of the assets held by Ares Capital CP, which as of December 31, 2009 consisted of 36 investments.

The interest charged on the VFC was payable quarterly and was based on either the commercial paper, Eurodollar or adjusted Eurodollar rate (see Note 18). As of December 31, 2009, the rate in effect was one month LIBOR, which was 0.23%. For the years ended December 31, 2009, 2008 and 2007, the average interest rates (i.e. rate in effect plus the spread) were 3.76%, 5.19% and 6.12%,

Table of Contents

respectively. For the years ended December 31, 2009, 2008 and 2007, the average outstanding balances were \$179,443, \$82,540 and \$88,296, respectively.

For the years ended December 31, 2009, 2008 and 2007 the interest expense incurred was \$6,751, \$4,280 and \$5,483, respectively. Cash paid for interest expense during the years ended December 31, 2009, 2008 and 2007 was \$6,501, \$3,754 and \$4,285, respectively.

Prior to May 7, 2009, the Company was required to pay a commitment fee for any unused portion of the CP Funding Facility equal to 0.5% per annum for any unused portion of the CP Funding Facility. Prior to July 22, 2008, the commitment fee was 0.125% per annum calculated based on an amount equal to \$200,000 less the borrowings outstanding under the CP Funding Facility. For the years ended December 31, 2009, 2008 and 2007, the commitment fees incurred were \$443, \$625 and \$141, respectively.

See Note 18 for more information on the CP Funding Facility and its combination with the CP Funding II Facility.

Revolving Credit Facility

In December 2005, we entered into a senior secured revolving credit facility (as amended and restated, the "Revolving Credit Facility"), under which, as of December 31, 2009, the lenders agreed to extend credit to the Company in an aggregate principal amount not exceeding \$525,000 at any one time outstanding (see Note 18). As of December 31, 2009, the Revolving Credit Facility was scheduled to expire on December 28, 2010 and with certain exceptions was secured by substantially all of the assets in our portfolio (other than investments held by Ares Capital CP under the CP Funding Facility, investments held by Ares Capital CP II under the CP Funding II Facility and those held as a part of the Debt Securitization, discussed below), which consisted of 159 investments.

Under the Revolving Credit Facility, we have made certain representations and warranties and are required to comply with various covenants, reporting requirements and other customary requirements for similar revolving credit facilities, including, without limitation, covenants related to: (a) limitations on the incurrence of additional indebtedness and liens, (b) limitations on certain investments, (c) limitations on certain restricted payments, (d) maintaining a certain minimum stockholders' equity, (e) maintaining a ratio of total assets (less total liabilities) to total indebtedness, of the Company and its subsidiaries, of not less than 2.0:1.0, (f) maintaining minimum liquidity, and (g) limitations on the creation or existence of agreements that prohibit liens on certain properties of the Company and its subsidiaries.

In addition to the asset coverage ratio described above, borrowings under the Revolving Credit Facility (and the incurrence of certain other permitted debt) will be subject to compliance with a borrowing base that will apply different advance rates to different types of assets in our portfolio. The Revolving Credit Facility also includes an "accordion" feature that, as of December 31, 2009, allowed us to increase the size of the Revolving Credit Facility to a maximum of \$765,000 under certain circumstances. The Revolving Credit Facility also includes usual and customary events of default for senior secured revolving credit facilities of this nature. As of December 31, 2009, there was \$474,144 outstanding under the Revolving Credit Facility and the Company continues to be in compliance with all of the limitations and requirements of the Revolving Credit Facility. As of December 31, 2008, there was \$480,486 outstanding under the Revolving Credit Facility.

The interest charged under the Revolving Credit Facility was generally based on LIBOR (one, two, three or six month) plus 1.00% (see Note 18). As of December 31, 2009, the one, two, three and six month LIBOR were 0.23%, 0.24%, 0.25% and 0.43%, respectively. For the year ended December 31, 2009 the average interest rate was 2.07%, the average outstanding balance was \$410,947, the interest expense incurred was \$8,507 and the cash paid for interest expense was \$9,758. As of December 31,

Table of Contents

2008, the one, two, three and six month LIBOR were 0.44%,1.10%,1.43% and 1.75%, respectively. For the year ended December 31, 2008 the average interest rate was 4.17%, the average outstanding balance was \$422,614, the interest expense incurred was \$17,610 and the cash paid for interest expense was \$18,787. For the year ended December 31, 2007 the average interest rate was 6.50%, the average outstanding balance was \$177,526, the interest expense incurred was \$11,532 and the cash paid for interest expense was \$9,918. The Company is also required to pay a commitment fee of 0.20% for any unused portion of the Revolving Credit Facility (see Note 18). For the years ended December 31, 2009, 2008 and 2007, the commitment fees incurred were \$175, \$224 and \$304, respectively.

The amount available for borrowing under the Revolving Credit Facility is reduced by any standby letters of credit issued through the Revolving Credit Facility. As of December 31, 2009, the Company had \$24,000 in standby letters of credit issued through the Revolving Credit Facility. As of December 31, 2008, the Company had \$16,700 in standby letters of credit issued through the Revolving Credit Facility.

As of December 31, 2009, the Company had a non-U.S. borrowing on the Revolving Credit Facility denominated in Canadian dollars. As of December 31, 2009 and 2008, unrealized appreciation on this borrowing was \$1,409 and \$3,365, respectively.

See Note 18 for more information on the recent amendment and restatement of the Revolving Credit Facility.

CP Funding II Facility

On July 21, 2009, we entered into an agreement with Wachovia Bank N.A. ("Wachovia") to establish a new revolving facility (the "CP Funding II Facility") whereby Wachovia agreed to extend credit to us in an aggregate principal amount not exceeding \$200,000 at any one time outstanding (see Note 18). The CP Funding II Facility was scheduled to expire on July 21, 2012 (plus two one-year extension options, subject to mutual consent) and the interest charged on the CP Funding II Facility was based on LIBOR plus 4.00%. As of December 31, 2009, there were no amounts outstanding on the CP Funding II Facility. For the year ended December 31, 2009, there was no interest expense incurred. As of December 31, 2009, we were also required to pay a commitment fee on any unused portion of the CP Funding II Facility of between 0.50% and 2.50% depending on the usage level and paid a structuring fee of 1.5% of the total facility amount, or \$3,000. For the year ended December 31, 2009, the commitment fee incurred was \$456.

See Note 18 for more information on the CP Funding II Facility and its combination with the CP Funding Facility.

Debt Securitization

In July 2006, through our wholly owned subsidiary, ARCC CLO 2006 LLC ("ARCC CLO"), we completed a \$400,000 debt securitization (the "Debt Securitization") and issued approximately \$314,000 principal amount of asset-backed notes (including \$50,000 revolving notes, \$48,772 of which was drawn down as of December 31, 2009) (the "CLO Notes") to third parties that are secured by a pool of middle market loans that were purchased or originated by the Company. The CLO Notes are included in the December 31, 2009 consolidated balance sheet. We retained approximately \$86,000 of aggregate principal amount of certain BBB and non-rated securities in the Debt Securitization at the time of issuance.

During the year ended December 31, 2009, we repurchased, in several open market transactions, \$34,790 of CLO Notes consisting of \$14,000 of the Class B and \$20,790 of the Class C Notes for the total purchase price of \$8,247. As a result of these purchases, we recognized a \$26,543 gain on the extinguishment of debt and as of December 31, 2009, we held an aggregate principal amount of

F-49

Table of Contents

\$120,790 of CLO Notes (the "Retained Notes"), in total. The CLO Notes mature on December 20, 2019, and, as of December 31, 2009, there was \$273,752 outstanding under the Debt Securitization (excluding the Retained Notes). The blended pricing of the CLO Notes, excluding fees, is approximately 3-month LIBOR plus 27 basis points.

The classes, amounts and interest rates (expressed as a spread to LIBOR) of the CLO Notes are as follows:

Class	 nount Ilions)	LIBOR Spread (basis points)
A-1A	\$ 73.2	25
A-1A VFN(1)	48.8	28
A-1B	14.0	37
A-2A	72.6	22
A-2B	33.0	35
В	9.0	43
C	23.2	70
Total	\$ 273.8	

(1) Revolving class, all of which was drawn as of December 31, 2009.

During the first five years from the closing date, principal collections received on the underlying collateral may be used to purchase new collateral, allowing us to maintain the initial leverage in the securitization for the entire five-year period. Under the terms of the securitization, up to 15% of the collateral may be subordinated loans that are neither first nor second lien loans.

The Class A-1A VFN Notes are a revolving class of secured notes and allow us to borrow and repay AAA/Aaa financing over the initial five-year period thereby providing more efficiency in funding costs. All of the notes are secured by the assets of ARCC Commercial Loan Trust 2006, including commercial loans totaling \$308.1 million as of the closing date, which were sold to the trust by the Company, the originator and servicer of the assets. As of December 31, 2009, there were 51 investments securing the notes. Additional commercial loans have been purchased by the trust from the Company primarily using the proceeds from the Class A-1A VFN Notes. The pool of commercial loans in the trust must meet certain requirements, including, but not limited to, asset mix and concentration, collateral coverage, term, agency rating, minimum coupon, minimum spread and sector diversity requirements.

The interest charged under the Debt Securitization is based on 3-month LIBOR which as of December 31, 2009 was 0.25% and as of December 31, 2008 was 1.43%. For the years ended December 31, 2009, 2008 and 2007, the effective average interest rates were 1.26%, 3.68% and 5.82%, respectively. For the years ended December 31, 2009, 2008 and 2007, we incurred \$3,568, \$11,556 and \$17,528 of interest expense, respectively. For the years ended December 31, 2009, 2008 and 2007, the cash paid for interest was \$3,704, \$11,881 and \$17,513, respectively. The Company is also required to pay a commitment fee of 0.175% for any unused portion of the Class A-1A VFN Notes. For the years ended December 31, 2009 and 2008, there were no commitment fees incurred on these notes. For the year ended December 31, 2007, the commitment fee incurred was \$23 on these notes.

9. FAIR VALUE OF FINANCIAL INSTRUMENTS

Effective January 1, 2008, the company adopted ASC 825-10 (previously SFAS No. 159, the Fair Value Option for Financial Assets and Liabilities), which provides companies the option to report selected financial assets and liabilities at fair value. ASC 825-10 also establishes presentation and disclosure requirements designed to facilitate companies between companies that choose different

Table of Contents

measurement attributes for similar types of assets and liabilities and to more easily understand the effect of the company's choice to use fair value on its earnings. ASC 825-10 also requires entities to display the fair value of the selected assets and liabilities on the face of the balance sheet. The Company has not elected the ASC 25-10 option to report selected financial assets and liabilities at fair value. As a result, with the exception of the line items entitled "other assets" and "debt," which are reported at cost, all assets and liabilities approximate fair value on the balance sheet. The carrying value of the line items entitled "interest receivable," "receivable for open trades," "payable for open trades," "accounts payable and accrued expenses," "management and incentive fees payable" and "interest and facility fees payable" approximate fair value due to their short maturity.

Effective January 1, 2008, the Company adopted ASC 820-10 (previously SFAS No. 157, Fair Value Measurements), which expands the application of fair value accounting. ASC 820-10 defines fair value, establishes a framework for measuring fair value in accordance with generally accepted accounting principles and expands disclosure of fair value measurements. ASC 820-10 determines fair value to be the price that would be received for an investment in a current sale, which assumes an orderly transaction between market participants on the measurement date. ASC 820-10 requires the Company to assume that the portfolio investment is sold in a principal market to market participants, or in the absence of a principal market, the most advantageous market, which may be a hypothetical market. Market participants are defined as buyers and sellers in the principal or most advantageous market that are independent, knowledgeable, and willing and able to transact. In accordance with ASC 820-10, the Company has considered its principal market as the market in which the Company exits its portfolio investments with the greatest volume and level of activity. ASC 820-10 specifies a hierarchy of valuation techniques based on whether the inputs to those valuation techniques are observable or unobservable. In accordance with ASC 820-10, these inputs are summarized in the three broad levels listed below:

Level 1 Valuations based on quoted prices in active markets for identical assets or liabilities that the Company has the ability to access.

Level 2 Valuations based on quoted prices in markets that are not active or for which all significant inputs are observable, either directly or indirectly.

Level 3 Valuations based on inputs that are unobservable and significant to the overall fair value measurement.

In addition to using the above inputs in investment valuations, we continue to employ the valuation policy approved by our board of directors that is consistent with ASC 820-10 (see Note 2). Consistent with our valuation policy, we evaluate the source of inputs, including any markets in which our investments are trading (or any markets in which securities with similar attributes are trading), in determining fair value. Our valuation policy considers the fact that because there is not a readily available market value for most of the investments in our portfolio, the fair value of the investments must typically be determined using unobservable inputs.

Due to the inherent uncertainty of determining the fair value of investments that do not have a readily available market value, the fair value of our investments may fluctuate from period to period. Additionally, the fair value of our investments may differ significantly from the values that would have been used had a ready market existed for such investments and may differ materially from the values that we may ultimately realize. Further, such investments are generally subject to legal and other restrictions on resale or otherwise are less liquid than publicly traded securities. If we were required to liquidate a portfolio investment in a forced or liquidation sale, we may realize significantly less than the value at which we have recorded it.

In addition, changes in the market environment and other events that may occur over the life of the investments may cause the gains or losses ultimately realized on these investments to be different than the gains or losses that would be realized based on the valuations currently assigned.

Table of Contents

The following table presents fair value measurements of cash and cash equivalents and investments as of December 31, 2009:

Fair Value Measurements Using

	Total]	Level 1	L	evel 2	Level 3
Cash and cash equivalents	\$ 99,227	\$	99,227	\$		\$
Investments	\$ 2,171,814	\$		\$	5,127	\$ 2,166,687

The following tables present changes in investments that use Level 3 inputs for the year ended December 31, 2009:

	or the Year Ended December 31, 2009				
Balance as of December 31, 2008	\$ 1,862,462				
Net unrealized gains (losses)	41,229				
Net purchases, sales or redemptions	164,105				
Net transfers in and/or out of Level 3	98,891				
Balance as of December 31, 2009	\$ 2,166,687				

As of December 31, 2009, the net unrealized loss on the investments that use Level 3 inputs was \$198,895.

Following are the carrying and fair values of our debt instruments as of December 31, 2009 and December 31, 2008. Fair value is estimated by discounting remaining payment using applicable current market rates which take into account changes in the Company's marketplace credit ratings.

	A	s of Decembe	er 31	, 2009	A	As of Decembe	er 31	, 2008	
	Carr	ying Value	F	air Value	Carı	rying Value	F	air Value	
Revolving Credit Facility	\$	474,144	\$	447,000	\$	480,486	\$	462,000	
CP Funding Facility		221,569		226,000		114,300		113,000	
Debt Securitization		273,752		217,000		314,000		148,000	
	\$	969,465	\$	890,000	\$	908,786	\$	723,000	

10. DERIVATIVE INSTRUMENTS

In October 2008, we entered into a two-year interest rate swap agreement to mitigate our exposure to adverse fluctuations in interest rates for a total notional amount of \$75 million. Under the interest rate swap agreement, we will pay a fixed interest rate of 2.985% and receive a floating rate based on the prevailing three-month LIBOR. As of December 31, 2009, the 3-month LIBOR was 0.25%. For the years ended December 31, 2009 and 2008, we recognized \$423 and \$(2,164), respectively, in unrealized appreciation (depreciation) related to this swap agreement. As of December 31, 2009 and December 31, 2008, this swap agreement had a fair value of \$(1,741) and \$(2,164), respectively, which is included in the "accounts payable and other liabilities" in the accompanying consolidated balance sheet.

11. RELATED PARTY TRANSACTIONS

In accordance with the investment advisory and management agreement, we bear all costs and expenses of the operation of the Company and reimburse the investment adviser for all such costs and expenses incurred in the operation of the Company. For the years ended December 31, 2009, 2008 and 2007 the investment adviser incurred such expenses totaling \$2,461, \$2,292 and \$1,985, respectively. As

Table of Contents

of December 31, 2009, \$160 was unpaid and such payable is included in accounts payable and accrued expenses in the accompanying consolidated balance sheet.

We rent office space directly from a third party pursuant to a lease that expires on February 27, 2011. In addition, we have entered into a sublease agreement with Ares Management whereby Ares Management subleases approximately 25% of our office space for a fixed rent equal to 25% of the basic annual rent payable by us under this lease, plus certain additional costs and expenses. For the years ended December 31, 2009, 2008 and 2007, such amounts payable to the Company totaled \$652, \$253 and \$269, respectively.

As of December 31, 2009, Ares Investments, an affiliate of Ares Management, (the sole member of our investment adviser) owned 2,859,882 shares of the Company's common stock representing approximately 2.6% of the total shares outstanding as of December 31, 2009.

See Notes 3, 12 and 13 for descriptions of other related party transactions.

12. IVY HILL ASSET MANAGEMENT, LP AND OTHER MANAGED FUNDS

In November 2007, we established Ivy Hill Asset Management, L.P. ("IHAM") to serve as a manager for our first middle market credit fund, Ivy Hill Middle Market Credit Fund, Ltd. ("Ivy Hill I"). From inception until the second quarter of 2009, IHAM's financial results were consolidated with those of the Company. In June 2009, because of a shift in activity from being primarily a manager with no dedicated employees and of funds in which the Company has invested debt and equity, to a manager with individuals dedicated to managing an increasing number of third party funds for which the Company has limited or no investment, we concluded that GAAP requires the financial results of IHAM to be reported as a portfolio company in our schedule of investments rather than as a consolidated subsidiary in the Company's financial results. The Company made an equity investment of \$3,816 into IHAM in June 2009.

In December 2009, the Company made an incremental investment in IHAM to facilitate IHAM's acquisition of Allied Capital's management rights in respect of, and interests in, the Allied Capital Senior Debt Fund, L.P. (now referred to as Ivy Hill Senior Debt Fund, L.P. "Ivy Hill SDF"), of approximately \$33 million in cash. Ivy Hill SDF currently has approximately \$274 million of committed capital invested primarily in first lien loans and, to a lesser extent, second lien loans of middle-market companies. IHAM manages Ivy Hill SDF and receives fee income and is entitled to potential equity distributions in respect of interests that it acquired in Ivy Hill SDF.

IHAM receives a 0.50% management fee on the average total assets of Ivy Hill I as compensation for managing this fund. For the years ended December 31, 2009, 2008 and 2007, the Company earned \$900, \$1,482 and \$45, respectively, in management fees from IHAM's management of Ivy Hill I prior to IHAM's conversion to a portfolio company in June 2009. Ivy Hill I primarily invests in first and second lien bank debt of middle market companies. Ivy Hill I was initially funded with \$404,000 of capital including a \$56,000 investment by the Company consisting of \$40,000 million of Class B notes and \$16,000 of subordinated notes. For the years ended December 31, 2009, 2008 and 2007, the Company earned \$5,742, \$5,427 and \$500, respectively, from its investments in Ivy Hill I.

Ivy Hill I purchased investments from the Company of \$18,000 and \$68,000 during the years ended December 31, 2009 and 2008, respectively, and may from time to time buy additional investments from the Company. There was a loss of \$20 recognized by the Company on these transactions.

In November 2008, the Company established a second middle market credit fund, Ivy Hill Middle Market Credit Fund II, Ltd. ("Ivy Hill II" and, together with Ivy Hill SDF and Ivy Hill I, the "Ivy Hill Funds"), which is also managed by IHAM. IHAM receives a 0.50% management fee on the average total assets of Ivy Hill II as compensation for managing this fund. Ivy Hill II primarily invests in second lien and subordinated bank debt of middle market companies. Ivy Hill II was established with an initial

Table of Contents

commitment of \$250,000 of subordinated notes, of which \$125,000 has been funded, and may grow over time with leverage. Ivy Hill II purchased \$28,000 of investments from the Company during the year ended December 31, 2009. A loss of \$1,388 was recorded on these transactions. For the year ended December 31, 2009, the Company earned \$365 in management fees from IHAM's management of Ivy Hill II prior to IHAM's conversion to a portfolio company in June 2009.

In addition to the Ivy Hill Funds, IHAM also serves as the sub-adviser/sub-manager to four other funds including Firstlight Financial Corporation, a portfolio company of the Company.

For the year ended December 31, 2009, the Company received \$3,120 in distributions from IHAM consisting of \$2,390 of dividend income and an \$730 return of the Company's investment which resulted in a \$494 realized gain. As of December 31, 2009, the Company had an unrealized gain of \$3,643 on its investment in IHAM.

Beginning in November 2008, IHAM, was party to a separate services agreement, referred to herein as the "services agreement," with Ares Capital Management. Pursuant to the services agreement, Ares Capital Management provides IHAM with office facilities, equipment, clerical, bookkeeping and record keeping services, services of investment professionals and others to perform investment advisory, research and related services, services of, and oversight of, custodians, depositories, accountants, attorneys, underwriters and such other persons in any other capacity deemed to be necessary. Under the services agreement, IHAM reimburses Ares Capital Management for all of the costs associated with such services, including Ares Capital Management's allocable portion of overhead and the cost of its officers and respective staff in performing its obligations under the services agreement. The services agreement may be terminated by either party without penalty upon 60 days' written notice to the other party. For the years ended December 31, 2009 and 2008, IHAM incurred such expenses payable to the Investment Adviser of \$538 and \$244, respectively.

In October 2009, we completed our acquisition of Allied Capital's (as defined) interests in the Senior Secured Loan Fund ("SL Fund") for \$165 million. The SL Fund was formed in December 2007 to invest in "unitranche" loans (loans that combine both senior and subordinated debt, generally in a first lien position) of middle-market companies and has approximately \$3.6 billion of committed capital, approximately \$900 million in aggregate principal amount of which is currently funded. Of the \$2.7 billion of unfunded committed capital, approximately \$350 million would be funded by the Company. Our investment entitles us to a coupon of LIBOR plus 8.0% plus a portion of the excess cash flow from the loan portfolio as well as certain other sourcing and management fees. Together with GE Commercial Finance Investment Advisory Services LLC, we serve as co-managers of the SL Fund for which we receive a management fee. As of December 31, 2009, SL Fund's portfolio consisted of \$861.0 million of loans at par among eleven different issuers.

13. STOCKHOLDERS' EQUITY

On April 28, 2008, we completed a transferable rights offering, issuing 24,228,030 shares at a subscription price of \$11.0016 per share, less dealer manager fees of \$0.22 per share. Net proceeds after deducting the dealer manager fees and estimated offering expenses were approximately \$259,800. Ares Investments LLC, an affiliate of the investment adviser, purchased 1,643,215 shares in the rights offering, bringing its total shares owned to 2,859,882 shares of common stock, representing approximately 2.9% of the total shares outstanding as of December 31, 2008.

On August 19, 2009, we completed a public add-on equity offering (the "August Add-on Offering") of 12,439,908 shares of common stock (including 1,439,908 shares purchased pursuant to the underwriters' over-allotment option) at a price of \$9.25 per share, less an underwriting discount totaling approximately \$0.42 per share. The shares were offered at a discount from the then most recently determined net asset value per share of \$11.21 pursuant to authority granted by our common stockholders at the annual meeting of stockholders held on May 4, 2009. Total proceeds received from

Table of Contents

the August Add-on Offering, net of underwriters' discount and offering costs, were approximately \$109.1 million.

The following table summarizes the total shares issued and proceeds we received net of underwriter, dealer manager and offering costs for the years ended December 31, 2009, 2008 and 2007 (in millions, except per share amounts):

	Shares issued	o	ffering price per share	Proceeds net of underwriting and offering costs		
2009						
August 2009 public offering	12.4	\$	9.25	\$	109.1	
Total for the year ended December 31, 2009	12.4			\$	109.1	
2008						
April 2008 public offering	24.2	\$	11.00	\$	259.8	
Total for the year ended December 31, 2008	24.2			\$	259.8	
2007						
August 2007 public offering	2.6	\$	16.30	\$	42.3	
April 2007 public offering	15.5	\$	17.97		267.2	
February 2007 public offering	1.4	\$	19.95		27.2	
Underwriters over-allotment option related to						
December 2006 public offering	0.4	\$	18.50		7.5	
Total for the year ended December 31, 2007 14. DIVIDEND	19.9			\$	344.2	

The following table summarizes our dividends declared for the years ended December 31, 2009, 2008 and 2007 (in millions, except per share amount):

Date declared	Record date	Payment date	amount		Per share amount		Total amount
November 5, 2009	December 15, 2009	December 31, 2009	\$	0.35	\$ 38.4		
August 6, 2009	September 15, 2009	September 30, 2009	\$	0.35	38.4		
May 7, 2009	June 15, 2009	June 30, 2009	\$	0.35	34.1		
March 2, 2009	March 16, 2009	March 31, 2009	\$	0.42	40.8		
Total declared for 2009			\$	1.47	\$ 151.7		
November 6, 2008	December 15, 2008	January 2, 2009	\$	0.42	\$ 40.8		
August 7, 2008	September 15, 2008	September 30, 2008	\$	0.42	40.8		
May 8, 2008	June 16, 2008	June 30, 2008	\$	0.42	40.8		
February 28, 2008	March 17, 2008	March 31, 2008	\$	0.42	30.5		
Total declared for 2008			\$	1.68	\$ 152.9		
November 8, 2007	December 14, 2007	December 31, 2007	\$	0.42	30.5		
August 9, 2007	September 14, 2007	September 28, 2007	\$	0.42	30.4		
May 10, 2007	June 15, 2007	June 29, 2007	\$	0.41	28.5		
March 8, 2007	March 19, 2007	March 30, 2007	\$	0.41	22.1		
Total declared for 2007			\$	1.66	\$ 111.5		

Table of Contents

The following table summarizes purchases we made of our common stock in the open market in order to satisfy part of the reinvestment portion of our dividends:

For the year ended	Shares repurchased	Average	repurchase price
December 31, 2009	1,628,575	\$	6.85
December 31, 2008	1,277,118	\$	9.27
December 31, 2007	237,686	\$	15.00

15. FINANCIAL HIGHLIGHTS

The following is a schedule of financial highlights as of and for the years ended December 31, 2009, 2008 and 2007:

As of and for the year ended the year ended		e year ended	th	As of and for ne year ended	
					ember 31, 2007
\$		\$		\$	15.17
	. ,		` '		0.59
	` /				
	1.32		1.42		1.43
	0.67		(2.98)		(0.06)
	1.64		(1.56)		1.37
	(1.35)		(1.58)		(1.43)
	(0.12)		(0.10)		(0.23)
	(1.47)		(1.68)		(1.66)
\$	11.44	\$	11.27	\$	15.47
\$	12.45	\$	6.33	\$	14.63
	119.91%		(45.25)%	Ď	(14.76)%
	17.84%		(11.17)%	,	8.98%
	109,944,674		97,152,820		72,684,090
\$	1,257,888	\$	1,094,879	\$	1,124,550
	9.78%		9.09%		9.12%
	11.72%		10.22%		9.14%
	26%		24%		30%
	the Decen	the year ended December 31, 2009 \$ 11.27 (0.28) (0.07) 1.32 0.67 1.64 (1.35) (0.12) (1.47) \$ 11.44 \$ 12.45 119.91% 17.84% 109,944,674 \$ 1,257,888 9.78% 11.72%	the year ended December 31, 2009 \$ 11.27 \$ (0.28) (0.07)	the year ended December 31, 2009 the year ended December 31, 2008 \$ 11.27 \$ 15.47 (0.28) (1.19) (0.07) 0.23 1.32 1.42 0.67 (2.98) 1.64 (1.56) (1.35) (1.58) (0.12) (0.10) \$ 11.44 \$ 11.27 \$ 12.45 \$ 6.33 119.91% (45.25)% 17.84% (11.17)% 109.944,674 97,152,820 \$ 1,257,888 \$ 1,094,879 9.78% 9.09% 11.72% 10.22%	the year ended December 31, 2009 the year ended December 31, 2008 the year ended Ended Section 30, 2008

⁽¹⁾ The net assets used equals the total stockholders' equity on the consolidated balance sheets.

For the year ended December 31, 2009, the total return based on market value for the year ended December 31, 2009 equals the increase of the ending market value at December 31, 2009 of \$12.45 per share over the ending market value at December 31, 2008 of \$6.33 per share plus the declared dividends of \$1.47 per share for the year ended December 31, 2009, divided by the market value at December 31, 2008. For the year ended December 31, 2008, the total return based on market value for the year ended December 31, 2008 equals the increase of the ending market value at December 31, 2008 of \$6.33 per share over the ending market value at December 31, 2007 of \$14.63 per share plus the declared dividends of \$1.68 per share for the year ended December 31, 2008, divided by the market value at December 31, 2007. For the year ended December 31, 2007, the total return based on market value for the year ended December 31, 2007 of \$14.63 per share over the ending market value at December 31, 2007 of \$14.63 per share over the ending market value at December 31, 2007, divided by the market value at December 31, 2006 of \$19.11 per share plus the declared dividends of \$1.66 per share for the year ended December 31, 2007, divided by the market value at December 31, 2006. Total return based on market value is

⁽²⁾ Weighted average basic per share data.

Table of Contents

not annualized. The Company's shares fluctuate in value. The Company's performance changes over time and currently may be different than that shown. Past performance is no guarantee of future results.

- For the year ended December 31, 2009, the total return based on net asset value equals the change in net asset value during the period plus the declared dividends of \$1.47 per share for the year ended December 31, 2009 divided by the beginning net asset value for the period. For the year ended December 31, 2008, the total return based on net asset value equals the change in net asset value during the period plus the declared dividends of \$1.68 per share for the year ended December 31, 2008 divided by the beginning net asset value for the period. For the year ended December 31, 2007, the total return based on net asset value equals the change in net asset value during the period plus the declared dividends of \$1.66 per share for the year ended December 31, 2007 divided by the beginning net asset value for the period. These calculations are adjusted for shares issued in connection with the dividend reinvestment plan and the issuance of common stock in connection with any equity offerings. Total return based on net asset value is not annualized. The Company's performance changes over time and currently may be different than that shown. Past performance is no guarantee of future results.
- (5) The ratios reflect an annualized amount.
- For the year ended December 31, 2009, the ratio of operating expenses to average net assets consisted of 2.67% of base management fees, 2.93% of incentive management fees, 2.13% of the cost of borrowing and other operating expenses of 2.05%. For the year ended December 31, 2008, the ratio of operating expenses to average net assets consisted of 2.45% of base management fees, 2.55% of incentive management fees, 2.93% of the cost of borrowing and other operating expenses of 1.16%. For the year ended December 31, 2007, the ratio of operating expenses to average net assets consisted of 2.27% of base management fees, 2.26% of incentive management fees, 3.55% of the cost of borrowing and other operating expenses of 1.04%. These ratios reflect annualized amounts.
- (7)

 The ratio of net investment income to average net assets excludes income taxes related to realized gains.

16. ALLIED ACQUISITION

On October 26, 2009, we entered into a definitive agreement to acquire Allied Capital Corporation ("Allied Capital") in an all stock transaction (the "Allied Acquisition") valued at \$648 million, or approximately \$3.47 per Allied Capital share as of October 23, 2009. As of December 31, 2009, the transaction was valued at \$756 million, or approximately \$4.05 per Allied Capital share as of December 31, 2009.

Under the terms of the transaction, each Allied Capital stockholder will receive 0.325 shares of our common stock for each share of Allied Capital common stock then owned by such stockholder. In connection with the Allied Acquisition, approximately 58.3 million shares of Ares Capital common stock (not including the effect of outstanding in-the money options) will be issued to Allied Capital's existing stockholders, thereby resulting in existing Ares Capital stockholders owning approximately 70% of the combined company and existing Allied Capital stockholders owning approximately 30% of the combined company. Consummation of the Allied Acquisition is subject to Allied Capital stockholder approval, Ares Capital stockholder approval, customary regulatory approvals, certain Ares Capital and Allied Capital lender consents and other closing conditions. The transaction is expected to close by the end of the first quarter of 2010. However, there can be no assurance that the Allied Acquisition will be consummated within this time frame, or at all.

17. LITIGATION

A number of lawsuits have been filed by stockholders of Allied Capital challenging the Allied Acquisition. These include: (1) *In re Allied Capital Corporation Litigation*, Case No. 324584V (Circuit Court for Montgomery County, Maryland); (2) *Sandler v. Walton, et al.*, Case No. 2009 CA 008123 B (Superior Court for the District of Columbia); (3) *Wienecki v. Allied Capital Corporation, et al.*, Case No. 2009 CA 008541 B (Superior Court for the District of Columbia); and (4) *Ryan v. Walton, et al.*, Case No. 1:10-CV-000145-RMC (United States District Court for the District of Columbia). The suits

Table of Contents

were filed after the announcement of the Allied Acquisition on October 26, 2009 either as putative stockholder class actions, shareholder derivative actions or both. All of the actions assert similar claims against the members of Allied Capital's board of directors alleging that the Merger Agreement is the product of a flawed sales process and that Allied Capital's directors breached their fiduciary duties by agreeing to a structure that was not designed to maximize the value of Allied Capital's stockholders, by failing to adequately value and obtain fair consideration for Allied Capital's shares and by improperly rejecting competing offers by Prospect Capital. They also claim that Ares Capital (and, in several cases, the merger subsidiary, and, in several other cases, Allied Capital) aided and abetted the directors' alleged breaches of fiduciary duties. In addition, in *Ryan v. Walton, et al.*, the plaintiffs also allege violations of Rule 14a-9(a) under the Securities Exchange Act of 1934. All of the actions demand, among other things, a preliminary and permanent injunction enjoining the Allied Acquisition and rescinding the transaction or any part thereof that may be implemented.

18. SUBSEQUENT EVENTS

Management has evaluated subsequent events through February 24, 2010, the date of issuance of the consolidated financial statements included herein. There have been no subsequent events that occurred during such period that would require disclosure in this Form 10-K or would be required to be recognized in the Consolidated Financial Statements as of and for the years ended December 31, 2009 and 2008, except as disclosed below.

On January 22, 2010, we entered into an agreement to amend and restate the Revolving Credit Facility. The amendment and restatement of the Revolving Credit Facility, among other things, increased the size of the facility from \$525 million to \$690 million (comprised of \$615 million in commitments on a stand-alone basis and an additional \$75 million in commitments contingent upon the closing of the Allied Acquisition), extended the maturity date to January 22, 2013 and modified pricing. Subject to certain exceptions, pricing under our prior revolving credit facility was based on LIBOR plus 1.00% or on an "alternate base rate" (which was the highest of a prime rate, the federal funds rate plus 0.50%, or one month LIBOR plus 1.00%). Subject to certain exceptions, pricing under the Revolving Credit Facility is based on LIBOR plus an applicable spread of between 2.50% and 4.00% or on the "alternate base rate" plus an applicable spread of between 1.50% and 3.00%, in each case based on a pricing grid depending on our credit rating. On January 22, 2010, the effective LIBOR spread under the Revolving Credit Facility was 3.00%. Additionally, we are required to pay a commitment fee of 0.50% on any unused portion of the Revolving Credit Facility. The Revolving Credit Facility is secured by substantially all of our assets (subject to certain exceptions, including investments held by certain of our subsidiaries). In connection with the amendment and restatement of the Revolving Credit Facility, we paid structuring and arrangement fees totaling \$15.6 million. The Revolving Credit Facility includes an "accordion" feature that allows us, under certain circumstances, to increase the size of the facility to a maximum of \$897.5 million on a stand-alone basis prior to the closing of the Allied Acquisition, and up to a maximum of \$1.05 billion upon the closing of the Allied Acquisition, if any.

Also on January 22, 2010, we combined our existing \$225 million amortizing CP Funding Facility with our existing \$200 million revolving CP Funding II Facility into a single \$400 million revolving securitized facility, referred to as the combined CP Funding Facility. In connection with the combination, we terminated the CP Funding II Facility and entered into an Amended and Restated Purchase and Sale Agreement with Ares Capital CP Funding Holdings LLC, our wholly owned subsidiary ("CP Holdings"), pursuant to which we will sell to CP Holdings certain loans that we have originated or acquired, or will originate or acquire (the "Loans") from time to time, which CP Holdings will subsequently sell to Ares Capital CP, which is a wholly owned subsidiary of CP Holdings. The combined CP Funding Facility is secured by all of the assets held by, and the membership interest in, Ares Capital CP. The combined CP Funding Facility, among other things, extends the maturity date of the facility to January 22, 2013 (with two one-year extension options, subject to mutual consent).

Table of Contents

Subject to certain exceptions, the interest charged on the CP Funding Facility is based on LIBOR plus an applicable spread of between 2.25% and 3.75% or on a "base rate" (which is the higher of a prime rate, or the federal funds rate plus 0.50%) plus an applicable spread of between 1.25% to 2.75%, in each case, based on a pricing grid depending upon our credit rating. On January 22, 2010, the effective LIBOR spread under the combined CP Funding Facility was 2.75%. Additionally, we are required to pay a commitment fee of between 0.50% and 2.00% depending on the usage level on any unused portion of the combined CP Funding Facility.

In February 2010, we completed a public add-on equity offering (the "February Add-on Offering") of 22,957,993 shares of common stock (including 1,957,993 shares pursuant to the partial exercise by the underwriters of their overallotment option) at a price of \$12.75 per share, less an underwriting discount of \$0.6375 per share. Total proceeds from the February Add-on Offering, net of underwriters' discount and offering costs, were approximately \$278 million.

We recently entered into a new office lease pursuant to which we will lease new office facilities from a third party. It is expected that we will start paying rent on the new office space in the first quarter of 2011. We also expect to enter into separate subleases with Ares and IHAM for their respective use of the new office space.

19. SELECTED QUARTERLY DATA (Unaudited)

	2009							
		Q4		Q3		Q2		Q1
Total investment income	\$	69,264	\$	60,881	\$	59,111	\$	56,016
Net investment income before net realized and unrealized gain (losses)								
and incentive compensation	\$	47,920	\$	41,133	\$	39,935	\$	37,750
Incentive compensation	\$	9,568	\$	8,227	\$	7,987	\$	7,550
Net investment income before net realized and unrealized gain (losses)	\$	38,352	\$	32,906	\$	31,948	\$	30,200
Net realized and unrealized gains (losses)	\$	31,278	\$	30,370	\$	2,805	\$	4,834
Net (decrease) increase in stockholders' equity resulting from operations	\$	69,630	\$	63,276	\$	34,753	\$	35,034
Basic and diluted earnings per common share	\$	0.64	\$	0.62	\$	0.36	\$	0.36
Net asset value per share as of the end of the quarter	\$	11.44	\$	11.16	\$	11.21	\$	11.20

	2008							
		Q4		Q3		Q2		Q1
Total investment income	\$	62,723	\$	62,067	\$	63,464	\$	52,207
Net investment income before net realized and unrealized gain (losses)								
and incentive compensation	\$	40,173	\$	41,025	\$	45,076	\$	32,466
Incentive compensation	\$	8,035	\$	8,205	\$	9,015	\$	6,493
Net investment income before net realized and unrealized gain (losses)	\$	32,138	\$	32,820	\$	36,061	\$	25,973
Net realized and unrealized gains (losses)	\$	(142,638)	\$	(74,213)	\$	(32,789)	\$	(16,807)
Net (decrease) increase in stockholders' equity resulting from operations	\$	(110,500)	\$	(41,393)	\$	3,272	\$	9,166
Basic and diluted earnings per common share	\$	(1.14)	\$	(0.43)	\$	0.04	\$	0.12
Net asset value per share as of the end of the quarter	\$	11.27	\$	12.83	\$	13.67	\$	15.17
F-59	9							

Table of Contents

	2007							
		Q4		Q3		Q2		Q1
Total investment income	\$	53,828	\$	47,931	\$	47,399	\$	39,715
Net investment income before net realized and unrealized gain (losses)								
and incentive compensation	\$	33,677	\$	29,875	\$	31,220	\$	23,699
Incentive compensation	\$	6,573	\$	5,966	\$	6,229	\$	4,755
Net investment income before net realized and unrealized gain (losses)	\$	27,104	\$	23,909	\$	24,991	\$	18,944
Net realized and unrealized gains (losses)	\$	(16,353)	\$	(984)	\$	8,576	\$	4,645
Net increase in stockholders' equity resulting from operations	\$	10,752	\$	22,924	\$	33,567	\$	23,589
Basic and diluted earnings per common share	\$	0.15	\$	0.32	\$	0.48	\$	0.44
Net asset value per share as of the end of the quarter	\$	15.47	\$	15.74	\$	15.84	\$	15.34
F-6	60							

Table of Contents

ARES CAPITAL CORPORATION AND SUBSIDIARIES

CONSOLIDATED BALANCE SHEET

(dollar amounts in thousands, except per share data)

			As of	,
	Ju	ne 30, 2010	De	ecember 31, 2009
	(1	unaudited)		
ASSETS				
Investments at fair value (amortized cost of \$3,875,476 and \$2,376,384, respectively)				
Non-controlled/non-affiliate company investments	\$	2,190,520	\$	1,568,423
Non-controlled affiliate company investments		592,438		276,351
Controlled affiliate company investments		1,011,062		327,040
Total investments at fair value		3,794,020		2,171,814
Cash and cash equivalents		138,778		99,227
Interest receivable		78,690		28,019
Other assets		62,214		14,455
Total assets	\$	4,073,702	\$	2,313,515
LIABILITIES				
Debt	\$	1,244,938	\$	969,465
Management and incentive fees payable		26,655		66,495
Accounts payable and accrued expenses		71,882		16,533
Interest and facility fees payable		18,899		2,645
Payable for open trades		ŕ		489
Dividend payable		55		
Total liabilities		1,362,429		1,055,627
Commitments and contingencies (Note 6)		,- , ,		,,.
STOCKHOLDERS' EQUITY				
Common stock, par value \$.001 per share, 300,000,000				
common shares authorized, 192,167,337 and 109,944,674				
common shares issued and outstanding, respectively		192		110
Capital in excess of par value		2,650,799		1,490,458
Accumulated undistributed (overdistributed) net		2,000,755		1,1,50,100
investment income		(29,218)		3,143
Accumulated net realized gain (loss) on investments,		(2),210)		3,113
foreign currency transactions, extinguishment of debt and		171 004		(21.115)
acquisitions		171,804		(31,115)
Net unrealized loss on investments and foreign currency		(02.20.1)		(204 700)
transactions		(82,304)		(204,708)
Total stockholders' equity		2,711,273		1,257,888
Total liabilities and stockholders' equity	\$	4,073,702	\$	2,313,515
NET ASSETS PER SHARE	\$	14.11	\$	11.44

See accompanying notes to consolidated financial statements.

F-61

Table of Contents

ARES CAPITAL CORPORATION AND SUBSIDIARIES

CONSOLIDATED STATEMENT OF OPERATIONS

(dollar amounts in thousands, except per share data)

	For the three June 30, 2010	months ended June 30, 2009	For the six m June 30, 2010	June 30, 2009
	(unaudited)	(unaudited)	(unaudited)	(unaudited)
INVESTMENT INCOME:				
From non-controlled/non-affiliate company investments:				
Interest from investments	\$ 64,891		\$ 110,966	\$ 89,138
Capital structuring service fees	5,786		7,136	1,653
Management fees	2,347		2,675	
Dividend income	1,918	617	1,918	1,043
Interest from cash & cash equivalents	17	57	28	210
Other income	1,759	1,748	2,554	2,697
Total investment income from non-controlled/non-affiliate company investments	76,718	48,332	125,277	94,741
From non-controlled affiliate company investments:				
Interest from investments	15,375	6,528	19,995	12,103
Dividend income	88	123	191	137
Management fees	150	1,192	288	1,317
Other income	364	78	422	168
Total investment income from non-controlled affiliate company investments	15,977	7,921	20,896	13,725
From controlled affiliate company investments:				
Interest from investments	23,796	2,155	34,637	5,093
Capital structuring service fees	1,906		2,657	194
Dividend income	1,418		1,796	
Management fees	1,632	695	2,653	1,286
Other income	143	8	184	88
Total investment income from controlled affiliate company investments Total investment income	28,895 121,590		41,927 188,100	6,661 115,127
	121,000	5,111	100,100	110,127
EXPENSES:				
Interest and credit facility fees	23,110		31,698	12,882
Base management fees	11,682	7,496	20,138	14,994
Incentive management fees	14,973		23,117	15,537
Professional fees	3,454		5,958	3,705
Professional fees and other costs related to the acquisition of Allied Capital Corporation	12,534		16,323	
Administrative	2,378		3,609	2,096
Rent	1,341	577	2,094	1,156
Insurance	535		894	675
Depreciation	247	165	410	338
Directors fees	144		278	236
Other	965	684	1,811	1,251
Total expenses	71,363	27,085	106,330	52,870
NET INVESTMENT INCOME BEFORE INCOME TAXES	50,227	32,026	81,770	62,257
Income tax expense (benefit), including excise tax	686	78	524	109
NET INVESTMENT INCOME	49,541	31,948	81,246	62,148

REALIZED AND UNREALIZED GAINS (LOSSES) ON INVESTMENTS AND

FOREI	GN	CUI	RRE	ENCY	TRANSACTIONS:					
					and the second s					

(2,162)
(482)
68
(2,576)
1,888
11,272)
(6,926)
(18)
16,328)
18,904)
26,543
,
69.787
09,767
0.50
0.72
52,820
((

See accompanying notes to consolidated financial statements.

Table of Contents

ARES CAPITAL CORPORATION AND SUBSIDIARIES

CONSOLIDATED SCHEDULE OF INVESTMENTS

As of June 30, 2010 (unaudited)

(dollar amounts in thousands, except per unit data)

Company(1)	Industry	Investment	Interest(5)(10)	Acquisition Date	Amortized Cost	Fair Value	Fair Value Per Unit	Percentage of Net Assets
Financial	iliuusti y	Hivestillent	interest(5)(10)	Date	Cost	value	rei Unit	Assets
AGILE Fund I, LLC	Investment company	Member interest (0.05% interest)		4/1/2010	\$ 264	\$ 264	(16))
AllBridge Financial, LLC	Real estate finance company	Equity interest		4/1/2010	11,370	12,088	\$ 0.30(16	(i)
BB&T Capital Partners/Windsor Mezzanine Fund, LLC	Investment company	Member interest (9.90% interest)		4/1/2010	13,372	14,785	(16	9)
Callidus Capital Corporation	Asset manager and finance company	Senior subordinated loan (\$4,594 par due 8/2013)		4/1/2010	4,120	5,088)(16)
		Common stock (100 shares)		4/1/2010			\$	
Callidus Debt Partners CDO Fund I, Ltd.	Investment company	Class C notes (\$22,438 par due 12/2013)	2.13%	4/1/2010	1,568	1,777	\$ 0.08(16	(i)
		Class D notes (\$9,400 par due 12/2013)		4/1/2010			\$ (1	3)(16)
Callidus Debt Partners CLO Fund III, Ltd.	Investment company	Preferred stock (23,600,000 shares)	13.72%	4/1/2010	4,985	8,151	\$ 0.37(16	
Callidus Debt Partners CLO Fund IV, Ltd.	Investment company	Class D notes (\$3,000 par due 4/2020)	5.08% (Libor + 4.55%/Q)	4/1/2010	1,755	1,739	\$ 0.58(16	i)
		Subordinated notes (\$21,668 par due 4/2020)	1.80%	4/1/2010	7,591	9,935	\$ 0.46(16	9)
Callidus Debt Partners CLO Fund V, Ltd.	Investment company	Subordinated notes (\$13,062 par due 11/2020)	11.10%	4/1/2010	8,422	10,091	\$ 0.77(16))
Callidus Debt Partners CLO Fund	Investment company	Class D notes (\$9,635 par	6.53% (Libor + 6.00%/Q)	4/1/2010	4,484	4,243	\$ 0.44(16	(i)

VI, Ltd.		due 10/2021) Subordinated notes (\$33,659 par due 10/2021)	4.30%	4/1/2010	9,276	14,227	\$ 0.42(16)	
Callidus Debt Partners CLO Fund VII, Ltd.	Investment company	Subordinated notes (\$26,067 par due 1/2021)	18.16%	4/1/2010	10,517	14,516	\$ 0.56(16)	
Callidus MAPS CLO Fund I LLC	Investment company	Class E notes (\$17,000 par due 12/2017) Subordinated notes (\$17,000 par due 12/2017)	5.80% (Libor + 5.53%/Q) 14.84%	4/1/2010 4/1/2010	11,289 14,500	11,274 19,031	0.66(16) 0.47(16)	
			F-63					

Table of Contents

Company(1)	Industry	Investment	Interest(5)(10)	Acquisition Date	Amortized Cost	Fair Value]	Fair Value	ercentage of Net Assets
Callidus MAPS CLO Fund II, Ltd.	Investment company	Class D notes (\$7,700 par due 7/2022)	4.78% (Libor + 4.25%/Q)	4/1/2010	3,280	4,035	\$	0.52(16)	
		Subordinated notes (\$18,542 par due 7/2022)	8.40%	4/1/2010	8,608	12,298	\$	0.66(16)	
Carador PLC(6)(8)(9)	Investment company	Ordinary shares (7,110,525 shares)		12/15/2006	9,033	3,982	\$	0.56(16)	
Catterton Partners VI, L.P.	Investment partnership	Limited partnership interest (0.05% interest)		4/1/2010	1,589	1,716		(16)	
CIC Flex, LP(9)	Investment partnership	Limited partnership units (0.94 unit)		9/7/2007	47				
Ciena Capital LLC	Real estate secured small business lender	Senior secured revolving loan (\$319,031 par due 3/2011)		4/1/2010	78,971	77,183	\$	0.24(13)	
		Senior secured loan (\$4,969 par due 3/2011) Class B equity		4/1/2010 4/1/2010	5,041	4,969	\$	1.00(13)	
		interest Class B equity interest		4/1/2010					
		Class C equity interest		4/1/2010					
Commercial Credit Group, Inc.	Commercial equipment finance and leasing company	Senior subordinated loan (\$6,000 par due 6/2015)	15.00%	4/1/2010	5,988	6,000	\$	1.00	
	company	Senior subordinated loan (\$4,000 par due 6/2015)	15.00%	4/1/2010	3,992	4,000	\$	1.00	
		Senior subordinated loan (\$9,500 par due 6/2015)	15.00%	4/1/2010	9,521	9,500	\$	1.00	
Compass Group Diversified Holdings, LLC	Middle market business manager	Senior secured revolving	3.04% (Libor + 2.50%/Q)	4/1/2010	882	882	\$	1.00(16)	

		loan (\$882 par due 12/2012) Senior secured revolving loan (\$37 par due 12/2012) Senior secured revolving loan (\$51 par due 12/2012)	3.04% (Libor + 2.50%/Q) 4.75% (Base Rate + 1.50%/M)	4/1/2010 4/1/2010	37 51	37 51	1.00(16) 1.00(16)
Cortec Group Fund IV, L.P.	Investment partnership	Limited partnership interest (2.53% interest)		4/1/2010	3,407	3,363	(16)
Covestia Capital Partners, LP(9)	Investment partnership	Limited partnership interest (47.00% interest)		6/17/2008	1,059	1,021	(16)
			F-64				

Table of Contents

Company(1) Direct Capital Corporation	Industry Commercial equipment finance and leasing company	Investment Senior secured loan (\$8,175 par due 1/2014)	Interest(5)(10)	Acquisition Date 4/1/2010	Amortized Cost 8,919	Fair Value 9,097		ir Value er Unit 1.09(13)	Percentage of Net Assets
	1 7	Senior subordinated loan (\$36,632 par due 3/2013) Subordinated		4/1/2010 4/1/2010	1,190	1,017	\$	0.03(13)	
		loan (\$19,039 par due 3/2013) Common		4/1/2010			\$	(13)	
		stock (2,317,020 shares)		47172010			Þ		
Dryden XVIII Leveraged Loan 2007 Limited	Investment company	Class B notes (\$8,637 par due 10/2019)	5.03% (Libor + 4.50%/Q)	4/1/2010	3,627	3,579	\$	0.41(16)	
		Subordinated notes (\$38,686 par due 10/2019)	10.20%	4/1/2010	12,364	14,623	\$	0.38(16)	
Dynamic India Fund IV	Investment company	Equity Interest		4/1/2010	4,822	4,822		(16)	
eCentury Capital Partners, L.P.	Investment partnership	Limited partnership interest (25.00% interest)		4/1/2010					
Fidus Mezzanine Capital, L.P.	Investment partnership	Limited partnership interest (30.50% interest)		4/1/2010	9,206	10,518			
Financial Pacific Company	Commercial finance leasing company	Senior subordinated loan (\$20,255 par due 2/2012)	15.00% Cash, 2.00% PIK	4/1/2010	11,264	11,681	\$	0.60(4)(16)	
		Senior subordinated loan (\$20,252 par due 2/2012)	15.00% Cash, 2.00% PIK	4/1/2010	11,263	11,679	\$	0.60(4)(16)	
		Senior subordinated loan (\$18,640 par due 2/2012)	15.00% Cash, 2.00% PIK	4/1/2010	10,373	10,750	\$	0.60(4)(16)	
		Subordinated loan (\$10,025 par due 8/2012)	18.00% Cash, 2.00% PIK	4/1/2010			\$	(4)	
		Preferred stock (8,583 shares)		4/1/2010			\$		

		Preferred stock (424 shares) Preferred stock (450 shares) Common stock (12,711 shares)		4/1/2010 4/1/2010 4/1/2010			\$ \$ \$
Firstlight Financial Corporation(6)(9)	Investment company	Senior subordinated loan (\$73,440 par due 12/2016) Common stock (10,000 shares)	1.00% PIK	12/31/2006 12/31/2006	73,313	48,295	\$
		Common stock (30,000 shares)		12/31/2006	30,000		\$
HCI Equity, LLC	Investment company	Member interest (1.00% interest)		4/1/2010	808	913	(16)

Table of Contents

Company(1) Imperial Capital Group, LLC and Imperial Capital Private Opportunities, LP(9)	Industry Investment banking services	Investment Common units (2,526 units)	Interest(5)(10)	Acquisition Date 5/10/2007	Amortized Cost 3	Fair Value 4,561	\$ Pair Value Per Unit 1,805.62(16)	ercentage of Net Assets
opportunities, 22 (7)		Common units (315 units) Common		5/10/2007 5/10/2007	14,997	569 13,921	1,806.35(16) 1,805.58(16)	
		units (7,710 units) Limited partnership interest (80% interest)		5/10/2007	6,794	6,216	(16)	
Ivy Hill Asset Management, L.P.(7)	Investment manager	Member interest		6/15/2009	85,424	105,044	(16)	
Ivy Hill Middle Market Credit Fund, Ltd.(7)(8)(9)	Investment company	Subordinated notes (\$15,351 par	15.50%	11/20/2007	15,351	14,737	\$ 0.96(16)	
		due 11/2018) Class B deferrable interest notes (\$40,000 par due 11/2018)	6.25% (Libor + 6.00%/Q)	11/20/2007	40,000	37,600	\$ 0.94(16)	
Knightsbridge CLO 2007-1 Ltd.(7)	Investment company	Class E interest notes (\$20,350 par due 1/2022)	9.53% (Libor + 9.00%/Q)	3/24/2010	14,852	11,347	\$ 0.56(16)	
Knightsbridge CLO 2008-1 Ltd.(7)	Investment company	Class C interest notes (\$14,400 par due 6/2018)	8.03% (Libor + 7.50%/Q)	3/24/2010	14,400	14,400	\$ 1.00(16)	
		Class D interest notes (\$9,000 par due 6/2018)	9.03% (Libor + 8.50%/Q)	3/24/2010	9,000	9,000	\$ 1.00(16)	
		Class E interest notes (\$14,850 par due 6/2018)	5.53% (Libor + 5.00%/Q)	3/24/2010	13,596	9,954	\$ 0.67(16)	
Kodiak Fund LP	Investment partnership	Limited partnership interest (4.00% interest)		4/1/2010	941	962		
Novak Biddle Venture Partners III, L.P.	Investment partnership	Limited partnership interest (2.46% interest)		4/1/2010	697	685		
Pangaea CLO 2007-1 Ltd.	Investment company	Class D notes (\$15,000 par due 1/2021)	5.28% (Libor + 4.75%/Q)	4/1/2010	8,889	7,722	\$ 0.51(16)	

Partnership Capital Growth Fund I, LP(9)	Investment partnership	Limited partnership interest (25% interest)		6/16/2006	2,390	2,053	(16)	
Senior Secured Loan Fund LLC(7)	Investment partnership	Subordinated certificates (\$201,257 par due 12/2015)	15.94%	10/30/2009	190,535	202,800	\$ 1.01(16)	
Slate Equity LLC	Investment company	Member interest (0.40% interest)		4/1/2010	7	7	(16)	
SPP Mezzanine Funding II, L.P.	Investment partnership	Limited partnership interest (42.73% interest)		4/1/2010	5,904	5,649	(16)	
Trivergance Capital Partners, LP(9)	Investment partnership	Limited partnership interest (100% interest)		6/5/2008	2,625			
VSC Investors LLC(9)	Investment company	Membership interest (4.63% interest)		1/24/2008	805	652	(16)	
			F-66					

Table of Contents

Company(1) Webster Capital II, L.P.	Industry Investment partnership	Investment Limited partnership interest (3.33% interest)	Interest(5)(10)	Acquisition Date 4/1/2010	Cost 687	Fair Value 690	Fair Value Per Unit (16)	Percentage of Net Assets
					850,065	831,789		30.67%
Business Services 10th Street, LLC	Real estate holding company	Senior subordinated loan (\$22,781 par	8.93% Cash, 4.07% PIK	4/1/2010	22,781	22,781	\$ 1.00(4)(16)	
		due 11/2014) Member interest (10.00%		4/1/2010	594	596		
		Option (25,000 shares)		4/1/2010	25	35	\$ 1.40	
Avborne, Inc.	Aviation services	Common stock (27,500 shares)		4/1/2010	39	39	\$ 1.42(16)	
Aviation Properties Corporation	Aviation services	Common stock (100 shares)		4/1/2010			\$	
BenefitMall Holdings, Inc.	Insurance general agency to small businesses	Senior subordinated loan (\$40,326 par due 6/2014)	18.00%	4/1/2010	40,326	40,326		
		Common stock (39,274,290 shares) Warrants		4/1/2010 4/1/2010	53,510	57,647	\$ 1.47(16) \$	
Booz Allen Hamilton, Inc.	Strategy and technology consulting services	Senior subordinated loan (\$250 par due	13.00%	7/31/2008	221	250		
		7/2016) Senior subordinated loan (\$12,400 par	13.00%	7/31/2008	12,311	12,400	\$ 1.00(2)(16)	
		due 7/2016) Senior secured loan (\$737 par due 7/2015)	7.50% (Libor + 4.50%/Q)	7/31/2008	728	737	\$ 1.00(3)(14)	
CitiPostal Inc.	Document storage and management services	Senior secured revolving loan (\$691 par due 12/2013)	6.50% (Libor + 4.50%/M)	4/1/2010	691	691	\$ 1.00(14)(16	5)

		Senior secured revolving loan (\$1,250 par due 12/2013)	6.75% (Base Rate + 3.50%/Q)	4/1/2010	1,250	1,250	\$ 1.00(16)
		Senior secured loan (\$487 par due 12/2013)	11.00% Cash, 2.00% PIK	4/1/2010	487	487	\$ 1.00(4)(16)
		Senior secured loan (\$49,838 par due 12/2013)	11.00% Cash, 2.00% PIK	4/1/2010	49,838	49,838	\$ 1.00(2)(4)
		Senior subordinated loan (\$11,566 par due 12/2015)	16.00% PIK	4/1/2010	11,566	11,566	\$ 1.00(4)(16)
		Common stock (37,024 shares)		4/1/2010			\$
Cook Inlet Alternative Risk, LLC	Risk management services	Senior secured loan (\$40,000 par due 4/2013)		4/1/2010	25,124	25,114	\$ 0.63(13)(16)
		Senior secured loan (\$47,600 par due 4/2013)		4/1/2010	29,876	29,886	\$ 0.63(13)(16)
		Member interest (3.17% interest)		4/1/2010			
			F-67				

Table of Contents

Company(1)	Industry	Investment	Interest(5)(10)	Acquisition Date	Amortized Cost	Fair Value	r Value er Unit	Percentage of Net Assets
Coverall North America, Inc.	Commercial janitorial service	Senior secured loan (\$15,763 par	12.00%	4/1/2010	15,763	15,763	\$ 1.00(2)	1135013
	provider	due 7/2011) Senior secured loan (\$15,864 par	12.00%	4/1/2010	15,864	15,864	\$ 1.00(2)	
		due 7/2011) Senior subordinated loan (\$5,563 par due	15.00% Cash, 1.00% PIK	4/1/2010	5,563	5,563	\$ 1.00(4)(16)	
		7/2011) Common stock (763,333 shares)		4/1/2010	2,999	4,380	\$ 5.74(16)	
Digital VideoStream, LLC	Media post production company	Senior secured loan (\$262 par due 2/2012)	10.00% Cash, 1.00% PIK	4/1/2010	262	262	\$ 1.00(2)(4)	
		Senior secured loan (\$7 par due 2/2012)	10.00% Cash, 1.00% PIK	4/1/2010	7	7	\$ 0.94(2)(4)	
		Senior secured loan (\$10,817 par due 2/2012)	11.00% Cash, 1.00% PIK	4/1/2010	10,817	10,817	\$ 1.00(2)(4)	
		Convertible subordinated loan (\$5,271 par due 2/2016)	10.00% PIK	4/1/2010	5,706	5,271	\$ 1.00(4)(16)	
Diversified Mercury Communications, LLC	Business media consulting services	Senior secured loan (\$2,141 par due 3/2013)	8.00% (Base Rate + 4.50%/Q)	4/1/2010	1,945	1,707	\$ 0.85(14)(16)
Gordian Acquisition Corporation		Member interest (100% interest)		4/1/2010				
Impact Innovations Group, LLC	IT consulting and outsourcing services	Member interest (50.00% interest)		4/1/2010				
Investor Group Services, LLC(6)	Financial services	Limited liability company membership interest (10.00% interest)		6/22/2006		500		
Market Track Holdings, LLC	Business media consulting services company	Senior subordinated loan (\$24,337 par due 6/2014)	11.50% Cash, 4.40% PIK	4/1/2010	24,337	24,337	\$ 1.00(4)(16)	

Multi-Ad Services, Inc.	Marketing services and software provider	Senior secured loan (\$1,878 par due 11/2011) Member interest	11.25%	4/1/2010 4/1/2010	1,878	1,878	\$ 1.00(16)
		(10.50% interest) Preferred equity		4/1/2010	788	1,286	\$ 0.74(16)
MVL Group, Inc.	Marketing research provider	Senior secured loan (\$25,260 par due 7/2012)	12.00%	4/1/2010	25,260	25,260	\$ 1.00(16)
		Senior subordinated loan (\$36,894 par due 7/2012)	12.00% Cash, 2.50% PIK	4/1/2010	35,669	36,073	\$ 0.98(4)(16)
		Senior subordinated loan (\$144 par due 7/2012)	10.00%	4/1/2010			\$
		Common stock (554,091		4/1/2010			\$
		shares) Common stock (6,625 shares)		4/1/2010			\$

Company(1) PC Helps Support, LLC	Industry Technology support provider	Investment Senior secured loan (\$7,390 par due 12/2013) Senior subordinated loan (\$24,150 par due 12/2013)	Interest(5)(10) 3.60% (Libor + 3.25%/M) 12.76%	Acquisition Date 4/1/2010 4/1/2010	Amortized Cost 7,390 24,150	Fair Value 7,316 24,150		Percentage of Net Assets
Penn Detroit Diesel Allison, LLC	Distributor of engines, transmissions and parts	Member interest (87.60% interest)		4/1/2010	20,069	17,200	(16)	
Pillar Holdings LLC and PHL Holding Co.(6)	Mortgage services	Senior secured loan (\$1,875 par due 5/2014)	14.50%	7/31/2008	1,875	1,875	\$ 1.00(16)	
		Senior secured loan (\$5,500 par due 5/2014)	14.50%	7/31/2008	5,500	5,500	\$ 1.00(2)(16	<u>(</u>)
		Senior secured loan (\$15,144 par due 11/2013)	5.93% (Libor + 5.50%/B)	11/20/2007	15,144	15,144	\$ 1.00(2)	
		Senior secured loan (\$9,452 par due 11/2013)	5.93% (Libor + 5.50%/B)	11/20/2007	9,452	9,452		
		Common stock (84.78 shares)		11/20/2007	3,768	9,193	\$ 108,433.59(16)	
Primis Marketing Group, Inc. and Primis Holdings, LLC(6)	Database marketing services	Senior subordinated loan (\$10,222 par due 2/2013)		8/24/2006	10,222	102	\$ 0.01(13)(1	.6)
		Preferred units (4,000 units)		8/24/2006	3,600		\$	
		Common units (4,000,000 units)		8/24/2006	400		\$	
Prommis Solutions, LLC, E-Default Services, LLC, Statewide Tax and Title Services, LLC & Statewide Publishing Services, LLC (formerly known as MR Processing Holding Corp.)	Bankruptcy and foreclosure processing services	Senior subordinated loan (\$16,704 par due 2/2014)	11.50% Cash, 2.00% PIK	2/8/2007	16,704	16,704	\$ 1.00(4)(16	5)
- •		Senior subordinated loan (\$26,897 par	11.50% Cash, 2.00% PIK	2/8/2007	26,897	26,897	\$ 1.00(2)(4)	(16)

		due 2/2014) Preferred units (30,000 units)		4/11/2006	3,000	7,000	\$ 5.83(16)
Promo Works, LLC	Provider of in-store sampling programs	Senior secured loan (\$20,739 par due 12/2012)	12.00% Cash, 6.00% PIK	4/1/2010	7,940	11,720	\$ 0.57(4)(16)
R2 Acquisition Corp.	Marketing services	Common stock (250,000 shares)		5/29/2007	250	250	\$ 1.00(16)
Stag-Parkway, Inc.	Recreation vehicle parts distributor	Senior subordinated loan (\$19,044 par due 7/2012) Common stock (25,000 shares)	10.00%	4/1/2010 4/1/2010	19,044 17,767	19,044	1.00 890.16(16)
			F-69)			

Company(1) Summit Business Media, LLC	Industry Business media consulting services	Investment Junior secured loan (\$11,930 par due 7/2014)	Interest(5)(10)	Acquisition Date 8/3/2007	Amortized Cost 10,276	Fair Value 596	P	ir Value er Unit 0.05(3)(13)	Percentage of Net Assets
Summit Energy Services, Inc.	Provider of energy management and procurement services	Common stock (30,356 shares)		4/1/2010	184	184		6.06	
		Common stock (385,626 shares)		4/1/2010	2,336	2,343	\$	6.08	
Tradesmen International, Inc.	Construction labor support	Senior subordinated loan (\$20,000 par due 12/2014)	10.00%	4/1/2010	14,048	17,405	\$	0.87(16)	
		Warrants		4/1/2010			\$		
VSS-Tranzact Holdings, LLC(6)	Management consulting services	Common membership interest (8.51% interest)		10/26/2007	10,204	6,483			
Trover Solutions, Inc.	Healthcare collections services	Senior subordinated loan (\$52,829 par due 11/2012)	10.50% Cash, 1.50% PIK	4/1/2010	52,828	52,829	\$	1.00(4)(16)	
Venturehouse-Cibernet Investors, LLC	Financial settlement services for intercarrier wireless roaming	Equity interest		4/1/2010					
					679,273	676,252			24.93%
Healthcare-Services									
Air Medical Group Holdings LLC	Air ambulance services	Senior secured revolving loan (\$3,000 par due 3/2011)	2.48% (Libor + 2.00%/Q)	4/1/2010	2,955	2,940	\$	0.98(16)	
		Senior secured revolving loan (\$1,785 par due 3/2011)	4.25% (Base Rate + 1.00%/Q)	4/1/2010	1,758	1,749	\$	0.98(16)	
		Preferred stock		4/1/2010	15,107	19,076	\$	7.68(16)	
		Preferred stock		4/1/2010	3,098	3,912	\$	7.68(16)	
		Stock		4/1/2010			\$		

		Common stock					
Axium Healthcare Pharmacy, Inc.	Specialty pharmacy services	Senior subordinated loan (\$3,224 par due 3/2015)	8.00% PIK	4/1/2010	2,956	3,063	\$ 0.95(4)
CT Technologies Intermediate Holdings, Inc. and CT Technologies Holdings, LLC(6)	Healthcare analysis services	Preferred stock (7,427 shares)	14.00% PIK	6/15/2007	8,763	7,887	\$ 1,061.91(4)(16)
Holdings, EEC(0)		Common stock (9,679 shares)		6/15/2007	4,000	7,997	\$ 826.22(16)
		Common stock (1,546 shares)		6/15/2007		1,227	\$ 793.65(16)
DSI Renal, Inc.	Dialysis provider	Senior secured loan (\$9,462 par due 3/2013)	9.00% (Libor + 7.00%/M)	4/4/2006	8,957	9,462	\$ 1.00(14)(16)
		Senior subordinated loan (\$65,430 par	6.00% Cash, 11.00% PIK	4/4/2006	64,942	64,769	\$ 0.99(4)(16)
		due 4/2014) Common units (19,726 units)		4/4/2006	19,684	22,554	\$ 1,143.36(16)
			F-70				

Company(1)	Industry	Investment	Interest(5)(10)	Acquisition Date	Amortized Cost	Fair Value	Fair Value Per Unit	Percentage of Net Assets
GG Merger Sub I, Inc.	Drug testing services	Senior secured loan (\$11,330 par due 12/2014) Senior secured loan (\$12,000 par due 12/2014)	4.54% (Libor + 4.00%/Q) 4.54% (Libor + 4.00%/Q)	12/14/2007 12/14/2007	10,900		\$ 0.95(2)	
HCP Acquisition Holdings, LLC(7)	Healthcare compliance advisory services	Class A units (10,044,176 units)		6/26/2008	10,044	4,894	\$ 0.49(16)	
Heartland Dental Care, Inc.	Dental services	Senior subordinated loan (\$27,717 par due 7/2014)	14.25%	7/31/2008	27,717	27,717	\$ 1.00(16)	
Magnacare Holdings, Inc., Magnacare Administrative Services, LLC, and Magnacare, LLC	Healthcare professional provider	Senior secured loan (\$4,335 par due 1/2012)	7.50% (Libor + 5.50%/M)	2/26/2010	4,292	4,335	\$ 1.00(3)(14)(16)
Magnacare, LLC		Senior subordinated loan (\$54,000 par due 3/2015)	15.00% (Libor + 10.00% Cash, 3.00%PIK/Q)	3/26/2010	54,000	54,000	\$ 1.00(4)(14)(6)
MWD Acquisition Sub, Inc.	Dental services	Junior secured loan (\$5,000 par due 5/2013)	6.60% (Libor + 6.25%/M)	5/3/2007	5,000	4,700	\$ 0.94(3)	
MPBP Holdings, Inc., Cohr Holdings, Inc. and MPBP Acquisition Co., Inc.	Healthcare equipment services	Junior secured loan (\$19,425 par due 1/2014)		1/31/2007	19,425	971	\$ 0.05(13)(1	6)
requisitor con, and		Junior secured loan (\$11,655 par due 1/2014)		1/31/2007	11,655	583)(16)
		Common stock (50,000 shares)		1/31/2007	5,000		\$	
NS Merger Sub, Inc. and NS Holdings, Inc.	Healthcare technology provider	Senior subordinated loan (\$50,579 par due 6/2017)	13.50%	6/21/2010	50,579	50,579	` '	
		Common stock (2,500,000 shares)		6/21/2010	2,500	2,500	\$ 1.00(16)	
OnCURE Medical Corp.	Radiation oncology care provider	Common stock (857,143 shares)		8/18/2006	3,000	2,218	\$ 2.59(16)	

Passport Health Communications, Inc., Passport Holding Corp. and Prism Holding Corp.	Healthcare technology provider	Senior secured loan (\$11,487 par due 5/2014)	10.50% (Libor + 7.50%/B)	5/9/2008	11,487	11,487	\$ 1.00(2)(14)
·		Senior secured loan (\$10,604 par due 5/2014)	10.50% (Libor + 7.50%/B)	5/9/2008	10,604	10,604	\$ 1.00(3)(14)
		Series A preferred stock (1,594,457 shares)		7/30/2008	9,900	9,900	\$ 6.21(16)
		Common stock (16,106 shares)		7/30/2008	100	100	\$ 6.21(16)
			F-71				

Company(1)	Industry	Investment	Interest(5)(10)	Acquisition Date	Amortized Cost	Fair Value	Fair Value Per Unit	Percentage of Net Assets
PG Mergersub, Inc.	Provider of patient surveys, management reports and national databases for the integrated healthcare delivery system	Senior subordinated loan (\$4,000 par due 3/2016)	12.50%	3/12/2008	3,943	4,000	\$ 1.00(16)	
	·	Common stock (16,667 shares) Preferred stock (333 shares)		3/12/2008	333	333		
Reed Group, Ltd.	Medical disability management services provider and publisher	Senior secured revolving loan (\$1,088 par due 12/2013) Senior		4/1/2010 4/1/2010	1,097 9,129	1,044		
		secured loan (\$10,755 par due 12/2013) Senior subordinated loan (\$19,625 par		4/1/2010	15,918	14,915		
		due 12/2013) Equity interest		4/1/2010	203		\$	
Regency Healthcare Group, LLC	Hospice provider	Preferred member interest (6.10% interest)		4/1/2010	2,007	1,878	\$ 1.44(16)	
Soteria Imaging Services, LLC	Outpatient medical imaging	Junior secured loan (\$1,750 par	14.50%	4/1/2010	1,707	1,676	\$ 0.96(16)	
	provider	due 11/2010) Junior secured loan (\$2,500 par due 11/2010)	12.50%	4/1/2010	2,439	2,394	\$ 0.96(16)	
		Preferred member interest (6.31% interest)		4/1/2010			\$	
U.S. Renal Care, Inc.		Senior subordinated loan (\$20,030 par due 5/2017)	11.25% Cash, 2.00% PIK	5/24/2010	20,030	20,030	\$ 1.00(4)(16)
Univita Health, Inc.	Outsourced services	Senior subordinated	12.00% Cash, 3.00% PIK	12/22/2009	20,776	20,776	\$ 1.00(4)(16)

	provider	loan (\$20,776 par due 12/2014)					
VOTC Acquisition Corp.	Radiation oncology care provider	Senior secured loan (\$7,503 par due 7/2012)	11.00% Cash, 2.00% PIK	6/30/2008	7,503	7,503	\$ 1.00(4)(16)
		Preferred stock (3,888,222 shares)		7/14/2008	8,749	7,511	\$ 1.93

F-72

473,966

443,940

16.37%

Company(1) Restaurants	Industry	Investment	Interest(5)(10)	Acquisition Date	Amortized Cost	Fair Value	Fair Value Per Unit	Percentage of Net Assets
ADF Capital, Inc. & ADF Restaurant Group, LLC	Restaurant owner and operator	Senior secured revolving loan (\$2,010 par due	6.50% (Libor + 3.50%/Q)	11/27/2006	2,010	2,010	\$ 1.00(14)(16)	
		Senior secured revolving loan (\$233 par due	6.50% (Base Rate + 2.50%/Q)	11/27/2006	233	233	\$ 1.00(14)(16)	
		Senior secured loan (\$23,399 par due 11/2013)	12.50% (Libor + 6.50%/Q)	11/27/2006	23,405	23,399	\$ 1.00(2)(14)	
		Senior secured loan (\$10,967 par due 11/2013)	12.50% (Libor + 6.50%/Q)	11/27/2006	10,967	10,967	\$ 1.00(3)(14)	
		Promissory note (\$13,105 par due 11/2016)	12.00% PIK	6/1/2006	13,093	13,093	\$ 99.91(4)(16)	
		Warrants to purchase up to 0.61 shares		6/1/2006		665	\$ 665,000.00(16)	
Encanto Restaurants, Inc.(8)	Restaurant owner and operator	Junior secured loan (\$20,997 par due 8/2013)	11.00%	8/16/2006	20,997	19,947	\$ 0.95(2)	
		Junior secured loan (\$3,999 par due 8/2013)	11.00%	8/16/2006	3,999	3,799	\$ 0.95(3)	
Hot Light Brands, Inc.	Real estate holding company	Senior secured loan (\$28,662 par due 2/2011)		4/1/2010	6,144	6,119	\$ 0.22(13)(16)	
		Common stock (93,500 shares)		4/1/2010			\$	
Huddle House, Inc.	Restaurant franchisor	Senior subordinated loan (\$19,992 par	12.00% Cash, 3.00% PIK	4/1/2010	19,740	18,069	\$ 0.90(4)(16)	
		due 12/2015) Common stock (358,428 shares)		4/1/2010			\$	
OTG Management, Inc.	Airport restaurant operator	Junior secured loan (\$5,016 par	16.00% (Libor + 13.00%/M), 14.00% Cash, 2.00%	6/19/2008	5,016	5,016	\$ 1.00(4)(14)(16)
		due 6/2013) Junior secured loan (\$41,178 par	PIK 20.50% (Libor + 17.50%/M), 14.00% Cash, 6.50%	6/19/2008	41,213	41,178	\$ 1.00(4)(14)(16)

		due 6/2013) Warrants to purchase up to 100,857 shares of common stock Warrants to purchase up to 9 shares of common stock	PIK		100	4,415	\$	43.77(16)
PMI Holdings, Inc.	Restaurant owner and operator	Senior secured revolving loan (\$875 par due 5/2015) Senior	10.00% (Libor + 8.00%/B)	5/5/2010 5/5/2010	9,973	9,973		1.00(14)(16) 1.00(2)(14)
		secured loan (\$9,973 par due 5/2015)	(Libor + 800%/B)	3/3/2010	5,513	,,,,,	Ψ	1.00(2)(11)
		Senior secured loan (\$9,973 par due 5/2015)	10.00% (Libor + 800%/B)	5/5/2010	9,973	9,973	\$	1.00(3)(14)
		Senior secured loan (\$2 par due 5/2015)	10.25% (Base Rate + 7.00%/M)	5/5/2010	2	2	\$	1.00(2)
		Senior secured loan (\$2 par due 5/2015)	10.25% (Base Rate + 7.00%/M)	5/5/2010	2	2	\$	1.00(3)

Company(1) S.B. Restaurant Company	Industry Restaurant owner and operator	Investment Senior secured loan (\$38,327 par due 4/2011) Preferred stock (46,690 shares) Warrants	Interest(5)(10) 11.75%	Acquisition Date 4/1/2010 4/1/2010	Amortized Cost 28,546	Fair Value 33,747	Value • Unit 0.88(16)	Percentage of Net Assets
Vistar Corporation and Wellspring Distribution Corp.	Food service distributor	Senior subordinated loan (\$31,625 par due 5/2015) Senior subordinated	13.50%	5/23/2008 5/23/2008	31,625	30,676 29,100	0.97(16)	
		loan (\$30,000 par due 5/2015) Class A non-voting common stock (1,366,120 shares)		5/23/2008	7,500	4,500	\$ 3.29(16)	
		shares)			265,413	267,758		9.87 %
Education								
Campus Management Corp. and Campus Management Acquisition Corp.(6)	Education software developer	Senior secured loan (\$3,306 par due 8/2013)	10.00% Cash, 3.00% PIK	2/8/2008	3,306	3,306	\$ 1.00(4)(15)(16)	
Acquisition Corp.(0)		Senior secured loan (\$30,731 par	10.00% Cash, 3.00% PIK	2/8/2008	30,731	30,731	\$ 1.00(2)(4)(15)(16	6)
		due 8/2013) Senior secured loan (\$9,098 par	10.00% Cash, 3.00% PIK	2/8/2008	9,098	9,098	\$ 1.00(4)(15)(16)	
		due 8/2013) Preferred stock (493,147 shares)	8.00% PIK	2/8/2008	9,949	18,005	\$ 36.51(4)(16)	
Community Education Centers, Inc.	Offender re-entry and in-prison treatment services provider	Senior subordinated loan (\$38,096 par due 11/2013)		4/1/2010	35,203	35,810	\$ 0.94(13)(16)	
eInstruction Corporation	Provider of student response	Junior secured loan (\$17,000 par	7.85% (Libor + 7.50%/M)	4/1/2010	14,563	14,960	\$ 0.88(16)	
	systems	due 7/2014) Senior subordinated loan (\$21,487 par	16.00% PIK	4/1/2010	19,486	19,983	\$ 0.93(4)(16)	

		due 1/2015) Common stock (2,406 shares)		4/1/2010	926	1,256	\$ 522.03(16)
ELC Acquisition Corporation	Developer, manufacturer and retailer of educational products	Senior secured loan (\$161 par due 11/2012)	3.60% (Libor + 3.25%/M)	11/30/2006	161	161	\$ 1.00(3)
	•	Junior secured loan (\$8,333 par due 11/2013)	7.35% (Libor + 7.00%/M)	11/30/2006	8,333	8,333	\$ 1.00(3)
Instituto de Banca y Comercio, Inc. & Leeds IV Advisors, Inc.(8)	Private school operator	Series C preferred stock (1,994,644		6/7/2010	547	2,586	\$ 1.30(16)
		shares) Series C preferred stock (517,942 shares)		6/7/2010	142	672	\$ 1.30(16)
		Common stock (16 shares)		6/7/2010			\$ (16)
		Common stock (4 shares)		6/7/2010			\$ (16)
			F	-74			

Table of Contents

Company(1)	Industry	Investment	Interest(5)(10)	Acquisition Date	Amortized Cost	Fair Value]	P Fair Value Per Unit	Percentage of Net Assets
JTC Education Holdings, Inc.	Postsecondary school operator	Senior secured loan (\$20,250 par due 12/2014)	12.50% (Libor + 9.50%/M)	12/31/2009	20,250	20,250	\$	1.00(14)(16)	1133043
		Senior secured loan (\$11,000 par due 12/2014)	12.50% (Libor + 9.50%/M)	12/31/2009	11,000	11,000	\$	1.00(3)(14)(16)	
R3 Education, Inc. (formerly known as Equinox EIC Partners, LLC and MUA Management Company) and EIC Acquisitions Corp.(8)	Medical school operator	Senior secured loan (\$7,275 par due 4/2013)	9.00% (Libor + 6.00%/M)	4/3/2007	7,275	10,802	\$	1.48(3)(14)	
		Senior secured loan (\$10,113 par due 4/2013)	9.00% (Libor + 6.00%/Q)	9/21/2007	10,113	15,016	\$	1.48(14)(16)	
		Senior secured loan (\$4,000 par due 4/2013)	9.00% (Libor + 6.00%/Q)	9/21/2007	4,000	5,939	\$	1.48(3)(14)(16)	
		Senior secured loan (\$5,371 par due 4/2013)	13.00% PIK	12/8/2009	1,742	7,975	\$	1.48(4)(16)	
		Preferred stock (8,800 shares)		7/30/2008	2,200	1,100		125.00(16)	
		Warrants to purchase up to 27,890 shares Common		12/8/2009 9/21/2007	15,800	20,196	\$	(16)	
		membership interest (26.27% interest)							
					204,825	237,179			8.74%
Beverage, Food and Tobacco									
Apple & Eve, LLC and US Juice Partners, LLC(6)	Juice manufacturer	Senior secured loan (\$14,242 par due 10/2013)	12.00% (Libor + 9.00%/M)	10/5/2007	14,242	14,242	\$	1.00(14)(16)	
		Senior secured loan (\$14,985 par due 10/2013)	12.00% (Libor + 9.00%/M)	10/5/2007	14,985	14,985	\$	1.00(3)(14)(16)	
		Senior units (50,000 units)		10/5/2007	5,000	5,500	\$	110.00	
Border Foods, Inc.	Mexican ingredient and food product manufacturer	Senior secured loan (\$4,250 par due 3/2012)	9.00% (Base Rate + 4.00%/M)	4/1/2010	4,250	4,250	\$	1.00(3)(14)	

		Senior secured loan (\$29,876 par due 3/2012)	13.50%	4/1/2010	29,876	29,876	\$ 1.00(16)	
		Preferred stock (100,000		4/1/2010	21,346	21,808	\$ 218.08(16)	
		shares) Common stock (148,838		4/1/2010	13,472	5,942	\$ 39.92(16)	
		shares) Common stock (87,707		4/1/2010		3,502	\$ 39.92(16)	
		shares) Common stock (23,922 shares)		4/1/2010		955	\$ 39.92(16)	
Bumble Bee Foods, LLC and BB Co-Invest LP	Canned seafood manufacturer	Common stock (4,000 shares)		11/18/2008	4,000	8,480	\$ 2,120.00(16)	
			F-	75				

Company(1)	Industry	Investment	Interest(5)(10)	Acquisition Date	Amortized Cost	Fair Value	Fair Value Per Unit	Percentage of Net Assets
Charter Baking Company, Inc.	Baked goods manufacturer	Senior subordinated loan (\$6,272 par due 2/2013) Preferred stock (6,258 shares)	13.00% PIK	2/6/2008 9/1/2006	6,272	6,272	\$ 1.00(4)(10	
Distant Lands Trading Co.	Provider of premium coffee and coffee beans	Senior secured revolving loan (\$10,000 par due 11/2011)	8.25% (Base Rate + 5.00%/Q)	4/1/2010	9,829	9,500	\$ 0.95(16)	
		Senior secured loan (\$43,581 par due 11/2011)	13.00%	4/1/2010	42,831	41,402	\$ 0.95(16)	
		Common stock (1,294 shares)		4/1/2010	980	353	\$ 272.80(16)	
		Common stock (2,157 shares)		4/1/2010		588	\$ 272.60(16)	
Hot Stuff Foods, LLC	Food service to convenience stores	Senior secured loan (\$38,377 par due 2/2012)	3.85% (Libor + 3.50%/M)	4/1/2010	38,377	38,377	\$ 1.00(16)	
		Junior secured loan (\$31,320 par due 8/2012)		4/1/2010	24,581	25,423	\$ 0.81(13)(16)
		Senior subordinated loan (\$31,532 par		4/1/2010			\$ (13)	
		due 2/2013) Subordinated loan (\$20,841 par		4/1/2010			\$ (13)	
		due 2/2013) Common stock (25,001 shares)		4/1/2010			\$	
		Common stock (1,122,452 shares)		4/1/2010			\$	
		,			232,541	233,180		8.60%
Consumer Products-Durable								
Bushnell, Inc.	Sports optics manufacturer	Senior subordinated loan (\$41,325 par due 2/2014)	6.79% (Libor + 6.50%/Q)	4/1/2010	29,493	28,928	\$ 0.70(16)	

Carlisle Wide Plank Floors, Inc.	Hardwood floor manufacturer	Senior secured loan (\$1,675 par due 6/2011) Member interest (3.80% interest) Common stock (345,056 shares)	12.00% Cash, 2.00% PIK	4/1/2010 4/1/2010 4/1/2010	1,538	1,508	\$ 0.90(4)(16)	
Direct Buy Holdings, Inc. and Direct Buy Investors, LP(6)	Membership-based buying club franchisor and operator	Senior secured loan (\$2,121 par due 11/2012) Senior subordinated loan (\$79,999 par	7.75% (Libor + 6.00%/M) 12.00% Cash, 4.00% PIK	12/14/2007 4/1/2010	2,064 75,723	2,015 75,999		
		due 5/2013) Limited partnership interest Partnership		4/1/2010 11/30/2007	3,112 10,000	3,054 4,000	(16)	
		interests (19.31% interest)	F-76	11/30/2007	10,000	4,000	(10)	

Company(1)	Industry	Investment	Interest(5)(10)	Acquisition Date	Cost	Fair Value	Fair Value Per Unit	Percentage of Net Assets
The Step2 Company, LLC	Manufacturer of plastic childrens and home products	Senior secured loan (\$94,359 par due 4/2012) Common equity	12.00% Cash, 1.00% PIK	4/1/2010 4/1/2010	89,307	85,856	\$ 0.91(4)(16)
		interest Preferred equity interest		4/1/2010	24		\$ (16)	
					211,261	201,360		7.42%
Consumer Products-Non-durable								
Blacksmith Brands Holdings, Inc. and Blacksmith Brands, Inc.	Consumer products and personal care manufacturer	Senior secured loan (\$22,229 par due 12/2014)	12.50% (Base Rate + 8.50%/Q)	10/23/2009	22,229	22,229	\$ 1.00(14)(1	6)
Gilchrist & Soames, Inc.	Personal care manufacturer	Senior subordinated loan (\$23,519 par due 10/2013)	13.44%	4/1/2010	22,632	22,814	\$ 0.97(16)	
Ideal Snacks Corporation	Snacks manufacturer	Senior secured revolving loan (\$1,053 par due 6/2011)	8.50% (Base Rate + 4.00%/M)	4/1/2010	1,053	1,000	\$ 0.95(14)(1	6)
Insight Pharmaceuticals Corporation	Marketer of OTC pharmaceuticals	Senior subordinated loan (\$54,994 par	13.00% Cash, 2.00% PIK	4/1/2010	54,994	54,994	\$ 1.00(4)(16)
		due 9/2012) Common stock (155,000 shares)		4/1/2010	12,070	10,244	\$ 66.09(16)	
Making Memories Wholesale, Inc.(7)	Scrapbooking branded products manufacturer	Senior secured loan (\$9,625 par due 8/2014)	10.00% (Base Rate + 5.50%/Q)	8/21/2009	7,670	9,625	\$ 1.00(14)(1	6)
	manuracturer	Senior secured loan (\$5,334 par due 8/2014)	7.50% Cash, 7.50% PIK	8/21/2009	4,137	267	\$ 0.05(4)(16)
		Senior secured revolving loan (\$500 par due	10.00% (Libor + 6.50%/Q)	8/21/2009	500	500	\$ 1.00(14)(1	6)
		8/2014) Common stock (100 shares)		8/21/2009			\$	

The Thymes, LLC(7)	Cosmetic products manufacturer	Preferred stock (6,283 shares) Common stock (5,400 shares)	8.00% PIK	6/21/2007	7,061	6,355	\$ 1,011.53(4)	
Woodstream Corporation	Pet products manufacturer	Senior subordinated loan (\$4,743 par due 2/2015)	12.00%	1/22/2010	4,307	4,411	\$ 0.93(16)	
		Senior subordinated loan (\$50,257 par due 2/2015)	12.00%	1/22/2010	43,243	46,739	0.93(16)	
		Common units (4,254 units)		1/22/2010	1,222	2,310	\$ 543.03(16)	
					181,118	181,488		6.69%

Company(1) Services-Other	Industry	Investment	Interest(5)(10)	Acquisition Date	Amortized Cost	Fair Value	Fair Value Per Unit	Percentage of Net Assets
Diversified Collection Services, Inc.	Collections and default prevention services	Senior secured loan (\$7,000 par due 3/2012) Senior	7.50% (Libor + 5.50%/Q)	4/1/2010 4/1/2010	7,000 36,000	7,000		
		secured loan (\$36,000 par due 9/2012) Preferred	(Libor + 11.75%/Q)	5/18/2006	169	279	\$ 18.69(16)	
		stock (14,927 shares) Common stock		2/2/2005	295	552	\$ 4.84(16)	
		(114,004 shares) Common stock (478,816 shares)		4/1/2010	1,478	1,645	\$ 3.44(16)	
Driven Brands, Inc.	Franchisor of car care services	Senior secured loan (\$3,982 par	7.00% (Base Rate + 3.75%/M)	4/1/2010	3,866	3,982	\$ 1.00(3)	
		due 10/2014) Common stock (3,772,098 shares)		4/1/2010	4,939	5,250	\$ 1.39	
Growing Family, Inc. and GFH Holdings, LLC(6)	Photography services	Senior secured revolving loan (\$133 par due	9.00% (Libor + 6.00%/Q)	3/16/2007	131	59	\$ 0.44(14)(16)	
		8/2011) Senior secured revolving loan (\$2,252 par due	9.00% (Libor + 6.00%/Q)	3/16/2007	2,231	1,007	\$ 0.44(14)(16)	
		8/2011) Senior secured loan (\$6,498 par	9.00% (Libor + 6.00%/Q)	3/16/2007	6,471	2,901	\$ 0.45(14)(16)	
		due 3/2013) Senior secured loan (\$383 par	9.00% (Libor + 6.00%/Q)	3/16/2007	359	161	\$ 0.42(14)(16)	
		due 3/2013) Preferred stock (8,750 shares)		3/16/2007			\$	
		Common stock (552,430 shares)		3/16/2007	872		\$	
		Warrants to purchase up to 11,313,678 Class B units		3/16/2007			\$	
				8/23/2006	7,286	7,286	\$ 1.00(3)	

NPA Acquisition, LLC	Powersport vehicle auction operator	Junior secured loan (\$7,286 par due 2/2013) Common units (1,709 units)	7.10% (Libor + 6.75%/M)	8/23/2006	1,000	3,000	\$ 1,755.41
PODS Funding Corp.	Storage and warehousing	Senior subordinated loan (\$25,125 par due 6/2015) Senior subordinated loan (\$6,500 par due 12/2015)	15.00% 16.64% PIK	12/23/2009	25,125 5,150	25,125 5,980	1.00(16) 0.92(4)(16)
United Road Towing, Inc.	Towing company	Junior secured loan (\$18,729 par due 1/2014) Warrants	16.25% (Libor + 8.25%/Q), 14.75% Cash, 1.50% PIK	4/1/2010 4/1/2010	18,464	18,729	\$ 1.00(4)(14)(16)

Web Services Company, LLC Laundry service and equipment provider Senior (\$4,913 par due 8/2014) 7.00% (Base of 15/2009) 6/15/2009 of 4,660 of 4,913 service and equipment provider 4,913 par due 8/2014) Senior subordinated loan 11.50% Cash, 2.50% of 8/29/2008 8/29/2008 of 13,392	1.00(3) 1.00(4)(16) 1.00(2)(4)(16)	
Senior 11.50% Cash, 2.50% 8/29/2008 13,392 13,392 \$ subordinated PIK loan		
(\$13,392 par	1.00(2)(4)(16)	
due 8/2016) Senior 11.50% Cash, 2.50% 8/29/2008 26,129 \$ subordinated PIK loan (\$26,129 par due 8/2016)		
165,017 163,390		6.02%
Retail		
Apogee Retail, LLC For-profit thrift retailer secured loan (Libor + 5.25%/M) (\$25,978 par due 3/2012)	0.98(2)	
Senior 5.60% 3/27/2007 11,362 11,140 \$ secured loan (Libor + 5.25%/M) (\$11,367 par due 3/2012)	0.98(3)	
Senior 5.60% 3/27/2007 2,954 2,895 \$ secured loan (Libor + 5.25%/M) (\$2,954 par due 3/2012)	0.98(2)	
Senior 12.00% Cash, 4.00% 5/28/2008 3,352 3,352 \$ secured loan (\$3,352 par due 9/2012)	1.00(4)(16)	
Senior 12.00% Cash, 4.00% 5/28/2008 11,293 \$ secured loan (\$11,293 par due 9/2012)	1.00(4)(16)	
Fulton Holding Corp Airport Senior 12.50% 5/28/2010 40,000 \$ and FHC restaurant secured loan Holdings, LLC operator (\$40,000 par due 5/2016)	1.00(2)	
	100.00(16)	
Savers, Inc. and SAI For-profit Common 8/8/2006 4,500 6,520 \$ Acquisition thrift retailer stock Corporation (1,170,182 shares)	5.57(16)	
F-79		

Company(1)	Industry	Investment	Interest(5)(10)	Acquisition Date	Amortized Cost	Fair Value		air Value Per Unit	Percentage of Net Assets
	Personalized	Senior	6.50% (Base	9/28/2006	29	28		0.95(3)(4)(14)	1133013
	gifts retailer	secured loan	Rate + 2.25%), 5.50%	912012000	29	26	φ	0.93(3)(4)(14)	
and TRM Holdings	girts retailer	(\$30 par due	Cash, 1.00% PIK						
Corporation		9/2012)							
		Senior	6.50% (Base	9/28/2006	3,623	3,445	\$	0.95(3)(4)(14)	
		secured loan	Rate + 2.25%), 5.50%						
		(\$3,626 par due 9/2012)	Cash, 1.00% PIK						
		Senior	6.50% (Base	9/28/2006	210	200	\$	0.95(4)(14)(16)	
		secured loan	Rate + 2.25%), 5.50%						
		(\$210 par due 9/2012)	Cash, 1.00% PIK						
		Senior	6.50% (Base	9/28/2006	54	51	\$	0.95(3)(4)(14)(1	6)
		secured loan	Rate + 2.25%), 5.50%						•
		(\$54 par due 9/2012)	Cash, 1.00% PIK						
		Senior	6.50% (Base	9/28/2006	28,379	26,982	\$	0.95(4)(14)(16)	
		secured loan	Rate + 2.25%), 5.50%		ŕ				
		(\$28,402 par	Cash, 1.00% PIK						
		due 9/2012)	,						
		Senior	6.50% (Base	9/28/2006	7,297	6,938	\$	0.95(3)(4)(14)(1	6)
		secured loan	Rate + 2.25%), 5.50%		.,	-,	-	*****(*)(*)(*)(*	~,
		(\$7,303 par	Cash, 1.00% PIK						
		due 9/2012)	Cush, 1.00 /c 1 111						
		Preferred		3/19/2009		497	\$	6,795.19(16)	
		stock (73		3/17/2007		771	Ψ	0,775.17(10)	
		shares)							
		Preferred		9/28/2006	1,800	543	¢	6,787.50(16)	
		stock (80		912012000	1,000	343	φ	0,767.30(10)	
		shares)							
		Common		9/28/2006	200		¢		
		stock (800		9/28/2000	200		\$		
		shares)		2/10/2000			¢		
		Warrants to		3/19/2009			\$		
		purchase up							
		to 859 shares							
		of preferred							
		stock							

					142,988	141,309		5.21%
Manufacturing								
Emerald Performance Materials, LLC	Polymers and performance materials manufacturer	Senior secured loan (\$536 par due 5/2011)	8.25% (Libor + 4.25%/M)	5/16/2006	536	536	\$ 1.00(3)(14)	
	manaractarer	Senior secured loan (\$8,392 par due 5/2011)	8.25% (Libor + 4.25%/M)	5/16/2006	8,392	8,392	\$ 1.00(3)(14)	
		Senior secured loan (\$313 par due 5/2011)	8.50% (Base Rate + 3.50%/M)	5/16/2006	313	313	\$ 1.00(3)(14)	
		Senior secured loan (\$1,604 par due 5/2011)	10.00% (Libor + 6.00%/M)	5/16/2006	1,604	1,604	\$ 1.00(3)(14)	
		Senior secured loan (\$5,012 par due 5/2011)	13.00% Cash, 3.00% PIK	5/16/2006	5,012	5,012	\$ 1.00(2)(4)	

Jakel, Inc.	Electric motor manufacturer	Senior subordinated loan (\$748 par due 3/2011)		4/1/2010			\$ (13)
Reflexite Corporation(7)	Developer and manufacturer of high-visibility reflective products	Senior subordinated loan (\$6,154 par due 11/2014)	20.00% (Base Rate + 9.00% Cash, 7.50% PIK)	2/26/2008	6,154	6,154	\$ 1.00(4)(14)(16)
	produces	Senior subordinated loan (\$11,251 par due 11/2014)	20.00% (Base Rate + 9.00% Cash, 7.50% PIK)	2/26/2008	11,251	11,251	\$ 1.00(3)(4)(14)(16)
		Common stock (1,821,860 shares)		3/28/2006	27,435	24,595	\$ 13.50(16) 100.00
			F	7-80			

Table of Contents

Company(1)	Industry	Investment	Interest(5)(10)	Acquisition Date	Amortized Cost	Fair Value	Fair Value Per Unit	Percentage of Net Assets
Saw Mill PCG Partners LLC	Precision components manufacturer	Common units (1,000 units)	2.1001 6.51(0)(10)	2/2/2007	1,000	, u.u.	\$	125500
Tappan Wire & Cable Inc.	Manufacturer and distributor of cable	Senior secured loan (\$22,183 par due 8/2014)		4/1/2010	10,351	9,786	\$ 0.44(13)(16))
		Common stock (12,940 shares) Warrants		4/1/2010 4/1/2010			\$	
		warrants		4/1/2010			Ф	
Universal Environmental Services, LLC(5)	Used oil recycling	Preferred member interest (15.00%)		4/1/2010			\$	
UL Holding Co., LLC	Petroleum product manufacturer	Junior secured loan (\$2,978 par due 12/2012)	12.50% Cash, 2.00% PIK	2/13/2009	2,978	2,829	\$ 0.95(2)(4)	
		Junior secured loan (\$993 par due 12/2012)	12.50% Cash, 2.00% PIK	2/13/2009	993	943	\$ 0.95(3)(4)	
		Junior secured loan (\$2,130 par due 12/2012)	12.50% Cash, 2.00% PIK	2/13/2009	2,130	2,023	\$ 0.95(4)(16)	
		Junior secured loan (\$848 par due 12/2012)	12.50% Cash, 2.00% PIK	2/13/2009	848	806	\$ 0.95(3)(4)(1	6)
		Junior secured loan (\$2,119 par due 12/2012)	9.72% (Libor + 9.38%/Q)	2/13/2009	2,119	2,013	\$ 0.95(16)	
		Junior secured loan (\$844 par due 12/2012)	9.72% (Libor + 9.38%/Q)	2/13/2009	844	801	\$ 0.95(3)(16)	
		Junior secured loan (\$10,863 par due 12/2012)	9.75% (Libor + 9.38%/Q)	2/13/2009	10,863	10,320	\$ 0.95(3)	
		Common units (50,000 units)		4/25/2008	500	250	\$ 5.00(16)	
		Common units (50,000 units)		4/25/2008		250	\$ 5.00(16)	
Universal Trailer Corporation(6)	Livestock and specialty trailer manufacturer	Common stock (74,920 shares)		10/8/2004	7,930		\$	
					101,253	87,878		3.24%

Computers and Electronics

Network Hardware Resale, Inc.	Networking equipment resale provider	Senior subordinated loan (\$12,980 par due 12/2011) Convertible subordinated loan (\$17,518 par due 12/2015)	9.75%	4/1/2010 4/1/2010	12,980 17,561	12,980 19,441	1.00(16) 1.11(16)
TZ Merger Sub, Inc.	Computers and Electronics	Senior secured loan (\$4,678 par due 8/2015)	7.50% (Libor + 4.50%/Q)	6/15/2009	4,589	4,678	\$ 1.00(3)(14)
			F-8	1			

Company(1) X-rite, Incorporated	Industry Artwork software manufacturer	Investment Junior secured loan (\$3,074 par due 7/2013)	Interest(5)(10) 14.38% (Libor + 11.38%/Q)	Acquisition Date 7/6/2006	Amortized Cost 3,074	Fair Value 3,074	Fair Value Per Unit \$ 1.00(14)(16)	Percentage of Net Assets
		Junior secured loan (\$7,685 par due 7/2013)	14.38% (Libor + 11.38%/Q)	7/6/2006	7,685	7,685	\$ 1.00(3)(14)	(16)
		Junior secured loan (\$42 par due 7/2013)	14.38% (Base Rate + 10.38%/Q)	7/6/2006	42	42	\$ 1.00(14)(16	5)
		Junior secured loan (\$105 par due 7/2013)	14.38% (Base Rate + 10.38%/Q)	7/6/2006	105	105	\$ 1.00(3)(14)	(16)
					46,036	48,005		1.77%
Industrial Products								
Component Hardware Group, Inc.	Commercial equipment manufacturer	Senior subordinated loan (\$18,992 par due 1/2013)		4/1/2010	8,321	13,874	\$ 0.73(13)	
Havco Wood Products LLC	Hardwood flooring products manufacturer	Member interest (4.50% interest)		4/1/2010		173		
NetShape Technologies, Inc.	Metal precision engineered components manufacturer	Senior secured revolving loan (\$843 par due 2/2013)	4.19% (Libor + 3.75%/B)	4/1/2010	452	454	\$ 0.75(16)	
		Senior secured revolving loan (\$130 par due 2/2013)	4.13% (Libor + 3.75%/M)	4/1/2010	69	70	\$ 0.76(16)	
STS Operating, Inc.	Hydraulic systems equipment and supplies provider	Senior subordinated loan (\$30,386 par due 1/2013)	11.00%	4/1/2010	29,264	29,778	\$ 0.98(16)	
					38,106	44,349		1.64%
Telecommunications								
American Broadband Communications, LLC and American Broadband Holding	Broadband communication services	Senior subordinated loan (\$32,538 par	16.00% (12.00% Cash, 4.00% PIK/Q)	2/8/2008	32,538	32,538	\$ 1.00(2)	
Company		due 11/2014)		11/7/2007	10,248	10,248	\$ 1.00(4)(16)	

		Senior subordinated loan (\$10,248 par due 11/2014) Warrants to purchase up to 170 shares	16.00% (12.00% Cash, 4.00% PIK/Q)	11/7/2007		910	\$ 5,352.94(16)	
Startec Equity, LLC	Communication services	Member interest		4/1/2010				
					42,786	43,696		1.61%
			F-82					

Company(1)	Industry	Investment	Interest(5)(10)	Acquisition Date	Amortized Cost	Fair Value	Fair Value Per Unit	Percentage of Net Assets
Commercial Real Estate Finance	·							
American Commercial Coatings		Commercial mortgage loan (\$2,000 par due 12/2025)		4/1/2010	2,000	2,000	\$ 1.00(13)	
Aquila Binks Forest Development,LLC		Commercial mortgage loan (\$12,332 par due 6/2011) Real estate equity interests	2.50%	4/1/2010 4/1/2010	10,755	7,933	\$ 0.64(16)	
Cleveland East Equity LLC		Real estate equity interests		4/1/2010	1,026	710		
Commons R-3, LLC		Real estate equity interests		4/1/2010				
DI Safford, LLC		Commercial mortgage loan (\$5,311 par due 5/2032)		4/1/2010	2,757	2,750	\$ 0.52(13)(10	5)
Galley Equities, LLC		Commercial mortgage loan (\$220 par due 1/2015)		4/1/2010			\$ (13)	
Holiday Inn West Chester		Real estate owned		4/1/2010	3,513	4,000		
MGP Park Place Equity, LLC		Commercial mortgage loan (\$6,500 par due 5/2011)		4/1/2010	650	488	\$ 0.08(13)	
Allied Capital REIT, Inc.		Real estate equity interests		4/1/2010	165	364		
MJ Ocala Hotel Associates, Ltd		Commercial mortgage loan (\$595 par due 5/2011)	7.60%	4/1/2010	595	569	\$ 0.96(16)	
NPH, Inc		Real estate equity interests		4/1/2010	5,291	6,626		
Van Ness Hotel, Inc.			5.50%	4/1/2010	13,702	13,702	\$ 1.00(16)	

Commercial mortgage loan (\$13,702 par due 12/2011) Commercial mortgage loan (\$3,750 par due 8/2013) Real estate equity interests	4/1/2010 4/1/2010	1,027	278 \$	0.07(13)(16)	
		41,481	39,420		1.45%
	F-83				

Company(1)	Industry	Investment	Interest(5)(10)	Acquisition Date	Amortized Cost	Fair Value	Fair Value Per Unit	Percentage of Net Assets
Environmental Services								
AWTP, LLC	Water treatment services	Junior secured loan (\$4,755 par due 12/2012)		12/23/2005	4,755	1,664	\$ 0.35(13)(16)	
		Junior secured loan (\$2,086 par due 12/2012)		12/23/2005	2,086	730	\$ 0.35(3)(13)(16)
		Junior secured loan (\$4,755 par due 12/2012)		12/23/2005	4,755	1,664	\$ 0.35(13)(16)	
		Junior secured loan (\$2,086 par due 12/2012)		12/23/2005	2,086	730	\$ 0.35(3)(13)(16)
Mactec, Inc.	Engineering and environmental services	Class B-4 stock (16 shares)		11/3/2004			\$ (16)	
	Scrvices	Class C stock (5,556 shares)		11/3/2004		150	\$ 27.00(16)	
Sigma International Group, Inc.	Water treatment parts manufacturer	Junior secured loan (\$1,833 par due 10/2013)	16.00% (Libor + 8.00%/Q)	10/11/2007	1,833	1,283	\$ 0.70(14)(16)	
		Junior secured loan (\$917 par	16.00% (Libor + 8.00%/Q)	11/6/2007	917	642	\$ 0.70(14)(16)	
		due 10/2013) Junior secured loan (\$2,778 par	16.00% (Libor + 8.00%/Q)	11/1/2007	2,778	1,944	\$ 0.70(14)(16)	
		Junior secured loan (\$4,000 par	16.00% (Libor + 8.00%/Q)	10/11/2007	4,000	2,800	\$ 0.70(3)(14)(16)
		Junior secured loan (\$2,000 par due 10/2013)	16.00% (Libor + 8.00%/Q)	11/6/2007	2,000	1,400	\$ 0.70(3)(14)(16)
		Junior secured loan (\$6,060 par due 10/2013)	16.00% (Libor + 8.00%/Q)	11/1/2007	6,060	4,242	\$ 0.70(3)(14)(16)
Waste Pro USA, Inc.	Waste management services	Preferred Class A common stock (611,615 shares)		11/9/2006	12,263	15,022	\$ 24.56(16)	
Wastequip, Inc.(6)	Waste management equipment manufacturer	Senior subordinated loan (\$13,121 par		2/5/2007	13,030	1,312	\$ 0.10(13)(16)	

due 2/2015) Common stock (13,889 shares)

2/2/2007 1,389 \$

					57,952	33,583		1.24%
Printing, Publishing and Media								
Canon Communications LLC	Print publications services	Junior secured loan (\$12,094 par due 11/2011)	13.75% (Libor + 8.75% Cash, 2.00% PIK/Q)	5/25/2005	12,083	10,884 \$	0.90(2)(4)(14)	
		Junior secured loan (\$12,325 par due 11/2011)	13.75% (Libor + 8.75% Cash, 2.00% PIK/Q)	5/25/2005	12,314	11,092 \$	0.90(3)(4)(14)	
EarthColor, Inc.	Full service commercial printer	Common stock (89,435 shares)		4/1/2010		\$		
LVCG Holdings LLC(7)	Commercial printer	Membership interests (56.53% interest)		10/12/2007	6,600	132		
			F-84	ļ				

Company(1) National Print Group, Inc.	Industry Printing management services	Investment Senior secured revolving loan (\$1,141 par due 10/2012) Senior secured revolving loan (\$964 par due 10/2012) Senior secured loan (\$7,455 par due 10/2012) Senior secured loan (\$493 par due 10/2012) Preferred stock (9,344 shares)	Interest(5)(10) 9.00% (Libor + 6.00%/S) 9.00% (Base Rate + 5.00%/M) 16.00% (Libor + 13.00%/Q), 9.00% Cash, 7.00% PIK 16.00% (Libor + 12.00%/Q), 9.00% Cash, 7.00% PIK	Acquisition Date 3/2/2006 3/2/2006 3/2/2006 3/2/2006	Amortized Cost 1,141 964 7,165 474	Fair Value 628 530 271	Per \$ \$ \$ \$	Value (14)(16) 0.55(14)(16) 0.55(3)(4)(14) 0.55(3)(4)(14)	ercentage of Net Assets
The Teaching Company, LLC and The Teaching Company Holdings, Inc.	Education publications provider	Preferred stock (29,969 shares) Common stock (15,393 shares)		9/29/2006	2,997	3,872		129.20(16) 0.26(16)	
		,			45,741	31,513			1.16%
Aerospace and Defense									
AP Global Holdings, Inc.	Safety and security equipment manufacturer	Senior secured loan (\$6,274 par due 10/2013)	4.85% (Libor + 4.50%/M)	11/18/2007	6,210	6,212	\$	0.99(3)	
ILC Industries, Inc.	Industrial products provider	Junior secured loan (\$12,000 par due 6/2014)	11.50%	6/27/2006	12,000	12,000	\$	1.00(3)	
Thermal Solutions LLC and TSI Group, Inc.	Thermal management and electronics packaging	Senior secured loan (\$221 par due 3/2011)	6.00% (Libor + 4.75%/M)	3/28/2005	221	216	\$	0.98(3)(16)	
	manufacturer	Senior secured loan (\$2,716 par due 3/2012)	6.50% (Libor + 5.25%/M)	3/28/2005	2,716	2,580	\$	0.95(3)(16)	
		Senior subordinated loan (\$2,194 par due	11.50% Cash, 2.75% PIK	3/28/2005	2,192	1,997	\$	0.91(4)(16)	
		3/2013)		3/28/2005	3,461	3,153	\$	0.91(4)(16)	

		Senior subordinated loan (\$3,465 par due 3/2013)	11.50% Cash, 2.75% PIK					
		Senior subordinated loan (\$2,781 par due 3/2013)	11.50% Cash, 2.50% PIK	3/21/2006	2,778	2,531	\$ 0.91(4)(16)	
		Preferred stock (71,552 shares)		3/28/2005	716	308	\$ 4.30(16)	
		Common stock (1,460,246 shares)		3/28/2005	15		\$	
Wyle Laboratories, Inc. and Wyle Holdings, Inc.	Provider of specialized engineering, scientific and technical services	Senior preferred stock (775 shares)		1/17/2008	96	1	\$ 1.29(16)	
	5571865	Common stock (1,616,976 shares)		1/17/2008	2,004	1,329	\$ 0.82(16)	

F-85

32,409

Company(1) Containers-Packaging	Industry	Investment	Interest(5)(10)	Acquisition Date	Amortized Cost	Fair Value	Fair Value Per Unit	Percentage of Net Assets
Industrial Container Services, LLC(6)	Industrial container manufacturer, reconditioner and servicer	Senior secured loan (\$3,284 par due 9/2011)	4.35% (Libor + 4.00%/M)	6/21/2006	3,284	3,284	\$ 1.0	00(3)
	and servicer	Senior secured loan (\$214 par	4.35% (Libor + 4.00%/M)	6/21/2006	214	214	\$ 1.0	00(2)
		due 9/2011) Senior secured loan (\$3,694 par due 9/2011)	4.31% (Libor + 4.00%/Q)	6/21/2006	3,694	3,694	\$ 1.0	00(3)
		Senior secured loan (\$241 par due 9/2011)	4.31% (Libor + 4.00%/Q)	6/21/2006	241	241	\$ 1.0	00(2)
		Senior secured loan (\$821 par due 9/2011)	4.54% (Libor + 4.00%/Q)	6/21/2006	821	821	\$ 1.0	00(3)
		Senior secured loan (\$54 par due 9/2011)	4.54% (Libor + 4.00%/Q)	6/21/2006	54	54	\$ 1.0	00(2)
		Senior secured loan (\$63 par due 9/2011)	5.75% (Base Rate + 2.50%/Q)	6/21/2006	63	63		00(2)
		Senior secured loan (\$965 par due 9/2011)	5.75% (Base Rate + 2.50%/Q)	6/21/2006	965	965	\$ 1.0	00(3)
		Common stock (1,800,000 shares)		9/29/2005	1,800	11,556	\$ 6.4	42(16)
					11,136	20,892		0.77%
Health Clubs								
Athletic Club Holdings, Inc.	Premier health club operator	Senior secured loan (\$7,250 par due 10/2013)	4.85% (Libor + 4.50%/M)	10/11/2007	7,250	6,380	\$ 0.8	88(2)(12)
		Senior secured loan (\$11,500 par due 10/2013)	4.85% (Libor + 4.50%/M)	10/11/2007	11,500	10,120	\$ 0.8	88(3)(12)
					18,750	16,500		0.61%
Oil and Gas								
Geotrace Technologies, Inc.	Oil and gas reservoir analysis provider	Common stock warrants		4/1/2010	54		\$	(16)
		Common stock		4/1/2010	33		\$	(16)

		warrants Preferred stock warrants Preferred stock warrants		4/1/2010 4/1/2010	1,738 1,067	1,432 879	1.52(16) 1.52(16)
IAT Equity, LLC and Affiliates d/b/a Industrial Air Tool	Industrial products distributor	Senior subordinated loan (\$6,000 par due 6/2014) Member interest (50.00% interest)	9.00%	4/1/2010 4/1/2010	6,000 7,419	6,000 7,504	\$ (16)

F-86

16,311

15,815

0.58%

Company(1)	Industry	Investment	Interest(5)(10)	Acquisition Date	Amortized Cost	Fair Value	Fair Value Per Unit	Percentage of Net Assets
Hotels, Motels,								
Inns & Gaming Crescent Equity Corporation(18)	Hotel management services and hotels	Senior subordinated loan (\$433		4/1/2010	433	433	\$ 1.00(13)(16)
		par due 6/2010) Senior subordinated loan (\$4,124		4/1/2010	1,475	896	\$ 0.22(13)(16)
		par due 1/2012) Senior subordinated loan (\$4,348		4/1/2010	1,482	944	\$ 0.22(13)(16)
		par due 6/2017) Senior subordinated loan (\$2,722		4/1/2010	928	591	\$ 0.22(13)(16)
		par due 6/2017) Senior subordinated loan (\$5,974		4/1/2010	2,051	1,297	\$ 0.22(13)(16)
		par due 9/2012) Senior subordinated loan (\$263		4/1/2010	263	57	\$ 0.22(13)(16)
		par due 3/2013) Senior subordinated loan (\$2,112		4/1/2010			\$ (13)
		par due 9/2011) Senior subordinated loan (\$3,078		4/1/2010			\$ (13)
		par due 1/2012) Senior subordinated loan (\$2,926		4/1/2010			\$ (13)
		par due 6/2017) Senior subordinated loan (\$2,050		4/1/2010			\$ (13)
		par due 6/2017) Senior subordinated loan (\$4,826		4/1/2010			\$ (13)
		par due 9/2012) Preferred equity interest (51.00%		4/1/2010			\$	
		interest)		4/1/2010			\$	

Edgar Filing: ARES CAPITAL CORP - Form 497

Preferred equity interest (12.83%			
interest) Member interest (93.35%	4/1/2010		\$
interest) Member interest (85.40%	4/1/2010		\$
interest) Member interest (90.00%	4/1/2010		\$
interest) Member interest (72.64%	4/1/2010		\$
interest) Member interest (84.60% interest)	4/1/2010		\$
Common equity interest (100.00%	4/1/2010	20	\$
interest) Common stock (146 shares)	4/1/2010		\$
Common stock (2 shares)	4/1/2010		\$
Common stock (5 shares)	4/1/2010		\$
Common stock (21 shares)	4/1/2010		\$

6,652 4,218 0.16%

F-87

Table of Contents

Company(1) Housing	Industry	Investment	Interest(5)(10)	Acquisition Date	Amortized Cost	Fair Value	Fair Value Per Unit	Percentage of Net Assets
HB&G Building Products	Synthetic and wood product manufacturer	Senior subordinated loan (\$8,956 par due 3/2011)		10/8/2004	8,990	179	\$ 0.02(13	(16)
		Warrants to purchase up to 4,464 shares		10/8/2004	653		\$	
		Common stock (2,743 shares)		10/8/2004	753		\$	

10,396 179 0.01%

\$ 3,875,476 \$ 3,794,020

- Other than our investments in AGILE Fund I, LLC, Allied Capital REIT, Inc., AllBridge Financial, LLC, Avborne, Inc., Aviation Properties Corporation, Border Foods, Inc., Callidus Capital Corporation, Ciena Capital LLC, Citipostal, Inc., Coverall North America, Inc., Crescent Equity Corp., Direct Capital Corporation, EarthColor, Inc., Financial Pacific Company, HCI Equity, LLC, HCP Acquisition Holdings, LLC, Hot Light Brands, Inc., Hot Stuff Foods, LLC, Huddle House Inc., IAT Equity, LLC, Ivy Hill Asset Management, L.P., Ivy Hill Middle Market Credit Fund, Ltd., Jakel, Inc., Knightsbridge CLO 2007-1 Ltd., Knightsbridge CLO 2008-1 Ltd., LVCG Holdings, LLC, Making Memories Wholesale, Inc., MVL Group, Inc, PENN Detroit Diesel Allison LLC, Reflexite Corporation, Senior Secured Loan Fund LLC, Stag-Parkway, Inc, Startec Equity, LLC and The Thymes, LLC, we do not "Control" any of our portfolio companies, as defined in the Investment Company Act. In general, under the Investment Company Act, we would "Control" a portfolio company if we owned more than 25% of its outstanding voting securities and/or had the power to exercise control over the management or policies of such portfolio company. All of our portfolio company investments are subject to legal restrictions on sales which as of June 30, 2010 represented 140% of the Company's net assets.
- (2)

 These assets are owned by the Company's wholly owned subsidiary Ares Capital CP, are pledged as collateral for the CP Funding Facility and, as a result, are not directly available to the creditors of the Company to satisfy any obligations of the Company other than Ares Capital CP's obligations under the CP Funding Facility (see Note 7 to the consolidated financial statements).
- (3) Pledged as collateral for the ARCC CLO.

(6)

- (4) Has a payment-in-kind interest feature (see Note 2 to the consolidated financial statements).
- (5) Investments without an interest rate are non-income producing at June 30, 2010.
- As defined in the Investment Company Act, we are an "Affiliated Person" of this portfolio company because we own 5% or more of the portfolio company's outstanding voting securities or we have the power to exercise control over the management or policies of such portfolio company (including through a management agreement). Transactions during the six months ended June 30, 2010 in which the issuer was an Affiliated company (but not a portfolio company that we "Control") are as follows (in thousands):

	Redemptions Sales					Capital structuring Interest serviceDividend Other					Net realized gains	unr	Net ealized gains		
Company	Pu	ırchases		(cost)	(cost)	ine	come	fees	Inc	come i	inco	me	(losses)	(le	osses)
10th Street LLC	\$	23,171	\$		\$	\$	732	\$	\$		\$		\$	\$	12
Air Medical Group	\$	27,410	\$	4,515	\$	\$	50	\$	\$		\$	6	\$	\$	4,783
Apple & Eve, LLC and US Juice Partners, LLC	\$		\$	4,857	\$ 2,816	\$	1,948	\$	\$		\$	21	\$	\$	500
BB&T Capital	\$	13,943	\$	570	\$	\$		\$	\$		\$		\$	\$	1,413
Carador, PLC	\$		\$		\$	\$		\$	\$	191	\$		\$	\$	1,493

Campus Management Corp. and Campus									
Management Acquisition Corp.	\$	\$	\$	\$ 3,228	\$ \$	\$ 8	\$	\$	3,974
CT Technologies Intermediate Holdings, Inc. and									
CT Technologies Holdings, LLC	\$	\$	\$	\$ 297	\$ \$	\$	\$	\$	657
Direct Buy Holdings, Inc. and Direct Buy									
Investors LP	\$ 78,350	\$	\$	\$ 3,495	\$ \$	\$	\$	\$	1,114
Driven Brands, Inc.	\$ 103,157	\$ 17	\$96,643	\$ 1,799	\$ \$	\$	\$	842 \$	431
DSI Renal, Inc.	\$ 1,505	\$ 5,252	\$ 7,991	\$ 3,272	\$ \$	\$ 11	\$	3,083 \$	1,052
Firstlight Financial Corporation	\$	\$	\$	\$ 295	\$ \$	\$ 188	\$	\$	(6,795)
Growing Family, Inc. and GFH Holdings, LLC	\$	\$	\$	\$ 772	\$ \$	\$ (1)	\$ ((7,659) \$	9,155
Imperial Capital Group, LLC	\$	\$	\$	\$	\$ \$	\$	\$	\$	284
Industrial Container Services, LLC	\$	\$ 5,097	\$	\$ 247	\$ \$	\$ 84	\$	\$	3,844
InSight Pharmaceuticals Corporation	\$ 66,791	\$	\$	\$ 2,062	\$ \$	\$	\$	\$	(1,826)
Investor Group Services, LLC	\$ 100	\$ 100	\$	\$ 172	\$ \$	\$ 12	\$	\$	
Multi-Ad Services, Inc.	\$ 2,666	\$ 8	\$	\$ 53	\$ \$	\$ 6	\$	\$	498
Pillar Holdings LLC and PHL Holding Co.	\$	\$ 3,925	\$	\$ 1,158	\$ \$	\$ 17	\$	\$	1,375
Primis Marketing Group, Inc. and Primis									
Holdings, LLC	\$	\$	\$	\$	\$ \$	\$	\$	\$	(409)
Regency Equity Corp.	\$ 2,007	\$	\$	\$	\$ \$	\$	\$	\$	(129)
Service Champ, Inc.	\$ 28,463	\$ 26,585	\$28,463	\$ 208	\$ \$	\$ 75	\$	\$	
Soteria Imaging Services, LLC	\$ 4,080	\$	\$	\$ 206	\$ \$	\$	\$	\$	(10)
VSS-Tranzact Holdings, LLC	\$ 204	\$	\$	\$	\$ \$	\$	\$	\$	(1,673)
Universal Corporation	\$	\$	\$	\$	\$ \$	\$	\$	\$	
Universal Trailer Corporation	\$	\$	\$	\$	\$ \$	\$	\$	\$	
Wastequip, Inc.	\$	\$	\$	\$	\$ \$	\$ 281	\$	\$	(656)

As defined in the Investment Company Act, we are an "Affiliated Person" of this portfolio company because we own 5% or more of the portfolio company's outstanding voting securities or we have the power to exercise control over the management or policies of such portfolio company (including through a management). In addition, as defined in the Investment Company Act, we "Control" this portfolio company because we

F-88

own more than 25% of

Table of Contents

the portfolio company's outstanding voting securities or we have the power to exercise control over the management or policies of such portfolio company (including through a management agreement). Transactions during the period for the six months ended June 30, 2010 in which the issuer was both an Affiliated company and a portfolio company that we Control are as follows (in thousands):

						Capital			Net		Net
		ъ.		C. 1		structuri	0	0.0			realized
C	D 1		•		Interest		Dividend		gains		gains
Company AGILE Fund I, LLC	Purchase \$ 26		(cost)	(cost)		fees	\$		(losses)		losses)
Allied Capital REIT, Inc.	\$ 76		600	\$	\$ \$	\$ \$	\$	\$ \$	\$ \$	\$ \$	199
AllBridge Financial, LLC	\$ 11,370		000	\$	\$	\$	\$	\$ 29		\$	718
Anbridge Pillancial, LLC Avborne, Inc.	\$ 11,37			\$	\$	\$	\$	\$	\$	\$	/10
Aviation Properties	Ψ 5.	, ψ		Ψ	Ψ	Ψ	Ψ	Ψ	Ψ	Ψ	
Corporation	\$	\$		\$	\$	\$	\$	\$	\$	\$	
Border Foods, Inc.	\$ 68,94			\$	\$ 1,104		\$	\$	\$	\$	(2,612)
Callidus Capital Corporation	\$ 20,120		16,000	\$	\$	\$	\$	\$	\$	\$	968
Ciena Capital LLC	\$ 84,01		10,000	\$	\$	\$	\$	\$	\$	\$	(1,859)
Citipostal, Inc.	\$ 63.26			\$	\$ 2,131	\$	\$	\$ 89		\$	10
Coverall North America, Inc.	\$ 40,18	9 \$		\$	\$ 644	\$	\$	\$ 75		\$	1,382
Crescent Equity Corp.	\$ 6,65	3 \$		\$	\$ 160	\$	\$	\$	\$ 210	5 \$	(2,434)
Direct Capital Corporation	\$ 10,10	9 \$		\$	\$	\$	\$	\$	\$	\$	6
EarthColor, Inc.	\$	\$		\$	\$	\$	\$	\$	\$	\$	
Financial Pacific Company	\$ 32,80) \$		\$	\$ 2,013	\$	\$	\$ 167	\$	\$	1,210
HCI Equity, LLC	\$ 80	3 \$		\$	\$	\$	\$	\$	\$	\$	105
HCP Acquisition											
Holdings, LLC	\$	\$		\$	\$	\$	\$	\$	\$	\$	638
Hot Light Brands, Inc.	\$ 6,74	5 \$	627	\$	\$ 2	\$	\$	\$	\$ 260	5 \$	337
Hot Stuff Foods, LLC	\$ 69,16	3 \$	6,210	\$	\$ 408	\$	\$	\$ 25	\$	\$	842
Huddle House Inc.	\$ 19,60	7 \$		\$	\$ 734	\$	\$	\$ 188	\$	\$	(1,671)
IAT Equity, LLC	\$ 13,41	\$		\$	\$ 135	\$	\$	\$	\$	\$	85
Ivy Hill Asset											
Management, L.P.	\$ 48,24	3 \$		\$	\$	\$	\$ 1,796	\$	\$	\$	8,476
Ivy Hill Middle Market Credit											
Fund, Ltd.	\$	\$		\$ 330		\$	\$	\$	\$	\$	1,284
Jakel, Inc.	\$	\$		\$	\$	\$	\$	\$	\$	\$	
Knightsbridge CLO											
2007-1 Ltd.	\$ 14,85	2 \$		\$	\$ 520	\$	\$	\$	\$	\$	(9,003)
Knightsbridge CLO				_		_	_	_	_	_	
2008-1 Ltd.	\$ 36,99			\$	\$ 788		\$	\$	\$	\$	(4,896)
LVCG Holdings, LLC	\$	\$		\$	\$	\$	\$	\$	\$	\$	(198)
Making Memories			100		A 540			.			(465)
Wholesale, Inc.	\$ 50		100	\$	\$ 719	\$	\$	\$ 183			(465)
MVL Group, Inc	\$ 60,70	7 \$		\$	\$ 2,088	\$	\$	\$	\$	\$	411
PENN Detroit Diesel	e 20.00	. ф		d.	ф	¢.	ф	ф 10 <i>6</i>	ф.	ф	(2.0(0)
Allison LLC	\$ 20,069			\$	\$ 1.000	\$	\$	\$ 125		\$	(2,869)
Reflexite Corporation	\$	\$		\$	\$ 1,699	\$	\$	\$ 61	. \$	\$	
Senior Secured Loan	¢ 44.66	7 ¢	15 410	¢	¢ 17 25 4	¢ 265	7 ¢	¢ 1 015	¢ 704	c o	12 265
Fund LLC Stag-Parkway, Inc	\$ 44,66° \$ 36,81°		15,410	\$ \$	\$17,254 \$ 476		7 \$ \$	\$ 1,917 \$ 104		5 \$ \$	12,265 4,487
	\$ 30,81) \$ \$		\$	\$ 4/0	\$	\$	\$ 104	\$	\$	4,40/
Startec Equity, LLC	\$	\$		\$	\$ 277		\$	\$	\$	\$	(28)
The Thymes, LLC	Э	Э		Ф	3 2//	Э	Þ	Ф	Ф	Ф	(28)

Non-U.S. company or principal place of business outside the U.S. and as a result is not a qualifying asset under Section 55(a) of the Investment Company Act. Under the Investment Company Act, we may not acquire any non-qualifying asset unless, at the time such acquisition is made, qualifying assets represent at least 70% of our total assets.

(9) Non-registered investment company.

A majority of the variable rate loans to our portfolio companies bear interest at a rate that may be determined by reference to either Libor or an alternate Base Rate (commonly based on the Federal Funds Rate or the Prime Rate), at the borrower's option, which reset annually (A), semi-annually (S), quarterly (Q), bi-monthly (B), monthly (M) or daily (D). For each such loan, we have provided the interest rate in effect at June 30, 2010.

(11)

In addition to the interest earned based on the stated interest rate of this security, we are entitled to receive an additional interest amount of 3.00% on \$17.2 million aggregate principal amount of the portfolio company's senior term debt previously syndicated by us.

- In addition to the interest earned based on the stated interest rate of this security, we are entitled to receive an additional interest amount of 2.50% on \$25.0 million aggregate principal amount of the portfolio company's senior term debt previously syndicated by us.
- (13) Loan was on non-accrual status as of June 30, 2010.
- (14) Loan includes interest rate floor feature.
- In addition to the interest earned based on the stated interest rate of this security, we are entitled to receive an additional interest amount of 2.98% on \$15.0 million aggregate principal amount of the portfolio company's senior term debt previously syndicated by us.
- (16) Pledge as collateral for the Revolving Credit Facility.
- (17)
 In addition to the interest earned based on the stated interest rate of this security, we are entitled to receive an additional interest amount of 5% on \$40 million aggregate principal amount of the portfolio company's senior term debt previously syndicated by us.
- (18)

 Crescent Equity Corporation holds investments in Crescent Hotels & Resorts, LLC and affiliates.

See accompanying notes to consolidated financial statements.

F-89

Company(1)	Industry	Investment	Interest(5)(10)	Acquisition Date	Amortized Cost	Fair Value	Fair Value Per Unit	Percentage of Net Assets
Healthcare Services American Renal Associates, Inc.	Dialysis provider	Senior secured loan (\$902 par due 12/2010)	8.50% (Libor + 5.00%/D)	12/14/2005	\$ 902	\$ 902	\$ 1.00(3)(1	5)
		Senior secured loan (\$10,389 par due 12/2011)	8.50% (Libor + 5.00%/Q)	12/14/2005	10,389	10,389	\$ 1.00(3)(1	5)
Capella Healthcare, Inc.	Acute care hospital operator	Junior secured loan (\$12,500 par	13.00%	2/29/2008	12,500	12,500	\$ 1.00	
		due 2/2016) Junior secured loan (\$30,000 par due 2/2016)	13.00%	2/29/2008	30,000	30,000	\$ 1.00(2)	
CT Technologies Intermediate Holdings, Inc. and CT Technologies Holdings, LLC(6)	Healthcare analysis services	Preferred stock (7,427 shares)	14.00% PIK	6/15/2007	8,467	8,043	\$ 950.00(4)	
Holdings, ELC(0)		Common stock (9,679 shares)		6/15/2007	4,000	8,114	\$ 840.00	
		Common stock (1,546 shares)		6/15/2007				
DSI Renal, Inc.	Dialysis provider	Senior secured revolving loan (\$2 par	7.25% (Base Rate + 4.00%/M)	4/4/2006	2	2	\$ 0.95	
		due 3/2011) Senior secured revolving loan (\$132 par due	7.25% (Base Rate + 4.00%/M)	4/4/2006	132	126	\$ 0.95	
		3/2011) Senior secured revolving loan (\$20 par due 3/2011)	7.25% (Base Rate + 4.00%/M)	4/4/2006	20	19	\$ 0.95	
		Senior secured revolving loan (\$7,392 par due	7.25% (Base Rate + 4.00%/M)	4/4/2006	7,392	7,022	\$ 0.95	
		3/2011) Senior secured revolving loan (\$122 par due	7.25% (Base Rate + 4.00%/M)	4/4/2006	122	116	\$ 0.95	
		3/2011) Senior secured loan (\$339 par	7.25% (Base Rate + 4.00%/Q)	4/4/2006	237	322	\$ 0.95	
		due 3/2013)		4/4/2006	31	42	\$ 0.95	

		Senior secured loan (\$44 par due 3/2013)	7.25% (Base Rate + 4.00%/Q)				
		Senior secured loan (\$16,960 par due 3/2013)	7.25% (Base Rate + 4.00%/Q)	4/4/2006	12,323	16,112	\$ 0.95
		Senior subordinated loan (\$66,552 par due 4/2014)	16.00% PIK	4/4/2006	66,215	63,220	\$ 0.95(4)
		Senior subordinated loan (\$14,285 par due 4/2014)	16.00% PIK	4/4/2006	14,211	13,571	\$ 0.95(3)(4)
GG Merger Sub I, Inc.	Drug testing services	Senior secured loan (\$11,330 par due 12/2014)	4.26% (Libor + 4.00%/Q)	12/14/2007	10,919	10,197	\$ 0.90(2)
		Senior secured loan (\$12,000 par due 12/2014)	4.26% (Libor + 4.00%/Q)	12/14/2007	11,460	10,800	\$ 0.90(3)
HCP Acquisition Holdings, LLC(7)	Healthcare compliance advisory services	Class A units (10,044,176 units)		6/26/2008	10,044	4,256	\$ 0.72

Company(1) Heartland Dental Care, Inc.	Industry Dental services	Investment Senior subordinated loan (\$32,717 par due 8/2013)	Interest(5)(10) 11.00% Cash, 3.25% PIK	Acquisition Date 7/31/2008	Amortized Cost 32,717	Fair Value 32,717	Fair Va Per U		Percentage of Net Assets
Magnacare Holdings, Inc., Magnacare Administrative Services, LLC, and Magnacare, LLC	Health plan management company	Senior subordinated loan (\$4,670 par due 1/2013)	12.75% Cash, 2.00% PIK	2/9/2009	3,363	4,670	\$	1.00(4)	
MPBP Holdings, Inc., Cohr Holdings, Inc. and MPBP Acquisition Co., Inc.	Healthcare equipment services	Senior secured loan (\$997 par due 1/2013)		1/31/2007	489	628	\$	0.63	
,		Junior secured loan (\$20,000 par due 1/2014)	6.48% (Libor + 6.25%/B)	1/31/2007	20,049	5,000	\$	0.25	
		Junior secured loan (\$12,000 par due 1/2014)	6.48% (Libor + 6.25%/B)	1/31/2007	12,000	3,000	\$	0.25(3)	
		Common stock (50,000 shares)		1/31/2007	5,000				
MWD Acquisition Sub, Inc.	Dental services	Junior secured loan (\$5,000 par due 5/2012)	6.48% (Libor + 6.25%/M)	5/3/2007	5,000	4,350	\$	0.87(3)	
OnCURE Medical Corp.	Radiation oncology care provider	Senior secured loan (\$3,068 par due 6/2012)	3.75% (Libor + 3.50%/M)	8/18/2006	3,068	2,761	\$	0.90(3)	
		Senior subordinated loan (\$32,642 par	11.00% Cash, 1.50% PIK	8/18/2006	32,664	29,378	\$	0.90(4)	
		due 8/2013) Common stock (857,143 shares)		8/18/2006	3,000	3,000	\$	3.50	
Passport Health Communications, Inc., Passport Holding Corp. and Prism Holding Corp.	Healthcare technology provider	Senior secured loan (\$12,660 par due 5/2014)	10.50% (Libor + 7.50%/M)	5/9/2008	12,660	12,660	\$	1.00(2)(1	5)
		Senior secured loan (\$11,686 par due 5/2014)	10.50% (Libor + 7.50%/M)	5/9/2008	11,686	11,686	\$	1.00(3)(1	5)
		Series A preferred stock (1,594,457		7/30/2008	9,900	9,900	\$	6.21	
		shares) Common stock (16,106		7/30/2008	100	100	\$	6.21	

		shares)						
PG Mergersub, Inc.	Provider of patient surveys, management reports and national databases for the integrated healthcare delivery system	Senior subordinated loan (\$4,000 par due 3/2016)	12.50%	3/12/2008	3,938	4,000	\$ 1.00	
	·	Preferred stock (333 shares)		3/12/2008	333	333	\$ 1,000.00	
		Common stock (16,667 shares)		3/12/2008	167	167	\$ 10.00	
			F-91					

Company(1)	Industry	Investment	Interest(5)(10)	Acquisition Date	Amortized Cost	Fair Value		ir Value er Unit	Percentage of Net Assets
The Schumacher Group of Delaware, Inc.	Outsourced physician service provider	Junior secured loan (\$5,229 par due 7/2013) Junior	11.13% Cash, 1.00% PIK	7/18/2008 7/18/2008	5,229	5,229	\$	1.00(4)	
		secured loan (\$30,909 par due 7/2013)	PIK	7710/2000	30,743	30,707	Ψ	1.00(2)(4	,
Univita Health, Inc.	Outsourced services provider	Senior subordinated loan (\$20,500 par due 12/2014)	15.00%	12/22/2009	20,500	20,500	\$	1.00	
VOTC Acquisition Corp.	Radiation oncology care provider	Senior secured loan (\$17,417 par due 7/2012) Preferred	11.00% Cash, 2.00% PIK	6/30/2008	17,417 8,748	17,417 3,800		0.98	
		stock (3,888,222 shares)		,,,,,,,,,,,,,,,,,,,,,,,,,,,,,,,,,,,,,,	0,7.10	2,000	Ψ	0.50	
					438,337	397,958			31.64%
Financial									
Carador PLC(6)(8)(9)	Investment company	Ordinary shares (7,110,525 shares)		12/15/2006	9,033	2,489	\$	0.35	
CIC Flex, LP(9)	Investment partnership	Limited partnership units (0.69 unit)		9/7/2007	41	41	\$	40,505.00	
Covestia Capital Partners, LP(9)	Investment partnership	Limited partnership interest (47% interest)		6/17/2008	1,059	1,059			
Firstlight Financial Corporation(6)(9)	Investment company	Senior subordinated loan (\$73,077 par due 12/2016)	1.00% PIK	12/31/2006	73,032	54,808	\$	0.75(4)	
		Common stock (10,000 shares)		12/31/2006	10,000				
		Common stock (30,000 shares)		12/31/2006	30,000				
Ivy Hill Asset Management, L.P.(7)	Investment manager	Member interest		6/15/2009	37,176	48,321			
Ivy Hill Middle Market Credit Fund, Ltd.(7)(8)(9)	Investment company	Class B deferrable interest notes (\$40,000 par due 11/2018)	6.28% (Libor + 6.00%/Q)	11/20/2007	40,000	36,800	\$	0.92	

		Subordinated notes (\$15,681 par due 11/2018)	18.70%	11/20/2007	15,681	14,583	\$ 0.93	
Imperial Capital Group, LLC and Imperial Capital Private Opportunities, LP(6)(9)	Investment banking services	Common units (2,526 units)		5/10/2007	3	3	\$ 1.00	
Opportunities, Er (0)(2)		Common units (315 units)		5/10/2007				
		Common units (7,710		5/10/2007	14,997	18,400	\$ 2,386.51	
		units) Limited partnership interest (80% interest)		5/10/2007	6,094	5,663		
Partnership Capital Growth Fund I, LP(9)	Investment partnership	Limited partnership interest (25% interest)		6/16/2006	3,045	3,045		
Senior Secured Loan Fund LLC(7)(9)	Investment partnership	Subordinated certificates (\$172,796 par due 12/2015)	16.23%	10/30/2009	165,000	165,000	\$ 0.95	
			F-92	2				

Company(1)	Industry	Investment	Interest(5)(10)	Acquisition Date	Amortized Cost	Fair Value	Fair Value Per Unit	Percentage of Net Assets
Trivergance Capital Partners, LP(9)	Investment partnership	Limited partnership interest (100% interest)		6/5/2008	2,016	2,016		
VSC Investors LLC(9)	Investment company	Membership interest (4.63% interest)		1/24/2008	648	648		
					407,825	352,876		28.05%
Education								
Campus Management Corp. and Campus Management Acquisition Corp.(6)	Education software developer	Senior secured loan (\$3,256 par due 8/2013)	10.00% Cash, 3.00% PIK	2/8/2008	3,256	3,256	\$ 1.00(4)(16)	
		Senior secured loan (\$30,269 par due 8/2013)	10.00% Cash, 3.00% PIK	2/8/2008	30,269	30,269	\$ 1.00(2)(4)(10	ố)
		Senior secured loan (\$8,961 par due 8/2013)	10.00% Cash, 3.00% PIK	2/8/2008	8,961	8,961	\$ 1.00(16)(4)	
		Preferred stock (493,147 shares)	8.00% PIK	2/8/2008	9,668	13,750	\$ 27.88(4)	
ELC Acquisition Corporation	Developer, manufacturer and retailer of educational	Senior secured loan (\$162 par due 11/2012)	3.48% (Libor + 3.25%/M)	11/30/2006	162	157	\$ 0.97(3)	
	products	Junior secured loan (\$8,333 par due 11/2013)	7.23% (Libor + 7.00%/M)	11/30/2006	8,333	8,167	\$ 0.98(3)	
Instituto de Banca y Comercio, Inc. Leeds IV Advisors, Inc.(8)	Private school operator	Senior secured loan (\$11,700 par due 3/2014)	8.50% (Libor + 6.00%/Q)	3/15/2007	11,700	11,700	\$ 1.00(3)(15)	
		Senior subordinated loan (\$30,877 par	13.00% Cash, 3.00% PIK	6/4/2008	30,877	30,877	\$ 1.00	
		due 6/2014) Preferred stock (165,811		6/4/2008	788	2,124	\$ 12.81	
		shares) Preferred stock (140,577 shares)		3/31/2009	668	1,801	\$ 12.81	
		Common stock (214,286		6/4/2008	54	2,745	\$ 12.81	

		shares) Common stock (140,577 shares)		3/31/2009	35	1,801	\$ 12.81	
JTC Education Holdings, Inc.	Postsecondary school operator	Senior secured loan (\$31,250 par due 12/2014)	12.50% (Libor + 9.50%/M)	12/31/2009	31,250	31,250	\$ 1.00(15)	
Lakeland Finance, LLC	Private school operator	Junior secured loan (\$2,423 par due 12/2012) Junior secured loan (\$24,231 par	11.50% 11.50%	12/13/2005 12/13/2005	2,423	2,423	1.00	
		due 12/2012)	F-	93				

Company(1) R3 Education, Inc. (formerly known as Equinox EIC Partners, LLC and MUA Management Company)(7)(8)	Industry Medical school operator	Investment Senior secured loan (\$791 par due 6/2010)	Interest(5)(10) 9.00% (Libor + 6.00%/M)	Acquisition Date 4/24/2009	Amortized Cost 791	Fair Value 1,101	Fair Value Per Unit \$ 1.39(15)	Percentage of Net Assets
Company)(7)(6)		Senior secured loan (\$7,275 par due 4/2013)	9.00% (Libor + 6.00%/M)	4/3/2007	7,275	10,127	\$ 1.39(3)(15	5)
		Senior secured loan (\$5,041 par due 4/2013)	13.00% PIK	12/8/2009	1,244	3,186	\$ 0.63	
		Senior secured loan (\$14,113 par due 4/2013)	9.00% (Libor + 6.00%/M)	9/21/2007	14,113	19,646	\$ 1.39(15)	
		Preferred stock (8,800 shares) Warrants to purchase 27,890 shares			2,200	1,100	\$ 125.00	
		Common membership interest (26.27% interest)		9/21/2007	15,800	11,515		
					204,098	220,187		17.50%
Services Other American Residential Services, LLC	Plumbing, heating and air-conditioning services	Junior secured loan (\$20,608 par due 4/2015)	10.00% Cash, 2.00% PIK	4/17/2007	20,608	20,195	\$ 0.98(2)(4)	
Diversified Collection Services, Inc.	Collections services	Senior secured loan (\$10,529 par	9.50% (Libor + 6.75%/M)	2/2/2005	9,280	10,529	\$ 1.00(2)(15	5)
		due 2/2011) Senior secured loan (\$3,747 par	9.50% (Libor + 6.75%/M)	2/2/2005	3,747	3,747	\$ 1.00(3)(15	5)
		due 2/2011) Senior secured loan (\$1,931 par	13.75% (Libor + 11.00%/M)	2/2/2005	1,931	1,931	\$ 1.00(2)(15	5)
		due 8/2011) Senior secured loan (\$7,492 par due 8/2011)	13.75% (Libor + 11.00%/M)	2/2/2005	7,492	7,492	\$ 1.00(3)(15	5)
		Preferred stock (14,927 shares)		5/18/2006	169	269	\$ 18.02	
		Common stock (114,004 shares)		2/2/2005	295	402	\$ 3.53	

GCA Services Group, Inc.	Custodial services	Senior secured loan \$(13,255 par due 12/2011)	12.00%	12/15/2006	13,171	13,255	5 1.00	
		Senior secured loan \$(14,768 par due 12/2011)	12.00%	12/15/2006	14,765	14,768	5 1.00(2)	
		Senior secured loan \$(9,866 par due 12/2011)	12.00%	12/15/2006	9,866	9,866	5 1.00(3)	

Table of Contents

Company(1) Growing Family, Inc. and GFH Holdings, LLC	Industry Photography services	Investment Senior secured loan \$(11,188 par due 8/2011)	Interest(5)(10)	Acquisition Date 3/16/2007	Amortized Cost 11,188	Fair Value 2,238	I	air Value Per Unit 0.20(4)(14)	Percentage of Net Assets
		Senior secured loan \$(372 par due 8/2011)		3/16/2007	372	74	\$	0.20(4)(14)	
		Senior secured revolving loan \$(2,500 par due		3/16/2007	1,513	303	\$	0.20(4)(14)	
		8/2011) Senior secured loan \$(3,575 par due 8/2011)		3/16/2007	3,575	715	\$	0.20(4)(14)	
		Senior secured loan \$(147 par due 8/2011)		3/16/2007	147	29	\$	0.20(4)(14)	
		Common stock (552,430 shares)		3/16/2007	872				
NPA Acquisition, LLC	Powersport vehicle auction operator	Junior secured loan \$(12,000 par due 2/2013)	6.98% (Libor + 6.75%/M)	8/23/2006	12,000	12,000	\$	1.00(3)	
		Common units (1,709 units)		8/23/2006	1,000	2,570	\$	1,503.80	
PODS Funding Corp.	Storage and warehousing provider	Senior subordinated loan \$(25,125 par	15.00%	12/23/2009	25,125	25,125	\$	1.00	
		due 6/2015) Subordinated loan \$(6,500 par due 12/2015)	16.64%	12/23/2009	5,079	5,070	\$	0.78	
Web Services Company, LLC	Laundry service and equipment	Senior secured loan \$(4,938 par	7.00% (Base Rate + 3.75%/Q)	6/15/2009	4,607	4,938	\$	1.00(3)	
	provider	due 8/2014) Senior subordinated loan \$(18,219 par due 8/2016)	11.50% Cash, 2.50% PIK	8/29/2008	18,219	17,308	\$	0.95(4)	
		Senior subordinated loan \$(25,804 par due 8/2016)	11.50% Cash, 2.50% PIK	8/29/2008	25,804	24,513	\$	0.95(2)(4)	

14.10%

190,825 177,337

Restaurants and Foo	d Services						
ADF Capital, Inc. & ADF Restaurant Group, LLC	Restaurant owner and operator	Senior secured revolving loan \$(3,592 par due	6.50% (Libor + 3.00% Cash, 0.50% PIK/S)	11/27/2006	2,010	2,010	\$ 0.56(4)(15)
		Senior secured revolving loan \$(1,408) par due	6.50% (Base Rate + 2.50%/Q)	11/27/2006	1,408	1,408	\$ 1.00(4)(15)
		11/2012) Senior secured loan \$(23,574 par due 11/2013)	12.50% (Libor + 6.50% Cash, 3.00% PIK/Q)	11/27/2006	23,580	23,574	\$ 1.00(2)(4)(15)
		Senior secured loan \$(11,049 par due 11/2013)	12.50% (Libor + 6.50% Cash, 3.00% PIK/Q)	11/27/2006	11,049	11,049	\$ 1.00(3)(4)(15)
		Promissory note \$(13,105 par due 11/2016)	12.00% PIK	6/1/2006	13,093	13,105	\$ 1.00(4)
		Warrants to purchase 0.61 shares		6/1/2006		2,719	
			F-9	95			

Company(1)	Industry	Investment	Interest(5)(10)	Acquisition Date	Amortized Cost	Fair Value	l Value Unit	Percentage of Net Assets
Encanto Restaurants, Inc.(8)	Restaurant owner and operator	Junior secured loan \$(20,997 par due 8/2013) Junior secured loan \$(3,999 par due 8/2013)	7.50% Cash, 3.50% PIK 7.50% Cash + 3.50% PIK	8/16/2006 8/16/2006	20,997 3,999	19,947 3,799	0.95(2)(4) 0.95(3)(4)	
OTG Management, Inc.	Airport restaurant operator	Senior secured loan \$(16,149 par due 6/2013) Warrants to purchase up to 88,991 shares of common stock Warrants to purchase up to 9 shares of common stock	20.500% (Libor + 11.00% Cash, 6.50% PIK/M)	6/19/2008	16,149	16,149	\$ 1.00(4)(15)	
Vistar Corporation and Wellspring	Food service distributor	Senior subordinated	13.50%	5/23/2008	43,625	41,444	\$ 0.95	
Distribution Corp.		loan \$(43,625 par due 5/2015) Senior subordinated loan \$(30,000 par due 5/2015) Class A non-voting common stock (1,366,120	13.50%	5/23/2008 5/23/2008	30,000 7,500	28,500 4,050	0.95(2)	
		shares)						
					173,410	168,856		13.42%
Beverage, Food and T	obacco							
3091779 Nova Scotia Inc.(8)	Baked goods manufacturer	Senior secured revolving loan \$(5,485	8.00%	11/2/2007	1,385	1,494	\$ 0.27(4)(12)	
		par due 1/2010) Senior secured revolving loan \$(1,016 par due 1/2010)	8.00%	11/2/2007	1,016	969	\$ 0.95	
		Junior secured loan \$(14,386 par due 1/2010)	10.00% Cash, 4.00% PIK	11/2/2007	15,147	10,292	\$ 0.72(4)(12)	

		Warrants to purchase 57,545 shares					
Apple & Eve, LLC and US Juice Partners, LLC(6)	Juice manufacturer	Senior secured revolving loan \$(10,000 par due 10/2013)	12.00% (Libor + 9.00%/M)	10/5/2007	3,000	3,000	\$ 0.30(15)
		Senior secured loan \$(17,963 par due 10/2013)	12.00% (Libor + 9.00%/M)	10/5/2007	17,963	17,963	\$ 1.00(15)
		Senior secured loan \$(15,937 par due 10/2013)	12.00% (Libor + 9.00%/M)	10/5/2007	15,937	15,937	\$ 1.00(3)(15)
		Senior units (50,000 units)			5,000	5,000	\$ 100.00
			F-96				

Company(1)	Industry	Investment	Interest(5)(10)	Acquisition Date	Amortized Cost	Fair Value	P Fair Value Per Unit	ercentage of Net Assets
Best Brands	Baked goods	Senior	7.48%	2/15/2008	324	value 324	\$ 1.00(4)	Assets
Corporation	manufacturer	secured loan \$(324 par due 12/2012) Senior	(Libor + 7.25%/M) 7.48%	2/15/2008	11,035	13,034	1.00(2)(4)	
		secured loan \$(13,034 par due 12/2012)	(Libor + 7.25%/M)					
		Junior secured loan \$(28,692 par due 6/2013)	12.00% Cash, 4.00% PIK	12/14/2006	28,112	28,692	\$ 1.00(4)	
		Junior secured loan \$(11,733 par due 6/2013)	12.00% Cash, 4.00% PIK	12/14/2006	11,733	11,733	\$ 1.00(2)(4)	
		Junior secured loan \$(8,611 par due 6/2013)	12.00% Cash, 4.00% PIK	12/14/2006	8,531	8,611	\$ 1.00(3)(4)	
Bumble Bee Foods, LLC and BB Co-Invest LP	Canned seafood manufacturer	Common stock (4,000 shares)		11/18/2008	4,000	6,760	\$ 1,690.00	
Charter Baking Company, Inc.	Baked goods manufacturer	Senior subordinated loan \$(5,883 par due 2/2013)	13.00% PIK	2/6/2008	5,883	5,883	\$ 1.00(4)	
		Preferred stock (6,258 shares)		9/1/2006	2,500	1,725	\$ 275.64	
					131,566	131,417		10.45%
Retail					101,000	101,117		1011070
Apogee Retail, LLC	For-profit thrift retailer	Senior secured loan \$(1,859 par due 3/2012)	5.23% (Libor + 5.00%/M)	3/27/2007	1,859	1,747	\$ 0.94	
		Senior secured loan \$(2,969 par due 3/2012)	5.23% (Libor + 5.00%/M)	3/27/2007	2,969	2,791	\$ 0.94(2)	
		Senior secured loan \$(26,670 par due 3/2012)	5.23% (Libor + 5.00%/M)	3/27/2007	26,670	25,070	\$ 0.94(2)	
		Senior secured loan \$(11,670 par due 3/2012)	5.23% (Libor + 5.00%/M)	3/27/2007	11,670	10,970	\$ 0.94(3)	
		Senior secured loan \$(11,069 par due 9/2012)	12.00% Cash, 4.00% PIK	5/28/2008	11,069	11,069	\$ 1.00(4)	
		Senior secured loan \$(11,411 par due 9/2012)	12.00% Cash, 4.00% PIK	5/28/2008	11,411	11,411	\$ 1.00(4)	

Dufry AG(8)	Retail newsstand operator	Common stock (39,056 shares)		3/28/2008	3,000	2,638	\$ 0.44
Savers, Inc. and SAI Acquisition Corporation	For-profit thrift retailer	Senior subordinated loan \$(5,524 par due 8/2014)	10.00% Cash, 2.00% PIK	8/8/2006	5,524	5,524	\$ 1.00(4)
		Senior subordinated loan \$(20,323 par due 8/2014)	10.00% Cash, 2.00% PIK	8/8/2006	20,323	20,323	\$ 1.00(2)(4)
		Common stock (1,170,182 shares)		8/8/2006	4,500	5,840	\$ 4.95

Company(1) Things	Industry Personalized	Investment Senior	Interest(5)(10) 5.50% Cash, 1.00%	Acquisition Date 9/28/2006	Amortized Cost	Fair Value		Value	ercentage of Net Assets
Remembered, Inc. and TRM Holdings Corporation	gifts retailer	secured loan \$(11 par due 9/2012)	PIK Option	7/20/2000	11	,	Ψ	0.04(3)(4)	
		Senior secured loan \$(3,626 par due 9/2012)	5.50% Cash, 1.00% PIK Option	9/28/2006	3,624	2,901	\$	0.80(3)(4)	
		Senior secured loan \$(68 par due 9/2012)	5.50% Cash, 1.00% PIK Option	9/28/2006	68	55	\$	0.80(4)	
		Senior secured loan \$(18 par due 9/2012)	5.50% Cash, 1.00% PIK Option	9/28/2006	18	14	\$	0.80(3)	
		Senior secured loan \$(28,402 par due 9/2012)	5.50% Cash, 1.00% PIK Option	9/28/2006	28,388	22,722	\$	0.80	
		Senior secured loan \$(7,303 par due 9/2012)	5.50% Cash, 1.00% PIK Option	9/28/2006	7,300	5,843	\$	0.80(3)	
		Preferred stock (73 shares)		3/19/2009					
		Preferred stock (80 shares)		9/28/2006	1,800				
		Warrants to purchase 859 shares of preferred shares		3/19/2009					
		Common stock (800 shares)		9/28/2006	200				
					140,404	128,927			10.25%
Business Services									
Booz Allen Hamilton, Inc.	Strategy and technology consulting services	Senior secured loan \$(741 par due 7/2015)	7.50% (Libor + 4.50%/S)	7/31/2008	727	741	\$	1.00(3)(15)	
		Senior subordinated loan \$(250 par due	11.00% Cash, 2.00% PIK	7/31/2008	245	250	\$	1.00(4)	
		7/2016) Senior subordinated loan \$(12,400 par due 7/2016)	11.00% Cash, 2.00% PIK	7/31/2008	12,296	12,400	\$	1.00(2)(4)	
Investor Group Services, LLC(6)	Financial services	Limited liability company membership interest		6/22/2006		500			

Edgar Filing: ARES CAPITAL CORP - Form 497

		(10.00%					
		interest)					
		,					
Pillar Holdings LLC and PHL Holding Co.(6)	Mortgage services	Senior secured revolving loan \$(3,750 par due 11/2013)	5.78% (Libor + 5.50%/B)	11/20/2007	1,313	1,313	\$ 0.35
		Senior secured loan \$(16,752 par due 11/2013)	5.78% (Libor + 5.50%/B)	11/20/2007	16,752	16,752	\$ 1.00(2)
		Senior secured loan \$(10,456 par due 11/2013)	5.78% (Libor + 5.50%/B)	11/20/2007	10,456	10,456	\$ 1.00(3)
		Senior secured loan \$(1,875 par due 5/2014)	14.50%	7/31/2008	1,875	1,875	\$ 1.00
		Senior secured loan \$(5,500 par due 5/2014)	14.50%	7/31/2008	5,500	5,500	\$ 1.00(2)
		Common stock (84.78 shares)		11/20/2007	3,768	7,818	\$ 92,208.00
			F-	98			

Company(1)	Industry	Investment	Interest(5)(10)	Acquisition Date	Amortized Cost	Fair Value	Fair Value Per Unit	Percentage of Net Assets
Primis Marketing Group, Inc. and Primis Holdings, LLC(6)	Database marketing services	Senior subordinated loan \$(10,222 par due 2/2013) Preferred		8/24/2006 8/24/2006	3,600	511	\$ 0.05(4)(14)	
		units (4,000 units) Common units (4,000,000 units)		8/24/2006	400			
Prommis Solutions, LLC, E-Default Services, LLC, Statewide Tax and Title Services, LLC & Statewide Publishing Services, LLC (formerly known as MR Processing Holding Corp.)	Bankruptcy and foreclosure processing services	Senior subordinated loan \$(26,526 par due 2/2014)	11.50% Cash, 2.00% PIK	2/8/2007	26,526	26,526	\$ 1.00(4)	
Tiologic Corp.)		Senior subordinated loan \$(26,630 par due 2/2014)	11.50% Cash, 2.00% PIK	2/8/2007	26,630	26,630	.,,,	
		Preferred stock (30,000 shares)		4/11/2006	3,000	6,221	\$ 207.37	
R2 Acquisition Corp.	Marketing services	Common stock (250,000 shares)		5/29/2007	250	250	\$ 1.00	
Summit Business Media, LLC	Business media consulting services	Junior secured loan \$(11,078 par due 7/2014)		8/3/2007	10,018	554	\$ 0.05(3)(4)(1	4)
VSS-Tranzact Holdings, LLC(6)	Management consulting services	Common membership interest (8.51% interest)		10/26/2007	10,000	7,850		
					143,578	126,147		10.03%
Manufacturing								
Arrow Group Industries, Inc.	Residential and outdoor shed manufacturer	Senior secured loan \$(5,616 par due 4/2010)	5.25% (Libor + 5.00%/Q)	3/28/2005	5,653	4,437	\$ 0.79(3)	
Emerald Performance Materials, LLC	Polymers and performance materials manufacturer	Senior secured loan \$(536 par due 5/2011)	8.25% (Libor + 4.25%/M)	5/16/2006	536	531	\$ 0.99(3)(15)	

		Senior secured loan \$(8,392 par due 5/2011)	8.25% (Libor + 4.25%/M)	5/16/2006	8,392	8,308	\$	0.99(3)(15)
		Senior secured loan \$(626 par due 5/2011)	8.50% (Base Rate + 5.25%/M)	5/16/2006	626	620	\$	0.99(3)
		Senior secured loan \$(1,604 par due 5/2011)	10.00% (Libor + 6.00%/M)	5/16/2006	1,604	1,556	\$	0.97(3)(15)
		Senior secured loan \$(4,937 par due 5/2011)	13.00% Cash, 3.00% PIK	5/16/2006	4,937	4,838	\$	0.98(2)(4)
Reflexite Corporation(7)	Developer and manufacturer of high-visibility reflective products	Senior subordinated loan \$(16,785 par due 11/2014)	12.50% Cash, 5.50% PIK	2/26/2008	16,785	16,785	\$	1.00(4)
		Common stock (1,821,860 shares)		3/28/2006	27,435	24,595	\$	13.50
F-99								

Company(1) Saw Mill PCG Partners LLC	Industry Precision components manufacturer	Investment Common units (1,000 units)	Interest(5)(10)	Acquisition Date 2/2/2007	Amortized Cost 1,000	Fair Value	Fair Value Per Unit	Percentage of Net Assets
UL Holding Co., LLC	Petroleum product manufacturer	Senior secured loan \$(2,978 par due 12/2012)	14.00%	2/13/2009	2,978	2,829	\$ 0.95(2)
		Senior secured loan \$(993 par due	14.00%	2/13/2009	993	943	\$ 0.95(3)
		12/2012) Senior secured loan \$(848 par due	14.00%	2/13/2009	848	805	\$ 0.95(3)
		12/2012) Senior secured loan \$(2,130 par due	9.15% (Libor + 8.88%/Q)	2/13/2009	2,130	2,023	\$ 0.95	
		12/2012) Senior secured loan \$(2,130 par due	14.00%	2/13/2009	2,130	2,023	\$ 0.95	
		12/2012) Senior secured loan \$(848 par due	9.15% (Libor + 8.88%/Q)	2/13/2009	848	805	\$ 0.95(3)
		12/2012) Senior secured loan \$(10,918 par due	9.15% (Libor + 8.88%/Q)	2/13/2009	10,918	10,372	\$ 0.95(3)
		12/2012) Common units (50,000 units)		4/25/2008	500	500	\$ 10.00	
		Common units (50,000 units)		4/25/2008				
Universal Trailer Corporation(6)	Livestock and specialty trailer manufacturer	Common stock (74,920 shares)		10/8/2004	7,930			
					96,243	81,970		6.52%
Consumer Products 1	Non-Durable							
				10/23/2009	32,500	32,500	\$ 1.00(1	5)

Blacksmith Brands Holdings, Inc. and Blacksmith Brands, Inc.	Consumer products and personal care manufacturer	Senior secured loan \$(32,500 par due 12/2014)	12.50% (Base Rate + 8.50%/Q)					
Innovative Brands, LLC	Consumer products and personal care manufacturer	Senior secured loan \$(8,881 par due 9/2011)	15.50%	10/12/2006	8,881	8,881	\$ 1.00(2)	
		Senior secured loan \$(8,198 par due 9/2011)	15.50%	10/12/2006	8,198	8,198	\$ 1.00(3)	